

What is Enso?

Enso is a word that means circle and symbolizes enlightenment, strength, elegance, the universe, and the moment when the mind is to simply let the body and the spirit create. It is the expressive movement of the spirit at that time. The achievement of Enso is derived from the spirit and the peaceful, restful needs of each individual.





CertiPUR-US



Is Your Foam Certified?

Look for the CertiPUR-US® seal

The global foam industry developed the voluntary CertiPUR-US guidelines with the guidance of industry leaders, scientists, consumer advocates and environmentalists around the world. Foam is used in hundreds of different consumer products to provide comfort, support, safety and durability. It's one of the most versatile materials ever created.

At this time, only the foams that are used in the cushioning of upholstered furniture and bedding can become certified. The first foams to be certified have recently been announced. Soon, you'll be able to identify products with certified foam by looking for the CertiPUR-US seal.

CertiPUR-US

CertiPUR-US foams come with Comfort and Confidence...

If you are part of the growing movement of consumers who want to know all you can about the items you buy for yourself, your family and your home, you'll take comfort in knowing that home furnishings carrying the CertiPUR-US seal contain flexible polyurethane foam (FPF) cushioning products that have been tested and certified by independent laboratories.

CertiPUR-US is like having a health check-up for foam. The foam is examined and put through a series of scientific tests -- to be sure it meets the strict voluntary standards of the CertiPUR-US program. The tests evaluate foam content and important durability factors. Only foam products that have been tested and approved are certified by CertiPUR-US.

CertiPUR-US approved foams are:

- Emissions tested
- Content tested
- Low emission (VOCs) for indoor air quality
- ✓ Made without prohibited phthalates
- ✓ Made without ozone depleters (no CFCs)
- Made without mercury, lead or heavy metals
- ✓ Made without formaldehyde
- ✓ Made without methylene chloride
- ✓ Made without PBDEs
- ✓ Durability and performance tested



Technology in Step With Nature



ACTIVE CHARCOAL

fights odors, filters harmful elements, resists mold and mildew



SILVER TECHNOLOGY

kills 99.9% of all bacteria and harmful dust mites



MINERAL WATER

naturally deodorizes, freshens and cleans



NEGATIVE ION

freshens, purifies and neutralizes harmful allergens, pollen and airborne particles



Technology in Step With Nature



ALOE VERA

naturally therapeutic topical that encourages healthy skin and promotes calmness



TENCEL

stronger than cotton, moisture management attributes and natural anti-bacterial



BAMBOO

natural renewable cover, reduces body heat transfer and adds additional sleep comfort



CLUSTER FOAM

ventilates & controls sleep temperatures, adds support, and gives down like feel



Technology in Step With Nature



QUICK RECOVERY FOAM

recovers its shape faster, breathes better, and provides maximum support



PUREGEL® FOAM

provides for a cooler, more conforming, healthy night's sleep



POCKET SPRING TECHNOLOGY

allows for individual contouring to support the unique shape of each body



PUREGEL SPHERES®

enhances pressure dispersion and increases conformity and support



PRESSURE RELIEF FOAM

airflow pressure relief foam reduces body pressure and increases ventilation





8" Hampton:

The Hampton mattress features a polyester cover, a top layer of Enso airflow pressure relief memory foam for added ventilation and to reduce body heat transfer and a base layer of high density foam for added support.



10" Polaris:

The Polaris mattress features a Tencel and poly cover, a contemporary waterfall edge design, a top layer of Enso airflow pressure relief memory foam (APR), quick recovery convoluted foam for added ventilation surrounded by a foam encased edge support adding 10% more usable sleep surface, crisp tailoring and durability, foam for a soft feel that rebounds to its natural shape quicker and a base layer of high density foam for added support.



10" Dreamweaver:

The Dream Weaver mattress features an Aloe Vera cover, a quilted top panel with contrasting welt, a support layer of airflow pressure relief foam for added ventilation and to reduce body heat transfer, foam encased edge support adding 10% more usable sleep surface and crisp tailoring and durability and a base layer of high density support foam for optimum support.



10" Denali:

The Denali mattress features a Tencel and poly cover, PureGel® infused memory foam, Tri-Tech memory foam for a more conforming night sleep, foam encased edge support adding 10% more usable sleep surface and crisp tailoring and durability and a base layer of high density support foam for optimum support.



10" Sierra:

The Sierra features a Tencel and Polyester cover over 2" PureGel Plus Gel Memory Foam with Total Surface Coverage (TSCTM). TSC Gel Memory Foam, with its head to toe, side to side, total surface coverage, positions the gel layer as close to the sleeper's body as possible, enhancing the ability of the Enso PureGel Plus Gel Memory Foam to conform to the unique shape of the individual, while all but eliminating pressure points. The additional layers of HR Support Foam and our foam encased support edge add to the comfort and durability of the Sierra. Enso PureGel Plus the ultimate in Cool. Conforming. Comfort.



12" Marakesh:

The Marakesh mattress features airflow pressure relief memory foam (APR) quilted to a Tencel, poly cover, a layer of premium memory foam, quick recovery convoluted foam for added ventilation, quick recovery support foam for a soft feel that rebounds to its natural shape quicker, foam encased edge support adding 10% more usable sleep surface and crisp tailoring and durability and a base layer of high density foam for added support.



12" Nova:

The Nova memory foam mattress features a Tencel®, poly cover over a layer of premium Enso luxury firm memory foam and the additional layer of Airflow Pressure Relief Memory Foam allows increased ventilation to help maintain the optimum sleeping environment. The support base is created from a layer of ultra high density polyurethane foam that provides a durable and supportive base.



12" Blue Mist PureGel®:

Blue Mist features a Tencel and poly cover, PureGel[®] infused memory foam with PureGel Spheres[®] technology to enhance pressure dispersion and increase conformity and support. A layer of quick recovery convoluted foam for added ventilation, Tri-Tech memory foam for a more conforming night sleep, foam encased edge support adding 10% more usable sleep surface and base layer is a high density support foam for optimum support.



12" Strata:

The Strata features a Tencel and Polyester cover over 3" PureGel Plus Gel Memory Foam with Total Surface Coverage (TSC™). TSC Gel Memory Foam, with its head to toe, side to side, total surface coverage, positions the gel layer as close to the sleeper's body as possible, enhancing the ability of the Enso PureGel Plus Gel Memory Foam to conform to the unique shape of the individual, while all but eliminating pressure points. The additional layers of HR Support Foam and our foam encased support edge, along with 3" of Tri-Tek Memory Foam, and 2" of Quick Recovery Convoluted foam add to the luxurious plush comfort and durability of the Strata. Enso PureGel Plus the ultimate in Cool. Conforming. Comfort.



12" Unity:

The Unity mattress utilizes the best of advanced Gel Infused Memory Foam, PureGel®, with the unique conforming characteristics found with individually wrapped coil innersprings. We start with a ThermaCool knit fabric which allows cool air to flow throughout the mattress. PureGel® Infused memory foam provides a cool, conforming, comfort layer. A layer of high density comfort foam allows for a supportive, yet comfortable experience. The Comfort Support Core features 7 inch individually wrapped coils on a layer of ultra high density base foam. These coils are encased in Enso border edge foam allowing for a firm seat edge and extra support when sleeping out to the edge.



12" Pinnacle:

The Pinnacle is a true Euro box top design featuring 2" PureGel Plus Gel Memory Foam (APR) with Total Surface Coverage (TSCTM). TSC Gel Memory Foam, with its head to toe, side to side, total surface coverage, positions the gel layer as close to the sleeper's body as possible, enhancing the ability of the Enso PureGel Plus Gel Memory Foam to conform to the unique shape of the individual, while all but eliminating pressure points. 2" of additional HR Support Foam on top of the Comfort Support Core with 7" individual wrapped coils with added strength in the center and along the seat edge for the ultimate in support and conformability provides a luxurious plush feel. The 1" HD Support Base gives stability and durability to the Pinnacle. Enso PureGel Plus the ultimate in Cool. Conforming. Comfort.



13" Affinity:

The Affinity mattress utilizes the best of advanced Gel Infused Memory Foam, PureGel®; with the unique conforming characteristics found with individually wrapped coil innersprings. We start with a ThermaCool knit fabric which allows cool air to flow throughout the mattress. We then apply the Gel Spheres directly to the layer of PureGel® Infused memory foam providing a cool, conforming, comfort layer. A layer of high density comfort foam allows for a supportive, yet comfortable experience. The Comfort Support Core features 7 inch individually wrapped coils on a layer of ultra high density base foam. These coils are encased in Enso border edge foam allowing for a firm seat edge and extra support when sleeping out to the edge.



13" Splendor:

The Splendor mattress features a 300 thread count cotton duvet cover, a mixture of premium silicone fiber, baffled memory foam clusters, airflow pressure relief memory foam for added ventilation and to reduce body heat transfer, and is surrounded by a foam encased edge support adding 10% more usable sleep surface, crisp tailoring and durability, a layer of foam for added comfort and a layer of high density base foam to provide lasting durability and support.



16" Moselle:

The Moselle mattress features airflow pressure relief foam and baffled premium memory foam clusters quilted to a tencel, poly cover, super premium airflow pressure relief memory foam incased in border edge foam, quick recovery convoluted foam for added ventilation, quick recovery support foam for a soft feel that rebounds to its natural shape quicker, foam encased edge support adding 10% more usable sleep surface and crisp tailoring and durability and a base layer of high density foam for added support.

PILLOWS

We offer three styles of pillows. A standard Aloe Vera, duel sided memory foam and a duel sided Gel infused cluster memory foam.

The Aloe Vera standard pillow is made with Enso Airflow pressure relief (APR) memory foam for added ventilation to reduce heat transfer and features a polyester aloe vera finish cover. Available in only Standard size (18×27).

The Dual sided Enso premium memory foam has a bamboo cover that is naturally hypoallergenic and antimicrobial. Designed with a double welt border one side is premium fiber, softer and more relaxed, the other side is our premium memory foam. Available in both Jumbo (Queen) and King sizes.

The Ventilating Gel Memory Foam Pillow has gel infused memory foam and ventilating memory foam designed to keep you cool throughout the night. Non-allergenic design guards against bacteria, mold and mildew, dust mites and other allergens. Soft zipper cover can be removed for washing. Available in Standard and Queen sizes.

The Dual sided Enso PureGel Infused memory foam offers a super soft Tencel cover providing moisture management and is naturally anti-bacterial. Gel infused Clustered memory foam on one side for a cool, conforming, comfort and premium polyester fiber on the other for a luxurious feel. Available in both Queen and King sizes.

Pillow Rack Also Available

MERCHANDISE

Merchandise ships from Hong Kong direct or from domestic warehouse locations in North Carolina, California, Texas and Washington state.

Hampton - 8" Memory Foam



- · Polyester knit removable cover
- · 2"- 3 lb. Enso Airflow Pressure Relief Memory Foam (APR)
- · 6"- HD polyurethane base foam
- · Non-skid protective cover
- Memory foam across the entire body surface of the mattress for comfort

Size	Twin	Twin XL*	Full	Queen	King	Cal King**
Gross Wt	33.22 lbs	42 lbs	46.42 lbs	53.90 lbs	68.42 lbs	67.10 lbs
Cubes	4.89	5.63	6.68	7.62	9.83	9.59
Loading Units	.142	.163	.194	.221	.285	.278

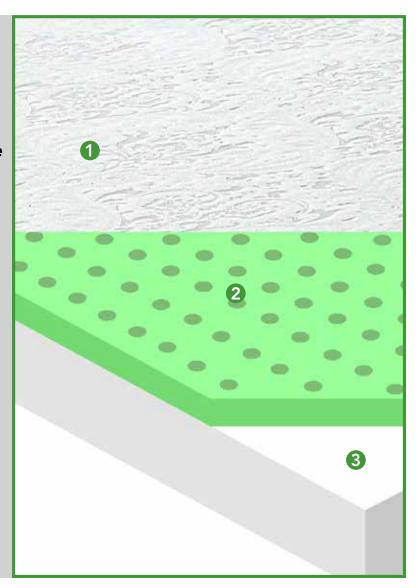
^{*}Available direct only (minimum qty of 25 per style/per size) not available out of NC warehouse

^{**}Available direct or out of the WA and CA Warehouses



8" Hampton

- **Quilt Package:**
 - Polyester knit cover
 - Removable zippered cover
 - Non-skid protective dust cover
- 2 2" Premium Quality Airflow Pressure Relief Memory Foam (APR) Reduces body pressure points and increases ventilation
- **3** 6" HD Polyurethane Base Foam Durable and supportive for long lasting comfort



Technologies Used





PRESSURE RELIEF FOAM

ACTIVE CHARCOAL







SILVER TECHNOLOGY

Polaris - 10" Memory Foam



- · Tencel, poly knit removable cover
- · 2" Premium Quality Airflow Pressure Relief Memory Foam (APR)
- · 3" Quick Recovery Convoluted Foam (QRC)
- · 5" HD Polyurethane Base Foam
- · Foam Encased Edge Support
- · Non-skid protective cover

Size	Twin	Twin XL	Full	Queen	King	Cal King**
Gross Wt	38.28 lbs	42.28 lbs	52.80 lbs	66.44 lbs	83.82 lbs	82.72 lbs
Cubes	8.10	7.5	8.22	9.82	12.34	12.34
Loading Units	.235	.218	.23	.285	.358	.358

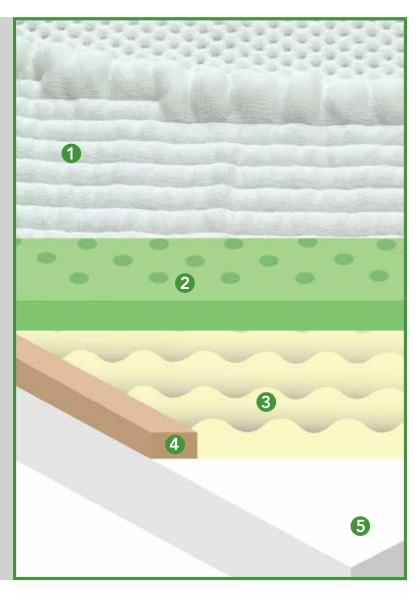
^{*}Available direct only (minimum qty of 25 per style/per size) not available out of NC warehouse

^{**}Available direct or out of the WA and CA Warehouses



10" Polaris

- 1 Quilt Package:
 - Tencel, poly knit cover
 - Removable zippered cover
 - Non-skid protective dust cover
- 2 2" Premium Quality Airflow Pressure Relief Memory Foam (APR) Reduces body pressure points and increases ventilation
- 3" Quick Recovery Convoluted Foam (QRC) Recovers shape faster for maximum support and added ventilation
- 4 Foam Encased Border Edge Provides for a 10% greater sleep surface
- 5 5" HD Polyurethane Base Foam Durable and supportive for long lasting comfort



Technologies Used





TENCEL

RELIEF FOAM





QUICK RECOVERY FOAM

CHARCOAL





NEGATIVE



TECHNOLOGY

Dream Weaver - 10" Memory Foam



- 1"- 3 lb. Enso memory foam quilted to aloe vera finish, polyester cover
- · 2"- 3 lb. Enso memory foam in mattress body
- · 3" Premium quality airflow pressure relief foam (APR)
- · 4" HD Polyurethane Base Foam
- · Foam Encased Edge Support
- · Non-skid dust cover

Size	Twin	Twin XL	Full	Queen	King	Cal King**
Gross Wt	56.10 lbs	59.5 lbs	61.51 lbs	71.65 lbs	87.74 lbs	86.50 lbs
Cubes	7.45	7.94	10.05	12.11	15.17	14.42
Loading Units	.216	.23	.291	.351	.440	.418

^{*}Available direct only (minimum qty of 25 per style/per size) not available out of NC warehouse

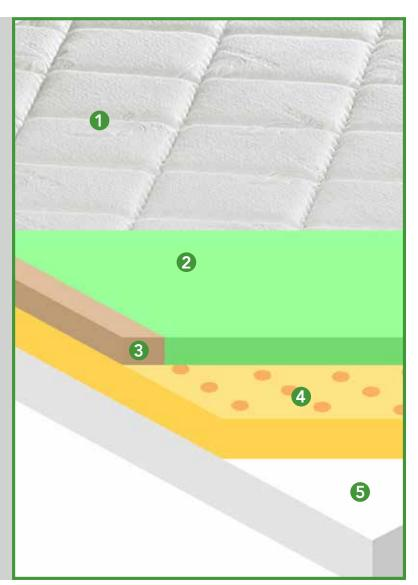
^{**}Available direct or out of the WA and CA Warehouses



10" Dream Weaver

Quilt Package:

- 1" Enso memory foam quilted to poly velour cover with aloe vera therapeutic health care finish
- Non-skid protective dust cover
- 2" Enso Memory Foam Contours to your body shape and allows for an even distribution of body pressure
- **3** Foam Encased Border Edge Provides for a 10% greater sleep surface
- 4 3" Premium Quality Airflow Pressure Relief Foam (APR) Reduces body pressure points and increases ventilation
- **5** 4" HD Polyurethane Base Foam Durable and supportive for long lasting comfort



Technologies Used





RELIEF FOAM





CHARCOAL





NEGATIVE

SILVER **TECHNOLOGY**

Denali - 10" PureGel®



- · Tencel, poly knit removable cover
- · 2"- 3 lb. PureGel® Infused Memory Foam
- · 2" HR Support Foam
- · 3"- 3-4 lb. Tri-Tech Memory Foam
- · 3" HD Polyurethane Base Foam
- · Foam Encased Edge Support
- · Non-skid protective cover

Size	Twin	Twin XL	Full	Queen	King	Cal King**
Gross Wt	50 lbs	57.32 lbs	52.80 lbs	89 lbs	115 lbs	150 lbs
Cubes	7.08	7.23	10.16	11.37	14.3	14.3
Loading Units	.22	.23	.30	.36	.45	.43

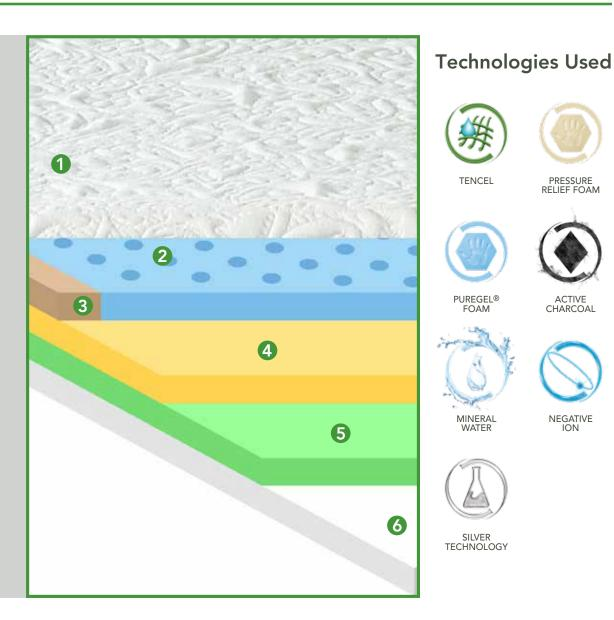
^{*}Available direct only (minimum qty of 25 per style/per size)

^{**}Available direct or out of the WA and CA Warehouses



10" Denali

- **1** Quilt Package:
 - Tencel, poly knit removable zippered cover
 - Non-skid protective dust cover
- 2" PureGel® Infused Memory Foam Provides for a cooler, more conforming, healthy night's sleep
- 3 Foam Encased Border Edge
 Provides for a 10% greater sleep
 surface
- 4 2" HR Support Foam Creates a responsive, conforming support layer
- **5** 3" Tri-Tech Memory Foam
 Combines 3 formulations of Enso
 memory foams for greater pressure
 relieving comfort and support
- 6 3" HD Polyurethane Base Foam Durable and supportive for long lasting comfort



Sierra - 10" PureGel® Plus



- · Tencel, poly knit removable cover
- · 2" TSC™ Gel
- · 2" HR Support Foam
- · 3" Tri-Tech Memory Foam
- · 3" HD Polyurethane Base Foam
- · Foam Encased Edge Support
- · Non-skid protective cover

Size	Twin*	Twin XL*	Full*	Queen	King	Cal King**
Gross Wt	50 lbs	57.32 lbs	52.80 lbs	89 lbs	115 lbs	150 lbs
Cubes	6.95	7.44	9.49	11.38	14.31	14.20
Loading Units	.202	.216	.275	.330	.415	.412

^{*}Available direct only (minimum qty of 25 per style/per size) not available out of NC warehouse

^{**}Available direct or out of the WA and CA Warehouses



10" Sierra

2"-PureGel Plus APR Memory Foam

Airflow Pressure Relief Memory Foam with our TSC™ Gel surface providing a Gel layer with Total Surface Coverage

2" HR Support Foam

Creates a responsive, conforming support layer

3" Tri-Tech Memory Foam

Combines 3 formulations of Enso memory foams for greater pressure relieving comfort and support

Quilt Package:

- Tencel, poly knit removable zippered cover
- Non-skid protective dust cover

Technologies Used



TENCEL



PRESSURE RELIFE FOAM



PUREGEL®



ACTIVE CHARCOAL



MINERAL WATER



NEGATIVE

Foam Encased Border Edge

Provides for a 10% greater sleep surface



Durable and supportive for long lasting comfort



SILVER TECHNOLOGY

Marakesh - 12" Memory Foam



- 1"- 3 lb. Enso airflow pressure relief memory foam quilted to tencel, poly cover
- · 2"- 4 lb. Enso Premium Memory Foam
- · 2" Quick Recovery Convoluted Foam (QRC)
- · 2" Premium Airflow Pressure Relief Foam (APR)
- · 5" HD Polyurethane Base Foam
- · Foam Encased Edge Support
- · Non-skid protective cover

Size	Twin*	Twin XL*	Full*	Queen	King	Cal King**
Gross Wt	52.80 lbs	63.34 lbs	95.7 lbs	87.78 lbs	107.8 lbs	109.12 lbs
Cubes	7.62	8.14	11.07	12.11	15.17	15.05
Loading Units	.221	.236	.32	.351	.440	.436

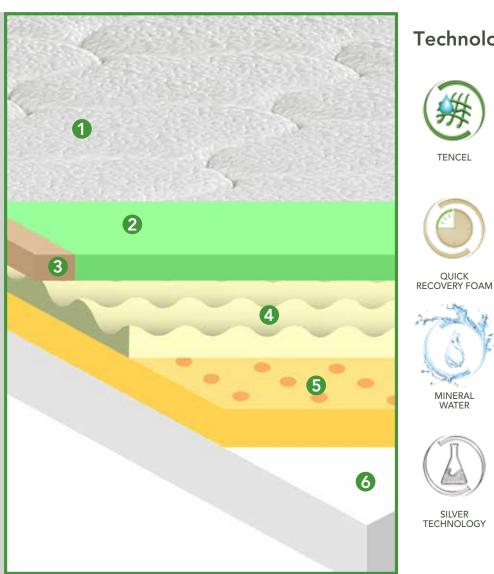
^{*}Available direct only (minimum qty of 25 per style/per size) not available out of NC warehouse

^{**}Available direct or out of the WA and CA Warehouses



12" Marakesh

- 1 Quilt Package:
 - 1" Enso pressure relief memory foam & fiber guilted to tencel, poly cover
 - Removable zippered cover
 - Non-skid protective dust cover
- 2" Premium Enso Memory Foam Contours to your body shape and allows for an even distribution of body pressure
- 3 Foam Encased Border Edge Provides for a 10% greater sleep surface
- 4 2" Quick Recovery Convoluted Foam (QRC) Recovers shape faster for maximum support and added ventilation
- 5 2" Premium Quality Airflow Pressure Relief Memory Foam (APR) Reduces body pressure points and increases ventilation
- 6 5" HD Polyurethane Base Foam Durable and supportive for long lasting comfort



Technologies Used



RELIEF FOAM





CHARCOAL





NEGATIVE

Nova - 12" Memory Foam



- · Tencel, poly knit removable cover
- · 2" Enso Premium Memory Foam
- · 4" Premium Quality Airflow Pressure Relief Foam (APR)
- · 6" HD Polyurethane Base Foam
- · Foam Encased Edge Support
- · Non-skid protective cover

Size	Twin*	Twin XL*	Full*	Queen	King	Cal King**
Gross Wt	62.70 lbs	65.78 lbs	83.82 lbs	99.22 lbs	124.30 lbs	122.76 lbs
Cubes	7.62	7.67	9.85	11.61	14.60	14.55
Loading Units	.221	.222	.286	.337	.423	.422

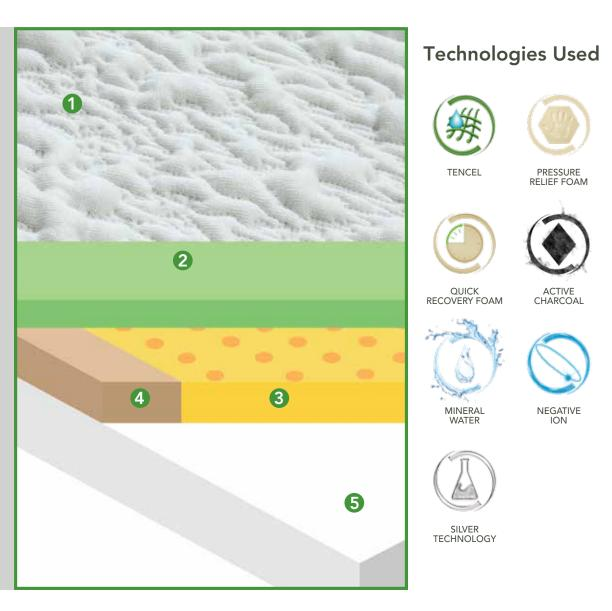
^{*}Available direct only (minimum qty of 25 per style/per size) not available out of NC warehouse

^{**}Available direct or out of the WA and CA Warehouses



12" Nova

- **1** Quilt Package:
 - Tencel, poly knit cover
 - Removable zippered cover
 - Non-skid protective dust cover
- 2" Enso Premium Memory Foam Contours to your body shape and allows for an even distribution of body pressure
- 3 4" Premium Quality Airflow Pressure Relief Foam (APR) Reduces body pressure points and increases ventilation
- 4 Foam Encased Border Edge
 Provides for a 10% greater sleep
 surface
- **5 6" HD Polyurethane Base Foam** Durable and supportive for long lasting comfort



Blue Mist - 12" PureGel®



- · Tencel, poly knit removable cover
- · PureGel Spheres®
- · 2"- 4 lb. PureGel® Infused Memory Foam
- · 2" Quick Recovery Convoluted Foam (QRC)
- · 2"- 3-4 lb. Tri-Tech Memory Foam
- · 6" HD Polyurethane Base Foam
- · Foam Encased Edge Support
- · Non-skid protective cover

Size	Twin*	Twin XL*	Full*	Queen	King	Cal King**
Gross Wt	69.0 lbs	73.7 lbs	95.7 lbs	106.48 lbs	136.40 lbs	137.8 lbs
Cubes	8.11	8.82	11.07	11.27	14.47	14.36
Loading Units	.24	.26	.32	.327	.42	.416
PureGel Spheres®	50	55	80	88	110	110

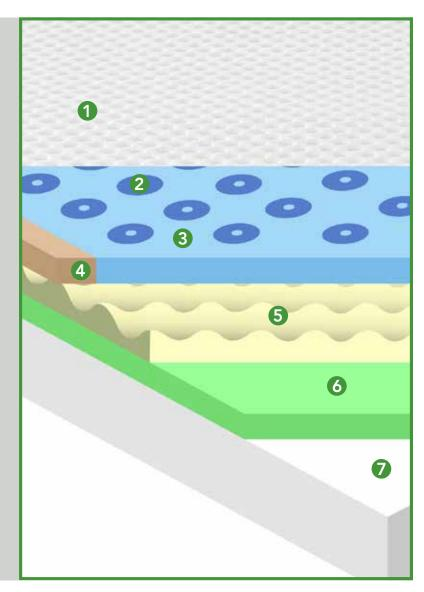
^{*}Available direct only (minimum qty of 25 per style/per size) not available out of NC warehouse

^{**}Available direct or out of the WA and CA Warehouses



12" Blue Mist

- 1 Quilt Package:
 - Tencel, poly knit cover
 - Non-skid protective dust cover
- 2 PureGel Spheres® Enhances pressure dispersion and increases conformity and support
- 3 2" PureGel® Infused Memory Foam Provides for a cooler, more conforming, healthy night's sleep
- 4 Foam Encased Border Edge
 Provides for a 10% greater sleep
 surface
- 5 2" Quick Recovery Convoluted Foam (QRC) Recovers shape faster for maximum support and added ventilation
- 6 2" Tri-Tech Memory Foam
 Combines 3 formulations of Enso
 memory foams for greater pressure
 relieving comfort and support
- **7 6" HD Polyurethane Base Foam**Durable and supportive for long lasting comfort



Technologies Used





TENCEL

PUREGEL® FOAM





QUICK RECOVERY FOAM

PUREGEL





ACTIVE CHARCOAL

MINERAL WATER



NEGATIV

SILVER TECHNOLOGY

Strata - 12" PureGel® Plus



- · Tencel, poly knit removable cover
- · 3" TSC™ Gel
- · 2" Quick Recovery Convoluted Foam (QRC)
- · 3" Tri-Tech Memory Foam
- · 4" HD Polyurethane Base Foam
- · Foam Encased Edge Support
- · Non-skid protective cover

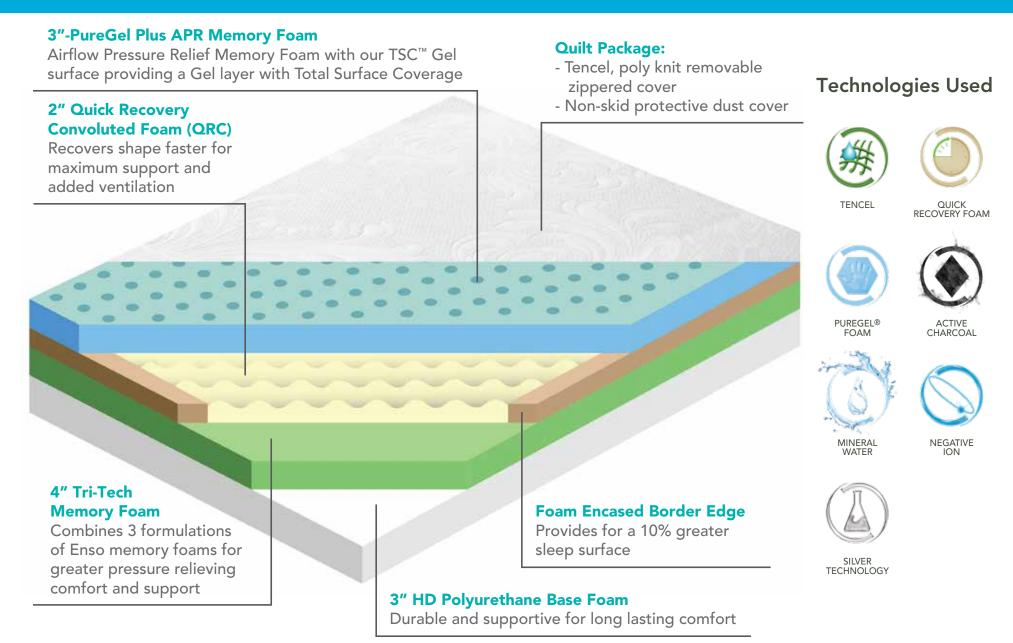
Size	Twin*	Twin XL*	Full*	Queen	King	Cal King**
Gross Wt	65.00 lbs	75.00 lbs	90.00 lbs	106.48 lbs	136.40 lbs	136.18 lbs
Cubes	8.33	7.26	11.36	13.57	17.05	17.21
Loading Units	.242	.211	.329	.394	.494	.499

^{*}Available direct only (minimum qty of 25 per style/per size) not available out of NC warehouse

^{**}Available direct or out of the WA and CA Warehouses







Unity - 12" Hybrid



· Thermal cool knit fabric for enhanced

- Thermal cool knit fabric for enhanced temperature comfort
- · 2"- 4 lb. PureGel® Infused Memory Foam
- · 2" Quality Airflow Pressure Relief Foam (APR)
- · Comfort Support Core
- · 1" HD Polyurethane Base Foam
- · Foam Encased Edge Support
- · Non-skid protective cover

Size	Twin*	Twin XL*	Full*	Queen	King	Cal King**
Gross Wt	65.0 lbs	65.0 lbs	95.7 lbs	106.48 lbs	136.40 lbs	136.40 lbs
Cubes	8.87	9.22	11.97	14.02	17.57	17.73
Loading Units	.25	.26	.347	.39	.49	.50

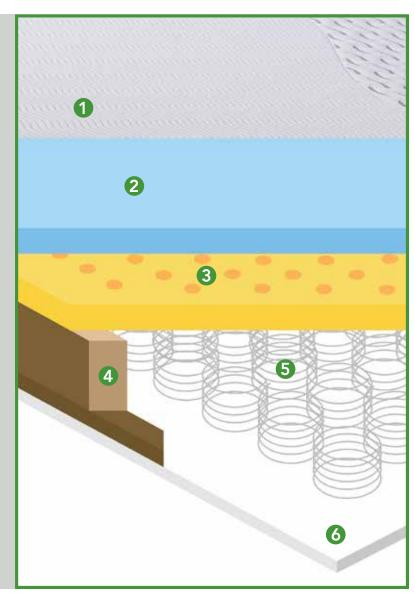
^{*}Available direct only (minimum qty of 25 per style/per size) not available out of NC warehouse

^{**}Available direct or out of the WA and CA Warehouses



12" Unity

- 1 Quilt Package:
 - Thermal cool knit fabric for enhanced temperature comfort
 - Non-skid protective dust cover
- 2 2" PureGel® Infused Memory Foam Provides for a cooler, more conforming, healthy night's sleep
- 3 2" Quality Airflow Pressure Relief Foam (APR) Recovers shape quicker for maximum support and comfort. APR provides added ventilation.
- 4 Foam Encased Border Edge Provides for a 10% greater sleep surface
- **5** Comfort Support Core Triple zoned 7" individually wrapped steel coils (660 coil count) providing extra support in the center and all along the perimeter where needed the most. Allowing for individual contouring to support the unique shape of each body.
- **6** 1" HD Foam Support Base with full support encasement to provide long lasting durability and stability to comfort support care



Technologies Used









QUICK RECOVERY FOAM





MINERAL

CHARCOAL



NEGATIVE





Pinnacle - 12" PureGel® Plus Hybrid



- · Tencel, poly knit removable cover
- · 2" TSCTM Gel
- · 1" HR Support Foam
- · 1" HR Support Foam
- · Comfort Support Core
- · Foam Encased Edge Support
- · Non-skid protective cover

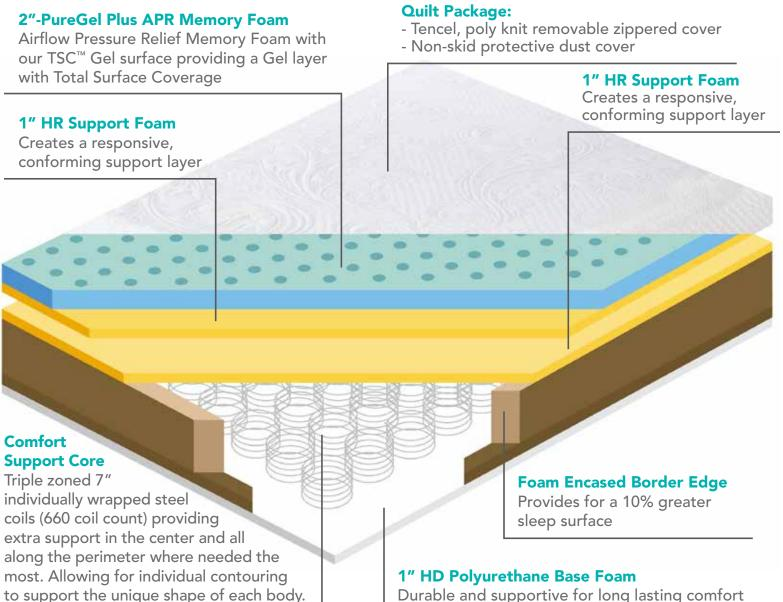
Size	Twin*	Twin XL*	Full*	Queen	King	Cal King**
Gross Wt	65.00 lbs	75.00 lbs	90.00 lbs	106.48 lbs	136.40 lbs	136.18 lbs
Cubes	9.41	9.98	12.72	15.18	19.02	18.08
Loading Units	.273	.289	.369	.440	.552	.524

^{*}Available direct only (minimum qty of 25 per style/per size) not available out of NC warehouse

^{**}Available direct or out of the WA and CA Warehouses



12" Pinnacle



Technologies Used





TENCEL

PUREGEL® FOAM





QUICK RECOVERY FOAM

PUREGEL





ACTIVE

MINERAL



NEGATIVE

SILVER TECHNOLOGY



POCKET SPRING

.Y

Affinity - 13" Hybrid



- Thermal cool knit fabric for enhanced temperature comfort
- · PureGel Spheres®
- · 3"- 4 lb. PureGel® Infused Memory Foam
- · 2" Quick Recover Support Foam
- · Comfort Support Core
- · 1" HD Polyurethane Base Foam
- · Foam Encased Edge Support
- · Non-skid protective cover

Size	Twin*	Twin XL*	Full*	Queen	King	Cal King**
Gross Wt	74.73 lbs	79.59 lbs	95.67 lbs	112.44 lbs	136.40 lbs	152.50 lbs
Cubes	9.63	9.98	12.99	15.18	19.02	19.15
Loading Units	.27	.28	.376	.43	.53	.54

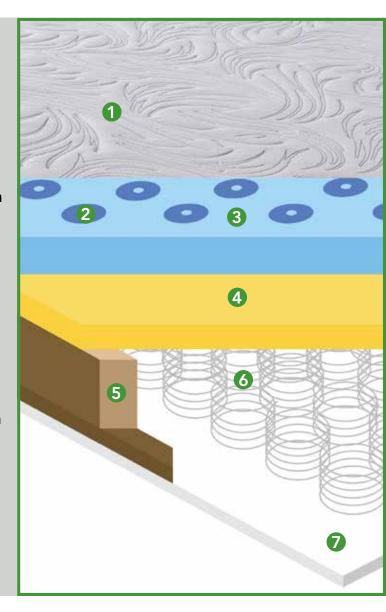
^{*}Available direct only (minimum qty of 25 per style/per size) not available out of NC warehouse

^{**}Available direct or out of the WA and CA Warehouses



13" Affinity

- **1** Quilt Package:
 - Thermal cool knit fabric for enhanced temperature comfort
 - Non-skid protective dust cover
- 2 PureGel Spheres®
 Enhances pressure dispersion and increases conformity and support
- 3" PureGel® Infused Premium Memory Foam Provides for a cooler, more conforming, healthy night's sleep
- 4 2" Quick Recover Support Foam
 Recovers shape faster for maximum support
 and comfort
- 5 Foam Encased Border Edge Provides for a 10% greater sleep surface
- 6 Comfort Support Core
 Triple zoned 7" individually wrapped steel
 coils (660 coil count) providing extra support in
 the center and all along the perimeter where
 needed the most. Allowing for individual
 contouring to support the unique shape of
 each body.
- 7 1" HD Foam Support Base with full support encasement to provide long lasting durability and stability to comfort support care



Technologies Used





TENCEL

PUREGEL®





QUICK RECOVERY FOAM

PUREGEL





ACTIVE CHARCOAL

MINERAL





NEGATIVE ION

SILVER TECHNOLOGY



POCKET SPRIN

Splendor - 13" Memory Foam



- · 3" Baffled Premium Enso memory foam clusters
- · 300 Thread count cover
- · 3" Quick Recovery Convoluted Foam (QRC)
- · 3" Tri-Tech Memory Foam
- · 4" HD Polyurethane Base Foam
- · Foam Encased Edge Support
- · Non-skid protective cover

Size	Twin	Twin XL	Full	Queen	King	Cal King**
Gross Wt	74.73 lbs	79.59 lbs	95.67 lbs	112.44 lbs	149.40 lbs	152.50 lbs
Cubes	9.54	10.12	12.97	16.08	20.14	19.87
Loading Units	.277	.293	.376	.466	.584	.576


^{*}Available direct only (minimum qty of 25 per style/per size) not available out of NC warehouse

^{**}Available direct or out of the WA and CA Warehouses



13" Splendor

- 1 Quilt Package:
 - 3" Baffled Premium Enso memory foam clusters
 - 300 Thread count cover
 - Non-skid protective dust cover
- 2 3" Quick Recovery Convoluted Foam (QRC) Recovers shape faster for maximum support and added ventilation
- Second Formal Second Format Second Formal Second Format Second Formal Second Format Second Formal Second Formal Second Formal Second Formal Second Format Provides for a 10% greater sleep surface
- 4 3" Tri-Tech Memory Foam Combines 3 formulations of Enso memory foams for greater pressure relieving comfort and support
- **5** 4" HD Polyurethane Base Foam Durable and supportive for long lasting comfort



Technologies Used





CLUSTER FOAM

RELIEF FOAM





ACTIVE CHARCOAL





NEGATIVE

SILVER **TECHNOLOGY**

Moselle - 16" Memory Foam



- 1"- 3 lb. Enso Airflow Pressure Relief Memory Foam
- · 3"- 4-4.5 lb. Baffled Premium Enso Memory Foam Clusters
- · Tencel, poly cover
- · 2"- 4 lb. Premium Enso Memory Foam
- · 2" Quick Recovery Convoluted Foam (QRC)
- · 8" HD Polyurethane Base Foam
- · Foam Encased Edge Support
- · Non-skid protective cover

Size	Twin*	Twin XL*	Full*	Queen	King	Cal King	
Gross Wt	n/a	n/a	n/a	126.50 lbs	152.90 lbs	154.44 lbs	
Cubes	n/a	n/a	n/a	17.00	21.30	21.38	
Loading Units	n/a	n/a	n/a	.493	.618	.620	

^{*}Available direct only (minimum qty of 25 per style/per size) not available out of NC warehouse

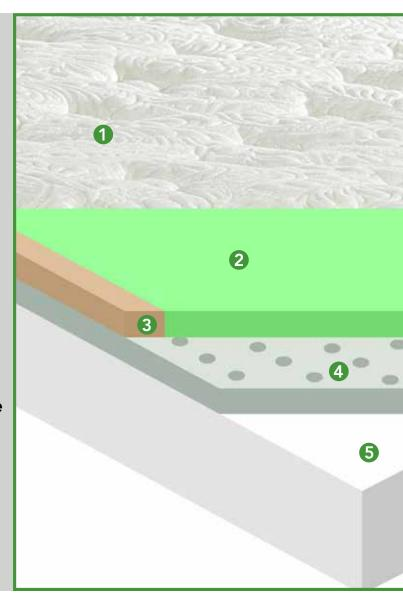
^{**}Available direct or out of the WA and CA Warehouses



16" Moselle

Quilt Package:

- 1.25" Quick Recovery Foam and Premium Fiber
- 3" Baffled premium Enso memory foam clusters
- Tencel, poly cover
- Non-skid protective dust cover
- 2 2" Premium Enso Memory Foam Contours to your body shape and allows for an even distribution of body pressure
- 3 Foam Encased Border Edge Provides for a 10% greater sleep surface
- 4 2" Premium Quality Airflow Pressure Relief Memory Foam (APR) Reduces body pressure points and increases ventilation
- **5** 8" HD Polyurethane Base Foam Durable and supportive for long lasting comfort



Technologies Used





TENCEL





RELIEF FOAM

RECOVERY FOAM





CHARCOAL

MINERAL





TECHNOLOGY

Companion Bed Pillows

	Aloe Standard	Bamboo Jumbo	Bamboo King	Ventilating Gel Standard	Ventilating Gel Queen	PureGel Queen	PureGel King	
Size	18 x 27	20 x 30	20 x 36	20 x 30	20 x 26	20 x 30	20 x 36	
Gross Wt	(4 pillows)* 22 lbs	(4 pillows)* 18.74 lbs	(4 pillows)* 22 lbs	(2 pillows)* 12 lbs	(2 pillows)* 12 lbs	(2 pillows)* 12 lbs	(2 pillows)* 13 lbs	
Cubes	4.13	5.07	6.00	1.93	3.00	3.49	4.18	
Loading Units	0.120	0.147	0.174	0.056	0.087	0.101	0.121	







The Aloe Vera Standard Pillow is made with Enso Airflow pressure relief (APR) memory foam for added ventilation to reduce heat transfer and features a polyester aloe vera finish cover. Available in only Standard size (18 x 27). (4 pillows per carton.)

The Dual Sided Enso Premium
Memory Foam has a bamboo cover
that is naturally hypo allergenic and
anti-microbial. Designed with a double
welt border one side is premium fiber,
softer and more relaxed, the other
side is our premium memory foam.
Available in both Jumbo (Queen) and
King sizes. (4 pillows per carton.)

The Ventilating Gel Memory Foam Pillow has gel infused memory foam and ventilating memory foam designed to keep you cool throughout the night. Non-allergenic design guards against bacteria, mold and mildew, dust mites and other allergens. Soft zipper cover can be removed for washing. Available in Standard and Queen sizes. (2 per carton.)

The Dual sided Enso PureGel Infused Memory Foam offers a super soft Tencel cover providing moisture management and is naturally antibacterial. Gel infused Clustered memory foam on one side for a cool, conforming, comfort and premium polyester fiber on the other for a luxurious feel. Available in both Queen and King sizes. (2 pillows per carton.)

Pillow Rack Available

RTA Foundation

Our upholstered components make this RTA foundation the most attractive in the industry. With our packaging dimensions 10" x 14" x 82" this light weight foundation can ship by either FedEx or UPS and can be assembled in only a few minutes.

Available In: Twin, Full, Queen, King and Cal King

	Set Up Dimensions	Carton Size	Carton Weight		
Twin	39" x 8" x 75"	10 x 12 x 76	33		
Full	54" x 8 x 75"	10 x 14 x 76	40		
Queen	60" x 8" x 80"	10 x 14 x 82	55		
King	76" x 8" x 80"	10 x 14 x 82	68		
Cal King	72" x 8" x 84"	10 x 14 x 84	69		



Enso Contour Collection



Thoughtful features that will move you...

- Whisper Quiet™ motor
- 450 lbs. lifting capacity
- Wireled remote
- Variable height options

	Weight	Length	Width	Height
Twin	115	83"	40"	9"
Queen	148	83"	62"	9"







Exclusives: CSA-certifi ed to both UL- and CSA-applicable electric motor standards, Free-Fall Design Safety Feature, and Lifetime Limited Warranty.









head and feet

Enso Contour Collection Featuring Whisper QuietTM motor

OPulence

 $\mathsf{M} \; \mathsf{O} \; \mathsf{D} \; \mathsf{E} \; \mathsf{L} \; \mathsf{S} \; \mathsf{^{\mathsf{TM}}}$

Thoughtful features that will move you...

- Whisper Quiet[™] motor
- 450 lbs. lifting capacity
- Back-lit wireless remote
- Programmable position
- One-touch "flat" button
- Dual-wheel locking casters
- Wallhugger® engineering
- Variable height options
- Dual, full-body massage with wave

	Weight	Length	Width	Height
Twin	136	83"	40"	9"
Queen	171	83"	62"	9"







Exclusives: CSA-certifi ed to both UL- and CSA-applicable electric motor standards, Free-Fall Design Safety Feature, and Lifetime Limited Warranty.











POP Material

Enso Bed Pillow




Enso Footer



Footer Insert Technology and Price Pages





Lighted Sash and Non Lighted Sash

Wall Posters











QR codes on footer inserts providing information specific to each mattress



8" HAMPTON
TO" DREAM WEAVER
TO" DENAL!
T2" MARAKESH
T2" NOVA
T2" NOVA
T2" SPLENDOR
T6" MOSELLE
T2" UNITY

	è	70	70	70	12,	1/2"	12,	13,	76.,	1/2	13,
LIMITED WARRANTY											
20 Years (10/10) - Mattress	•	•	•	•	•	•	•	•	•	•	•
1 Year - Cover	•	•	•	•	•	•	•	•	•	•	•
MATTRESS COVER											
Removable	•	•		•		•	•			•	•
Aloe Vera			•								
Tencel		•		•	•	•	•		•	•	•
Cotton								•			
Therma Cool										•	•
COMFORT LAYER(S)											
Enso Visco Elastic Memory Foam	•	•	•		•	•		•	•		•
PureGel® Infused Memory Foam				•			•			•	•
PureGel Spheres®							•				•
Enso Memory Foam Clusters								•	•		
SUPPORT LAYER(S)											
Airflow Pressure Relief Foam (APR)	•	•	•		•	•			•	•	
Tri-Tek Memory Foam				•			•	•			
Foam Encased Edge Support		•	•	•	•	•	•	•	•	•	•
Quick Recovery Convoluted Foam (QRC)		•			•		•	•			
Comfort Support Core										•	•
BASE LAYER											
High Density Polyurethane Foam	•	•	•	•	•	•	•	•	•	•	•
NATURAL CLEANSING ADDITIVES											
Active Charcoal	•	•	•	•	•	•	•	•	•	•	•
Silver Technology	•	•	•	•	•	•	•	•	•	•	•
Mineral Water	•	•	•	•	•	•	•	•	•	•	•
Negative Ion	•	•	•	•	•	•	•	•	•	•	•