1.3 Bonding

Definition: lonic bonding is the **electrostatic force** of attraction between **oppositely charged ions** formed by electron transfer.

Metal atoms lose electrons to form +ve ions. Non-metal atoms gain electrons to form -ve ions. Mg goes from $1s^2 2s^2 2p^6 3s^2$ to Mg²⁺ $1s^2 2s^2 2p^6$

O goes from $1s^2 2s^2 2p^4$ to $O^{2-} 1s^2 2s^2 2p^6$

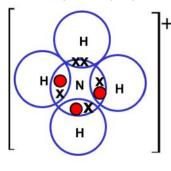
lonic bonding is stronger and the melting points higher when **the ions are smaller** and/ or have **higher charges.** E.g. MgO has a higher melting point than NaCl as the ions involved ($Mg^{2+} \& O^{2-}$ are smaller and have higher charges than those in NaCl, Na⁺ & Cl⁻)

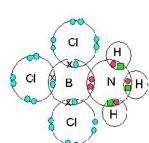
Definition: covalent bond A **covalent bond** is a **shared <u>pair</u> of electrons**

Dative Covalent bonding

A Dative covalent bond forms when the shared pair of electrons in the covalent bond come from only one of the bonding atoms. A dative covalent bond is also called co-ordinate bonding.

Common examples you should be able to draw that contain dative covalent bond (e.g. NH_4^+ , H_3O^+ , NH_3BF_3)





The dative covalent bond acts like an ordinary covalent bond when thinking about shape so in NH_4^+ the shape is tetrahedral The direction of the arrow goes from the atom that is providing the lone pair to the atom that is deficient

н

CI

CI

+

Metallic bonding

Definition: Metallic bonding is the electrostatic force of attraction between the positive metal ions and the delocalised electrons

The three main factors that affect the strength of metallic bonding are:

- 1. Number of protons/ Strength of nuclear attraction.
 - The more protons the stronger the bond
- 2. Number of delocalised electrons per atom (the outer shell electrons are delocalised) The more delocalised electrons the stronger the bond

3. Size of ion.

The smaller the ion, the stronger the bond.

Example

Mg has stronger metallic bonding than Na and hence a higher melting point. The Metallic bonding gets stronger because in Mg there are more electrons in the outer shell that are released to the sea of electrons. The Mg ion is also smaller and has one more proton. There is therefore a stronger electrostatic attraction between the **positive metal** ions and the **delocalised electrons** and **higher** energy is needed to break bonds.

Bonding and Structure

Bonding	Structure	Examples	
Ionic : electrostatic force of attraction between oppositely charged ions	Giant Ionic Lattice	Sodium chloride Magnesium oxide	
Covalent : shared <u>pair</u> of electrons	Simple molecular: With intermolecular forces (van der Waals, permanent dipoles, hydrogen bonds) between molecules	Iodine Ice Carbon dioxide Water Methane	
Covalent : shared <u>pair</u> of electrons	Macromolecular: giant molecular structures.	Diamond Graphite Silicon dioxide Silicon	
Metallic: electrostatic force of attraction between the metal positive ions and the delocalised electrons	+ - + + + + + + + 1 1 1 1 1 Giant metallic lattice	Magnesium, Sodium (all metals)	

Only use the words molecules and intermolecular forces when talking about simple molecular substances

Property	lonic	Molecular (simple)	Macromolecular	Metallic	
boiling and melting points	high-because of giant lattice of ions with strong electrostatic forces between oppositely charged ions.	low- because of weak intermolecular forces between molecules (specify type e.g van der waals/hydrogen bond)	high- because of many strong covalent bonds in macromolecular structure. Take a lot of energy to break the many strong bonds	high- strong electrostatic forces between positive ions and sea of delocalised electrons	
Solubility in water	Generally good	generally poor	insoluble	insoluble	
conductivity when solid	poor: ions can't move/ fixed in lattice	poor: no ions to conduct and electrons are localised (fixed in place)	diamond and sand: poor, because electrons can't move (localised) graphite: good as free delocalised electrons between layers	good: delocalised electrons can move through structure	
conductivity when molten	good: ions can move	poor: no ions	poor	(good)	
general description	crystalline solids	mostly gases and liquids	solids	shiny metal Malleable as the positive ions in the lattice are all identical. So the planes of ions can slide easily over one another -attractive forces in the lattice are the same whichever ions are adjacent	

Shape of molecules

Name	No bonding pairs	No lone pairs	Diagram	Bond angle	Examples
linear	2	0	CIBeCI	180	CO _{2,} CS ₂ , HCN, BeF ₂
Trigonal planar	3	0	CI B CI	120	BF ₃ , AICI ₃ , SO ₃ , NO ₃ ⁻ , CO ₃ ²⁻
Tetrahedral	4	0	HH	109.5	SiCl ₄ , SO ₄ ²⁻ , ClO ₄ ⁻ , NH ₄ ⁺
Trigonal pyramidal	3	1	H ^{NNNNNN} H	107	NCl ₃ ,PF ₃ ,ClO ₃ ,H ₃ O ⁺
Bent	2	2	н	104.5	OCI ₂ , H ₂ S, OF ₂ , SCI ₂
Trigonal Bipyramidal	5	0	F F F F F F	120 and 90	PCI5
Octahedral	6	0	F F	90	SF ₆

How to explain shape

- 1. State number of bonding pairs and lone pairs of electrons.
 - 2. State that electron pairs repel and try to get as far apart as possible (or to a position of minimum repulsion.)
 - 3. If there are no lone pairs state that the electron pairs repel equally
 - 4. If there are lone pairs of electrons, then state that lone pairs repel more than bonding pairs.
- 5. State actual shape and bond angle.

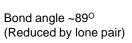
Remember lone pairs repel more than bonding pairs and so reduce bond angles (by about 2.5° per lone pair in above examples)

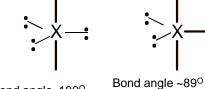
Occasionally more complex shapes are seen that are variations of octahedral and trigonal bipyramidal where some of the bonds are replaced with lone pairs. You do not need to learn the names of these but ought to be able to work out these shapes using the method below





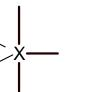
Square planar Bond angle 90⁰



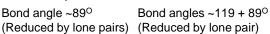


Bond angle 180^o

e.g l₃⁻



e.g.CIF₃



e.g. SF₄ & IF₄⁺

e.g XeF₄ ↑

e.g. BrF₅

Xe has 8 electrons in its outer shell. 4 F's add 4 more electrons. This makes a total of 12 electrons made up of 4 bond pairs and 2 lone pairs. The means it is a variation of the 6 bond pair shape (octahedral)

Cl has 7 electrons in its outer shell. 3 F's add 3 more electrons. This makes a total of 10 electrons made up of 3 bond pairs and 2 lone pairs. The means it is a variation of the 5 bond pair shape (trigonal bipyramidal) I has 7 electrons in its outer shell. 4 F's add 4 more electrons. Remove one electron as positively charged. This makes a total of 10 electrons made up of 4 bond pairs and 1 lone pair. The means it is a variation of the 5 bond pair

shape (trigonal bipyramidal)

Electronegativity and intermediate bonding

Definition

Electronegativity is the relative tendency of an **atom in a** <u>covalent bond</u> in a molecule to <u>attract electrons</u> in a covalent bond to itself.

Electronegativity is measured on the **Pauling scale** (ranges from 0 to 4)

Factors affecting electronegativity

Electronegativity increases across a period as the **number of protons increases** and the atomic radius decreases because the **electrons in the same shell** are pulled in more.

It decreases down a group because the **distance** between the nucleus and the outer electrons **increases and the shielding** of inner shell electrons increases

Intermediate bonding

lonic and covalent bonding are the extremes of a continuum of bonding type. Differences in electronegativity between elements can determine where a compound lies on this scale

A compound containing elements of similar electronegativity and hence a **small** electronegativity <u>difference</u> will be purely covalent

A compound containing elements of very different electronegativity and hence a very **large electronegativity** <u>difference</u> (> 1.7) will be **ionic**

Formation of a permanent dipole – (polar covalent) bond

A **polar covalent bond** forms when the elements in the bond have **different electronegativities** . (Of around 0.3 to 1.7)

When a bond is a **polar covalent bond** it has an **unequal distribution** of **electrons** in the bond and produces a **charge separation**, (**dipole**) + - ends.

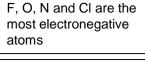
Polar and Non Polar molecules

Symmetric molecules

A symmetric molecule (all bonds identical and no lone pairs) will not be polar even if individual bonds within the molecular ARE polar.

The individual dipoles on the bonds '**cancel out**' due to the symmetrical shape of the molecule. There is no **NET** dipole moment: the **molecule** is **NON POLAR**

e.g. CCI_4 will be non-polar whereas CH_3CI will be polar



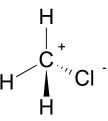
The **most** electronegative element is **fluorine** and it is given a value of 4.0

The element with the larger electronegativity in a polar compound will be the - end

+ H - CI

O = C = O

 $\ensuremath{\text{CO}}_2$ is a symmetrical molecule and is a non-polar molecule



Van der Waals' Forces

Van der Waals forces occur between **all molecular substances** and noble gases. **They do not occur in ionic substances.**

These are also called **transient**, **induced dipole-dipole interactions**. They occur between all simple covalent molecules and the separate atoms in noble gases.

In any molecule the electrons are moving constantly and randomly. As this happens the electron density can fluctuate and parts of the molecule become more or less negative i.e. small temporary or transient dipoles form.

These instantaneous dipoles can cause dipoles to form in neighbouring molecules. These are called induced dipoles. The induced dipole is always the opposite sign to the original one.

Main factor affecting size of Van der Waals

The **more electrons** there are in the molecule the higher the chance that temporary dipoles will form. This makes the **Van der Waals stronger between the molecules** and so boiling points will be greater.

The increasing boiling points of the halogens down the group 7 series can be explained by the increasing number of electrons in the bigger molecules causing an increase in the size of the Van der Waals between the molecules. This is why I_2 is a solid whereas CI_2 is a gas.

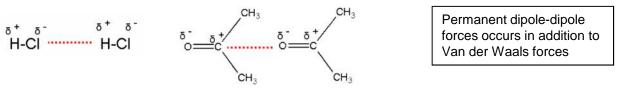
The increasing boiling points of the alkane homologous series can be explained by the increasing number of electrons in the bigger molecules causing an increase in the size of the Van der Waals between molecules.

The shape of the molecule can also have an effect on the size of the Van der Waals forces. Long chain alkanes have a larger surface area of contact between molecules for Van der Waals to form than compared to spherical shaped branched alkanes and so have stronger Van der Waals.

Permanent dipole-dipole forces

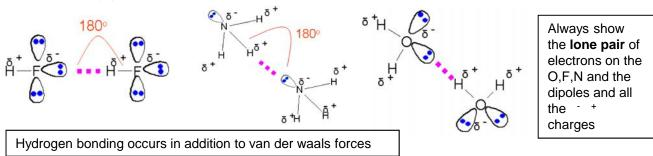
•Permanent dipole-dipole forces occurs between polar molecules

It is stronger than Van der Waals and so the compounds have higher boiling points
Polar molecules have a permanent dipole. (commonly compounds with C-CI, C-F, C-Br H-CI, C=O bonds)
Polar molecules are asymmetrical and have a bond where there is a significant difference in electronegativity between the atoms.



Hydrogen bonding

It occurs in compounds that have a **hydrogen atom attached to** one of the three **most electronegative** atoms of **nitrogen**, **oxygen and fluorine**, which must have an available lone pair of electrons. e.g. a –O-H -N-H F- H bond. There is a **large electronegativity difference** between the H and the O,N,F

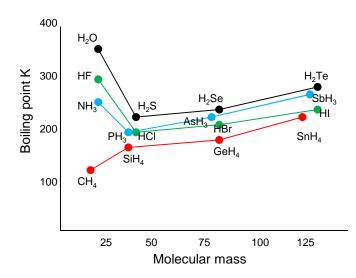


Hydrogen bonding is stronger than the other two types of intermolecular bonding.

The **anomalously high** boiling points of H_2O , NH_3 and HF are caused by the hydrogen bonding between the molecules

The general increase in boiling point from H_2S to H_2Te is caused by increasing Van der Waals forces between molecules due to an increasing number of electrons.

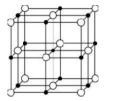
Alcohols, carboxylic acids, proteins, amides all can form hydrogen bonds



Four types of crystal structure: ionic, metallic, molecular and giant covalent (macromolecular).

You should be able to draw the following diagrams or describe the structure in words to show the four different types of crystal. You should also be able to explain the properties of these solids. The tables earlier in the revision guide explain these properties.

lonic: sodium chloride



Giant Ionic lattice showing alternate Na⁺ and Cl⁻ ions

Metallic: magnesium or sodium

Use this diagram for any metal

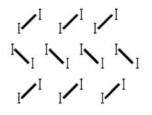


Giant metallic lattice showing close packing magnesium **ions**

Molecular: Ice

Molecular: Iodine

Macromolecular: diamond



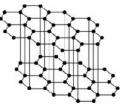
Regular arrangement of I_2 molecules held together by weak van der Waals forces

Tetrahedral arrangement of

carbon atoms. 4 covalent

bonds per atom

Macromolecular: Graphite



Planar arrangement of carbon atoms in layers. 3 covalent bonds per atom in each layer. 4th outer electron per atom is delocalised. Delocalised electrons between layers.

This is a difficult diagram

The main point to show is a central water molecule with two ordinary covalent bonds and two hydrogen

bonds in a tetrahedral

lower density of ice

The molecules are held further apart than in liquid water and this explains the

arrangement

to draw.

Both these macromolecular structures have very high melting points because of strong covalent forces in the giant structure. It takes a lot of energy to break the **many strong** covalent bonds.