
TOGETTING THEJOB



OZARKS TECHNICAL COMMUNITY COLLEGE

Career Services

OTC Springfield Campus ICW 208

otc.edu/careerservices

417-447-6964

careerservices@otc.edu

Acknowledgements
Career Employment Services (CES) gratefully acknowledges the contribution of materials provided by University of Missouri—MU Career Center, University of Tennessee Career Services Department, and other institutions as noted throughout this document.

~ 2 ~

Employment Applications

The Purpose of an Application

Most companies require a prospective employee to fill out an application prior to interviewing. It is a legal document that is used to start your employment file. An application should present the job seeker in the most positive way possible, without lying. It is used in many instances to reduce the number of applicants interviewed as job applications are generally designed to help spot strengths and weaknesses quickly and screen people in or out of prospective positions.

Hints for Getting Started...

General application guidelines

The application is often the first impression an employer has about you. Your application gives the employer an outline of your background and is usually the first step in the hiring process. An employer will pay particular attention to your work history, length of employment, specific duties, and reasons for leaving a position. Remember, you are trying to entice the interviewer to want to get to know you better, and ultimately hire you. You want to make a great first impression. In essence, the application becomes a calling card (please look at me!), it screens you in/out, and creates an agenda for the interview. The following are guidelines to filling out a strong and solid application:

- Look over the document and read the directions carefully before filling it out.
- Always print or type (neatness counts!), unless otherwise instructed.
- Use a black or blue pen, not a pencil.
- Answer every question in a positive manner, unless it is improper.
- Be accurate. Make sure all words are spelled correctly and avoid abbreviations if possible.
- Never leave a blank space. If a question does not apply to you, write N/A (not applicable).
- Be honest and don't exaggerate. Never give false information as this may disqualify you from a job opportunity or cause you to be terminated at a later date.
- Make sure your reason for leaving each job is honest, but as positive as possible.
- Use a copy of your résumé as a guide, but do not use "see résumé" on an application.
- Don't forget to sign and date the application! It's a legal document.



The Structure of an Application

When you apply for a job you are typically asked to complete an application for employment. You may be asked to complete an application even if you have already submitted a résumé and cover letter. That way, the employer has a record of your personal and employment history, verified and signed by the applicant.

It's important for your job applications to be complete, correct (no errors) and accurate. Be prepared! Bring all of your information to fill out each application completely. Here is most of the information you will need to complete an application for employment, including tips and suggestions that will help you make a great first impression.

Personal Information

- Name Full legal name, generally last name first
- Address
- City, State, Zip Code
- Phone Number *Use a number where you can be reached during the day*
- Social Security Number *If required*
- Eligibility to work in U.S.
- Felony convictions *Not your arrest record*
- If under age, working paper certificate Many jobs require you to be at least 18 years old

Position/Availability

- Title of the job you are applying for Be specific, don't use the word "any"
- Hours/days available to work
- When you can start work *Try to give your current employer at least a two-week notice*

Education

- Schools/Colleges Attended *Use the correct spelling of Ozarks Technical Community College*
- Major *Use the proper terminology*
- Degree/Diploma Associate of Applied Science in ... or Associate of Arts Transfer degree
- Graduation Date(s) This may not be on an application because it can determine your age

Work History

- Names, addresses, phone numbers of previous employers *Even if the company is no longer in business*
- Supervisor's name
- Dates of employment *Month and year is sufficient*
- Salary *Not always required*
- Reason for Leaving Be honest and positive

References

Another key part of your application is the reference section. Your choice of references may make the difference in whether or not you get the job. Ask permission from at least three of your references ahead of time so they'll be prepared for the call from your prospective employer.

Awesome Applications

THE FOLLOWING TIPS WILL MAKE YOUR APPLICATION SOLID, STRONG, AND MORE LIKELY TO GET NOTICED

By Kim Caponi

Director of the North Iowa Career Center at North Iowa Area Community College

"I have a résumé, why do I have to fill out an application too?" While a résumé may serve as your application at many organizations, others will require the completion of an official application form. Unfortunately, many job seekers believe their résumé should be enough and do not take applications seriously. They simply complete their application as quickly as possible without paying attention to details and then sabotage themselves without even knowing it. The following tips will make your application solid, strong, and more likely to get noticed:

- **Read through the application completely**. Organize your thoughts and plan your answers before you start writing. This will help you avoid a messy application and allow you to convey your qualifications and skills in as few words as possible as space is often limited.
- **Follow all directions and meet all deadlines**. If you cannot do this on your application it will be assumed you will not do it on the job.
- **Print neatly or type your application**. When reviewing hundreds of applications, an employer will not take time to decipher poor handwriting. In addition, your handwriting may be important on the job when communicating within the organization.
- **Most applications request the same information**. Carry this information with you when applying for jobs. (Tip: Put this information—correct employment dates, wages, reference names with contact information, and such—on a sample application form and carry it with you.)
- **Be honest**. If you have felony convictions or have been let go from a job, visit with someone from your school's career center to develop the best answer. Your application is a legal document, and you can be fired for falsifying information.
- List information in the order requested. One purpose of an application is to see how well you follow directions.
- Use your full legal name in the order requested. If the application indicates "middle" then write your full middle name or place a dash if you do not have a middle name.
- **Do not write "see résumé."** Many résumé styles do not match application formats and the information requested may not be part of your résumé.
- If you are not sure of your dates of employment or wages at a particular employer, contact the human resources department at that organization and ask.

- **Under "position desired" indicate a job title**. You may list more than one. Stating that you will do anything indicates a lack of direction on your part and is of little help to a potential employer.
- When addressing salary expected, write "open" or "negotiable" or perhaps give a salary range. You do not want to overprice or undervalue yourself so research salaries for the position in your area.
- **Do not leave blanks**. If the question does not apply, write N/A for not applicable or draw a line in the response area.
- You should include internships and volunteer work that relate to the position desired. This can be done as part of your work history section or in an additional skills or information section.
- You may be asked for additional information or skills that make you a good candidate for the position. Be sure to include memberships, related interests or hobbies, and transferable skills, such as being dependable, hardworking, and honest, etc.
- Many applications request your permission to contact an employer to verify information on the application. It is acceptable to check "no" or write "contingent upon offer," particularly for a current employer. Many employees do not want their current employer to know they are applying for other jobs. It may look suspicious to check "no" for previous employers. This may be handled in how you state your reason for leaving. If possible, provide the name of a supervisory level employee that would speak well of your work.
- You may be asked to identify friends or relatives that work for the company. Choose your friends carefully. It will be assumed you would be a similar employee.
- Be sure to sign and date the application.
- **If possible, have someone review your application prior to submission**. Check for grammar and spelling errors. Again, completing a sample application with appropriate wording and spelling will be helpful here. Make corrections neatly or request a new application form.
- · Do not submit an application without including a résumé.
- If the application was mailed, faxed, or submitted online, contact the organization to verify that it was received.
- These tips hold true for online applications as well, but being organized and prepared are even more important when you're completing an online application. The web-based application page may "time out" before you have completed and submitted it, and the information you've just entered will have to be re-entered. Be sure to have your information ready before filling out the online application. A great cover letter and résumé may not be enough to counteract the effects of a poor application. It would be like wearing a brand new suit with your old tennis shoes!

Make sure your application materials look good from head to toe. Time and effort invested in a strong application pays off.

What You Should Really Know

Employment Application Quiz

It is not uncommon to find application forms that request information prohibited by state and federal anti-discrimination laws. How much do you really know about what can and cannot legally be asked on an employment application form? Take this short T/F quiz and find out!

True/False 1) An employment application can safely inquire about your past worker's compensation claims.

True/False 2) It is only necessary to list the last three positions that you have held.

True/False 3) It is legal for an employer to ask about your arrest record.

True/False 4) If a company has a non-smoking environment, it's okay to ask if you are a smoker.

True/False 5) An employer has the right to ask you if you own a vehicle.


True/False 6) If you provide unsolicited personal information about race, religion, disabilities, etc. on an application, you could be selected out of a position.

True/False 7) It is acceptable for an employer to ask if you are a U.S. citizen.

True/False 8) An employer may not ask you about your age.

True/False 9) Three references should be provided on an application or résumé.

After taking this short quiz, see a full explanation of each statement on the following page.



Application Quiz Answers

- 1) **False!** The Americans with Disabilities Act (ADA) prohibits any employment application question that directly or indirectly leads to information concerning your health or disabilities. This is a question that should be removed from an employment application.
- 2) **False!** The application should list determining factors such as employment, education, professional affiliations, and employer references. It's critical that the application be a detailed and complete summary of your work history.
- 3) **False!** Questions about arrest records are not considered appropriate and information on the subject should not be requested on an employment application. Legal experts report that questions pertaining to job-related criminal convictions are permissible, but general inquiries regarding arrests or convictions should be removed from employment applications.
- 4) **False!** There is no problem with stating your company's non-smoking policy on an application, but asking you to declare your smoking status, may be violating state laws. This question is another one to be removed from job applications.
- 5) **False!** If a car is an important element to a position (i.e., a food delivery service) a better question to ask is whether or not you have access to a car for job-related use. Ownership of a car still wouldn't be an appropriate question.
- 6) **True!** Whether or not you are asked for that information, once the employer possesses it you are in a very gray area legally one in which you can claim that their knowledge of that information was a factor (or the factor) in why you were not hired. Experts recommend that companies amend their applications to include a highly visible and strong statement advising applicants that any unsolicited information that isn't explicitly job-related will result in automatic rejection.
- 7) False! Most legal experts suggest asking the question in terms of legal eligibility to work in the United States rather than citizenship. Questions about citizenship are best left unasked, although all applicants will need to verify employment eligibility. However, many online applications do, in fact, ask the question: "Are you a U.S. citizen?"
- 8) **True!** Any question that directly or indirectly solicits information about your age should be removed from an employment application. Questions pertaining to age should be avoided. Legal experts suggest removing any graduation date fields from employment applications.
- 9) **True!** Three references are the least amount you should provide to a potential employer. You want to provide quality references that represent a good cross-section of your employment contacts over the past five years.

Filling Out an Application

Applying for a Job in Person

- Be prepared for a brief on-the-spot interview.
- Always be polite and friendly to the receptionist. Your application may never get past their desk.
- Bring a pen so you don't need to borrow one to fill out the application.
- Fill out your own application. Don't have someone else fill it out for you.
- Fill out one application for each position you desire. Avoid multiple job titles on one application.
- Make sure your contact information allows employers to contact you easily during business hours.
- Know what days/hours you are available to work.
- Grooming is important. Dress should be, at the least, neat and tidy. Business casual is usually appropriate.
- Call once a week or so to check on the status of your application.

Apply Union

Applying for a Job Online or Sending an Email Attachment

- When applying for jobs via email, write your cover letter in the body of an email message, followed by your résumé and/or application.
- Proofread your email for grammar and spelling (do not trust spell-check software). Remember, this is your chance to make a critical first impression; even an emailed note needs to be professional and error-free.
- Be brief and to the point. Your application cover letter should not be any longer than three or four short paragraphs.
- Make sure you include a signature with your full name, email address and phone number.
- Include the title of the position you are applying for in the subject line of your message.
- Be sure that your email address/screen name has a professional tone.

If the job posting asks you to send an attachment, send your résumé as a Microsoft Word document (.doc or .docx) or in a rich text format (.rtf). However, many employers do not accept attachments. In these cases, paste your résumé into your email message. Use a simple font and remove the fancy formatting. Send the message to yourself first to test that the formatting works. If everything looks good, send to the employer.

Sample Application Letter

1225 Sherman Ave. Springfield, MO 65809

April 20, 20--

Ms. Mary Kay Nelson Manager of Human Resources Continental Industries, Inc. 2900 Rosemont Blvd. Rosemont, MO 60018 An application letter is used to generate job interviews. Use this type of letter to respond to specific openings. You want to demonstrate that you have the skills and qualifications required for the position.

Dear Ms. Nelson:

I am applying for the web developer position that was advertised with Ozarks Technical Community College Career Employment Services this week. The position seems to fit very well with my education, experience, and career interests.

Your position requires skills in various types of programming and software used in web development. My academic program in computer studies emphasized C, C++, Visual Basic, Assembler, Java, and SQL. In addition, I have extensive experience in using several software packages in web development, including Adobe Illustrator, Photoshop, After Effects, and Dreamweaver. My experience as a department computer consultant gave me exposure to PC (Windows 7, NT, XP) and Macintosh platforms as well as Novell and NT LANs. Additionally, I worked as a summer intern in computing operations for a local newspaper where I gained knowledge of enterprise systems and e-commerce operations. My enclosed résumé provides more details on my qualifications.

My background and career goals seem to match your job requirements well. I'm confident that I can perform the job effectively. Furthermore, I am genuinely interested in the position and in working for Continental Industries, Inc. Your firm has an excellent reputation and comes highly recommended to me.

I have enclosed my résumé and would appreciate your consideration for a personal interview to discuss my qualifications and to learn more about this opportunity. I will call you next week to see if a meeting can be arranged. Should you need to reach me, please feel free to contact me at 417-683-4388 or mlopez@otc.edu.

Thank you for your consideration. I look forward to talking with you.

Sincerely yours,

Marisa Lopez

Marisa Lopez

Enclosure Adapted from NACE's Job Choices

Sample Applications

			Date						
Personal Informa	tion								
Name									
Present address	(Last, first, middle)								
	(Street)		(City)	(St)	(Zip)				
Permanent addres	(Street)		(City)	(St)	(Zip)				
Telephone			. , ,	. ,					
Soc. Sec. Number			(Work)	(Ce	11)				
Position applying	for: Teacher A	assistant ecify)							
If hired, can you p	rovide proof of legal ag	je?							
Educational Back	karound.								
High School:	.g. ounu.								
riigir Concon	(Name of Institution)		(City/State)						
GED:			Passed (Date)						
Callaga									
College:									
Trade School or Other Educational Special Training:	(Name of Institution)	(City/State)	(City/State) (Degree or Certification/ Mo/Yr)					
	(Names of Institution	n) (Type of Trai	ning) (City/State)	(Degree or Cert	tification/Mo/Yr)				
Can you perform t	he essential functions	of this position with or with	out reasonable accor	mmodation in a safe manner	?				
No	Yes	_ (please explain)							
Give full and accur	rate information regard	ling your past employmer	nt, listing most recent	t first:					
Name/Location of	Organization	Position Held	From - To	Immediate Supervisor/Telephone Number	Reason for Lea				
				1	<u> </u>				
REFERENCES - L	ist three references th	at have first-hand knowled	ge of your character,	, personality, and ability.					
Name/Pos	sition	Relations	ship	Teleph	none				

15.	Please list and describe the specific skills you possess which are relevant to the position for which you are applying:								
16.	GENERAL: Attach additional information which you believe to be of value in our considering you for a position.								
17.	Have you ever been convicted for committing or attempting to commit any one or more of the offenses covered under the Criminal Background Check Requirements of Sec. 10-21.9 of the <i>School Code</i> ?*								
	Yes No								
	*Please note that the applicant is not obligated to disclose sealed or expunged records of a conviction or arrest. 20 CS 2630/12.								
history	SE READ CAREFULLY: A person who knowingly makes a false statement, or who intentionally omits any employment or employer required on this application which is material to qualifications for employment, shall be deemed to have made a attement.								
We are origin,	e an Equal Opportunity Employer and does not discriminate on the basis of race, religion, creed, color, gender, age, national marital status, or physical or mental disability unrelated to ability to perform essential job functions.								
	y certify that the above statements are true and complete to the best of my knowledge, and that if employed, false statements or any willful omission of any pertinent employment information shall be considered sufficient cause for dismissal.								
State F Depart the Sci agains	y authorize your company to forward my name, sex, race, date of birth, and social security number to the Department of Police for the purpose of conducting a criminal background investigation and agree to execute any forms required by said ment for such purpose. I hereby warrant that I have not been convicted of any of the offenses specified in Section 10-21.9 of hool Code. I further warrant that I have not been convicted of any offense committed or attempted in any other state or the laws of the United States which, if committed or attempted in this State would have been punishable as one or more of enses listed below.								
informa all part	rize my current employer and/or any previous employers, the references listed, and other persons to give you any and all ation concerning my previous employment and any pertinent information they may have, personal or otherwise, and release ies from all liability for any damage that may result from furnishing same to you. A copy of this authorization and release is as the original and should be recognized as such.								
Applica	ant's Signature Date								

¹Listed offenses under the School Code, Section 10-21.9:

Personal Information	Online Application
*Street Address *City County *Phone Number	*E-mail Address *State/Province *ZIP Code Other Phone Number
Position and Hours	
*Position Desired (check one):	Usher Box Office Cashier Concessionist Management Other
Wage Desired Date Yo	ou Can Start
person at that location. *Theatre 1: Choose A Theatre.	ly accepting online applications. If the theatre you desire is not listed, you will need to apply in
Theatre 2: Choose A Theatre.	_
	DAYS AND HOURS AVAILABLE a-curricular activities, and other obligations when filling out this section.) Vednesday Thursday Friday Saturday Sunday No
Miscellaneous Information * Are you at least 18 years of age? * If hired, can you show proof of age? Yes	
person? (You need not respond as to convictions ord	felony; or have you been convicted of any crime involving dishonesty or violence to another lered expunged, sealed, or impounded.) ssarily disqualify you from employment.)
If yes, give dates of each conviction and explain com details as to each:	plete
Are you currently attending school? Yes	No
If yes, where?	
Days/Hours Attending:	

* Have you ever applied to AMC before? Yes No If yes, where and when?									
* Have you ever worked for AMC before? Yes No If yes, where and when?									
List any relatives who work for AMC:									
	IS	T ALL PRE	/IOUS EMPLOYMENT						
From/To Rate of Pay	Place of Employment and Supervisor	Phone	Reason for Leaving - Include whether you were terminated or left voluntarily						
EMPLOYMENT AT WILL AGREEMENT * I understand that if hired, I will be an employee at will and that both I and this Company will have the right to terminate my employment at any time, with or without advance notice and with or without cause. This is called "employment at will" and no one other than this Company's president (and only if in writing, signed by the president and me) has the authority to alter this agreement, to enter into any written agreement for employment for a specified time, or to make any written or oral agreement contrary to this policy.									
Yes No Explain any gaps in em	*Date: ployment:	(MM/DD/YY	YY)						
* Are you currently employed? Yes No									
May we contact your cu	rrent employer? Yes	No							
* I hereby authorize and request any and all of my former employers and any other person, firm or corporation to furnish any and all information concerning any credit-worthiness and personal background and I hereby release each such employer or other person, firm or corporation from any and all liability by reasons of furnishing the requested information. I understand that if employed any misrepresentation or omission of facts requested is cause for dismissal.									
O Yes O No	*Date:		(MM/DD/YYYY)						

What Not to Do

Here is an application with a lot of mistakes. See if you can tell what's wrong.

					Date apr	18 10	
		CATIO PLOYMEN	gram to job status at	'S IS AN EQUAL OPPORTI Equal Employment Opportu- ensure that all applicants and s, wilhout regard to race, co a disabled veteran or veter	UNITY EMPLOYER and fully nity. Brown's has adopted a d employees are considered olor, religion, sex, national of an of the Vietnam Era.	n Affirmative Action Pro- d for hire, promotion and origin, age, handicap, or	
PLE	ASE PRINT INFORM	ATION REQUESTED	O IN INK. a physic	at the interests of all concern all examination before they a	ed, applicants for certain job re hired.	assignments must pass	
1)	lote: This application will be ontact the office where you	considered active for 90 day applied and request that you	s. If you have not been em ur application be reactivate	oloyed within this period and d.	are still interested in employ	rment at Brown's, please	
Name (albert	C. Smi	th social Sa	surity Number 4//-	76-	7614	-
Las	15760	n. 014	Michelfo		lease present your Social Securif	y Card for review) (5)	
County	Number	Street		City (1)	State	Zip Code	
	Sa	me 6			Current phone - or nearest phone	(7)	
Previous Ac	Number	Street	City St	ste Zip Code	Best time of day to contact (Answer only if position for whi	any	
If hired, can	you furnish proof of age?		Ves	No	are applying requires driving) Licensed to drive car?	Yes No	
If hired, can	you furnish proof that you are le	gally entitled to work in U.S.	Yes	No	Is license valid in this state?	Yes No	
							I
	ver been employed by Brown's.	YesNo	If so, when	Position		***	
	relative in the employment of Bro		Yes No	X			
CONSIDER	L OH MENTAL DISABILITY WILL ED. Alternative placement, if ava	NOT CAUSE REJECTION IF IN labels of an applicant who does no	BROWN'S MEDICAL OPINION of meet the physical standards	YOU ARE ABLE TO SATISFACTO of the job for which he/she was or	RILY PERFORM IN THE POSITION Iginally considered is permitted.	ON FOR WHICH YOU ARE BEING	
Do you have	any physical or mental impairm	ent which may limit your ability to	perform the job for which you a	e applying?	the have	a pack	(8)
9)pn	obten 4	- was in	Central.	State Ho	spital fo	L6 mont	14.0
if yes, what	can reasonably be done to acco.	mmodate your limitation?					
	School No. of Attended Years	Name Name	of School	City/State		Course or Average llege Major Grades	
NO.	Grammar (Holy Tr	inty	Scranto	yes Se	neral B	
EDUCATION	Jr. High 3	(Kest)	lieus	(°	011	B	
EDI	Other Other	WCH	7	(10) - "	il Coll	ege rep C	
	Callege 3	State	()	· Para to	.10	0	
		X CM C		Do co andos	NO]
MILITARY SERVICE		e Entered Date of Discharge	Highest Rank Held		nce-Related Skills and Experience opticable to Civilian Employment	e	
SER	USA 19	95 1998	E-Z	= radie	stuff		
	-(11)						
What experi	ence or training have you had of	her than your work experience, mi	litary service and education? (C	ommunity activities, hobbies, etc		ADMYST HAR WEST SET HE DO	i
1 am interest	led in the type of work I have che	ecked:			A CONTRACTOR OF THE PARTY OF TH	Accompanies and a second secon	
Sales 👗	Office X Mechanicz	Warehouse X	Other (Specify):				
	ring specific job	nything					
./	(check only one)	I am available	for (check only one)	-			1
		anne de la company	1201111		HOURS AVAILABLE	E EOD MODY	l .
1	emporary employment (6 days or		-Time Work	Sund	HOURS AVAILABLE	FOR WORK To	
12/5	emporary employment (6 days or gasonal employment (one seaso egular employment (employmen)	n, e.g. Christmas) Full		Mone	ay		

Adapted from JIST Works, Inc.

15) REFEREN	CES	FOUR EMPLO	YOUR FOUR MOST REC DYERS, USE THE REMAI ER THAT NAME IN THE F	NING SPACES FOR	PERSONAL	L REFERE	ICES, IF Y	OU WERE	EMPLOYED UNI	DER A MAIDEN	OR OTHER NA	ME
NAMES AND ADDRESSES OF FORI BEGINNING WITH THE CURRENT O	R MOST RECENT	Nature of Employer's Business	Name of Your Supervisor	What kind of work did you do?	Starting Date	Starting Pay	Date of Leaving	Pay at Leaving		Why did you leav Give details	e?	
OTE: State reason for and length of ina	ctivity between present	application date	and last employer.									T
dress Walnut St.	Tel. No.	Ichoo	p Eric	Clean	Month ? 99	\$7	Month	18)	Fire	d		
Scranton State	Zip Code		Burgess		Year	Per Week	Year	Per Week				
OTE: State reason for and length of ina	ctivity between present	application date	and last employer.	Cooked	for	af	06	-al	most	a year	^	
tress 3	Tel. No.	House	7 0 (16)	electrice	a south	\$1,50	Month /	\$1,50	Barr	a Duras	u	
slava aboo State P	Zip Code	110025	Matael	helpert	7/98	anhr	1		13033	1	10	
200000000000000000000000000000000000000				laborer	Year	Per Week	/ Year	Per Week	picker	don in	ruc.	
TE: State reason for and length of ina	ctivity between present	Α Ι		10.4	Month /	11	Month /		_			_
ress 143/2 Al O do C	m EET-1/1	1100.00	ction	Jack	6/	\$6	4/	\$/25	Comp	any		
Scranton State Pl	20 Code		Kimkersk	+ WILING	/43 Year	Per Week	/94 Year	Per Week	wend	Doke	-•	
TE: State reason for and length of ina	ctivity between present a	application date	and last employer.									-
"Central Hosp	fal	mental	Lunn	Clean	Month /	\$50	Month /	0	the got	better	-+	
less Washington &	Tel. No.	6 montal		NO	3/	pan	/ 1	Same	1.14.4	diraha	raed.	_
I cranton State P	A Zip Code	109-11	Donovan	7	Year	Per Week	/ Year	Per Week	WILL C		Juc.	
I certify that the information in this application is and all information concerning my previous emp	correct to the best of my knowled	dge and understand th	nat any misstatement or omissi	on of information is grou	nds for dismiss	sal in a 17	ice with Broi	vn's policy. I a	uthorize the referen	ces listed above to	give you any	
and all information concerning my previous emp agree to conform to the rules and regulations o	loyment and any pertinent inform Brown's, and my employment a	nation they may have, and compensation can	personal or otherwise, and reli be terminated with or without of	ease all parties from all	iability for any	dama 1 the	may result fr	om furnishing	same to you. In cor	nsideration of my en	nployment, I	
representative of Brown's other than the Preside	ent or Vice-President of the compa	any, has any authority	to enter into any agreement for	r employment for any spe	cified period o	f time, or to n	ake any agri	ement contra	ry to the foregoing.	In some states, the	law requires	
that Brown's have my written permission before		ne, and hereby author	orize Brown's to obtain such re	1 ha t	0							
	Applicant's Signature	600	nich, 17	1000	<u> </u>							
INTERVIEWED'S CONNENTS Date of			NOT TO BE FILLED O	UT BY APPLICANT								_
Emp.		Tested	**	v	(Store will	enter dates a	required.)	1		Mailed	Completed	
l really Dept or	Regular Part-time	Physical examina	tion scheduled for	ESKICK "	,	REF	RENCE RE	QUESTS		not	yet	_
need a Job Tale		Physical examina	tion form completed	didn't	get	CON	SUMER REF	ORT			Ų	
100 now. Job Title	Job		0	re.	0	With	Tax (W-4)				27	
Code	Grade					State	With Tax				1	
		Review Card pres	pared	Minor's Work Permit							10 20	
Compens Arranger	ient an offer	100 C 100 C 100 C 100 C 100 C										
Compens Arranger Manager	10	Timecard prepare	ed 6	Proof of Birth								119
Compens Arranger	, 10	Timecard prepare		Proof of Birth Training Material Given to Employee								

Adapted from JIST Works, Inc.

Answers—What Albert Did Wrong

- 1. Last name should come before first name.
- 2. Date should be written out.
- 3. Social Security number contains scribbled-out number.
- 4. City and state are missing.
- 5. ZIP code is missing.
- 6. Address should be written again.
- 7. Phone number is missing.
- 8. It's better to say "will explain at interview."
- 9. If you have a physical disability, you should be able to state what special equipment you would need to help you do the job.
- 10. The city and state should be written out each time.
- 11. Something such as "Army" should have been written, not "USA." List of skills should be more specific.
- 12. Only one option should be checked here.
- 13. Should write "Will explain in interview" here.
- 14. Should list the hours for each day (if you are available anytime, list the normal work hours for the position, if you know them).
- 15. Need the complete address for each employer.
- 16. Supervisor's last name is missing.
- 17. Need complete starting and ending dates for each job.
- 18. Rate of pay is missing.
- 19. Need to come up with better reasons for leaving each job.
- 20. Name should have been signed. First name should have come first.
- 21. Do not write *anything* in the section that says "Not to be filled out by applicant."

Date April 1, 2000

APPLICATION FOR EMPLOYMENT

PLEASE PRINT INFORMATION REQUESTED IN INK.

BROWN'S IS AN EQUAL OPPORTUNITY EMPLOYER and fully subscribes to the principles of Equal Employment Opportunity. Brown's has adopted an Affirmative Action Program to ensure that all applicants and employees are considered for hire, promotion and job status, without regard to race, color, religion, sex, national origin, age, handicap, or status as a disabled veteran or veteran of the Vietnam Era.

To protect the interests of all concerned, applicants for certain job assignments must pass a physical examination before they are hired.

Note: This application will be considered active for 90 days. If you have not been employed within this period and are still interested in employment at Brown's, please contact the office where you applied and request that your application be reactivated.

lame _	Smith	A	Ibe	rt (Claude	Social Secu	urity Number 411-	76-2	614		
ddress _	1526	Nort	h C	otter S	Street	S	cranton "	Please present you	ur Social Security Card	1860 Zip	07.
	Numb	er		Street			City	State		Zip	Code
ounty _							1	Current phone	555	-121	2.
revious A	Address Number			Street	City	Sta		or nearest pho Best time of da	ay to contact aft		2 p.r
				Sireer	City	Sia	ite Zip Code		position for which you	ı	
	in you furnish proof of a				Yes		No	are applying re Licensed to dr	equires driving) ive car?	Yes _	No
hired, ca	in you furnish proof tha	t you are lega	illy entitled	to work in U.S.	Yes		No	Is license valid	I in this state?	Yes .	No
	terrore discussion		11811			3, 7, 40					
ave you	ever been employed by	Brown's.	Yes	No	/ If so, whe	n	Position				
ave you	a relative in the employ	ment of Brow	n's Depart	ment Store?	Yes	No V	,				
PHYSIC	AL OR MENTAL DISAE	BILITY WILL I	NOT CAUS	E REJECTION IF IN	BROWN'S MEDICAL	OPINION Y	OU ARE ABLE TO SATISFACT	ORILY PERFORM	IN THE POSITION FO	R WHICH YOU	J ARE BEING
							f the job for which he/she was c	eriginally considere	d is permitted.		
you ha	ve any physical or men	tal impairmer	t which ma	ay limit your ability to	perform the job for w	hich you are	e applying? No				
yes, wha	it can reasonably be do	one to accom	nodate you	ur limitation?							
	School Attended	No. of Years		Nam	e of School		City/State	Graduate?	Course College M		Average Grades
NO	Grammar	6	H	oly Trin	rity		Scranton, PA		Genera	Ī	В
EDUCATION	Jr. High	3	Cn	estriew	Junior H.	S.	Scranton, PA		Gener	al	B
Onc	Sr. High	3	W	arren Ce	intral H	.S.	Scranton, PA		College	Prep	C
E	Other	-						en-anning.			
	College	3		liana-	at Indp	ols	Indpls, IN		Electro In pro	gress	В
> 111	Branch of Service		Entered	Date of Discharge	Highest Rank Held			rvice-Related Skills			
VICE	United	-	V C 1687/		1110				an Employment		
MILITARY SERVICE	States	6-2-	94	4-15-99	A/IC	77		1101-04		1000	
20)	Air Force				Airman	Kao	lio and sma	11 elect	ronics i	epair	
	/111 10100	100			IFIRSL CIUS						
/hat expe	erience or training have	you had othe	er than you	r work experience, i	nilitary service and ed	ucation? (Co	ommunity activities, hobbies, et	c.)			
Heren	建设等的股份等 有					and the same					
	ested in the type of wor					Pa	00.0				
ales	Office	Mechanical		Warehouse	_ Other (Specify):	VE	pair				
r the foll	owing specific job										
am seek	ing (check only one):			l am availab	e for (check only one)						
-	Temporary employmen	it (6 days or l	ess)	Pa	rt-Time				OURS AVAILABLE FOR		
	Seasonal employment	(one season,	e.g. Chris	tmas) Fi	II-Time Wor	k	Sun	day 8	a.m. To	Clos	ie
_/	Regular employment (employment f	or indefinit		part-time, indicate ma:		s per week	nday 8	a.m. To	610,	-
	period of time)			ar	d enter hours available	e in block to		sday 9	0.m. 10	-10	36
	ary, indicate dates avail	200000000000000000000000000000000000000				10101		dnesday 8	-	410	M. 764
	been convicted during			a serious crime inve	olving a person's life o	r property?		rsday 8	- WY	C10	SE
10	YES If	yes, explain:					Frid	- 6	7	- Int I co	se
							Sati	urday	a.m. To	cl	ose

Adapted from JIST Works, Inc

	REFER	RENCES		FOUR EMPL	YOUR FOUR MOST REC OYERS, USE THE REMAIL FER THAT NAME IN THE F	NING SPACES FOR I	PERSONAL	REFERE	NCES. IF YO	U WERE	EMPLOYED UND	ER A MAIDEN O	
BEC	SINNING WITH THE C	S OF FORMER EMPLO	ECENT	Nature of Employer's Business	Name of Your Supervisor	What kind of work did you do?	Starting Date	Starting Pay	Date of Leaving	Pay at Leaving		Why did you leave? Give details	
NOTE: State rea	ason for and leng	th of inactivity be	etween present ap	plication dat	e and last employer.								
Address 1275 Gity Scran		17	Tel. No. 555-2/// p Code 8515	Elec- trical sub- contract		Electrician	99 Year	Per Week	Present Year	\$280 Per Week		, work sci	hedule
Name Salare rea					e and last employer.	oid odd/ind	Month	ent	obs, c	ollege	courses -	- 5 mon	ths
Address 593 City Scran	Walnut	tate PA Zi	Tel. No.555-3111 p Code 18505	Mainten ance of schoo	Burgess	Custodian	7 98 Year	\$260 Per Week	3 99	\$260 Per Week	Desired	a more	tion
	ason for and leng	th of inactivity be	tween present ap	plication dat	e and last employer.								
Address Hwy Gily Gran	d Forks 5	tate ND Zi	ase-USAF 181 No 597-2112 19 Code 58211	U.S. Air Force	Technical Sergeant Denise Hager	Small electronics + radio repair	95 Year	\$250 Per Week	/98 Year	\$275 Per Week	expired	service - Honor	rable
			tween present ap	plication dat	e and last employer. Co			aining	+elect	ronics	repair so		mos.
Name Wayn Address 1436 City Scra	N. And	erson Dr.	Tel. No. 555-4141	Heavy + light constr.	Kim Lenski	Electronic equipment iRstaller	Month 693	\$240 Per Week	Month 4 4 4 4 Year	\$250	Company busines Air Fo	went of -joine	d U.S.
and all inform agree to conf representativ	nation concerning my p form to the rules and re re of Brown's other than	revious employment an agulations of Brown's, a the President or Vice-f ssion before obtaining o	d any pertinent informati ind my employment and i President of the company	on they may have compensation ca , has any authors	that any misstatement or omiss e, personal or otherwise, and rei no be terminated with or without ty to enter into any agreement to horize Brown's to obtain such re	lease all parties from all li cause, and with or withou r employment for any spe ports.	ability for any t notice, at ar	damage thany time, at the	may result fr option of eit	om furnishing ner the Comp	same to you. In contant or myself. I unde	sideration of my emp rstand that no unit r	oloyment, I nanager or
INTERVIEW.	in courtere	Date of		Tested	NOT TO BE FIELED O	OT BT AFFEIGANT	101	enter dates				Mailed	Completed
INTERVIEWER'S COMMENTS			Benular		nation scheduled for		(Store will		ERENCE RE	OUESTS		Mailed	Completed
							_						
			Physical exami	nation form completed				ISUMER REF	ORT				
								With.Tax (W-4)					
							Stat	e With Tax					
		Arrangement		Review Card pr	repared	Minor's Work Permit							
		Manager Approving		Timecard prepa	sred	Proof of Birth							
Prospe	ect for	Employee No.	Rack No.			Training Material Given to Employee							
		1											

Adapted from JIST Works, Inc.

Cover Letters and Other Job Search Correspondence

The Purpose of a Cover Letter

- *To tell* the employer what type of position you are seeking and provide your résumé objective.
- *To entice* the employer to learn more about you by reading your résumé.
- *To impress* the employer by showcasing your knowledge about the company and/or its goals.
- *To show* the employer how well you can express yourself.

Getting Started...

Address the letter to a specific individual. Call to request the name and title of the person who will be considering your application. If you are unsure of the gender of your addressee, always ask, and in your salutation, write "Dear Mr." or "Dear Ms." (never Mrs. or Miss). Avoid "To Whom It May Concern." If you cannot find an individual to send the letter to, you may direct the letter to someone with a specific job title such as Human Resources Manager, Director of Editorial Services, or Dear Sir or Madam.

Write an attention-getting introduction. Remember, you are trying to entice the reader to want to get to know you better, and ultimately hire you.

State the position for which you are applying and point out your relevant qualifications. Do not merely repeat the contents of your résumé. Select specific experiences relevant to the job and discuss them. Fill in the blanks your résumé leaves open. Tell the employer why *you* are uniquely suited for the job. Avoid using "I" to start every sentence.

Tailor your letters to the needs of the company and the requirements of the position. How will *the employer* benefit by hiring you? Want ads and company publications offer clues about what to stress. Get inside information about the workings of your chosen industry and let them know that you are aware of – and possess – exactly what it is they are looking for in an employee.

Inform employers of your intention to contact them within a specific period of time (such as a week, 10 days, two weeks). Then, be sure to carry out the follow-up action you mention. It's a good idea to tell the employer how to reach you during business hours.

Match your stationery and résumé in size, weight, and shade. Also, do not exceed one page. You are trying to get their attention in an organized and concise manner.

Don't forget to sound positive and confident!

The Structure of the Cover Letter

Your Street Address City, State Zip Code

Date Mr./Ms. Recruiter's Full Name Recruiter's Title, Department Name Company Name Street Address City, State Zip Code

Dear Mr./Ms. Last Name Only:

<u>The opening paragraph</u> should state **why you are writing** and why you are interested in the organization. If you are writing a letter of application, you should name the specific position for which you are applying. Also, tell the employer how you became aware of the vacancy. If a former employer or someone else referred you to the employer, this is the best place to drop that person's name and mention that he or she suggested you write.

<u>The second paragraph</u> is where you draw attention to your résumé and highlight specific skills relevant to the potential employer. This paragraph is devoted to explaining **your qualifications**. Cite achievements and qualifications related to the position desired. If you have qualifications that are not noted on your résumé, this is your opportunity to discuss them.

<u>The third paragraph</u>, sometimes combined with the second paragraph, states why you are right for this job and **demonstrates your knowledge of the employer and their goals**. Tell them why you should be considered for the position you are applying for. A little bit of homework on the company or the industry can really pay off by showing the employer that you are serious about your application, and informed about the type of work and experience that it requires.

<u>The closing paragraph</u> states **what you will do next** (such as calling to arrange an appointment at the employer's convenience) or what you would like the recipient of the letter to do next. Ask for an interview. Mention that you are including your résumé. Inform the employer when you will make contact with them again. In your closing, thank the employer for their time.

Sincerely,

Your Signature Here

Your Name Typed Name

Enclosure(s) (This indicates that your résumé and/or additional materials are enclosed)

Sample Cover Letter

9781 College Street Springfield, MO 65807

April 15, 20--

Ms. Laura Liu Web Manager Amazon P.O. Box 6898 Seattle, WA 98961 The cover letter, sometimes called an application letter, serves as an introduction to your résumé, highlighting specific qualifications or objectives, and exhibiting written communication skills. It can also include additions to the résumé that specifically match the job description. Your cover letter and résumé should not contain contradictions.

Dear Ms. Liu:

While researching information on Amazon.com, I discovered an opening in the web development department as a web designer. Upon graduation from Ozarks Technical Community College this May with a degree in Computer Information Science, I would like to use the knowledge, skills and experience to promote Internet businesses like yours.

I have had extensive experience in web design, along with writing creatively in the corporate world. However, my true interest lies in how to merge innovative writing with cutting-edge technology. For the past year, I have been working in the web development office at Ozarks Technical Community College improving the content of the website. In addition to my online experience, I have also worked for an e-commerce business located in Springfield. I am confident that I could bring creativity, grace-under-pressure, and style to the job.

I understand that Amazon.com has been on the forefront of technology since its beginning in 1995. With my flair for the creative and my ability to reach a rainbow of readers, I am well-suited to help your company expand well into the millennium. Your mission to transform Internet buying into the fastest, easiest, and most enjoyable experience possible is one that I could substantially aid with my web design experience.

More importantly, though, a letter and résumé can only tell you so much about my motivations and qualifications. I would like to discuss my background with you in person and would be willing to travel to Seattle at my own expense to do so. I'll call you at the end of next week to confirm that you have received my enclosed résumé and portfolio and to discuss whether such a meeting would be possible.

Thank you for	r your	consid	leration.
---------------	--------	--------	-----------

Sincerely,

Harper Smith

Harper Smith

Sample Application Letter

1225 Sherman Avenue Springfield, MO 65809

April 15, 20--

Ms. Mary Kay Nelson Manager of Human Resources Continental Industries, Inc. 2900 Rosemont Boulevard Rosemont, MO 60018 An application letter is used to generate job interviews. Use this type of letter to respond to specific openings. You want to demonstrate that you have the skills and qualifications required for the position.

Dear Ms. Nelson:

I am applying for the web developer position that was advertised with Ozarks Technical Community College Career Employment Services this week. The position seems to fit very well with my education, experience, and career interests.

Your position requires skills in various types of programming and software used in web development. My academic program in computer studies emphasized C#, Java, and SQL. In addition, I have extensive experience in using several software packages in web development, including Adobe Illustrator, Photoshop, After Effects, and Dreamweaver. My experience as a department computer consultant gave me exposure to PC (Windows 2010) and Macintosh platforms as well as Cisco and NT LANs. Additionally, I worked as a summer intern in computing operations for a local newspaper where I gained knowledge of enterprise systems and e-commerce operations. My enclosed résumé provides more details on my qualifications.

My background and career goals seem to match your job requirements well. I'm confident that I can perform the job effectively. Furthermore, I am genuinely interested in the position and in working for Continental Industries, Inc. Your firm has an excellent reputation and comes highly recommended to me.

Would you please consider my request for a personal interview to discuss my qualifications and to learn more about this opportunity? I will call you next week to see if a meeting can be arranged. Should you need to reach me, please feel free to contact me at 417-683-4388 or mlopez@otc.edu.

Thank you for your consideration. I look forward to talking with you.

Sincerely yours,

Marisa Lopez

Marisa Lopez

Sample Prospecting Letter

1600 Sherman Avenue, #301 Springfield, MO 65802

April 15, 20--

Mr. Brent Newman Director of College Recruiting Gray Construction Company 4500 Randolf Drive Chicago, IL 60601 A prospecting letter is used to prospect or search for possible openings and generate job interviews. This type of letter is used most often in long-distance searches and focuses on broader qualifications that match the work environment.

Dear Mr. Newman:

I read your company's description in NACE's *Job Choices for Science, Engineering, & Technology Students* and would like to inquire about employment opportunities in your civil engineering department. I want to work in the engineering field and would like to move to the Chicago area after graduation.

I shall receive my AAS degree in Drafting and Design Technology from Ozarks Technical Community College this May. My interest in engineering started in high school when I attended a student Introduction to Engineering program at a local university in my hometown. This interest further developed through a variety of construction jobs during college. My internship with a construction company in my hometown convinced me to pursue this field. When I researched the top construction firms in Chicago, Gray Construction emerged as having a strong market position, an excellent training program, and a solid reputation. In short, you provide the kind of professional environment I seek.

My education and experience match the qualifications you seek, but they don't tell the whole story. I know from supervisor feedback that I have the technical and interpersonal skills you seek. My relatively extensive experience gives me confidence in my career direction and in my abilities to perform competently.

My résumé is enclosed for your consideration. I plan to call you during the week of May 4 to discuss employment possibilities. In the meantime, if you need to contact me, my number is 417-491-8843 and my email is jchen@otc.edu. Thank you very much for considering my request. I look forward to talking with you.

Sincerely,

Jeff Chen

Jeff Chen

Sample Networking Letter

543 State Street Springfield, MO 65803

April 15, 20--

Jessica Hudson, M.S.N. Missouri Institute of Health 10 Center Drive Mount Vernon, MO 65708 A networking letter is used to create informational interviews, not job interviews. It can open doors with employers to conduct job market research, define career goals and discover vacancy information within an industry or geographic location. Usually, a résumé is not attached to this document.

Dear Ms. Hudson:

Dr. Charlotte Cook, instructor of practical nursing at Ozarks Technical Community College, suggested that I contact you. She thought that, as a former graduate, you would be in an excellent position to assist me with a career decision.

As a nursing student, I am exploring which career environment to pursue. Hospital, physician's office, and public health nursing environments all sound interesting to me at this point, but I want to go into my campus interviews next semester with a clear sense of direction. I would like to get your advice on the long-term career implications of each path.

Next week I will call you to see if we can arrange a brief meeting at your convenience. Thank you for considering my request.

Sincerely,

Ashley Karrison

Ashley Harrison

Sample Thank-You Letter

8976 E. Independence Springfield, MO 65804

April 15, 20--

Dr. Franklin Watson Director, Technical Design Group Midwest Engineering Systems, Inc. 1220 Warwick Avenue Strafford, MO 64531

Dear Dr. Watson:

A thank-you or follow-up letter is one of the most important job search tools you can utilize. It is used to express your appreciation and strengthen your chances of being hired by a company. If possible, it should be sent within 24 hours of an interview. A letter should also be sent to anyone who helped you in the job search process. If that is not possible, request that your appreciation be extended to the entire group you met during the interview.

Thank you very much for interviewing me yesterday for the associate drafter position. I enjoyed meeting you and learning more about your research and design work.

My enthusiasm for the position and my interest in working for MES were strengthened as a result of the interview. My education and cooperative education experiences fit nicely with the job requirements, and I am sure that I'll make a significant contribution to the firm over time.

I want to reiterate my strong interest in the position and in working with you and your staff. You provide the kind of opportunity I seek. Please feel free to contact me at 417-685-5555 or rrameriz@aol.com if I can provide you with any additional information.

Again, thank you for the interview and your consideration.

Sincerely,

Robert Romeriz

Robert Rameriz

Sample Acceptance Letter

2468 Freedom Road Mansfield, MO 65742

April 15, 20--

Mr. Jack Walinski Division Manager Data International Corporation 1212 Corporation Lane Northbrook, IL 60022 An acceptance letter is used to accept a position and confirm the terms of employment. You usually send this letter following a telephone conversation offering you the position. It helps reinforce the employer's decision to hire you.

Dear Mr. Walinski:

I'm writing to confirm my acceptance of your employment offer of April 20 and to tell you how delighted I am to be joining Data International in Northbrook. The work is exactly what I have prepared to perform and hoped to do. I feel confident that I can make a significant contribution to the corporation, and am grateful for the opportunity you have given me.

As we discussed, I will report to work at 8:00 a.m. on July 1 and will have completed the medical examination and drug testing by the start date. Additionally, I will complete all employment and insurance forms for the new employee orientation.

I look forward to working with you and your fine team. I appreciate your confidence in me and am very happy to be joining your staff.

Sincerely,

Andrea Nguyen

Andrea Nguyen

Sample Withdrawal Letter

13579 Edison Avenue Bolivar, MO 64587

April 15, 20--

Ms. Melinda Long Director, Human Resources Irvine Regional Hospital 8989 Wagner Road Irvine, CA 92618 A withdrawal letter should be sent to a potential employer if you accept another job offer. You have an ethical responsibility to let that company know of your decision. You should thank them for considering you as a candidate. DO NOT say that you obtained a better job than the one they were offering to you.

Dear Ms. Long:

I am writing to inform you that I am withdrawing my application for the physical therapist assistant position. As I indicated in my interview with you, I've been exploring several employment possibilities. This week I was offered a position with a local hospital and, after careful consideration, I decided to accept it. The position provides a very good match for my interests at this point in my career.

Thank you very much for interviewing and considering me for your position. I enjoyed meeting you and learning about your hospital. Best wishes to you and your staff.

Sincerely,

Hannah Fox

Hannah Fox

Sample Rejection Letter

1216 Emerson Street Battlefield, MO 65741

April 15, 20--

Mr. Greg Dupont Senior Chemist Ciba Specialty Chemicals Corporation 1700 Colonial Parkway Williamsburg, VA 23176 A rejection letter may be used to decline employment offers that do not fit your objectives and interests. You should be thoughtful when choosing the proper words to create this document. Indicate that you have given careful consideration to your decision not to accept the position. Be sure to thank the

Dear Mr. Dupont:

Thank you very much for offering me the position of electronics technician with Ciba Specialty Chemicals Corporation. I appreciate your discussing the details of the position with me and giving me time to consider your offer.

You have a fine organization and there are many aspects of the position that are very appealing to me. However, I believe it is in our mutual best interests that I decline your kind offer. This has been a difficult decision for me, but I believe it is the appropriate one for my career at this time.

Thank you again for the consideration and courtesy given to me. It was a pleasure meeting you and your fine staff.

Sincerely,

Melanie Thomas

Melanie Thomas

Power Phrases

Consider using adaptations of these key phrases in a cover letter prior to face-to-face meetings.

I have attached my résumé for your review. I would appreciate any feedback you may have regarding effectiveness and strength. I understand you may not have any searches underway that would be suitable for me at this time, but I would appreciate any future considerations.

I look forward to discussing my background and the position with you in greater detail.

I'm seeking an opportunity to join a company that can benefit from my expertise and experience while offering me a challenging work environment and continued professional growth, as well as commensurate compensation.

If you feel that any of the strengths outlined in my résumé could make a valuable contribution to your organization, please contact me at your convenience to discuss my qualifications.

Consider using adaptations of these key phrases in a follow-up/thank you letter after face-to-face meetings.

In addition to experiencing a very enjoyable and informative interview, I came away very enthusiastic about the position you are seeking to fill within your organization.

It was a pleasure meeting with you yesterday in your office. I appreciate the time you spent with me, as well as the valuable information you offered during the interview.

I want to take this opportunity to thank you for the interview today. I was very impressed with the operation, and I am enthusiastic about the prospects of joining your team.

I would like to take this opportunity to thank you for the interview this morning, and to express my strong interest in the position of (*title*) with (*company*).

Since you are going to reach a decision quickly, I would like to mention the following points, which I feel qualify me for the job we discussed.

From our conversation, I feel confident in my ability to reach and exceed your expectations.

Adapted from Cover Letters That Knock-Em Dead

Résumé Writing

Your Résumé

Piecing Together Your Résumé

The following is an in-depth guide for constructing your résumé. Consider these steps as you create your document.

- Envision what the employer wants
- Assess your own interests, skills, abilities, experience, and personal characteristics
- Construct a rough draft of your résumé
- Test market your résumé
- Utilize Career Employment Services resources
- Utilize resources outside of Career Employment Services
- Revise your résumé
- Put your résumé on high quality paper
- Proofread your résumé a final time before sending it out

Sample Formats and Résumés

Take a look at the following examples for some more ideas.

- Résumé Formats
- Typical Résumé Sections
- Chronological Format
- Functional Format
- Combination Format
- Before and After Résumé
- Allied Health Résumé
- Technical Education Résumés
- References
- General Education Résumé

REMEMBER...

The purpose of a résumé is not to get a job, but to get an interview with the employer.
Employers generally look at résumés for only 30-40 seconds.

Additional Information

Don't forget to take a look at the extra tips and information at the end of the résumé section!

- Action Verbs
- Electronic Résumés
- Common Mistakes
- Websites for Résumé Tips



Résumé Builders

Career Employment Services hosts résumé builders on both College Central Network and Career Coach. Now you can create, present and manage your résumé all online in a safe and friendly place.

- Easily write high impact résumés using interactive examples
- Display your résumé as an online document and make it available to employers to view
- Style your résumé using a myriad of format options
- Store it online and never worry about losing it
- Receive feedback from résumé professionals at Career Employment Services

Your résumé can be displayed as a traditional Microsoft Word document, or you can save it to a flash drive or your computer hard drive for later printing or mailing as an email attachment. These are extremely innovative, flexible, and powerful tools for getting noticed and gaining an advantage in today's competitive job market.

Here are a few reasons to use a résumé builder on College Central Network or Career Coach:

- Step-by-step instructions and examples
- Trouble free spell-check and cut-and-paste features
- Saves significant time and helps create a presentation of skills and abilities
- Multiple formats for use in varying situations: Rich Text, Plain Text, PDF & HTML

College Central Network

www.collegecentral.com/otc

College Central Network (CCN) allows you the ability to upload a résumé file or build it in CCN's Résumé Central; control who can see it; and forward it to prospective employers. Your résumé will be reviewed by the Career Employment Services office and must be approved before it is viewable to employers. Suggestions for improving the document are often made before approval is given. Uploading a résumé into Résumé Central enables you to apply online to job postings that are of interest to you. And, if you so authorize, it also makes you eligible for referrals to employers by the Career Employment Services office, and/or allows employers to review your résumé online. Build an online portfolio in Career Portfolio Central to support your résumé and demonstrate your best work to employers.

Career Coach

http://otc.emsicareercoach.com

Career Coach comes with a one-of-a-kind résumé builder. This easy tool uses a vast database of career information to automatically fill out portions of your résumé, getting you quickly on the right track. Let Résumé Builder help you with your phrasing and vocabulary. Enter the job title you are interested in and Résumé Builder will suggest tasks and skills that may apply to your situation, giving you the phrasing you need to present your point in a professional way.

Piecing Together Your Résumé

A résumé should be long enough to entice hiring managers to call you for job interviews. There is no right way to construct a résumé, but by following these suggestions you will be able to make a concise representation of the knowledge, skills, and experiences you could bring into the workplace. The next few pages detail each item on the checklist, supplemented by information on posting online résumés, sending email résumés, and sample résumés.

Envision what the employer wants

Are they looking for people with a lot of experience in one area or those who have general experience in many areas?

Are they looking for people who are willing to work their way up the ladder? Do they want someone who is willing to travel?

Assess your own interests, skills, abilities, experience, & personal characteristics

What do you do best?

What tasks do you enjoy doing?

What are the areas in which you have experience and skill?

What are the areas that you would like to learn about?

How does all of this information pertain to the job for which you are applying?



Construct a rough draft of your résumé

The following are topic areas often included in résumés. These are typical headings, but not the only ones you can include. Use them as guidelines in developing a first draft. You'll also want to choose between a chronological or functional résumé, or use a combination of both. There are examples of each in this guide. Choose the one that best highlights the experience you have that relates the most to the position for which you are applying.

Personal Data

Always include:

- your name (should be the biggest thing on the page)
- your address (City, State, and Zip Code only)
- local *and* permanent phone number(s), if applicable
- your email address (if you check it regularly & it is professional sounding)

Professional Objective (optional)

Make a concise, positive statement about your work goals. Indicate:

- job title
- place (geographic preference if there is one)
- type of job (part-time, full-time, summer, internship)

The more focused the better. If you are aiming at a diverse group of jobs, consider leaving the objective off the résumé and explain your interests in the cover letter instead.

Education

Include:

- name of school, city, and state
- your degree and program/major, date of graduation (month & year) or expected date of graduation
- minor and/or area of concentration
- GPA, cumulative and/or that of major, if it is 3.0 or above
- relevant coursework that you feel will add to your qualifications and are not implied by your major or minor
- other colleges you have attended (optional)
- accomplishments (i.e., financed 80% of education through..., consistently worked 20-25 hours per week while full-time student, graduated in four years, etc.)

Do not include high school information if you have substantial post-secondary education or training.

Work History

Include:

- job title, place of employment, city and state, and dates of employment (list most recent jobs first and work backwards in time)
- job description in a way that clearly highlights relevant skills. This can be done through several short concise statements that begin with a past tense action verb and are set apart from the rest of the text by bullets. You should also use high impact adverbs, qualifying adjectives, and action verbs
- quantification when possible (i.e., supervised a staff of 10, increased sales by 15%, handled up to \$15,000 daily, etc.)
- description of your experience as it relates to the position or field of interest
- alternative headings, if necessary, to separate experience that is most directly related to your objective. Examples include: Computer Experience, Sales Experience, Financial Experience, Writing Experience, Retail Experience, Banking Experience, or Foreign Travel, Languages, Leadership Experience.

Competencies or Career-Related Skills

Inclusion of this section on your résumé can be very beneficial, especially if you do not have a lot of work experience. Under this heading, you would have one to five subheadings that describe skills that you acquired through any activities and/or jobs in which you have been involved.

Examples:

- financial skills
- communication skills
- creative skills
- computer skills
- writing skills
- leadership skills
- foreign language skills



Related Professional Information

Any of the following can become a separate category if your background warrants:

- licenses and certificates currently held
- honors, scholarships, awards, and fellowships earned
- professional organization memberships and offices held
- publications
- affiliations with civic and community groups/volunteer work
- extracurricular activities/leadership
- internship/co-op experiences

References

References can be listed in a variety of ways. Currently, the preferred method is listing your references' names, job titles, employer names, emails, and phone numbers on a separate sheet of paper. Be sure to put your name and contact information at the top in case your reference sheet gets separated from the résumé. On your résumé do not indicate that *references are available upon request*. This is not necessary. References are expected; you are stating the obvious. Make sure each of your references has agreed in advance to write reference letters or answer phone calls concerning your candidacy. Professional references from work or school tend to carry more weight than personal character references.

Test market your résumé

Give your résumé to ten people you trust to give you honest feedback. You should try to get the opinions of people in the industry, professionals/faculty/advisors in the field who know you, people who understand résumé format, Career Employment Services (CES) staff, and people who do well with grammar and editing.

Utilize Career Employment Services Resources

Résumé reviews are essential in the résumé writing process. You can bring a typed draft of your résumé and a Career Employment Services (CES) staff member will talk with you one-on-one about what you have done well and what can be improved. This generally requires an appointment, and usually takes up to an hour.

Career Employment Services has other resources on a variety of career-related topics that are available for your use. Stop by the CES office for more information on networking, interviewing, and writing letters to support your résumé.

Another resource to utilize is the Mock Interview program. You have the option of making an appointment for a mock interview with a staff member or using the online practice interview system at http://otc.interviewstream.com/. After the interview you and a staff member can review and discuss your performance. The InterviewStream self-produced practice interview is recorded and available to you, as well as to CES staff. You can instantly review your responses, request feedback from CES staff, or forward the simulated interview to instructors, employers, family or friends to seek their valuable feedback.

Utilize resources outside of Career Employment Services

Be sure to use all accessible resources. Visiting websites is one great way to learn more about how a company works. Also, talk to people you know who are in the field you anticipate entering. Faculty, staff, advisors, professionals, etc. are almost always willing to speak with you.

Revise your résumé

Consider what you have learned through research and your test market. Pay close attention to the words you choose. Look at the verb suggestions and common résumé mistakes sheets in this packet. Follow the same basic rules as described in the "make a rough draft of your résumé" section. Continue to have people review your résumé after each revision you make.

Put your résumé on high quality paper

Make sure that your résumé and reference sheet both utilize the same color paper and font. If you have a cover letter, use the same type of paper for it, too. Don't use an exotic paper stock or color. In most cases the best paper to use is 32 lb. in white, ivory, or light gray. Be aware when choosing paper types that marbleized paper does not fax or scan well, in case an employer would be faxing or scanning your information to a co-worker, etc. Photographs can be used in certain fields, (such as modeling or acting), but are usually inappropriate.

Proofread your résumé a final time before sending it out

Make sure there are no grammatical errors or misspelled words. Also, check to see that you are consistent in using fonts, spacing, and overall style throughout your résumé, reference sheet, and cover letter. Do not staple anything together. If you want to attach anything, use a paperclip. It is ideal to put your résumé in a large envelope to prevent folding.



Sample Formats and Résumés

Chronological résumés are best used by people who have had one job or have been in the same field for a long period of time. This format emphasizes past experiences.

Advantages:

- Easiest to prepare and most preferred.
- Steady employment record is highlighted.
- Most recent experience is listed first.

Disadvantages:

- Part-time and summer jobs may not relate to college major or industry.
- Reveals employment gaps.
- Skills and achievements may not match current position search.

Functional résumés are best used by career changers, frequent job changers, and those with limited experience. This format emphasizes sets of skills. (Generally speaking, this format is not recommended because it raises too many red flags and signals that all information is not included, such as relevant work experience directly related to your job target.)

Advantages:

- Organizes experience in terms of skills and accomplishments.
- Camouflages spotty employment record.
- Downplays positions not related to current job search.
- Recent graduates with limited experience can emphasize courses of study and extracurricular activities.

Disadvantages:

- Raises employer suspicions if dates and places of employment are left out.
- Does not allow highlights on companies for whom you have worked.

Combination résumés are recommended for mid-career changers (downplay earlier dates) and recent graduates. Combination résumés combine the skills and accomplishments section from the functional format with the employment history from a chronological format.

Advantages:

- Matches skills and accomplishments to job requirements.
- Shows stability and employment history.
- Sections can be changed to market you in the best possible light.

Disadvantages:

- May be difficult for inexperienced résumé writers to write.
- Employers lose interest with poorly written and unattractive résumés.

Typical Résumé Sections

Below are some typical résumé sections; however, the sections you include, and their order, will vary depending upon your own personal experiences, education, and skills. Create sections that reflect your unique experiences and skills and organize within the résumé so that the most relevant sections are first!

NAME

City, State, Zip Code

Phone Number Professional Email

OBJECTIVE or PROFILE

- Tailor this section to a particular type of career field and/or organization and highlight what value **YOU** offer the employer, not what you want to gain.
- Who you are (experienced professional, current student, recently degreed, etc.).
- Job title or general career field you are seeking.

SKILLS AND QUALIFICATIONS

- Highlight in 3-6 bullet points a summary of your most applicable and/or transferable skills and qualifications such as computer programs, equipment, and/or procedures (e.g., 10-Key to Touch, Excel, MIG/TIG, CNC lathes, Radiographs)
- Place in columns or separate by use of bullets/symbols as dividers between data points.

EDUCATION

- Include at a minimum:
 - College/University Name, City, State, Type and Name of Degree/Certificate seeking or earned (no abbreviations) and most recent first.
 - Graduation date (not dates of attendance), even if in the near future, or "In Progress".
- GPA if 3.0 or higher (Overall or In Major), Dean's List, Cum Laude, etc.
- Relevant courses completed, listed by title, if lacking related work experience.

RELEVANT EXPERIENCE

Jobs, Internships, Practicums, Student Teaching

- Include at a minimum: Company/Organization Name, Job Title, City, State, Dates of Employment.
- Clearly distinguish between paid and unpaid experiences through the job title:
 - o Medical Laboratory Technician vs. Practicum Student
 - o Place unpaid experiences under a separate section like MEDICAL PRACTICUMS.
- Use strong resume action verbs to bullet 3-5 accomplishment statements.

LICENSES and CERTIFICATIONS (Optional placement under EDUCATION)

List any relevant licenses or certifications and date of certification or pending certification.

HONORS, ACTIVITIES, LEADERSHIP, VOLUNTEER EXPERIENCE

- Include academic, program/major and college associations, committees, employment or academic recognition and dates, and titles (President, Chair, Secretary, Member, etc.).
- Include a short description of the group and/or your duties if it is not obvious to the reader.
- Format consistently within the section and use bullets to avoid long lists.
- Include special projects that provided you with "real work" experience.

ADDITIONAL WORK HISTORY (Unrelated experiences but indicates employability)

• Include at a minimum: Company/Organization Name, Job Title, City, State, Dates of Employment.

Chronological Résumé - Sample

Robert C. Roberts

Springfield, MO 54321

520-555-9088 rcroberts@provider.net

Springfield, MO

May 2017

OBJECTIVE

Seeking an entry-level management position at ABC Management Company building on business skills obtained through education and 4+ years of work experience.

EDUCATION

Ozarks Technical Community College

Associate of Applied Science in Business & Marketing

Business courses completed:

- Principles of Management
- Principles of Marketing
- Business Strategy
- Managerial Accounting

SUPERVISORY EXPERIENCE

Katz Department Store

Sales Supervisor

Springfield, MO September 2014 - Present

- Direct and supervise four sales clerks; train new sales employees on policy procedures and techniques for handling difficult customers.
- Plan and coordinate advertising campaigns and sales promotions; prepare advertising copy.
- Prepare sales reports for regional management; attained highest part-time sales volume with fewest sales returned in Missouri for 2016.

SALES EXPERIENCE

Value Variety

Sales Clerk

Springfield, MO

Summers 2013, 2014

- Ascertained customer needs and improved customer satisfaction in sales and returns.
- Coordinated weekly inventory deliveries; directed stocking of holiday and sales merchandise.
- Received and processed debit, credit and cash transactions; balanced daily cash receipts in registers.

VOLUNTEER EXPERIENCE

• Boy Scout Leader, Troop 566

2014- Present

- Valley Elementary Parent-Teacher Organization Secretary-Treasurer
- 2015 2017
- Maintained email correspondence; customized spreadsheet to track results of three fund-raisers that reduced reporting time by 50 percent; designed database for 500 families; kept books for two years and satisfied yearly CPA audits.
- National Diabetes Foundation 2016 Volunteer of the Year

Functional Résumé - Sample

ROBERT C. ROBERTS

Springfield, MO 54321 520-555-9088 https://www.linkedin.com/Robert-Roberts/1516 rcroberts@provider.net

PROFILE

Administrative Assistant with expertise in management strategies and current technology applications seeks position with ABC Management Company.

EDUCATION

Ozarks Technical Community College

Associate of Applied Science in Business & Marketing Dean's List

Springfield, MO May 2017 GPA 3.6

PROFESSIONAL EXPERIENCE

Document Preparation

- Utilized Microsoft Word 2016 and PowerPoint 2016 entering text at 75 wpm and transcribing dictation at 60 wpm to create interoffice presentations.
- Wrote, formatted, and proofread printed and electronic business correspondence, reports, and newsletters; research topics on the Internet (Firefox, Chrome).
- Published printed and electronic newsletters and maintained correspondence for Valley Elementary School Parent-Teacher Organization (VES-PTO) for two years.

Spreadsheet Management

- Integrated tabular data and graphics into documents using Microsoft Access 2010.
- Designed spreadsheets using Microsoft Excel 2010 to track results of three fund-raising activities for VES-PTO to study parent participation of 500 district families.

Bookkeeping

- Performed manual (ten-key by touch at 250 kspm) and computerized (QuickBooks) bookkeeping functions from journal entry to end-of-period reports.
- Maintained books for VES-PTO for two years and satisfied yearly Certified Public Accountant audits.

Human Relations

- Successfully interacted with store manager, representatives of delivery companies and community organizations, and the general public.
- Held leadership positions in four community organizations over the last eight years; chosen 2015 National Diabetes Foundation Volunteer of the Year.
- Promoted to supervisor in two department stores; trained new sales clerks; coordinated weekly
 inventory deliveries; provided customer service in sales and returns; attained highest part-time
 sales volume and had fewest sales returned in 2016.

EMPLOYMENT AND VOLUNTEER HISTORY

Katz Department Store, Supervisor Value Variety, Sales Clerk Community Volunteer Springfield, MO Springfield, MO Springfield, MO September 2014 - Present Summers 2013, 2014 December 2014 - Present

Combination Résumé - Sample

ROBERT C. ROBERTS

Springfield, MO 54321 ■ 520-555-9098 ■ rcroberts@provider.net

ADMINISTRATIVE ASSISTANT

- Generated and managed spreadsheets using Excel 2016
- Designed and maintained databases using MS Access 2016 and Excel 2016
- Wrote, formatted and proofread printed and electronic business correspondence, reports, and newsletters
- Balanced ledgers, prepared payroll using QuickBooks software; ten-key by touch at 250 kspm
- Text input at 75 wpm and dictation transcription at 60 wpm
- Proficient in Microsoft Word 2016 and Microsoft PowerPoint 2016 software

EDUCATION

Ozarks Technical Community College

Associate of Applied Science in Business & Marketing

Chancellor's and Dean's Lists

Springfield, MO May 2017

BUSINESS EXPERIENCE

Katz Department Store

Springfield, MO

September 2014 - Present

Sales Supervisor

- Direct and supervise four sales clerks; train new sales employees on policy procedures and techniques on handling difficult customers
- Plan and coordinate advertising campaigns and sales promotions; prepare advertising copy
- Prepare sales reports for regional management; attained highest part-time sales volume and had fewest sales returned in Missouri for 2015

Value Variety

Springfield, MO

Summers 2013, 2014

Sales Clerk

- Provided complete customer service in sales and returns and coordinated weekly inventory deliveries
- Received and processed debit, credit, and cash transactions; balanced daily cash receipts

COMMUNITY SERVICE

Community Volunteer

Springfield, MO

December 2014 - Present

• Boy Scout Leader, Troop 566

2014 - Present

Secretary/Treasurer, Valley Elementary Parent-Teacher Organization

- 2015 2017
- Maintained correspondence; customized spreadsheet to track results of three fund-raisers that reduced reporting time by 50 percent; designed database for 500 student families; kept books for two years; satisfied yearly Certified Public Account audits
- National Diabetes Foundation Volunteer of the Year

2016

BEFORE

Stella Smith

Springfield, MO 65802

417-252-2525 stellasmith@gmail.com

Objective: Recent graduate with A.A.S. as a Medical Laboratory Technician seeks a medical technician position in the Springfield, MO area.

Education:

-2013 Ozarks Technical community College. Springfield, MO Associate of Applied Science, Medical -- Laboratory

Technician

Clinical Work Experience

Regional Rehabilitation Center - Mt. Vernon, Missouri, Spring 2017

-Performed phlebotomy; vein punctures and finger sticks

Community Hospital - Lebanon, Missouri, Fall 2016

- -Performed CBC hematology analysis and manual cells count
- -Analyzed routine urinalysis and waived tests
- -Conducted multiple blood chemistry analysis
- -Observed and helped with specimen processing
- -Operated and calibrated an assortment of laboratory/testing equipment and performed various chemical and microscopic tests.
- -Conducted stat and routine testing on a variety of specimens quickly and accurately.

Skills and Qualifications:

- -Performed QC, Maintenance and analysis on analyzers:
- -Lead Care II Blood Lead Testing Systems
- -Vitros ECiQ/ ECi Immunodiagnostic system
- -Vitros 5,1 (Hgb A1c and Urine Drug Screens)
- -NRatio PT Monitoring system
- -Coulter HmX Hematology Analyzer with Autoloader
- -Clinitek Status Analyzer. Siemens Model # 48912

Volunteering: City Hosp

Did you spot the errors?

- Too much white space on the page. Format to fill entire page.
- Name is too small. Use 20-26 font.
- Text font is too small. Depending on style, use 10-12.
- Poor line spacing. Text should be single spaced. Double space only before a new heading.
- Section Headings get lost. Make headings 2 sizes larger than the text and put in all caps.
- Companies, job titles and accomplishment statements blend together. Use bold and indentations to distinguish between them.
- Dashes blend in. Use bullets rather than dashes to set off accomplishment statements.
- Avoid long lists. Format Skills and Qualifications in columns or bulleted across horizontally.
- Missing Dates. Include dates on all work, volunteer, internships, practicums, and put graduation date on education.
- Use either MO or Missouri but not both in the same resume.

AFTER

Stella Smith

Springfield, MO 65802 ■ 417-252-2525 ■ stellasmith@gmail.com

OBJECTIVE

Medical Laboratory Technician with associate degree seeks position in Southwest Missouri area hospital.

SKILLS AND QUALIFICATIONS

Performed quality control, maintenance and analysis on the following analyzers:

- Lead Care II Blood Lead Testing Systems
- Vitros ECiQ/ ECi Immunodiagnostic system
- Vitros 5,1 (Hgb A1c and Urine Drug Screens)
- NRatio PT Monitoring system
- Coulter HmX Hematology Analyzer with Autoloader
- Clinitek Status Analyzer.
 Siemens Model # 48912

CLINICAL SITE EXPERIENCE

Regional Rehabilitation Center

Mt. Vernon, MO Spring 2017

- Practicum

 Verify, record, and report lab results on all performed tests
 - Performed phlebotomy; vein punctures and finger sticks; 250+ successful Venipunctures
 - Performed CBC hematology analysis and manual cells count

Community HospitalLebanon, MOPracticumFall 2016

- Analyzed routine urinalysis and waived tests
- Conducted multiple blood chemistry analysis
- Observed and helped with specimen processing
- Operated and calibrated an assortment of laboratory/testing equipment and performed various chemical and microscopic tests
- Conducted stat and routine testing on a variety of specimens quickly and accurately

EDUCATION

Ozarks Technical Community College

Springfield, MO

Associate of Applied Science – Medical Laboratory Technician

May 2017

Courses Completed:

- Immunohematology
- Clinical Microbiology
- Clinical Chemistry

VOLUNTEER

City Hospital SouthSpringfield, MOPatient Care VolunteerSummer 2016

Escorted patients to their destination and provided progress reports to families.

Allied Health Résumé - Sample

Suzie Smiley, CDA

Springfield, MO 65802 https://www.linkedin.com/suzie-smiley 417-555-555 ssmiley@alumni.otc.edu

OBJECTIVE

Experienced Dental Assistant seeks full-time employment in a general dental practice performing vital skills which contribute to an organization's success

SUMMARY OF QUALIFICATIONS

- Certified Dental Assistant with one year of experience assisting with **direct patient care**; distinct interest in pediatric care, with the desire and willingness to learn other areas of dentistry
- Special expertise in patient management and making patients of all ages feel as relaxed and comfortable as possible relieving any anxiety or tension they might have; skilled in working with handicapped and other special-needs patients
- Sound knowledge of clinical procedures and dental/medical terminology

EDUCATION

Ozarks Technical Community College, Springfield, MO Certificate in Dental Assisting, May 2017

Academic Honors & Activities

- GPA: 3.87
- Phi Theta Kappa International Honor Society
- President's and Dean's List
- Clinical Observation at Queen City Dental Associates

PROFESSIONAL EXPERIENCE

John Grinning, DDS, Springfield, MO

Dental Assistant, January 2015 - Present

- Expose and develop radiographs
- Schedule patients, record treatment information in patient records, and file charts
- Prepare and sterilize proper instruments and equipment, set up instrument trays, and assist dentist during dental procedures
- · Record patient's medical history and measure vital signs
- Educate patients in preventive care, oral hygiene techniques, and plaque control programs
- Assist dentist in restorative, orthodontic, prosthodontic, and periodontic procedures

Professional Certifications & Affiliations

Certified Dental Assistant with Expanded Functions, June 2014 Certified in Monitoring Nitrous Oxide, March 2014 Cardiopulmonary Resuscitation (CPR) Certification, September 2014 Member of American Dental Assistants Association, 2012 - Present

General Résumé - Sample

Sarah E. Williams

somewhere@gmail.com • Springfield, MO 65802 • 417-447-1234 LinkedIn Profile: www.linkedin.com/in/sarahwilliams/ Harmony | Responsibility | Communication | Discipline | Relator

Business Professional | Team Leader | Entrepreneur

OBJECTIVE

A full-time entry-level accounting position to complement my education, experience, and skills.

SUMMARY OF QUALIFICATIONS

- Ten years' experience in support and managerial positions
- Communication skills proven through meetings with supervisory personnel/other departments
- Sound knowledge of specialized accounting software applications

EDUCATION

OZARKS TECHNICAL COMMUNITY COLLEGE

Springfield, MO May 2017

Associate of Applied Science in Accounting and Business Management

PROFESSIONAL ACCOUNTING AND BUSINESS EXPERIENCE

COWNTER ENTERPRISES

Springfield, MO

Owner May 2012 - Present

- Manage daily operations of sales office and maintain bookkeeping and customer relations.
- Hire and train sales representatives to promote company cleaning products and systems.
- Perform financial calculations such as amounts due, interest charges, balances, and principal.
- Debit, credit, and total accounts on computer spreadsheets and databases using accounting software.

K-MART/A SEARS HOLDINGS COMPANY

St. Joseph, MO

Bookkeeper/Accounting Administrative Support

July 2010 - April 2012

- Achieved the highest accuracy rates on bookkeeping calculations and maintained auditing scores of 90-100%.
- Consistently performed general office duties such as filling, answering telephones, and handling routine correspondence in half the allotted time; verified cash register tapes against daily reports and reconciled office bank drawer.

THE CLEAN CARE CENTER

St. Joseph, MO

Office Manager

January 2008 - June 2010

- Managed bookkeeping department and maintained supply inventory.
- Developed work schedules according to budgets and workloads.
- Coordinated activities with other supervisory personnel, work units and departments.

PROFESSIONAL AFFILIATIONS

• American Institute of Professional Bookkeepers (AIBP)

September 2016 - Current

• The Professional Accounting Society of America (PASA)

January 2017 - Current

Technical Education Résumé - Sample

Otto Fixx

Springfield, MO 65899 • 417-555-5555 • ottofixx@yahoo.com

OBJECTIVE

A full-time, entry-level position in an automotive machine shop

PROFESSIONAL WORK EXPERIENCE

Springfield Auto Sales

Springfield, MO

Oil & Lube Technician/Detailer

June 2016 - August 2016

- Changed oil and lubed front ends on customer vehicles as well as cars on the sales lot
- Professionally detailed vehicles to increase resale value

TECHNICAL EDUCATION

Ozarks Technical Community College

Springfield, MO

Spring 2017

- Courses Completed:
 - ✓ Automotive Electrical Systems I & II
 - ✓ Automotive Brakes

Secondary Training in Automotive Technology

- ✓ Automotive Suspensions
- ✓ Automotive Computer Systems & Diagnostics
- ✓ Automotive Engine Rebuilding
- ✓ Engine Performance I & II
- Member of Winning Team in State Ford/AAA Automotive Competition
- SkillsUSA Member
- Pursue AAS Degree in Automotive Technology

Fall 2017

Hammons High School

Springfield, MO

Diploma

Spring 2017

- Dual enrollment as a college student at Ozarks Technical Community College
- A+ Scholarship Program completed 50 hours of tutoring 6th-grade math students, maintained GPA level above 2.5, and averaged over 95% attendance record

ADDITIONAL WORK EXPERIENCE

Bob's Grocery

Springfield, MO

Produce Clerk

September 2016 - Present

Maintain attractive displays of fresh produce and provide prompt assistance to shoppers

References - Sample

Otto Fixx

Springfield, MO 65899 • 417-555-5555 • ottofixx@yahoo.com

REFERENCES

Ron Renault Service Manager Springfield Auto Sales Springfield, MO 65899 417-555-1234 rrenault@gmail.com

Robert Leone
Automotive Technology Instructor
Ozarks Technical Community College
Springfield, MO 65802
417-447-8137
leoner@otc.edu

J. C. Holmes Automotive Technology Instructor Ozarks Technical Community College Springfield, MO 65802 417-447-8135 holmesj@otc.edu

Bob Koenig
Assistant Manager – Former Supervisor
Burger King
Springfield, MO 65899
417-555-1111

Michael Armee Neighbor/Retired Military Officer Springfield, MO 65899 417-555-9999

Technical Education Résumé - Sample

ROBERT A. WELDER

Springfield, MO 65899

417-555-1234

imawelder@gmail.com

MACHINIST • WELDER • FITTER • ASSEMBLER

WELDING SKILLS & QUALIFICATIONS

Knowledgeable in various joint designs and welding positions and processes

Shielded metal arc welding | Oxy-fuel cutting | Plasma arc cutting | Gas metal flux cored arc Carbon arc cutting and gouging | Gas tungsten arc and inspections

TECHNICAL EDUCATION

Ozarks Technical Community College

Certificate, Industrial Welding Specialist

Springfield, MO May 2017

TECHNICAL CERTIFICATIONS

- Arc Welding
- Vertical Outside Corner

- Gas Metal Arc Welding, Advanced
- AWS, SMAW 38" Butt Weld

PROFESSIONAL WELDING EXPERIENCE

Acme Industrial Designs

Welder

Springfield, MO

January 2015 - Present

- Inspect, measure, or test completed metal work pieces to ensure conformance to specifications, using measuring and testing devices.
- Read blueprints, work orders, or production schedules to determine product or job instructions or specifications.
- Set up and operate welding machines that bond components to fabricate metal products or assemblies.
- Weld components in flat, vertical, or overhead positions.

EMPLOYMENT HISTORY

Regal Manufacturing Inc.

Production Worker

Springfield, MO

• Started machines and equipment to begin production processes.

 Observed equipment operations so malfunctions could be detected and operators notified.

Walgreens

Springfield, MO

Pharmacy Technician

September 2011 - July 2013

August 2013 - December 2014

• Received written prescription or refill requests and verified information was accurate.

Action Verbs

Use this list of action verbs to compose short, concise phrases for your résumé. Read all of the categories and check off those that could be used to describe your work experience. The underlined words are especially good for pointing out accomplishments.

Management/	Increased	Arbitrated	Interpreted
<u>Leadership Skills</u>	<u>Initiated</u>	Arranged	Interviewed
Administered	Inspected	Articulated	Involved
Analyzed	Instituted	Authored	Joined
Appointed	<u>Led</u>	Clarified	Judged
Approved	Managed	Collaborated	Lectured
Assigned	Merged	Communicated	Listened
Attained	Motivated	Composed	Marketed
Authorized	Organized	Condensed	Mediated
Chaired	Originated	Conferred	Moderated
Considered	Overhauled	Consulted	Negotiated
Consolidated	Oversaw	Contacted	Observed
Contracted	Planned	Conveyed	Outlined
Controlled	Presided	Convinced	Participated
Converted	Prioritized	Corresponded	Persuaded
Coordinated	Produced	Debated	Presented
Decided	Recommended	Defined	Promoted
Developed	Reorganized	Describe	Proposed
Directed	Replaced	<u>Developed</u>	Publicized
Eliminated	Restored	Directed	Reconciled
Emphasized	Reviewed	Discussed	Recruited
Enforced	Scheduled	Drafted	Referred
<u>Enhanced</u>	Secured	Edited	Reinforced
<u>Established</u>	Selected	Elicited	Reported
Executed	Streamlined	Enlisted	Resolved
Generated	Strengthened	Explained	Responded
Handled	Supervised	Expressed	Solicited
Headed	Terminated	Formulated	Specified
Hired	Communication/	Furnished	Spoke
Hosted	People Skills	Incorporated	Suggested
Improved	Addressed	Influenced	Summarized
Incorporated	Advertised	Interacted	Synthesized
		moracioa	S j iidiosized

Translated	Applied	Conducted	Conserved
Wrote	Assembled	Coordinated	Corrected
Research Skills	Built	Critiqued	Determined
Analyzed	Calculated	<u>Developed</u>	Developed
Clarified	Computed	<u>Enabled</u>	Estimated
Collected	Conserved	Encouraged	Forecasted
Compared	Debugged	Evaluated	Managed
Conducted	<u>Designed</u>	Explained	Marketed
Critiqued	Determined	Facilitated	Measure
Detected	Developed	<u>Focused</u>	Planned
Determined	Engineered	<u>Guided</u>	Prepared
<u>Diagnosed</u>	Fabricated	<u>Individualized</u>	Programmed
Evaluated	Fortified	<u>Informed</u>	Projected
Examined	Installed	<u>Instilled</u>	Reconciled
Experimented	Integrated	Instructed	Reduced
Explored	Maintained	<u>Motivated</u>	Researched
Extracted	Operated	<u>Persuaded</u>	Retrieved
Formulated	<u>Overhauled</u>	Set goals	Creative Skills
Gathered	Printed	<u>Simulated</u>	Acted
Identified	Programmed	<u>Taught</u>	Adapted
Inspected	Rectified	<u>Tested</u>	Began
Interpreted	Regulated	Trained	Combined
Interviewed	Remodeled	<u>Transmitted</u>	Conceptualized
Invented	Repaired	<u>Tutored</u>	Condensed
Investigated	Replaced	Financial/Data	Created
Located	Restored	Skills	Customized
Measured	Solved	Administered	<u>Designed</u>
Organized	Specialized	Adjusted	<u>Developed</u>
Researched	Standard	Allocated	<u>Directed</u>
Reviewed	Studied	Analyzed	Displayed
Searched	Upgraded	Appraised	Drew
Solved	Utilized	Assessed	Entertained
Summarized	Teaching Skills	Audited	Established
Surveyed	Adapted	Balanced	Fashioned
Systematized	Advised	Budgeted	Formulated
Tested	Clarified	Calculated	<u>Founded</u>
Technical Skills	Coached	Computed	
<u>Adapted</u>	Communicated	Compounded	

Illustrated Counseled Charted Reviewed Classified Initiated Routed Demonstrated Instituted Coded Scheduled Diagnosed Integrated Collected Screened Educated Introduced Complied Set up Encourages Invented Corrected Submitted Ensured Modeled Corresponded Supplied **Expedited** Modified Distributed Standardized Facilitated Originated Executed Systematized Familiarized Filed Performed Updated Furthered Photographed Generated Validated Guided Planned Verified **Implemented** Helped Incorporated Revised More Verbs for Insured Accomplishments Revitalized Inspected Intervened Achieved Shaped Logged Prevented Completed Solved Maintained Provided Expanded Monitored **Helping Skills** Referred Exceeded Obtained Adapted Rehabilitated **Improved** Advocated Operated Represented Pioneered Ordered Aided Resolved Reduced (losses) Organized Answered Simplified Resolved (issues) Prepared Arranged Supplied Restored Processed Assessed Supported Spearheaded Provided Assisted Volunteered Succeeded Purchased

> Arranged Responded Categorized

Recorded

Registered

Reserved

Surpassed

Won

Transformed

Organization/

Detail Skills

Approved

Cared for

Clarified

Coached

Collaborated

Electronic Résumés

Being aware of how electronic résumés work can be very beneficial. It is important to keep in mind that electronic résumés are different from print. Note that not all employers accept electronic documents. The following is a breakdown of five different forms that electronic résumés can take.



Copy and Paste in an Email

This format is good because it is simple and most employers can access it. The downside is that you don't have as much control over format and style (you don't really know how it will show up on their screen). Employers usually have a preference for the text format used in email. A standard "text" format is simply text void of any special styles like bold, italic, or underlining. A "rich text" format allows you to design your text with special styles. Finally, a text in "HTML" format is written as a web document. To select a format for your email, use the formatting option on your email program (e.g., Outlook). Plain text is sometimes the best way to transmit a résumé, but you lose formatting.

Attachment

You can email your résumé as a Word, Publisher, or HTML document as an attachment. This is good because there is no extra work involved and it looks like you want it to as far as format and styling go. However, there can be compatibility problems if, for example, you send your résumé as a Microsoft Word document and the employer does not have Microsoft Word. Too, the employer may not open the attachment for fear of viruses or because of company policy.

Online Résumé Sites

Recruiting often takes place online, and job seekers need to be prepared to create or upload to an online résumé, job, or company site. Career Employment Services has a free online résumé database (College Central Network) where you can create, store, and make available your résumé to employers searching for applicants. There are other online résumé sites such as Career Coach that provide similar services. Such resources give many employers access to your résumé but unfortunately, they also provide access to anyone looking for your contact information. Remember to keep all of your online résumés up-to-date.

Scannable

Some companies will scan your résumé into a database and will let their computers make an initial cut. Because of this, you must make sure to include keywords and nouns for your profession. Avoid using underline, italics, and fancy fonts as they will not scan well. This system lets employers keep your résumé on file and it is very quick. However, it is/can be impersonal and your formatting and styling options are limited.

Fax

People still do fax résumés because it is quick and simple. Keep in mind the tips for scannable résumés and keep it simple since many faxed résumés are then scanned. Be aware that faxing may not result in a professional looking document.

Electronic Résumés Continued...

Post your résumé to:

www.collegecentral.com/otc

It will be reviewed by a staff member, who may make suggestions before it is approved for employer viewing. That way, you can be sure you put the best résumé possible online.

College Central Network



Tips

- Think Nouns...not Verbs by emphasizing nouns (i.e. key words), your résumé will be more likely to be selected when employers search from a résumé database.
- Less is More... use a straightforward font – nothing fancy that could turn into squiggles when downloaded. For the same reason, avoid underlining, bold, and italic.
- Use Lots of White Space... gaps between text allow the computer to recognize where a topic ends and another begins.
- Use Common Language... to maximize "hits," use language everyone knows and don't use abbreviations.
- Keep It Short... new graduates 1 page maximum; senior executives up to 3.

Where else should I go to post my résumé online?

Check the Career Employment Services website for a more extensive list of links.

Career Coach http://otc.emsicareercoach.com/

Career Builder http://www.careerbuilder.com/

Monster http://www.monster.com/

Jobster http://www.jobster.com

Best Jobs USA http://www.bestjobsusa.com/

Vault Report http://www.vault.com/

Career Site http://www.careersite.com/

USA Jobs http://www.usajobs.gov

Jobs.mo.gov https://jobs.mo.gov

Common Mistakes

Staff members at Career Employment Services, as well as employers from around the region, have identified some of the most common mistakes people make in writing their résumés. They are:

The name is not big enough – Your name should be large and bold at the top of your résumé. It should stand out clearly.

Doesn't include correct personal information — If you are an undergraduate, you should include your city, state, zip code, and phone number. If you have an email address, be sure to put it on your résumé as well. Also, only include job-related information, not height, weight, marital status, sex, age, race, number of dependents, religion, health, national origin, hobbies, etc.

Uses abbreviations – Any words in the address, the name of states (optional), and type of degree you have should never be abbreviated. Spell out everything on your résumé.

Too long or too short – One page is preferred for a new college graduate. If your experience warrants it, two pages are acceptable, but only if you utilize the full two pages.

Disorganized/poorly formatted – Logically order information and keep your style consistent throughout the résumé. Make sure data is easy to read and understand.

Uses personal pronouns – Don't include words such as "I", "me", or "mine" in your résumé. Begin your points with action verbs, such as "modified" or "generated".

Faulty writing style – Spellcheck your résumé!! Remember it doesn't work in ALL CAPS. Don't be too wordy. Also, don't overuse the same adjectives, adverbs, or verbs.

Unclear career objective – Narrow your résumé down to a specific job. Don't make it too generic by trying to cover too many possibilities.

Poor description of experiences – Don't list coursework that is implied by your major. Use in-depth descriptions of relevant tasks, responsibilities, skills, or accomplishments. Be sure to only include activities that are somehow relevant to the position for which you are applying. You don't have to list every job you've ever had.

Too flashy – Don't use overly fancy typesetting or binding, exotic paper stock and colors, or photographs if it is inappropriate for the field. It is desirable to use résumé paper, but don't go overboard. Make sure your résumé and cover letter paper match.

Misdirected – Too many résumés arrive on employers' desks unsolicited with little or no connection to the organization. Targeted cover letters, directed to an identified person in the organization, are much more successful.

Résumé Tips

Writing a résumé can be an overwhelming experience. Following is a list of tips that have helped others find meaningful employment.

- 1. Tailor your job objective (and résumé) to the employer's needs and to the position you are seeking.
- 2. Present the most relevant information first, organizing it in a logical fashion. Employers may spend less than 30 seconds skimming a résumé!
- 3. Remember that appearance and format are initially more important than content. If your résumé is too long or not visually appealing, the employer may not read it.
- 4. List "Relevant Coursework" if you do not have relevant work experience.
- 5. Use action phrases, not complete sentences, to list your job duties.
- 6. Use specific examples or statistics whenever possible to demonstrate your accomplishments.
- 7. Pay careful attention to spelling, grammar, punctuation, and style!
- 8. Include participation in clubs, associations, or community and volunteer organizations. "Activities" can be an excellent source of additional experience.
- 9. Remember "key words," which will be identified by electronic scanning systems.
- 10. Be sure to contact your references before listing them on your résumé.
- 11. Proofread your résumé carefully, and have several others proofread it as well.
- 12. Use a simple, easy-to-read font.
- 13. Confine your information to one page if you are a new graduate.
- 14. Ask for help at your Career Employment Services Office located in ICW 219.

Websites for Résumé Tips

Here are a few websites that offer tips for writing a productive résumé:

Monster

www.monster.com

College Grad

www.collegegrad.com

Purdue OWL

https://owl.english.purdue.edu/owl/section/6

Drury University

www.drury.edu/career/undergraduate

University of Missouri

https://hiremizzoutigers.com/resume-cover-

letter-writing/

Career Coach

http://otc.emsicareercoach.com

Career Builder

www.careerbuilder.com

Rebecca Smith's eRésumés and Resources

www.eresumes.com

University of Minnesota

www.clacareer.umn.edu/resumes/index.html

Missouri State University

http://careercenter.missouristate.edu/student

s/ResumesAndCV.htm

GIVE YOUR RÉSUMÉ A BOOST!

Start with the basic résumé requirements* (bottom) and go up the list to boost your résumé to the top of the pile with these tips...

- \% * ·	to boost your resume to the top of the pile with these tips
LEVEL OF EXCELLENCE (Chances of getting an interview)	CRITERIA
An excellent résumé If few applicants - almost certain to get an interview; If many applicants - still under strong consideration	Meets all the following criteria, plus all those below this section: Skill statements for each experience which show understanding of the basic skills needed for an entry-level position in your field – "Transferable Skills" Within each experience, skills listed beginning with the most sophisticated/knowledgeable at the top, going down to the least sophisticated at the bottom Résumé laid out so that your strongest qualifications for the position you are seeking appear in the top 2/3 of the page Contains at least two experiences related to the job you're seeking (internships, summer, full-time, part-time, or volunteer) Reference list contains the current title of each of your references and an indication of their relationship to you (Examples: "Instructor" "Supervisor at Quick Shop") Is accompanied by a customized cover letter, even when hand-delivered, or emailed (the only exception is a résumé submitted to an online database)
A good résumé if few applicants - very likely to get an interview; if many applicants - will definitely be considered	Meets all the following criteria, plus all those below this section: Objective stated in terms of what you can do for the employer – not what they can do for you (Example: "To work in the field of marketing and sales" – rather than "To obtain a position where I can continue to learn about my field and improve my skills") Résumé is visually organized with appropriate margins and indentations so that it is easy to find the beginning of each section, and the beginning of each item within each section No verb used twice Lists all your relevant experience, including part-time and summer jobs, internships, college work-study, practice, volunteer, and campus activities – and is up-to-date Contains at least one experience with skills specific to the job you are seeking Overall GPA and Major GPA listed in education section (unless below a 3.0) (optional)
A good average résumé If few applicants - will be considered; If many applicants - the "later" pile	Meets all the following criteria, plus all those below this section: Concise objective – 6-8 words (options: profile or summary of qualifications) Each skill statement begins with an action verb No skill statement begins with "Responsible for," or "Duties include" Uses short phrases with no little words (a, an, the) Lists your computer skills (include any software/hardware/languages with proficiency level) Content reflects efficient use of professional terminology References on a separate page - contains only names of professional references (people who know you as a worker, or an instructor/professor) not friends or family Meets all the following criteria, plus all those below this section:
A notch above basic - probably considered if there are few applicants	Name in larger font – at the top of the page Proper length for your field (typically one page, or two pages with 5+ years of experience) Your name appears on every page – including your reference sheet
Very Basic If few applicants: may be considered If many applicants: may be discarded	Meets all the following criteria, but few of those above: No spelling, grammar, or punctuation errors All experiences (including appropriate volunteer experiences) formatted identically Contact information listed at the top of the page (phone number has professional voice mail greeting) Each experience item contains a date indicating when you acquired that experience (Format = month/year – month/year) Experience listed from most recent (at top) going back in time (reverse chronological order) Printed on laser printer on white, or very light paper which will copy well

^{*}Start here and build

Résumé Checklist

- Is the résumé printed on white, 32 lb. paper, and the type black?
- Have all italics and underlining been omitted? (they may not scan)
- Does the word "résumé" appear at the top of the page? (it shouldn't)
- Do the section headings stand out? (bolding/capping should be used)
- Are the margins too large? Too small? (minimal margins are .7)
- Are the indentations even? (tabs should be used to insure this)
- Is the font readable? (Times New Roman, Arial, and other standard fonts work best)
- Is the font size appropriate? (10, 11, or 12 point fonts are generally accepted)
- Is the layout appealing? (not too many different margins; consistency in formatting)
- Does each position description have a heading containing the same information given in the same order each time? (for example: position title, employer name, city & state, dates)
- Are the jobs listed in order of importance and relevance to your Objective?
- Are the most important descriptions described more fully than lesser positions?
- If bullets are used, are they standard/conservative and "closed?" (filled in dots, squares)
- If a bullet contains more than one line, does the second line begin directly under the first?
- Are there any spelling errors?
- Is there consistency in use of abbreviations, such as IL (Illinois)?
- Do description phrases begin with a variety of action verbs? Try not to repeat verbs and phrases.
- Does the word "I" appear? (it can be used in the Objective, if necessary, but only there)
- Are pronouns eliminated? (they are seldom essential to meaning)
- Are phrases like "responsibilities were" and "duties included" eliminated?
- Are empty words like "various" and "numerous" eliminated?
- If there is a second page, are your name and "Page 2" on the top of the second page?

Adapted from: http://www.niu.edu/careerservices/handouts/ResumeChecklist.pdf

Successful Interviewing

General Interview Preparation Guidelines

Employers expect today's applicants to be ready for the interview. Sitting passively in an interview will not get you the job. Research is necessary. Employers expect interview candidates to be knowledgeable and aware of industry trends. *Preparation* is the key to getting a job. Listed below are some general guidelines to assist you in preparing for your interview(s).



Know Yourself

- What you want to do and where you want to do it
- What you have to offer
- Strengths, skills, accomplishments, and goals
- Contact Career Employment Services for a Strengths Assessment
- Complete the Self-Assessment for Interviewing in this section of the guide

Look the Part

- Conservative, well-tailored look in wardrobe
- Minimal jewelry
- Well-groomed appearance (hair, nails, etc.)
- Minimal use of perfume or aftershave

Research the Company and the Job

- Career Employment Services
- Company literature
- Internet
- Library
- Faculty
- Friends
- On-site observation/current employees

• Know How to Answer and Ask the Right Questions

- Anticipate key questions
- Review and practice answering the most commonly asked interview questions
- Demonstrate interest in the company/position through your questions (See "What You Should Know About Asking Questions in an Interview" in this section of the guide)

• Possess Effective Communication Skills

- What you say (verbal) must match your body language (nonverbal) or people will pay more attention to your body language than to what you are saying
 - Verbal: clear, concise, relevant responses
 - Nonverbal: good eye contact, good posture, appropriate facial expressions, and hand gestures

Follow Up After the Interview

• Send a note of appreciation thanking the employer and restating interest in the company (Not always recommended for on-campus interviews)

Tips on Interviewing



Interviewing is a skill that can be learned; but like any other skill it takes determination, care, practice, and coaching.

Be on time – This means 10-15 minutes early.

Be prepared – Know the interviewer's name and how to pronounce it. You should use Mr. or Ms. Also be familiar with the company's major products or services, the organization of the company, and its major competitors. (See "*Researching the Company*" in this section of the guide)

Bring several copies of your résumé and references in a folder – This demonstrates that you are prepared.

Watch your nonverbal communication – Pay attention to your physical posture. Maintain appropriate eye contact (don't stare). Sit at a reasonable distance from the interviewer. Feel free to place your chair at an angle in order to get comfortable. (See "*Nonverbal Communication*" in this section of the guide)

Don't be embarrassed by nervousness – Interviewers are human and are probably nervous too. In fact, nervousness is a good sign because it shows that you are taking the interview seriously. However, try to avoid nervous mannerisms like tapping your fingers, swinging your leg, or playing with your rings.

Emphasize the positive – Act natural and dwell on the positive. Be frank and honest, but never apologize for lack of experience or weaknesses. Be self-confident.

Don't play comedian or try to entertain the interviewer

Don't exaggerate or lie – It will come back to haunt you.

Follow the interviewer's lead – Don't try to take over the interview.

Stick to the subject at hand but don't dwell too long on one point. It is better to deal with many questions rather than spend a lot of time on just one or two in-depth questions unless that's where the interviewer leads.

Be sure you understand the question – Feel free to ask for clarification.

Don't interrupt the employer – A few interruptions are natural, but keep these to a minimum.

Be prepared for personal questions, even some inappropriate ones – Some interviewers may not be aware of what they can legally ask. Anticipate how you will handle personal questions without blowing your cool. If an interviewer asks a question that you are not comfortable answering, try to address the concern behind the question. (See "Discriminatory Questions That Are Unlawful" in this section of the guide)

Wait for an offer to talk about salary – Let the interviewer bring up this subject.

Pay attention to the timing of your answers – It is more beneficial to wait and respond with thought and clarity than to reply too quickly and falter.

Don't try to give the "answer he or she wants" – Most recruiters and employers know a "set answer" when they hear one.

Bring a pen and paper, but don't take notes during the interview – Immediately following the interview, write down as much as you can remember, as well as jotting down your feelings and impressions. After a number of interviews, you will be glad you didn't trust your memory to remember everything.

Avoid debate – Arguing with an interviewer will shorten the interview...and negatively affect your chances of employment.

Never slight a former employer, colleague, teacher, or institution – If there were problems with previous experiences, try to put your answer in the positive rather than the negative. If you slight a former employer, the interviewer may assume that you will someday do the same to him or her.

If you catch yourself making an error or contradiction, correct yourself – It's better to stumble than get caught later.

Watch your grammar – Employers are interested in candidates who can express themselves properly. If you have to slow down to correct yourself, do it.

Know your own strengths, interests, and abilities – It will not only help you find a job that is a good fit for you, but it will make you much more attractive to the employer. (See "Self-Assessment" in this section of the guide or contact Career Employment Services for a Strengths Assessment appointment)



Don't bring in a pile of exhibits or samples unless asked - A few samples of your work can demonstrate preparedness and the skills that you possess.

Prepare to ask questions – When asked for comments or questions, have several ready. This demonstrates that you are prepared and interested. (See "Questions That You Might Ask an Employer" in this section of the guide)

If you are applying for jobs in places that you can't commute to easily, suggest a **telephone interview** – Some employers have hired candidates after examining written materials and talking on the phone for a while. Even a preliminary telephone interview can help you assess whether or not it would be worth your time and expense to travel for a personal interview.

Don't expect an offer on the spot – Offers usually follow the interview, sometimes two or three weeks later. If by chance you would be offered the position on the spot, it is appropriate for you to ask for one or two days thinking time before responding.

Be enthusiastic! – Showing enthusiasm and interest in the job can make the difference.

Be yourself – You don't want to get hired on the basis of something you are not. You want to be hired for who you are: You!

Researching the Company

Be sure to look up some information on the company you are interviewing with before you go to the interview. This not only looks good in the interview, but it also gives you a better idea of whether or not this would be a company for which you would like to work.

Why should you take the time to research the company?

- Provides you with general knowledge about the company
- Allows you to learn information specific to the position within the company
- Gives you the ability to ask informed questions
- Provides you with more knowledgeable and intelligent answers
- Offers you insight into whether or not you would want to work for the company

What tools can you use to research the company?

Career Employment Services, Information Request Letters, Current Employees, College Professors, Internet Web Sites, Company Annual Reports, Chamber of Commerce, Better Business Bureau, Trade Journals, Fortune Magazine, Bloomberg Businessweek Magazine, Wall Street Journal, etc.

Information Request Letters

Purpose – The purpose of an information request letter is to gain information about a particular company or occupational field. It should be one of the first steps in your job search strategy. It is not designed to get you a job, but it can be a good method for circulating your name among potential employers. For this reason, it is important to have a concise and well-written information request letter.

Guidelines

Brevity – The information request letter should be kept short and simple.

Professionalism – Your letter should be typed, not handwritten. Remember, this is a potential employer or contact in your field.

Follow-Up – After you receive the information which you requested, be sure to send a thank-you letter. (See "*The Follow-Up Letter*") Do not include your goals and

4439 Center Street Springfield, MO 65804

December 1, 20--

Melanie Roberts Director, Research and Development TRC Pharmaceutical Company 1000 West Knight Street Terre Haute, IN 48732

Dear Ms. Roberts:

I am in the process of conducting research on various pharmaceutical companies as part of a career development project. Your company was highly recommended as one of the leaders in the field.

Could you please send me some information on your company, including an annual report as well as any other information that would help me better understand the future direction of your company? I am especially interested in learning about your operations in St. Louis, Missouri. I have enclosed a mailing label for your convenience.

Thank you for your assistance.

Sincerely,

Cary Harmen

Cary Harmen

Enclosure

Self-Assessment - Values, Interests, Abilities

Knowing your own values, interests, and abilities will make you a much more attractive candidate to the employer and will help you find out if the job is a good fit for you. Your values, interests, and abilities will illustrate what is important to you and your career. Below is a list of terms relevant to assessing values, interests, and abilities.

Mark the terms that you value to help figure out what type of job is the right fit.

- Advancement Having an opportunity to be promoted.
- **Benefits** Can include, medical, dental, retirement, vacation (paid or not), paid sick leave, maternity leave or paternity leave.
- **Challenge** Having your talents and abilities put to the test.
- Choice of Environment Might include outdoor/indoor, smoke-free, clean vs. dirty, geographic mobility.
- Compatible Co-Workers –
 Getting along with your co-workers.
- **Competition** Striving for success and competing with others.
- Contribution to Society Benefiting others. Making a lasting contribution.
- Creativity Receiving fulfillment from creating something yourself or exhibiting self-expression.
- Diversity Handling an array of tasks, using a variety of skills, or working with a diverse group of people.
- Easy Commute Driving a short distance to and from work.
- Excitement Having fun and enjoying your work.
- Family Life Having time to devote to personal relationships or your family.
- Flexible Hours Working at your own convenience.
- **High Earning** Improving your financial position significantly.

- **Independence** Having the freedom to "do your own things" either on or off the job.
- Leadership Possessing the responsibility of motivating others.
- **Leisure Time** Having enough time to enjoy your other interests or hobbies.
- Moral Fulfillment Maintaining your moral, ethical, and/or religious standards without conflict.
- On the Job Training Improving your skills or learning new concepts on the job.
- **Power & Influence** Getting others to follow the course of action that you prefer or influencing others.
- Prestige & Status Receiving approval or attention from those whose opinions you respect.
- Rewards Receiving job satisfaction, verbal praise, trips, new cars, raises, certificates.
- **Security** Being free from concern about dangers or unexpected and/or unpleasant changes in your job. Having a steady income.
- **Travel** Seeing the world or being exposed to different cultures.
- Variety Having many different job tasks.

Knowing your values and strengths can greatly help you when you are job searching, interviewing with a company or organization, and negotiating the terms of your employment.

Interests & Abilities

Interests and abilities can also be a strong indicator of what professional path is best for you to pursue. Although you might have many different interests and abilities, here they are broken down into six different personality types. Read through the interests and abilities section of each category and check which one(s) best describe(s) you.

Realistic People who have athletic or mechanical ability, prefer to work with objects, machines, tools, plants, or animals, or to be outdoors. Example Interests Do you like to build things? Do you like to be physically active? Example Abilities Can you solve electrical problems? Can you operate tools and machinery?	Investigative People who like to observe, learn, investigate, analyze, evaluate, or solve problems. Example Interests Do you like to read scientific or technical journals? Do you like to do research? Example Abilities Can you solve math problems? Can you understand scientific theories?
Artistic People who have artistic, innovating, or intuitional abilities and like to work in unstructured situations using their imagination and creativity. Example Interests Do you like to read fiction, plays, or poetry? Do you like to express yourself creatively? Example Abilities Can you write stories, poetry, or music? Can you design fashions or interiors?	Enterprising People who like to work with people, influencing, persuading, performing, or leading or managing for organization goals or economic gain. Example Interests Do you like to make decisions that affect others? Would you like to start your own service or business? Example Abilities Can you sell things or promote ideas? Can you organize activities or persuade others?
People who like to work with people to enlighten, inform, help train, or cure them, or are skilled with words. Example Interests Do you like to work in groups? Do you like to participate in meetings? Example Abilities Can you mediate disputes? Can you cooperate well with others?	People who like to work with data, have clerical or numerical ability, carry out tasks in detail, or follow through on others' instructions. Example Interests Do you like to follow clearly defined processes? Do you like to collect or organize things? Example Abilities Can you keep accurate records?

For more information about which personality type(s) you are, your strengths, or what you are looking for in a job, visit Career Employment Services in ICW 219, at 417-447-6964, or email careeremp@otc.edu.

t Can you work well within a system?

Self-Assessment for Interviewing

INSTRUCTIONS: Using the scale below, rate yourself to your perception of your competence in each quality and skill. Write the number in the blank. Provide an example in the Evidence column.

		4 Excellent	3 Good	2 Average	1 Weak	0 Poo
Person	al Qualities			(Evidence for ea	ch rating of 3 or 4	4)
1.	Enthusiastic/Er	nergetic _				
2.	Resourceful	-				
3.	Quality-Oriente	- ed _				
4.	Goal-Oriented	-				
5.	Competitive	_				
6.	Persevering	_				
7.	Responsible/Re	eliable _				
8.	Demonstrated l	nitiative _				
9.	Proven Work F	thic _				
10.	Effective Team	Member _				
11.	Analyze	-				
CONTINUE	ED ON NEXT PAGE	_				

12. Cre	ate/Develop
13. Imp	plement
14. Adı	minister/Manage
	mmunicate
16. Sel	l/Promote
17. Tea	ch/Train
18. Mo	tivate
TOTA	LTotal your scores from the test. Below is a guide to help you evaluate how you scored.
	There are a total of 72 possible points.
SCORE	EVALUATION
58-72	This score indicates that you have acquired most of the traits that employers desire. If you have good evidence of these abilities you have the potential to do very well in job interviews.
45-57	You are a strong candidate with many of the necessary skills to succeed in job interviews. You need to build on these strengths and manage the weaker categories.
32-44	There are two ways to look at this score. Either you are average at many things or you are good at some and weak at others. If you are average at many things, you need to identify ways to improve in some of these areas. If you are good at some and weak at others you need to build on the good points and work on some of the weaker ones.
21-31	There is definite need for improvement here. These are traits most employers value and you have ranked yourself weak on many of them. You may want to discuss your self-assessment with one of the Career Employment Services staff.
20 or lower	You should make an appointment with a Career Employment Services staff member.

What the Interviewer Looks For in Employees

What Employers Want in Prospective Employees

Decent Grades – Recruiters often use GPA as a way of screening out a large number of job candidates because employers often assume that good grades indicate that the applicant is motivated. Do not let this discourage you if your grades are somewhat less than expected. Use the interview to demonstrate to the employer that your abilities may exceed what the GPA on your transcript or résumé may reflect.

Communication and Interpersonal Skills – According to recruiters and employers, the ability to communicate effectively with others and get along with a variety of different types of personalities are two of the most desirable qualities in job candidates.

Enthusiasm – It's not just enough to have the right qualifications; an employer needs to know that you are willing to give 100% to your job. Candidates who are alert, responsive, and energetic impress interviewers.

Adaptability and Flexibility – Employers need to know that the people they hire can expand and change as do their companies. Applicants who are receptive to new ideas, concepts, and situations are highly valued by employers.

Leadership – Even in entry-level positions, most employers look for evidence of leadership qualities. Successful companies need self-starters who are not afraid to take responsibility for doing the best job possible.

High Energy Level – A job candidate's willingness to work hard matters a great deal. Employers want to know that you are committed to devoting the prime hours of your day to the job.

Maturity and a Positive, Professional Attitude – An elusive quality that employers almost always mention in connection with first job hires, maturity essentially means knowing how to handle yourself in a business situation. Misplaced humorous remarks, giggling at inappropriate moments, or being indiscreet about company information are telltale signs of immaturity.

Analytical Skills – The ability to problem-solve, use critical-thinking skills, and think on your feet is becoming more and more valuable to employers.

Great Personality – Once you have advanced to the interview stage, you more than likely have the minimum qualifications for the job. Don't be surprised if it comes down to whose personality fits better with the culture of the company!

Well-Rounded Individual – Employers want employees with many skills, interests, and abilities. Employers are also searching for employees with hobbies and interests that will keep stress levels down!

Consistent Questions and Answers – Make sure that your answers do not contradict each other.

Related Work Experience and/or Transferable Skills – Although you may not have experience directly in the field in which you wish to be employed, do not worry; simply emphasize what you can do for the organization. This means emphasizing your transferable skills. Employers are concerned most with what you can do for them. Focus on your ability to learn quickly and easily, and on communication skills, interpersonal abilities, analytical thinking talents, and other skills developed while in college.

Initiative, Ambition, and Motivation – Signs of initiative are very compelling for the interviewer. The ideal employee knows when to take action without prodding by management.

Creativity and Intelligence – Are you innovative? People who are constantly thinking of new ways to accomplish tasks make perfect job candidates because they can improve the status of a company.

Teamwork Skills – Many occupations now require that you be able to work with a team of other individuals to work toward a common goal.

Dependability and a Strong Work Ethic – Employers need the security that you are going to be a reliable employee; therefore, they will be drawn to individuals who are dependable, responsible, trustworthy, motivated, and consistent in their job performance.

Job-Person Fit – Employers are not only looking for individuals who have skills and experience; they also want individuals who will fit well within the organization and position. Employers desire employees who want to work for them. Moreover, you should also desire working for an employer who wants to hire you.

A Reason Not to Hire You – You have many more chances to talk your way out of being hired than you have of impressing the interviewer. Be careful of what you say and take extra time to respond to difficult questions if necessary. However, do not be so careful that you aren't yourself!

Also...a good handshake, appropriate eye contact, appropriate body language, appropriate dress, knowledge of the company and the position, and clarity of career goals.

What Employers Do Not Want

- 1. Lack of interest and enthusiasm.
- 2. Inability to express oneself clearly.
- 3. Poor research prior to the interview.
- 4. Overemphasis on money.
- 5. Unwillingness to start at the bottom.
- 6. Lack of tact and/or courtesy.
- 7. Failure to look interviewer in the eye.
- 8. Poor personal appearance.
- 9. Babbling on and on and on...

- 10. A "know-it-all" attitude.
- 11. Lack of career planning.
- 12. Lack of confidence and poise.
- 13. Poor scholastic record.
- 14. Excuses.
- 15. Evasive/ill-mannered behavior.
- 16. Condemnation of past employers.
- 17. Limp, fishy, or crushing handshake.
- 18. One word answers.


Workforce Development

Minimum characteristics needed to meet business needs in Missouri

Characteristics	Description
Work Ethic	Be responsible and committed to doing a task well or doing a good day's work. This includes showing up for work, being prepared to work, and not looking for ways to cut corners at the expense of quality. It also includes a sense of self-accomplishment and gratification that comes from knowing you did the job right the first time and it's done well. A willingness to ensure that commitments made are kept. This basic foundation has to start at home with the parents.
Honesty	A truthful approach in all actions. A willingness to admit faults or weaknesses. It includes an ability to diagnose an audience in order to share information that is understandable and appropriate to the audience. Best modeled by parents or mentors at an early age and reinforced through positive feedback.
Communication Skills	Reading skills, verbal (oral) skills, writing skills, and listening skills. The ability to read and interpret. The ability to convey thoughts, ideas, and concerns to others. The ability to understand what others are communicating and clarify that understanding.
Ability to Learn	A willingness to be open to learning new concepts, ideas, or other ways of doing things. A desire or curiosity to want to know more. Disciplined and organized in the thinking process.
Dependability	Tied to work ethic. It includes a demonstration of follow-through on commitments so that others can rely upon an individual and trust that commitments made will be kept. A willingness to ensure that promises are kept, deadlines are met, etc. so that integrity can be established.
Teamwork	Approaching job responsibilities with a sense of team commitment. The ability to support team members and wanting the team to succeed versus the need to be individually recognized.
Sense of Fairness	Being sensitive to the needs of others. The ability to see other sides of issues and attempt to understand other points of view.
Flexibility or Adaptability	Being open to change. A willingness to learn new ways.
Basic Problem Solving	Exploring and examining options and outcomes. Reviewing possible outcomes to determine the best course of action.
Ability to Use Technology	Basic keyboard functions. A willingness to try technology, whether it be using the keypad on a phone to select options, making selections on a banking machine, or basic computer skills for accessing data.

Characteristics	Description	
Entrepreneurial Inclination	The ability to act independently to take ownership of a task, be creative, and be sensitive to possible outcomes. Use initiative to see what needs to be done and do so without direct or constant supervision.	
Goal Setting	The ability to set goals and achieve them. Includes the ability to monitor one's own progress and evaluate the end product.	
Basic Number Functions	Manipulation of numbers. Basic number skills such as adding, subtracting, multiplying, and dividing. The ability to read and transfer numbers.	
Focus on Health and Wellness	A focus on health and fitness will support the mental and physical well-being of an individual on and off the job. It will help instill good personal hygiene and help in dealing with stress. Good role modeling will also help pass on this quality to offspring, who are the workforce of the future.	
Respect for Self and Respect for Others	Treat others the way you want to be treated. Respect the diversity in others. Demonstrate a self-worth. Provide the "customer service" to others that you would like to receive.	
Appropriate Education and Experience	Education and experience that is appropriate to the job level and job environment. This will vary from industry to industry and job to job. Usually at least a high school diploma.	

Springfield Area Chamber of Commerce Workforce Task Force



Nonverbal Communication

Although what we say in an interview provides the content by which our verbal communication and knowledge are judged, nonverbal communication can be even more powerful. Nonverbal messages often contradict what we say in words. When we send mixed messages or our verbal messages don't jive with our body statements, our credibility can crumble. Most people believe the nonverbal, whether true or not.

The interviewer will form an opinion of you within the first 3 minutes of the interview based on your attire, attitude, greeting and nonverbal behavior–first impressions are key!

Nonverbal communication can include everything from what we wear to how much we look at the interviewer and in what manner. The way you walk, the way you sit, and facial expressions can have a profound effect on how you come across to an interviewer.

In addition, nonverbal communication will make up a large part of your greeting and first impression. Make sure to offer your hand for a handshake before you sit down. Keep your handshake firm, but not crushing. Curl your fingertips around the interviewer's hand for a complete shake of 2-3 pumps!

Interview Attire 101

In an interview, your attire plays a supporting role. Your conduct, your interpersonal skills, and your ability to articulate intelligent and well thought-out responses to questions are the most important elements. Appropriate attire supports your image as a person who takes the interview process seriously and who understands the nature of the industry in which you are trying to become employed.

Be aware that in some industries, customer contact and image presented to the customer is critical. In such industries, your attire will be judged more critically.

Your attire should be noticed as being appropriate and well-fitting, but it should not take center stage. If you are primarily remembered for your interview attire, this is probably because you made an error in judgment. Dressing nicely and appropriately is a compliment to the person you meet, so if in doubt, err on the side of dressing more conservatively. Even if you are aware that employees of an organization dress casually on the job, it is recommended that you dress up for the interview unless you are specifically told otherwise by the employer.

Never confuse an interview or business function with a social event.

Don't dress for a party or a date!

Grooming Tips for Everyone

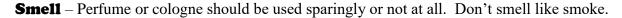
Hair – Hair should be clean and neat.

Shoes – Shoes should be in polished condition and should be comfortable. Invest in a good pair, even if you don't wear them daily on the job. You'll need them for other occasions and you should expect to get many years out of good shoes.

Details – No missing buttons, no lint; and don't forget to remove external tags and tacking stitches from new clothes.

Hands – Clean your fingernails and make sure your hands are washed.

Fit – Clothes should be clean, neatly pressed, and fit properly.



Jewelry – Wear a conservative watch, earrings, and rings. Don't over-accessorize. It might be distracting to the interviewer.

Tattoos and Piercings – While visible tattoos and body piercings have become more acceptable in mainstream society, there are still industries that are just not tolerable of body art. If your career field or company discourages visible tattoos or body piercings, keep them discreet. Cover up tattoos and/or remove non-earlobe piercings to accommodate personal-appearance policies.

Portfolios – Bring a professional looking folder containing several copies of your résumé and cover letter for distribution at your on-site or on-campus interview.

Interview Attire Guidelines for Men & Women

Suit – A two-piece matched suit is always the best and safest choice, but may depend upon the position for which you are applying.



Conservative Colors/Fabrics – Navy, dark gray, and black are the safest choices. Other color trends may come and go; avoid the extremes. Solids or very subtle weave patterns or plaids (the kind that look solid across a room) are the safest. Wool is generally the best fabric in all seasons. Avoid acetate/rayon blends.

Cost/Quality – You are not expected to be able to afford the same clothing as a corporate CEO. Do invest in quality that will look appropriate during your first two or three years on the job. One good quality suit is sufficient for a job search if that is all your budget allows. You can vary your shirt, blouse, tie, accessories.

Details/Style – Everything should be clean and well pressed. Carefully inspect clothes for tags, dangling threads, stains, and other flaws. Remember that styles come and go, especially with ties, suit colors, jewelry, scarf styles and shoes. Avoid extremes of fashion and err on the side of conservatism.

Tips Specifically for Men

Ties – Select good quality silk ties, if appropriate for your interview. Notice what men in your industry wear on the job.

Shirts – Long-sleeved white, light blue solid, or conservative stripes.

Shoes – Leather, lace-up or slip-on business shoes, preferably black.

Belt – Black leather, like your shoes.

Facial hair – If worn, should be well-groomed. Observe men in your industry if you are unsure what's appropriate or if you are considering changing your look.

Jewelry – If you choose to wear other jewelry, be conservative. Removing earrings is safest, especially for conservative industries. Observe other men in your industry to see what is acceptable.

Tips Specifically for Women

Suit-Pants/Skirts – Tailored pants suits are appropriate for women and are preferable to very short skirts. If you wear pants, they should be creased and tailored, not tight or flowing. If you are in doubt, observe well-dressed women in your industry.

Skirt lengths – Avoid extreme trends, especially with short lengths and/or high slits. Before choosing a skirt to wear, sit down in it facing a mirror. That's what your interviewer will see.

Color – Women generally have more options with suit color than men. For example, while women would look conservative in a slate blue or light gray suit, these colors would be inappropriate for men.

Shirt/Sweaters – Underneath the suit jacket, wear a tailored blouse in a color or small print that coordinates nicely with your suit or a fine gauge, good quality knit shell.

Jewelry/Accessories – Keep your choices simple and leaning toward conservative. If your industry is creative, you may have more flexibility than someone pursuing a conservative industry.

Cosmetics – Keep makeup conservative. A little is usually better than none for a polished look. Nails should be clean. Avoid extremes of nail length and polish color, especially in a conservative industry.

Shoes – Shoes should be leather or fabric. Choose closed-toe pumps, not strapped sandals or stilettos.

Hosiery – Hosiery should be plainly styled (no patterns), sheer (not opaque), and in neutral colors complementing your suit. Avoid high contrast between your suit and hosiery color.

Excerpted from the Virginia Tech website at http://www.career.vt.edu/

Body Language

Body Language Doesn't Lie

Your body language speaks volumes about your attitude and how you would perform at a company. In fact, some experts say nonverbal cues are more important than verbal ones. A significantly meaningful aspect of communication lies in body language. Body language is so important that it frequently torpedoes what we say. Since body language is more eloquent, honest, and accurate than verbal communication, such actions can reveal your inner confidence. While words can deceive, many people don't mean what they say or say what they mean. Since it's more spontaneous and less controlled, body language shows our true feelings and attitudes.

Confidence

Confident applicants have relaxed, balanced postures. They hold their body upright, walk freely with their arms swinging and take determined strides. Less-assured candidates, on the other hand, have rigid or stooped postures, drag or shuffle their feet when walking and take short, choppy strides. When your movements are in sync with your words, you'll be more confident, expressive, and controlled.

Nervousness

Gestures that exhibit nervousness include clenching or wringing your hands. Holding your legs or arms tensely, perching on the edge of a chair, or playing with a watch or ring conveys stress.

Eye Contact




Basic Eye Contact

Maintaining good eye contact signifies openness and honesty. A candidate who avoids eye contact can be taken as showing nervousness or a lack of confidence. Less-assured candidates act shy or ashamed, smile at inappropriate times, and don't maintain eye contact. They may appear downcast or pleading, or drop their eyes and head, giving them an untrustworthy appearance.

Is the Interviewer Interested?

Be cognizant of interviewers' expressions as well. If they don't maintain eye contact, it may mean they're anxious, irritated, disinterested, or that they want the conversation to end. An interviewer who looks up may be uncomfortable, trying to remember something, or doesn't believe your answer.



Staring

Remember that there is a distinct difference between staring at someone and making proper eye contact! Maintain enough eye contact to show your interest in the position and the interview, but not enough to make the interviewer feel uncomfortable.

Interview Questions

The interviewer determines the course of the interview, but you determine the content!

There are several different kinds of questions you may encounter in your interview.

Direct questions require a specific answer or just a one or two word answer like yes or no. *Examples:*

What do you do at your present job? When are you available to start working?

Open-ended questions do not have one specific answer. They provide the interviewee an opportunity to expand and communicate more about what their experiences have been and what they hope to offer a prospective employer. A one word response is generally not appropriate for open-ended questions.

Examples:

Tell me about yourself. What can you offer our company?

Behavioral questions indicate to the employer your possible future performance based on your past performance in similar situations. Traditional questions only give the employer general answers, whereas behavioral questioning involves much more storytelling and additional questions regarding the interviewee's story. With this technique, the interviewer is looking for responses to certain situations.

Examples:

Describe the most significant or creative presentation which you have had to complete. Tell about a time when you had to go above and beyond the call of duty.

Discriminatory and Unlawful questions are protected by federal, state, and/or local laws and regulations that prohibit discrimination on the basis of race, color, religion, national origin or citizenship, ancestry, medical condition, physical handicap, marital status, arrest record, group affiliations, and age.

Examples:

What church do you go to? How old are you? Do you prefer Ms., Miss, or Mrs.?

Questions to Ask an Employer show that you are interested in the position and that you have thought about how you would fit in with the organization. Have some questions prepared to ask the interviewer before you go into an interview. Never ask any information that can be found readily on paper, in a brochure, or on the website. (See "What You Should Know About Asking Questions in an Interview" in this section of the guide) Examples:

What characteristics do you look for in applicants?

Will you notify me or may I contact you?

Can I provide you with any further information?

Commonly Asked Direct & Open-Ended Questions

Personal Information

- 1. What do you consider your greatest strength?
- 2. How would you describe yourself?
- 3. How do you think a friend or professor would describe you?
- 4. Why should I hire you?
- 5. What qualifications do you have that make you think you will be successful in ()?
- 6. What qualities should a successful manager possess?
- 7. Describe the relationship that should exist between a supervisor and those reporting to him or her.
- 8. What two or three things are most important for you in your job?
- 9. Do you have a geographical preference?
- 10. Will you relocate?
- 11. Are you willing to travel?
- 12. Are you willing to spend at least six months as a trainee?
- 13. Why do you think you might like to live in the community in which our company is located?
- 14. In what kind of work environment are you most comfortable?
- 15. How do you work under pressure?

Goals

- 1. What are your long-range and short-range goals and objectives, when and why did you establish these goals, and how are you preparing yourself to achieve them?
- 2. What specific goals, other than those related to your occupation, have you established for yourself for the next ten years?
- 3. What do you see yourself doing five years from now?
- 4. What do you really want to do in life?
- 5. What are your long-range career objectives?
- 6. How do you plan to achieve your career goals?
- 7. What do you expect to be earning in five years?

Education

- 1. Why did you select your college or university?
- 2. What led you to choose your field of major study?
- 3. What college subjects did you like the least? Why?
- 4. What college subjects did you like the best? Why?
- 5. If you could do so, how would you plan your academic study differently?
- 6. How has your college experience prepared you for a career in (_______
- 7. Describe your most rewarding college experience.
- 8. What changes would you make in your college or university experience? Why?
- 9. Do you have plans for continued study? An advanced degree?
- 10. Do you think your grades are a good indication of your academic achievement?
- 11. What have you learned from participating in extracurricular activities?

Experience

- 1. In what part-time or summer jobs have you been most interested? Why?
- 2. What major problem have you encountered and how did you deal with it?
- 3. What have you learned from your mistakes?
- 4. What two or three accomplishments have given you the most satisfaction?



"Knowing these questions will help you rise above the rest!"

Motivation

- 1. What are the most important rewards you expect in your business/education/career?
- 2. Why did you choose the career for which you are preparing?
- 3. Which is more important to you, the money or the type of job?
- 4. How would you describe the ideal job for you following graduation?
- 5. What motivates you to put forth your greatest effort?
- 6. How do you determine or evaluate success?
- 7. If you were hiring a graduate for this position, what qualities would you seek?

Company Knowledge

- 1. Why did you seek a position with this company?
- 2. What do you know about our company?
- 3. What do you think it takes to be successful in a company like ours?
- 4. In what ways do you think you can make a contribution to our company?
- 5. Are you seeking employment in a company of a certain size? Why?
- 6. What criteria are you using to evaluate the company for which you hope to work?

25 Additional Questions

- 1. What are your major strengths?
- 2. What are your major weaknesses?
- 3. What is a weakness you have and what are you doing to correct it?
- 4. What does success mean to you?
- 5. What qualities do you admire in others?
- 6. What were the three most important events (decisions) in your life?
- 7. Are you a leader? Give me examples.
- 8. What do you do in your leisure time?
- 9. Tell me about accomplishments in which you take pride.
- 10. What magazines or books do you read? Why?
- 11. What personal characteristics are necessary for success in your chosen field?
- 12. What are your career goals?
- 13. How does your education relate to our needs?
- 14. What position in our company interests you the most?
- 15. Would you make a good (_______)? (e.g., sales representative, advisor, editor, etc.)
- 16. Why do you want to work for us?
- 17. In addition to the literature we sent out, what other sources did you use to find out about our company/organization?
- 18. How long do you intend to stay with our company/organization?
- 19. What are the disadvantages of this field?
- 20. What has annoyed you about people that you have worked with in the past?
- 21. What have you learned from your past jobs?
- 22. How do you handle criticism?
- 23. How often, and in what way, did you communicate with your subordinates and superiors?
- 24. What percentage of your college expenses did you earn?
- 25. What kinds of professors did you like? Why?



"Having company knowledge will help you soar through your interview."

Behavior-Based Interviewing

What exactly is behavior-based interviewing?

Behavior-based interviewing is a newer style of questioning that more and more companies and organizations are using in their hiring processes. The basic premise behind behavior-based interviewing is this: **The most accurate predictor of future performance is past performance in a similar situation**. It provides more objective facts on which to base employment decisions than other interviewing methods. Traditional interviewers ask general questions such as "Tell me about yourself." The process of behavior-based interviewing is much more probing and tries to pinpoint certain characteristics.

Important tips on behavior-based interviewing!

- Employers predetermine which skills are necessary for the job opening and then ask very pointed questions to determine if the candidate possesses those skills. To assess which skills the employer is seeking, talk with alumni, read the company literature carefully, or visit the company's website.
- In the interview, your response needs to be specific and detailed. Tell them about a particular situation that relates to the question, not a general one. Briefly explain the situation, what you did specifically, and the positive result or outcome. Frame it in a three-step process; (1) Situation/Task (the circumstances involved in the story), (2) Action (what you did in this situation), and (3) Result/Outcome (what happened as a result of your actions). (See "STAR Interviewing Technique")
- The interviewee tells a story for a few minutes. Typically, the interviewer will pick apart the story to try to get at the specific behavior(s). The interviewer can probe for more depth or detail such as "What were you thinking at that point?" or "Tell me more about your meeting with that person" or "Lead me through your decision process."
- Always listen carefully to the question, ask for clarification if necessary, and make sure you answer the question completely.
- Your interview preparation should include identifying examples of situations where you have demonstrated the behaviors sought by a company.
- Your résumé will serve as a good guide when answering questions. Refresh your memory regarding your achievements in the past couple of years. Demonstration of the desired behaviors may be proven in many ways. Use examples from past internships, classes, activities, team involvement, community service, and work experience. In addition, you may use examples of which you may be especially proud such as running a marathon, running for student body president, exhibiting paintings at an art show, climbing half of the high peaks in the Adirondacks, or biking across country.

"After you finish this section, you will be a wizard at Behavior-Based Interviewing."

Examples of Behavior-Based Questions

These are often difficult questions to answer without preparation. Use a separate sheet of paper to jot down examples of stories in your past that you would use to answer these questions. Careful preparation is the key to an effective behavior-based interview.

- 1. Give an example of an important goal which you had set in the past and tell about your success in reaching it.
- 2. Give an example of a time in which you had to use your written communication skills in order to get an important point across.
- 3. Describe a time on any job that you held in which you were faced with problems or stresses that tested your coping skills.
- 4. Tell me about a time when you had to go above and beyond the call of duty in order to get a job done.
- 5. Describe a situation in which you were able to use persuasion to successfully convince someone to see things your way.
- 6. Describe an instance when you used good judgment and logic in solving a problem.
- 7. By providing examples, convince me that you can adapt to a wide variety of people, situations, and environments.
- 8. Give a specific occasion in which you conformed to a policy with which you did not agree.
- 9. Describe the most significant or creative presentation that you have had to complete.

Sample: Show your stuff and answer one of the behavior-based questions listed above. If you

10. Give an example of a time when you were able to successfully communicate with another person even when that individual may not have personally liked you (or vice versa).

say you are good at resolving something, prove it with a story. You should be able to back up everything on your résumé or anything you mention in an interview with an example from your personal experiences.



"You are almost finished putting together the key elements of a successful interview!"

More Examples of Behavior-Based Questions

- 1. Give me an example of a time when you set a goal and were able to meet or achieve it.
- 2. Tell me about a time when you had to use your presentation skills to influence someone's opinion.
- 3. Please discuss an important written document you were required to complete.
- 4. Tell me about a time when you had too many things to do and you were required to prioritize your tasks.
- 5. Give me an example of a time when you had to make a split-second decision.
- 6. What is a typical way of dealing with conflict? Give me an example.
- 7. Tell me about a difficult decision you've made in the last year.
- 8. Give me an example of a time when you tried to accomplish something and failed.
- 9. Give me an example of when you showed initiative and took the lead.
- 10. Tell me about a recent situation in which you had to deal with a very upset customer or co-worker (or group member).

- 11. Give me an example of a time when you motivated others.
- 12. Tell me about a time when you delegated a project effectively.
- 13. Give me an example of a time when you missed an obvious solution to a problem.
- 14. Describe a time when you anticipated potential problems and developed preventative measures.
- 15. Tell me about a time when you were forced to make an unpopular decision.
- 16. Please tell me about a time you had to fire a friend.
- 17. Describe a time when you set your sights too high (or too low).



STAR Interviewing Technique

One strategy for preparing for behavioral interviews is to use the STAR technique, as outlined below.

Situation

or

Task

Describe the situation that you were in or the task that you needed to accomplish. You must describe a specific event or situation, not a generalized description of what you have done in the past. Be sure to give enough detail for the interviewer to understand. This situation can be from a previous job, from a volunteer experience, or any relevant event.

Action

You

Took

Describe the action you took and be sure to keep the focus on you. Even if you are discussing a group project or effort, describe what you did – not the efforts of the team. Don't tell what you might do, tell what you did.

Results

You

What happened? How did the event end? What did you accomplish? What did you learn?

Achieved

EXAMPLE:

Situation/Task (ST): Advertising revenue was falling off for my college newspaper, *The Eagle*, and large numbers of long-term advertisers were not renewing contracts.

Action (A): I designed a new promotional packet to go with the rate sheet and compared the benefits of *The Eagle* circulation with other ad media in the area. I also set up a special training session for the account executives with a School of Business Administration professor who discussed competitive selling strategies.

Result (R): We signed contracts with 15 former advertisers for daily ads and five for special supplements. We increased our new advertisers by 20 percent [quantity is always good] over the same period last year.

Discriminatory and Unlawful Questions

Many types of questions are protected by federal, state, and/or local laws and regulations that prohibit discrimination on the basis of race, color, religion, national origin or citizenship, ancestry, medical condition, physical handicap, marital status, arrest record, group affiliations, and age. Any questions that may address these protected categories are unlawful. Please note that although many of these are protected by federal law, some laws will vary from state to state and region to region.

Three of the most common ways to handle these questions are:

- 1. Answer the question. This is generally the easiest way to handle the question, but not always the most appropriate. Only answer the question if you feel comfortable doing so.
- 2. State that you do not see the relevance of the question and do not answer. This is generally the most confrontational response, possibly creating unwanted tension with the interviewer.
- 3. Answer the question by responding to the concern that is behind the question being raised. Although not as easy as answering the question, if the interviewee is not comfortable answering the question, this is the best way to respond. Two examples of this follow.

Question: Do you plan to have any children?

Question behind the Question: What priority are you placing on this position? How dedicated will you be?

Answer: My dedication to my career has always been the highest of priorities whether or not I decide to have a family. In my previous position...

Question: What's the general state of your health? Question behind the Question: Can we depend on you?

Answer: I would have no problem performing the job as you have it outlined. In my previous position...

What You Should Know About Asking Questions In An Interview

After 30 minutes of being grilled by the interviewer with question after question, the interviewer finally asks, "Do you have any questions for me?" Now it is your turn to "interview" the interviewer. It is your opportunity to evaluate whether the position and organization has something to offer you.

The questions you ask are just as critical as the responses you give. Although you may have impressed the interviewer with your answers to the questions posed, you can leave the interviewer in doubt of your interest in and knowledge of the position and organization by not asking questions or not asking the right questions. Asking thoughtful, intelligent questions requires advance preparation on your part.



KNOW THE PURPOSE OF ASKING QUESTIONS

- Demonstrates you have done your homework and prepared for the interview. Shows your level of interest.
- Allows you to learn more about the position and organization. Helps you determine if the position/organization is right for you.
- Gives you the opportunity to further "sell" your qualifications by gathering specific information from the interviewer. By listening to the interviewer's responses to your well thought-out questions, you may learn more about the organization's needs. Then you can follow up with how you can help them meet these needs.



KNOW HOW TO ASK QUESTIONS

- Ask questions that are of genuine interest to you and will help you make an informed decision.
- Ask questions that show the depth of your research and preparation. Do not ask questions that could easily be answered on the organization's website or by reviewing the job description.
- Do not ask questions about salary or benefits until you are offered a job. These types of questions will make the interviewer wonder about your priorities.
- Tailor your questions to the interviewer. A human resources representative may not be able to answer specific questions about day-to-day functions of the position, whereas a manager or supervisor can discuss the technical, more detailed aspects of the job.
- Ask questions throughout the interview. You do not have to wait until the end of the interview to get clarification of something the interviewer shared. Additionally, if the interviewer begins the conversation by discussing an area of the organization, such as the training and development program, and this discussion sparks a question you have, then by all means ask. You might forget the question by the end of the interview. However, do not monopolize the conversation with questions and your own agenda. Let the interviewer lead and follow his/her cues.



KNOW WHAT QUESTIONS TO ASK

- Make a list of the information you need to learn about the position and the organization. Prepare at least five good questions. Prioritize your questions and write them down to take with you to the interview.
- Consider questions that concentrate on the broad view of the organization and on the specific details of the position.
- Review the list of questions below. Use the questions to help you develop your own and/or adapt these questions to your own interests and concerns.



KNOW HOW TO PREPARE FOR THE INTERVIEW

- Research the organization so that you can compile a list of thorough, knowledgeable questions. Use the tools provided on the Career Employment Services website in the "Student and Alumni Resources" section.
- Participate in a mock interview and practice your interviewing skills, including how to ask appropriate questions in the interview. Get feedback from a Career Employment Services staff member. Call 417-447-6964, email careerservices@otc.edu, or visit the office in ICW 208 to make an appointment.

Sample Questions Demonstrating Your Research Efforts

- 1. I read in your literature that your training program is comprised of three six-month rotations. Do the employees have any input into where they will go at the end of each rotation? How do you evaluate the employee's performance during the training period?
- 2. I recently read in *Forbes* that a major competitor of yours is increasing its market share in your main market. What plan does your firm have to regain its lost market share?
- 3. In the brochure "Diversity and Inclusion at Dow," it mentions Dow's plans to include progressive employee development programs. Could you tell me more about this initiative and the goals of the program?
- 4. On Kimberly-Clark's website I reviewed the career information provided about the logistics opportunities. I understand that Kimberly-Clark offers ways to advance, one of which includes specializing in a particular area. What kind of input does the employee have in selecting the area of specialization and, once you gain experience in that area, how long does it typically take to advance?
- 5. After reading your brochure about the Global Sourcing Internship Program at International Paper, I was excited about the possibility of developing and implementing my own project. What are the chances that this would be a part of my experience, and what kinds of projects have interns completed in the past?

Questions You Might Ask An Employer

General Sample Questions

- 1. What kinds of people do you usually look for in an employee?
- 2. What sort of person are you looking for to fill this position?
- 3. Can you tell me about your own experience with the company/organization?
- 4. What have you liked most and least about working for (_______)?
- 5. What happens during the training program?
- 6. What was your first job in your career?
- 7. What does it take to advance in your field?
- 8. What aspects of your job provide you with the most satisfaction? The least?
- 9. Has your company hired (______) graduates before? How have they done?
- 10. How do you rate your competition?
- 11. What do you consider to be your organization's three most important assets?
- 12. What do you see ahead for your company/organization in the next ten years?
- 13. What are your plans for expanding the () department?
- 14. Is this a newly created position or is someone being replaced?
- 15. What is the person who previously held this position doing now?

The Position

- 1. What are the main objectives and responsibilities of the position?
- 2. How does the organization expect these objectives to be met?
- 3. Can you tell me about the primary people with whom I would be dealing?
- 4. Can you describe a typical day?
- 5. Is this a newly created position? If not, how long did the previous person hold it? Was the previous person promoted? What is the potential for promotion?
- 6. How many and whom would I supervise? To whom would I report?
- 7. How and when would my performance be evaluated?
- 8. Is regular travel a part of this position?
- 9. Where does this position fit into the company's organizational structure?
- 10. What results would you expect from my efforts and on what timetable? What improvements need to be made on how the job has been done until now?

The Company

- 1. What are the organization's strengths, and what major problems/challenges does it face?
- 2. What significant changes do you foresee in the near future for the organization?
- 3. What do you see ahead for the company in the next five years?
- 4. What do you see in the future for this industry?
- 5. What type of training program does the organization offer?
- 6. How does the organization stand in comparison with its main competitors?
- 7. Can you describe the company's culture?
- 8. How does the company recognize diversity in its workplace and with its customers?

Education and Training

- 1. What additional training might be necessary for this position?
- 2. Is training done in a classroom/group session or is it handled on an individual basis?
- 3. Are there training and development programs offered within the organization so that I can learn and grow professionally?
- 4. Does the organization support further education for its employees?
- 5. Does advancement to upper management usually require an advanced degree?

The Interviewer

- 1. Can you please tell me how your career has developed at the organization? Would someone entering the organization today have similar opportunities?
- 2. How would you describe your management style/philosophy?
- 3. What do you enjoy most about working for this organization?
- 4. If you could change one thing about your position or the organization, what would it be?
- 5. How long have you worked for this organization?
- 6. What qualities are you looking for in a new hire?

The Closing

- 1. Are there any further questions about my qualifications I can answer?
- 2. What is the next step in the process?
- 3. When do you expect to make a hiring decision for this position?
- **Always state you want the job (if you sincerely do) and why!

Remember - never ask a question for which you can easily find the answer!



Dining Etiquette

Don't forget your table manners. Interviews may include a meal or attendance at a reception. These situations offer the interviewer an opportunity to evaluate your social skills and to test your table manners. The following frequently asked questions may help you avoid a faux pas in a dinner interview.

Q: Which direction should you pass the food?

A: When passing food, take the item closest to you, don't serve yourself, and pass it to the right.

Q: How expensive a meal should you order?

A: Follow the lead of the host or ask what they recommend.

Q: What should I do if I bite into gristle from the entrée?

A: Chew slowly, use your napkin and remove the gristle from your mouth.

Q: When should I start eating?

A: You may begin eating once everyone has been served. Should someone's meal be delayed, they should tell others in the group to please go ahead and begin because the food will get cold.

Q: What should I do if I need to leave the table?

A: Simply excuse yourself politely. You do not need to say WHERE you are going.

Q: Do I need to order an alcoholic drink, even if I don't want one?

A: If you don't want to drink, don't. When you are offered a drink, simply say "no thank you," and you don't need to provide further explanation. Be aware of your tone when you say it so that you don't put up a social barrier that makes others feel uncomfortable.

Q: If I order an alcoholic drink, how many should I have?

A: You should only have ONE drink, even if the employer orders more than one.

Q: How quickly (or slowly) should I eat?

A: It's important to "keep pace" during the meal. If you notice you are almost finished and the others in the party are not close to finishing, slow down! You can put down your silverware, take a drink and talk with others at the table. If you are eating too slowly, pick up the pace.

Q: What should I do if food falls off my plate?

A: If it lands on the table, quickly pick it up and put it on your plate. Don't make a big deal about it. If it lands on the floor, don't mess with it—ignore it.

Q: Where should I put my knife when I am not using it?

A: Your knife should rest across the top of your plate when it is not in use.

Q: What should I do with my napkin when I leave the table?

A: Fold the napkin nicely and place it to the left of your plate.

Q: Who will pay for the meal?

A: You will not be expected to pay for your meal if you are invited out by an industry representative for an interview.

Q: Where should I put my silverware when I have finished my meal?

A: When finished, place the fork and knife at the 4 o'clock position on your plate.

Excerpted from the Kansas State University Career & Employment Services Interview Guide

The Thank-You Letter

Purpose – The purpose of a follow-up or thank-you letter is to thank the interviewer for his or her time and information. It also provides you with another chance to remind the interviewer of your interest in the position and the skills that you have to offer.

Timeliness – Follow-up letters should be sent promptly after the interview (if possible within 24 hours), because you will still be on the interviewer's mind. Timely follow-up letters make a good impression on a person whom you should consider a potential member of your long-term network.

Suggested Thank-You Letter Format and Example:

1947 Grace Avenue Springfield, MA 10281		(Your Address)	
December 1, 20		(Date)	
James R. Quinn Director, Personnel Department Davis Enterprises 22900 Cambridge Street Boston, MA 01181		(Interviewer's Name) (Interviewer's Title, Department Name) (Company Name) (Company Address)	
Dear Mr. Quinn:		(Dear:)	
Paragraph 1: Thank the interviewer for his or her time, and then make some mention of the interview. Thank you for the opportunity to interview yesterday for the Sales Trainee position. I enjoyed meeting you and learning more about Davis Enterprises. You have a fine staff and a sophisticated approach to marketing.			
Paragraph 2: Reiterate your interest in the position and remind the interviewer of your relevant skills and experience. Stress the "fit" between you and the company. Your organization appears to be growing in a direction which parallels my interests and career goals. The interview with you and your staff confirmed my initial positive impressions of Davis Enterprises, and I want to reiterate my strong interest in working for you. My prior experience in operating office equipment plus my training in communication would enable me to progress steadily through your training program and become a productive member of your sales team.			
Paragraph 3: Extend final thanks and indicate where you can be reached. Again, thank you for your consideration. If you need any additional information, please feel free to call me at 444-222-7777.			
Sincerely,	(Closing)		
Cary Harmen	(Signature)		
Cary Harmen	(Your Name)		

Interviewing Tips on the Web

CareerBuilder.com

http://www.careerbuilder.com/advice/topic/interviews

CollegeGrad.com

http://www.collegegrad.com/intv/

EmploymentGuide.com

http://www.employmentguide.com/

Monster.com

http://career-advice.monster.com/job-interview/careers.aspx

WSU.edu

https://ascc.wsu.edu/wp-content/uploads/sites/167/2015/08/ASCC-Interviewing-Packet-.pdf

University of Minnesota

https://cla.umn.edu/student-services-advising/career-internship-services/job-search-resources

Interview Stream

www.otc.interviewstream.com



YOUYVE GOTTHS

OZARKS TECHNICAL COMMUNITY COLLEGE

Career Services