10 BEST KEPT SECRETS TO BUILDING WEALTH[©]





GLOBAL VIEW CAPITAL®

TABLE OF CONTENTS



Secret	Section
1	Financial Independence Isn't Just About the Money
2	The Secret Strategy from the Richest Man in Babylon
3	Discover Einstein's Eighth Wonder of the World
4	The Poor Man's Greatest Advantage to Riches
5	Good Debt vs. Bad Debt
6	Invest for Tax-Advantaged Income
7	Law of Losses
8	Have Stop-Loss Protection for Your Investments
9	How Insurance Protects Your Investments
10	The Value of Advice

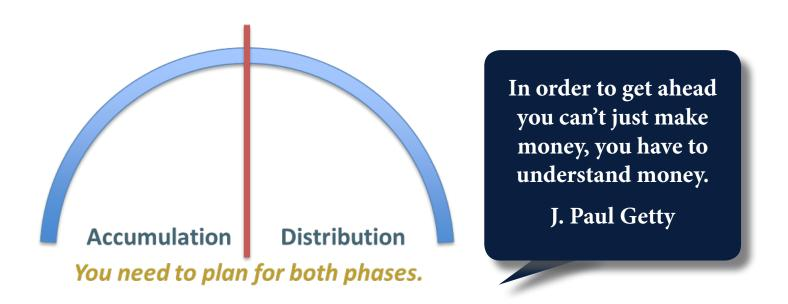




WHY?

One of the best pieces of advice you can receive about **WHY** to create wealth is that until you are financially free, you aren't really free. Why? Because financial freedom buys you **TIME** and with **TIME** you can discover and experience **what you really want out of life**.

As an investor you have the power to make a conscious decision to forgo some of your spending today in exchange for spending later to buy **YOUR LIFESTYLE**.



What is your Financial Independence Number (FIN)?





Pay Yourself First



The most powerful wealth building tool you have is your income.

Saving a portion of what you earn for yourself and investing it is a powerful way to create wealth. It's simple but not easy until you discover that it's the engine that will drive your wealth machine.

In Babylon lived two men that both made the same income...

Watch the Richest Man in Babylon video!

Ways to Find & Save Money

Manage Expenses

- Raise deductibles on auto & homeowners policies
- Raise deductibles on health insurance and start an HSA account
- Drop Private Mortgage Insurance (PMI) when home equity exceeds 20%
- Restructure high interest debt into tax-deductible low-interest debt
- Cancel credit life insurance on mortgage, car loans and credit cards

Existing Resources

- Reposition low-interest savings
- Reposition contributions to mutual funds or brokerage accounts
- Last year's tax refund

Increase Income

- Earn tax deductions by starting your own business
- Adjust your W-2 allowances to receive tax refund early



DISCOVER EINSTEIN'S EIGHTH WONDER OF THE WORLD

THE RULE OF 72

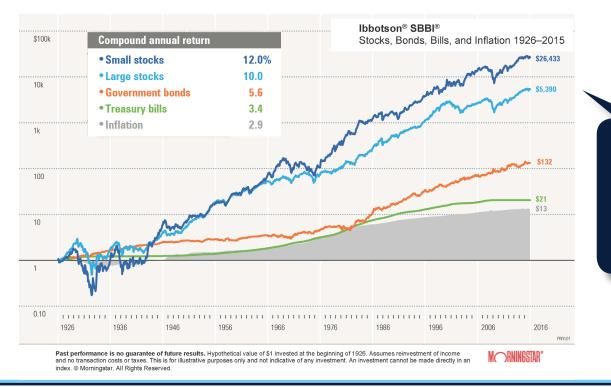


"Compound Interest is the Eighth Wonder of the World" Albert Einstein



Divide 72 by the interest or rate of return on your investment to discover the number of years it takes for your money to double.

Ag	ge 2%	A	ge 4%	Ag	e 8%	Ag	e 12%	
Doubles every 36 yrs		Doubles every 18 yrs		Doubles every 9 yrs		Doubles every 6 yrs		
29	\$10,000	29	\$10,000	29	\$10,000	29	\$10,000	
		47	\$20,000	38	\$20,000	35	\$20,000	
				47	\$40,000	41	\$40,000	
				56	\$80,000	47	\$80,000	
						53	\$160,000	
						59	\$320,000	
65	\$20,000	65	\$40,000	65	\$160,000	65	\$640,000	



Where Do I Find the Opportunity for Compounding Wealth?



The High Cost Of Waiting

TIME can be your worst enemy or greatest ally.

No matter where you are in life, the key to building wealth is to begin saving now. The sooner you begin, the less money you will need to put aside to achieve your Financial Independence Number (FIN).

Put TIME to work.

Get started NOW!

Investor 1	1	Age 25		Investor 2		Age 35	Inv	estor 3		Age 45
\$5,000	46	\$0	26	\$0	46	\$8,453	26	\$0	46	\$24,27
\$5,000	47	\$0	27	\$0	47	\$8,453	27	\$0	47	\$24,27
\$5,000	48	\$0	28	\$0	48	\$8,453	28	\$0	48	\$24,27
\$5,000	49	\$0	29	\$0	49	\$8,453	29	\$0	49	\$24,27
\$5,000	50	\$0	30	\$0	50	\$8,453	30	\$0	50	\$24,27
\$5,000	51	\$0	31	\$0	51	\$8,453	31	\$0	51	\$24,27
\$5,000	52	\$0	32	\$0	52	\$8,453	32	\$0	52	\$24,27
\$5,000	53	\$0	33	\$0	53	\$8,453	33	\$0	53	\$24,27
\$5,000	54	\$0	34	\$0	54	\$8,453	34	\$0	54	\$24,27
\$5,000	55	\$0	35	\$0	55	\$8,453	35	\$0	55	\$24,27
\$6 \$0	56	\$0	36	\$8,453	56	\$8,453	36	\$0	56	\$24,27
\$7 \$0	57	\$0	37	\$8,453	57	\$8,453	37	\$0	57	\$24,27
\$0 \$0	58	\$0	38	\$8,453	58	\$8,453	38	\$0	58	\$24,27
\$0 \$0	59	\$0	39	\$8,453	59	\$8,453	39	\$0	59	\$24,27
IO \$0	60	\$0	40	\$8,453	60	\$8,453	40	\$0	60	\$24,27
1 \$0	61	\$0	41	\$8,453	61	\$8,453	41	\$0	61	\$24,27
12 \$0	62	\$0	42	\$8,453	62	\$8,453	42	\$0	62	\$24,27
3 \$0	63	\$0	43	\$8,453	63	\$8,453	43	\$0	63	\$24,27
4 \$0	64	\$0	44	\$8,453	64	\$8,453	44	\$0	64	\$24,27
5 \$0	65	\$0	45	\$8,453	65	\$8,453	45	\$0	65	\$24,27
4 \$0	64 65	\$0 \$0	44 45	\$8,453	64 65	\$8,453 \$8,453	44 45	\$0	64 65	\$2 \$2

\$1,500,000

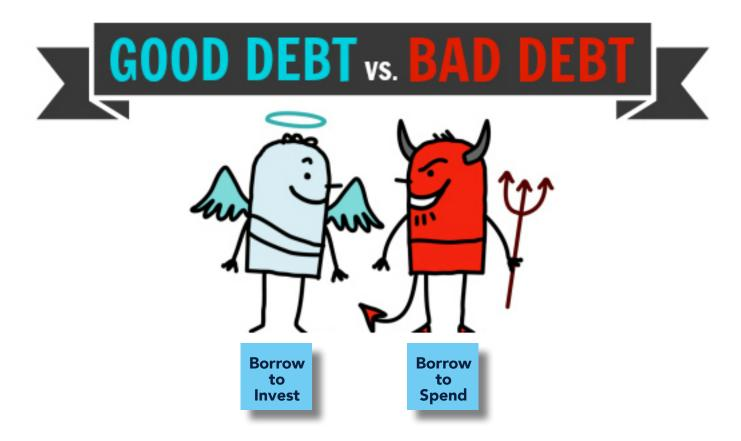
Source: Calculated by Global View Capital Management.

All figures are for illustrative purposes only calculated at a hypothetical rate of return of 10% and do not reflect an actual investment in any product. They do not reflect the performance risks, expenses or charges associated with any actual investment. The performance of investments fluctuates over time, and as a result, the actual time it will take an investment to compound in value cannot be predicted with any certainty. Additionally, there are no guarantees that any investment or savings program can outpace inflation. Please note that high risk has been historically associated with high returns.



Debt Management

One of the biggest destroyers of wealth is debt – a silent plague that can rob you of your wealth and your ability to build it. There are two kinds of debt; one that can be leveraged to increase wealth, the other robs you of wealth. Know the difference!



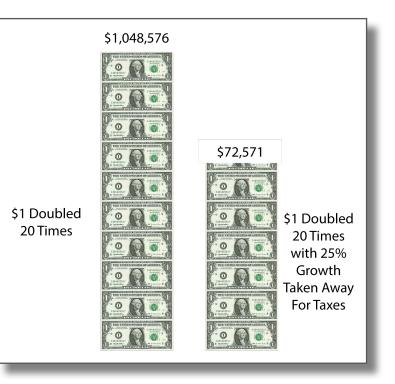
Strategies to Escape the Debt Trap

- Don't buy a bigger house than you can afford use the 2.5x annual income rule
- Don't buy a fancy car to impress the Jones
- Don't take expensive vacations
- Get your student loan ratio under control
- To accelerate credit card payments start by paying off smallest balance first and cascade savings into to the next card and then the next card, etc.
- Restructure high interest debt into tax-deductible low-interest debt



THE EFFECTS OF TAXATION

Besides debt and procrastination, one of the greatest enemies to building and maintaining wealth is taxation. What tax bucket you chose to deposit your money can make a huge difference?



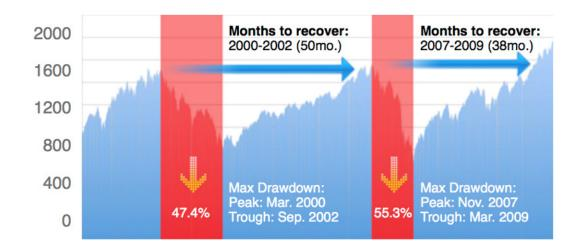
IF YOU HAD TO PAY TAXES ON ONE OF THESE THREE PHASES, WHICH WOULD YOU CHOOSE?

	T [*] ° ~ ″'	T [~] ° Deferred	E°T.°.
Accumulation Phase			
Deductible Contribution?	No	Yes	No
Tax Credit for Contribution?	No	Yes	Yes
Earnings Tax-Deferred?	No	Yes	Yes
Distribution Phase			
Income Taxable?	Yes	Yes	No
Subject to Pre-591/2 Penalties?	No	Yes	Yes
Required Minimum Distributions at Age 701/2?	No	Yes	No
Transfer Phase			
Income taxable at death?	No	Yes	No
Counts toward estate taxes at death?	Yes	Yes	Yes



BUY & HOLD

Investing in the market entails risk and understanding drawdowns is essential to a successful investment strategy. Most people invest with a "Buy & Hold" approach, meaning that they ride along with the market highs and lows.

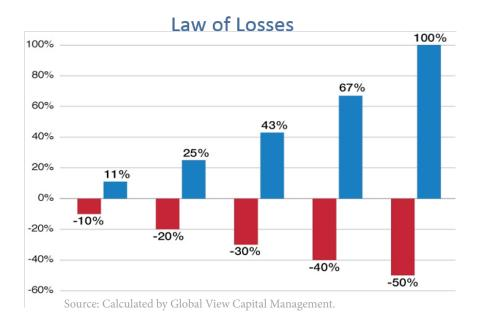


Fear of **Missing Out** The Investor Life Cycle Fear of Loss

Contrary to a buy & hold passive asset allocation, tactical asset allocation portfolio holdings are adjusted on a continuing basis in response to both market & economic conditions.

Source: Dalbar's Quantitative Analysis of Investor Behavior "Individual Investors Making Worst Mistakes Than Ever Before." Financial Services Institute, 4/14/14

QBIA states that the average investor refers to "the universe of all mutual fund investors whose actions and financial results are restated to represent a single investor," to include small and large investors, as well, as professionally advised and self-advised investors.







Black Swan- Unpredictable events can ravage the financialEventmarkets and your portfolio.

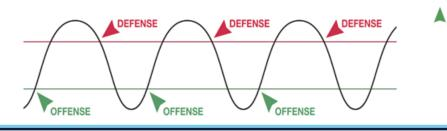
Investing entails understanding market risk and the psychological effect it imposes. When you lose money, the loss registers as pain, the brain can create the impulse to "get out of the market."

Having downside protection on your portfolio requires a specialized kind of professional money management known as tactical and/or dynamic management. Without it, you will be subjected to "Black Swan" events that are impossible to predict and have historically effected all asset classes negatively.

	Asia, Russian Debt Crisis Jul '98 - Oct '98	2000-2002 Crash Feb '00 - Dec '02	9/11 Aug '01 - Sept '01	Global Financial Crisis Aug '07 - Mar '09
Dow Jones Industrial	-19.09%	-34.05%	-17.86%	-51.83%
S&P 500	-19.18%	-47.44%	-14.75%	-55.31%
S&P TSX	-28.43%	-49.99%	-12.72%	-49.80%
MSCI - EAFE	-24.57%	-51.60%	-16.42%	-61.85%
Merrill Lynch High Yield Bond	-8.71%	-14.32%	-7.18%	-34.99%
MSCI Emerging Markets	-58.60%	-52.78%	-17.31%	-66.06%
DJ UBS Commodity Index	-29.57%	-21.92%	-12.41%	-56.89%
US Dollar Index	-10.09%	-13.93%	-3.39%	-14.18%
PHLX Gold & Silver Index	-55.35%	-37.13%	-13.20%	-68.81%
NYSE Arca Oil Industry Index	-22.44%	-31.62%	-16.21%	-53.30%
FTSE	-20.54%	-40.45%	-6.59%	-66.48%

Tactical Asset Allocation

Contrary to a buy & hold passive asset allocation, tactical asset allocation portfolio holdings are adjusted on a continuing basis in response to both market & economic conditions.



Sell 💙

Move to Sidelines Stop Loss Orders

Money Market Funds

U.S. Treasury Bonds

Inverse Funds Gold Funds

Buy

Currencies Commodities ETFs

Global Markets Tax Management Leveraged Funds



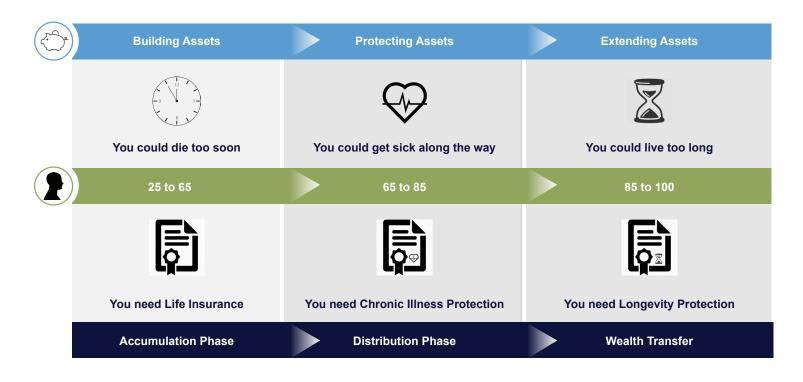


Adequate Insurance

One of the most overlooked elements of portfolio risk management is the failure to have adequate insurance so that if something happens to you, your plan to build wealth can continue on whether you are sick, disabled or die.



- Income replacement due to loss of a spouse
- Cost of college savings for children
- Paying off the mortgage and other debts
- Outliving your money
- Rising costs of health care
- Reduction in social security and/or pension due to loss of a spouse





Your Weal th

Formul a

Money Time

Rate of Return

High Debt Ratio Taxes

Severe Market Loss

Protection

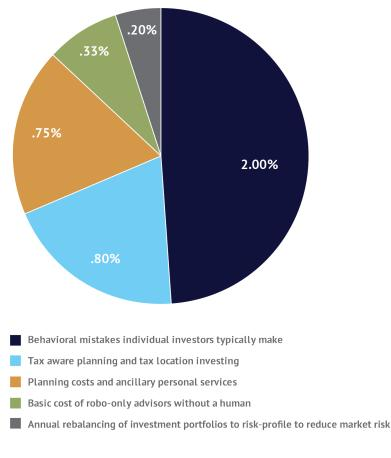
Wealth



Advice

Studies have shown having an advisor to help develop and monitor a plan can produce better results over time. Some of the key factors have to do with managing expectations, staying focused on outcome rather than short-term market volatility with personalized advice through life events.

The R eal V al ue of A dvice is Estima ted a t 4.04%





Source: "Value of an Advisor" study for 2017; Brad Jung, Russell Investments.

DISCLOSURES

- Secret #1 This is a conceptual/goal developed by Global View Capital Advisors, LTD. ("GVCA") and is for illustrative purposes only. In no way does it offer, guarantee or otherwise imply wealth and is subjective. The concept of wealth must be defined on an individual basis.
- **Secret #2** Suggested ways to Find & Save Money is not an exhaustive list, these are just some of the strategies that can be deployed. Before taking action, clients should review such strategies with the appropriate professional legal, tax and financial advisor.
- Secrets #3 All figures are for illustrative purposes only and do not reflect an actual investment in any product. They do not reflect the performance risks, expenses or charges associated with any actual investment. The Rule of 72 is a mathematical concept that approximates the number of years it would take to double the principal at a constant rate of return. The performance of investments fluctuates over time, and as a result, the actual time it will take an investment to double in value cannot be predicted with any certainty. Additionally, there are no guarantees that any investment or savings program can outpace inflation. Please note that high risk has been historically associated with high returns; although, past performance is not indicative of future results.
- Secrets #4 All figures are for illustrative purposes only calculated at a hypothetical rate of return of 10% and do not reflect an actual investment in any product. They do not reflect the performance risks, expenses or charges associated with any actual investment. The performance of investments fluctuates over time, and as a result, the actual time it will take an investment to compound in value cannot be predicted with any certainty. Additionally, there are no guarantees that any investment or savings program can outpace inflation. Please note that high risk has been historically associated with high returns.
- Secret #5 & #6 Tax and legal advice are not offered by GVCA. Please consult with your personal tax professional or legal advisor for further guidance on tax or legal matters.
- Secret #7 Calculated by Global View Capital Management, LTD. ("GVCM") with start date of January 1998 through December 2013 using the S&P 500 Price Index. Max Drawdown is the percentage drop from the highest level of equity to the lowest level (peak to trough) and months to recover. The S&P 500 Price Index is unmanaged and not available for direct investment. The index returns do not reflect any management fees, transaction costs, expenses or taxes.
- **Secret #8** Research by Nassim Nicholas Taleb, a New York Times best-selling author, describes a Black Swan as a highly improbable event with three principal characteristics: it is unpredictable; it carries a massive impact; and after the fact, we attempt to concoct an explanation that makes it appear less random and more predictable than it was.

Chart calculated by GVCM using data from AdvisorGuide, LLC, the research firm founded by David H. Morton. David Morton is also a GVCM portfolio manager. In December 2015, GVCM acquired a 51% ownership stake in AdvisorGuide, LLC. The indices are unmanaged and not available for direct investment. These indices do not reflect any management fees, transaction costs, expensesor taxes.

For illustrative purposes only and does not reflect any actual investment or insurance product. The information is general in nature and should be reviewed by a financial professional to determine individual needs. Applicable state laws and regulations are complex and subject to change.

Personal financial advice should be reviewed by the appropriate professional which may entail legal, taxand financial advice.



Web:gvcmanagement.com
gvcadvisors.com
globalviewoutlook.comPhone:888.799.GVCA (4822)



