

CHESAPEAKE LOGISTICS CENTER Baltimore, MD



100% LEASED CLASS A INDUSTRIAL FACILITY WITH 7+ ACRES OF ADDITIONAL LAND

EXECUTIVE SUMMARY

THE OFFERING

Jones Lang LaSalle, Inc. ("JLL"), as exclusive representative for the Owner, is pleased to present this offering for the sale of Chesapeake Logistics Center (the "Property"), a Class A industrial facility, totaling 190,000 square feet, plus 7+ acres of paved parking area, in the heart of Baltimore. The Property is strategically located in one of the most accessible and highly sought-after locations in the greater Baltimore industrial market, with immediate proximity to 1-895 (2 minute drive), offering incredible regional access to other major highways such as 1-95, 1-97, and the Baltimore Beltway (I-695). The Property is just a 10-minute drive to downtown Baltimore and 45-minute drive from Downtown Washington D.C., providing users easy access to two of the largest population bases in the United States.

The Property is 100% leased to 2 tenants with a combined weighted average remaining lease term of 0.5 years. Additionally, there is approximately 7 acres of additional land adjacent to the property currently used for fleet parking, with additional income attributed to the use. The near-term rollover offers near term cash flow, and an embedded mark-to-market opportunity to increase both warehouse and parking rents, allowing investors immediate NOI growth potential.

Chesapeake Logistics Center was constructed in 2004, and features 30' clear heights, 26 dock doors, 2 drive in doors, T-5 warehouse lighting, and 51 trailers stalls (excluding the additional 7-acre lot). Accordingly, this investment offering represents a coveted opportunity to acquire an institutional quality industrial warehouse with supplemental lot revenue, in a core location proximate to major highways and the Port of Baltimore.

PROPERTY DESCRIPTION SUMMARY

	Address	1301 Chesapeake Avenue
	City, State	Baltimore, Maryland
	Acreage	20.82
	Square Feet	190,000 SF
	Year Built	2004
	Occupancy	100.00%
1	Clear Height	30'
	Dock/Drive In Doors	28
	Trailer Stalls	51 (excluding trailer lot)
	Truck Court Depth	125'
	Building Dimensions	400' x 500'

SHILLOF

CHILDS STREET

+/-7 ACRE FENCED, PAVED FLEET PARKING LOT

RANDOM PRODUCTIONS, LLC

CHESAPEAKE LOGISTICS CENTER



INVESTMENT HIGHLIGHTS



100% Leased, Class A Institutional Quality Industrial Facility



Rare +/- 7 Acres Of Fenced, Paved Parking, Which Can Unlock Additional Value From Near Term Parking Income Or Long Term Future Industrial Development



0

Near Term Embedded Mark-To-Market Upside; In-Place Tenant Warehouse And Parking Rents Combined, Are Approximately 27% Below Market

Immediate Proximity To The Port Of Baltimore



Strategic Industrial Location – Incredible Highway & Airport (BWI) Access



Located Within The Highly Sought After Mid-Atlantic Market



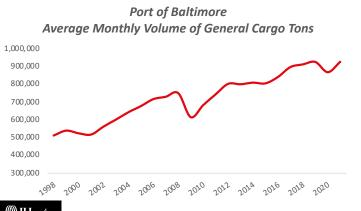
Highly Populated National/Regional Distribution Hub With High Spending Power; Over 45 Million Households Reachable Within 1 Day Drive

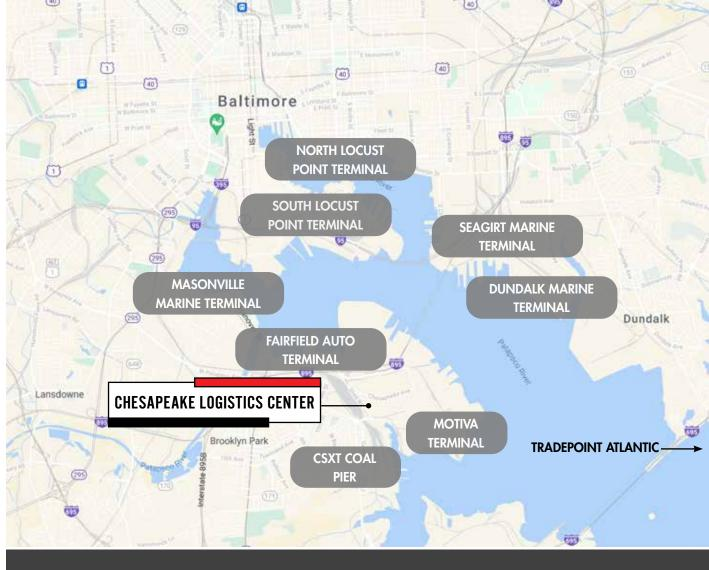
IMMEDIATE PROXIMITY TO THE PORT OF BALTIMORE AND BWI AIRPORT

The Port of Baltimore is one of the Country's most efficient ports. Ports America has begun work on their \$105.5 million development plan to modernize and increase capacity of the terminals. A second 50-foot-deep container berth was completed in April and an additional four cranes are set to be operation by the end of 2021. The Port of Baltimore ranks first in the nation for volume of auto and light trucks.

Chesapeake Logistics Center is situated approximately 2 miles away from Fairfield Automobile Terminal/Masonville Marine Terminal. They are specialized public terminals designed for handling and processing light trucks, autos, and similar roll on/roll off cargo. The Masonville Marine Terminal (Fairfield) is currently operated by Mercedes-Benz and Auto Warehousing Co (AWC), the tenant located both at 1301 Chesapeake Avenue and across the street on the adjacent 7-acre parcel also used for fleet parking. The total terminal area is 150 acres with 61 acres developed as an auto terminal. The terminals feature two berths, Pier 3 (1,175 ft. Depth - 49ft.) and Pier 4 (832 ft. Depth - 49 ft.)

THE PORT OF BALTIMORE HAS SEEN STEADY GROWTH IN THE VOLUME OF AUTO AND LIGHT TRUCKS. HEAVY INVESTMENT FROM PORTS AMERICA HAS SIGNIFICANTLY INCREASED THE CAPACITY OF THE TERMINALS.







1ST AMONG THE NATION'S PORTS FOR VOLUME OF AUTOS, LIGHT TRUCKS ROLL ON/ROLL OFF



THE PORT GENERATES MORE THAN 15,000 DIRECT JOBS AND 140,000 JOBS ARE LINKED TO PORT ACTIVITY

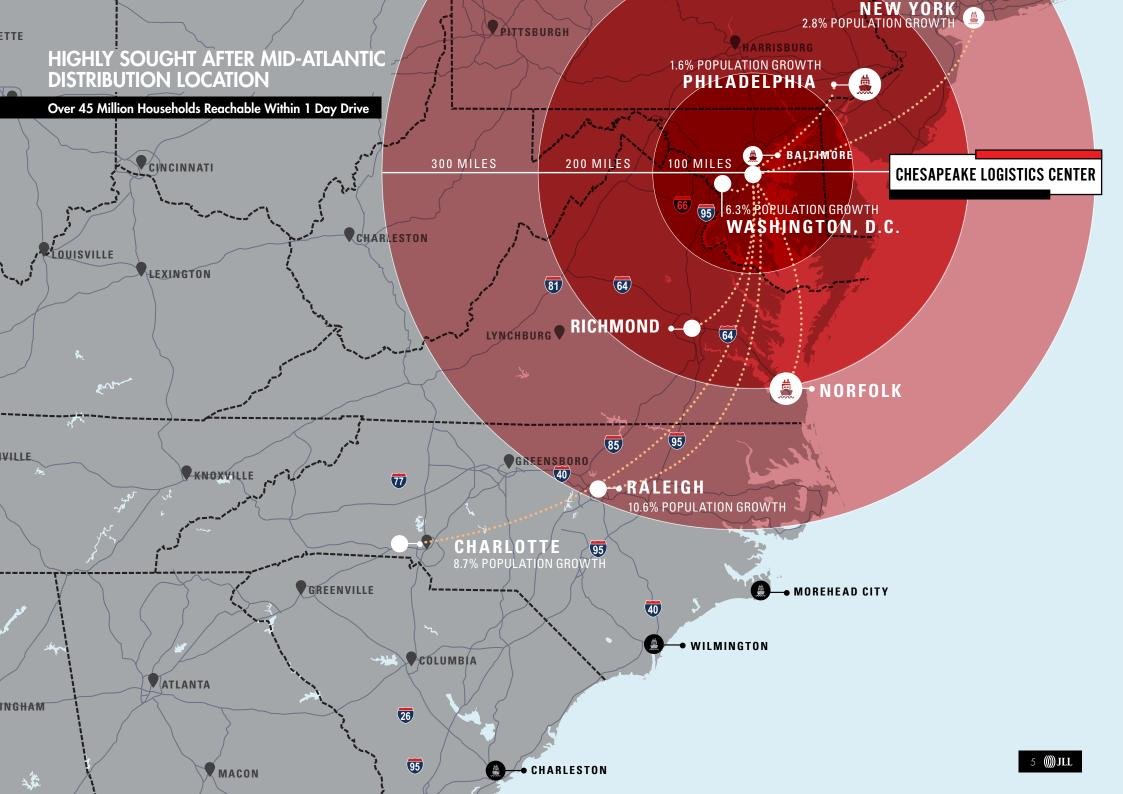


10.4 MILLIION TONS OF GENERAL CARGO WERE PROCESSED IN 2020



THE PORT GENERATES \$2.6 BILLIION IN BUSINESS INCOME AND \$3.3 BILLION IN PERSONAL INCOME

∭JLL ⊿





Jones Lang LaSalle Americas, Inc. or its state-licensed affiliate ("JLL") has been engaged by the owner of the property to market it for sale. Information concerning the property described herein has been obtained from sources other than JLL, and neither Owner nor JLL, nor their respective equity holders, officers, directors, employees and agents makes any representations or warranties, express or implied, as to the accuracy or completeness of such information. Any and all reference to age, square footage, income, expenses and any other property specific information are approximate. Any opinions, assumptions, or estimates contained herein are projections only and used for illustrative purposes and may be based on assumptions or due diligence criteria different from that used by a purchaser. JLL and owner disclaim any liability that may be based upon or related to the information contained herein. Prospective purchasers should conduct their own independent investigation and rely on those results. The information contained herein is subject to change. The Property may be withdrawn without notice. If the recipient of this information has signed a confidentiality agreement regarding this matter, this information is subject to the terms of that agreement. ©2019. Jones Lang LaSalle IP, Inc. All rights reserved.

INVESTMENT SALES ADVISORY

BILL PRUTTING Senior Managing Director 202-719-5867

bill.prutting@am.jll.com

CRAIG CHILDS

Director 202-777-2315 craig.childs@am.jll.com

BRUCE STRASBURG

Senior Managing Director 202-533-2501 bruce.strasburg@am.jll.com JAY WELLSCHLAGER Managing Director 443-452-1516

jay.wellschlager@am.jll.com

JOHN HUGUENARD Senior Managing Director 312-228-3293 john.hugenard@am.jll.com

FINANCING

ROB CAREY Senior Director 202-533-2531 robert.carey@am.jll.com

KEVIN BYRD Associate 301-221-7985 kevin.byrd@am.jll.com

LEASING

BEN MEISELS Executive Managing Director 410-707-9813 ben.meisels@am.jll.com

TODD HUGHES Executive Managing Director 443-451-2608 todd.hughes@am.jll.com

ANALYST

JAKE GUTTMAN

Analyst 202-777-2309 jake.guttman@am.jll.com