



3 FERGUSON®

14 November 2019

Brian Baldwin, Partner, Trian Fund Management L.P.

IMPORTANT: You must read this disclaimer in its entirety before continuing. This disclaimer applies to the following presentation and you are therefore advised to read this disclaimer carefully before reading, accessing or making any other use of it. In accessing the following presentation, you agree to be bound by the following terms and conditions.

The following presentation is directed only at persons in the United Kingdom who are (i) authorised or exempt persons within in the meaning of the Financial Services and Markets Act 2000, (ii) persons who have professional experience in matters relating to investments falling within the definition of "investments professionals" in Article 19(5) of the Financial Services and Markets Act 2000 (Financial Promotion) Order 2005 (the "Order"), (iii) high net worth bodies corporate, unincorporated associations and partners and trustees of high value trusts falling within Article 49(2) of the Order and (iv) other persons to whom it may lawfully be communicated (all such persons together being referred to as "Relevant Persons").

Any person residing in the United Kingdom who is not a Relevant Person should not act on or rely upon the following presentation or any information contained therein. Any investment or investment activity to which the following presentation relates is only available to persons residing in the United Kingdom who are Relevant Persons. By accessing the following presentation document, each recipient who resides in the United Kingdom is deemed to confirm, represent and warrant to Trian Fund Management, L.P. and its affiliates that it is a Relevant Person and accordingly a person to whom the following presentation can be lawfully communicated.

© 2019 Trian Fund Management, L.P. All rights reserved.

Disclosure Statement and Disclaimers

CERTAIN CONSIDERATIONS

This presentation is directed only at persons in the United Kingdom who are (i) authorised or exempt persons within in the meaning of the Financial Services and Markets Act 2000, (ii) persons who have professional experience in matters relating to investments falling within the definition of "investments professionals" in Article 19(5) of the Financial Services and Markets Act 2000 (Financial Promotion) Order 2005 (the "Order"), (iii) high net worth bodies corporate, unincorporated associations and partners and trustees of high value trusts falling within Article 49(2) of the Order and (iv) other persons to whom it may lawfully be communicated (all such persons together being referred to as "Relevant Persons"). Any person residing in the United Kingdom who is not a Relevant Person should not act on or rely upon this presentation or any information contained herein. Any investment or investment activity to which this presentation relates is only available to persons residing in the United Kingdom who are Relevant Persons.

This presentation is for general informational purposes only, is not complete, and does not constitute any advice or recommendation to enter into or conclude any transaction or confirmation thereof (whether on the terms shown herein or otherwise). This presentation should not be construed as legal, tax, investment, financial or other advice. It does not have regard to the specific investment objective, financial situation, suitability, or the particular need of any specific person who may receive this presentation, and should not be taken as advice on the merits of any investment decision. The views expressed in this presentation represent the opinions of Trian Fund Management, L.P. and certain of its affiliates (collectively, "Trian") and are based on publicly available information with respect to Ferguson plc (the "Company") and the other companies referred to herein. Trian recognizes that there may be confidential information in the possession of the Company and the other companies discussed in this presentation that could lead such companies to disagree with Trian's conclusions. Trian does not endorse third-party estimates or research which are used in this presentation solely for illustrative purposes.

Select figures presented in this presentation, including investment values, have not been calculated using generally accepted accounting principles ("GAAP") or International Financing Reporting Standards ("IFRS") and have not been audited by independent accountants. Such figures may vary from GAAP or IFRS accounting in material respects and there can be no assurance that the unrealized values reflected in this presentation will be realized. Nothing in this presentation is intended to be a prediction of the future trading price or market value of securities of the Company. There is no assurance or guarantee with respect to the prices at which any securities of the Company will trade, and such securities may not trade at prices that may be implied herein. The estimates, projections, pro forma information and potential impact of Trian's analyses set forth herein are based on assumptions that Trian believes to be reasonable as of the date of this presentation, but there can be no assurance or guarantee that actual results or performance of the Company will not differ, and such differences may be material. This presentation does not recommend the purchase or sale of any security.

This presentation is based upon information reasonably available to Trian as of the date noted herein. Furthermore, the information, which includes information and data used and derived or obtained from filings made with regulatory authorities and from other public filings and third party reports, has been obtained from sources that Trian believes to be reliable; however, these sources cannot be guaranteed as to their accuracy or completeness. No representation, warranty or undertaking, express or implied, is given as to the accuracy or completeness of the information contained herein, by Trian, its principals, partners or employees, and no liability is accepted by such persons for the accuracy or completeness of any such information. Trian reserves the right to change any of its opinions expressed herein at any time as it deems appropriate. Trian disclaims any obligation to update the data, information or opinions contained in this presentation.

Disclosure Statement and Disclaimers (cont'd)

FORWARD LOOKING STATEMENTS

This presentation contains forward-looking statements. All statements contained in this presentation that are not clearly historical in nature or that necessarily depend on future events are forward-looking, and the words "anticipate," "believe," "expect," "estimate," "plan" and similar expressions are generally intended to identify forward-looking statements. The projected results and statements contained in this presentation or otherwise provided to you that are not historical facts are based on current expectations, speak only as of the date of this meeting or presentation and involve risks, uncertainties and other factors that may cause actual results, performance or achievements to be materially different from any future results, performance or achievements expressed or implied by such projected results and statements. Assumptions relating to the foregoing involve judgments with respect to, among other things, future economic, competitive and market conditions and future business decisions, all of which are difficult or impossible to predict accurately and many of which are beyond the control of Trian. Although Trian believes that the assumptions underlying the projected results or forward-looking statements are reasonable, any of the assumptions could be inaccurate and, therefore, there can be no assurance that the projected results or forward-looking statements included in this presentation or otherwise provided to you will prove to be accurate. In light of the significant uncertainties inherent in the projected results and forward-looking statements included in this presentation or otherwise provided to you, the inclusion of such information should not be regarded as a representation as to future results or that the objectives and plans expressed or implied by such projected results and forward-looking statements in this presentation or otherwise provided to you to reflect events or circumstances after the date of such projected results or statements or to reflect the occurrence of anticipated or unanti

NOT AN OFFER TO SELL OR A SOLICITATION OF AN OFFER TO BUY

Under no circumstances is this presentation intended to be, nor should it be construed as, an offer to sell or a solicitation of an offer to buy any security. The funds managed by Trian are in the business of trading -- buying and selling -- securities. It is possible that there will be developments in the future that cause one or more of such funds from time to time to either purchase or sell shares of the Company in open market transactions or otherwise or trade in options, puts, calls, contracts for difference or other derivative instruments relating to such shares. Consequently, Trian's beneficial ownership of the Company's shares may vary over time depending on various factors, with or without regard to Trian's views of the Company's business, prospects or valuation (including the market price of the Company's common stock), including without limitation, other investment opportunities available to Trian, concentration of positions in the portfolios managed by Trian, conditions in the securities markets and general economic and industry conditions. Trian also reserves the right to take any actions with respect to any investments in the Company as it may deem appropriate, including, but not limited to, communicating with the management of the Company, the Board of Directors of the Company, other investors and shareholders, members, stakeholders, industry participants, and/or interested or relevant parties about the Company or seeking representation on the Board of Directors of the Company, and to change its intentions with respect to any investments made in the Company at any time.

CONCERNING INTELLECTUAL PROPERTY

All registered or unregistered service marks, trademarks and trade names referred to in this presentation are the property of their respective owners and Trian's use hereof does not imply an affiliation with, or endorsement by, the owners of these service marks, trademarks and trade names.

Ferguson Overview

FERGUSON®

Share Price⁽¹⁾: £66 (\$85) Market Cap: \$19.4bn EV: \$20.5bn

Valuation Metrics⁽²⁾
CY 2020 EBITDA: \$1.98bn

EV/2020 EBITDA: 10.4x

CY 2020 EPS: \$5.29 Price / 2020 EPS: 16.1x

Net Debt / LTM EBITDA: 0.7x

- ➤ Trian owns approximately 13.9mm shares of Ferguson plc (valued at £920mm / \$1.2bn; ~6.1% of shares outstanding)⁽¹⁾
- Leading North American specialty distributor of plumbing & HVAC ("blended branches") and Waterworks / Fire & Fabrication
 - #1 market share in North American blended branches (plumbing & HVAC) with a mid-to-high teens market share...no clear national rival
 - #1 market share in North American Waterworks / Fire & Fabrication with low 20% market share... Core & Main is only large national competitor
- Ferguson is predominantly a North American business (currently ~95% of EBITDA from North America)
 - 1,708 branches, 11 DC's, and ~\$20bn revenue in North America
- ➤ On September 3, Ferguson announced that it intends to demerge its UK business⁽³⁾; Kevin Murphy (US CEO) will become Group CEO on November 19; Board will consider most appropriate listing structure for Ferguson going forward

Source: Company filings, FactSet.

Note: Throughout this presentation: "EV" is defined as enterprise value; "EBITDA" is defined as earnings before interest, taxes, depreciation and amortization; "P/E" is defined as price to earnings ratio; "North America" is defined as US and Canada; "HVAC" is defined as heating, ventilation and air conditioning; "ROIC" is defined as return on invested capital; "DC" is defined as distribution center; "CY" is defined as calendar year; "bps" is defined as basis points; "RMI" is defined as "repair, maintenance, and improvement"; and "MRO" is defined as maintenance, repair, and operations.

- (1) As of November 5, 2019.
- (2) Based on Wall Street research consensus estimates for calendar year 2019 as of November 5, 2019.
- (3) Subject to shareholder approval.

Trian's Investment Thesis

1. Attractive North American Business

- Commercial and residential trade customers value convenience and availability over price...labor costs more than product to end user
- Branch-driven business: ~80% of sales originated or distributed from a Ferguson branch or showroom (Amazon-resilient business)
- ~75% of blended branch business is repair, maintenance, and improvement oriented (less cyclical)

2. Scale = Virtuous Cycle

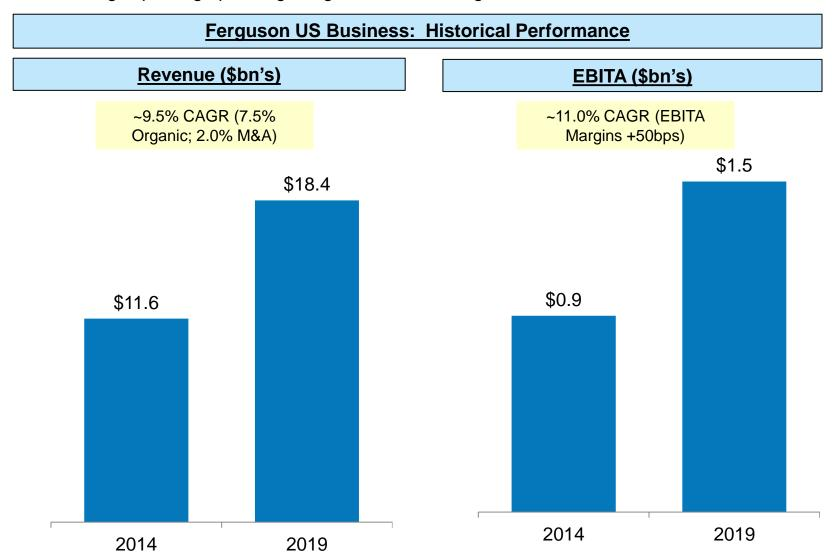
- Ferguson is #1 player in highly fragmented North American market
 - We expect Ferguson to be the prudent consolidator (completed 15 acquisitions last year)
- Scale advantages driven by vendor rebates; private label; DC network; product availability; local market route density
 - Provides ability to reinvest in growth initiatives such as e-commerce (25% of business)
- Ferguson has grown US organic revenue at a ~7.5% CAGR since 2014 outgrowing the market 300-400 bps organically⁽¹⁾ while increasing margins and return on capital
- We believe Ferguson can significantly enhance market share over time

3. We Believe Ferguson is Mispriced as a UK-Listed Equity as 100% of its EBITDA Will Be from North America Following the UK Business De-Merger⁽²⁾

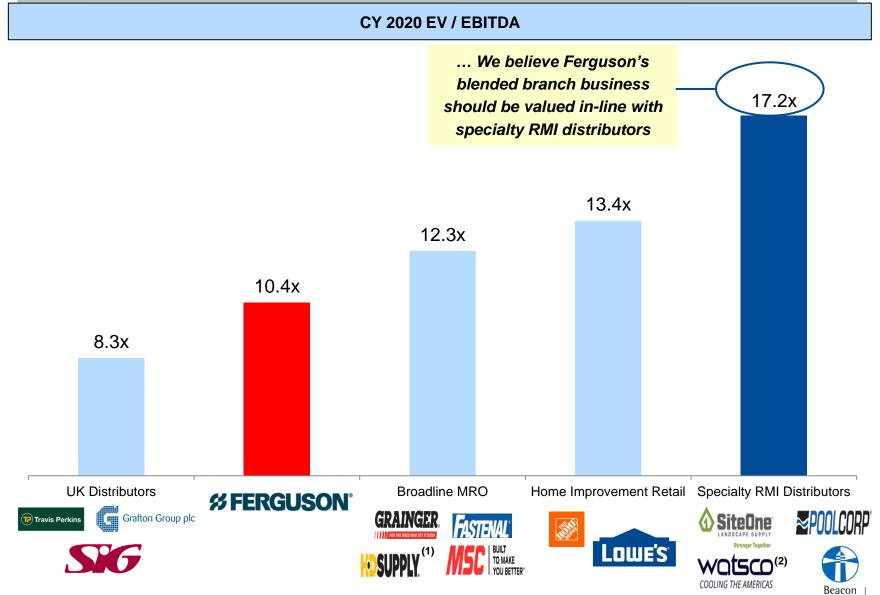
Leading specialty distributors in the US trade at 17.2x EBITDA versus Ferguson at 10.4x EBITDA

We Believe Ferguson Is an Exceptional Business...

 Ferguson's US business has organically outgrown the market by an average of 300-400bps while delivering improving operating margins and increasing ROIC to ~23%



... That is Misunderstood and Significantly Undervalued



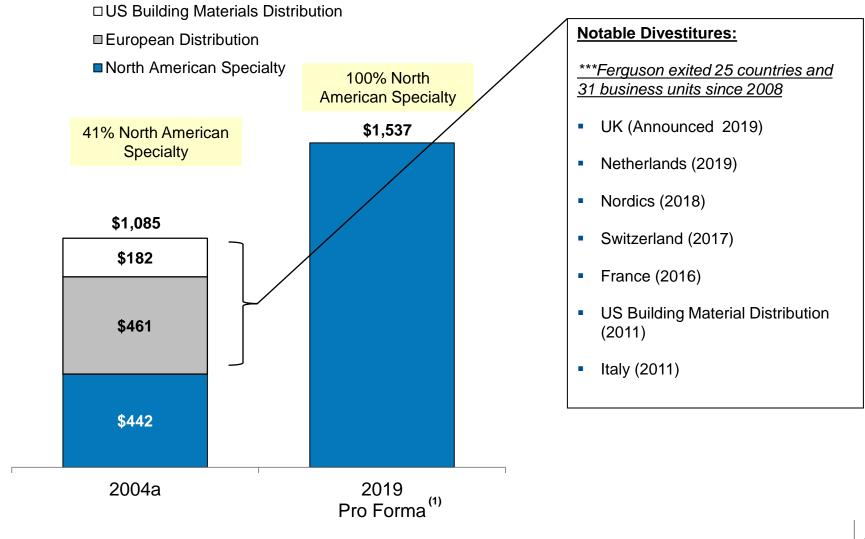
Source: FactSet, company filings. Figures represent averages. Valuation metrics calculated off of Wall Street research 2019 calendar year estimates.

¹⁾ Deducts Construction & Industrial segment at 8x EBITDA and a pro-rata share of net debt.

⁽²⁾ Minority interest capitalized at 26x net income (Watsco's current P/E multiple) and added to enterprise value.

Why is Ferguson Mispriced? We Believe Equity Markets Under-Appreciate the Magnitude of Ferguson's Evolution

Ferguson EBITA Contribution by Segment



Why is Ferguson Mispriced? Ferguson's North American Business is Structurally More Attractive than its UK Business but It Trades in the UK

North America Market (95% FY 19 EBITDA)

United Kingdom Market (5% of FY 19 EBITDA)

Ferguson Brand⁽¹⁾





Better market structure

Ferguson	Market Share	

Clear #1...Highly fragmented

4 Players b/w \$2bn - \$3bn revenue...consolidated

Distribution Hourglass

Attractive...Fragmented supplier and customer base

+37%

Less attractive...Large boiler market and more concentrated customer base

Better economics

Better Results

¦ Revenue / Branch	\$11.5mm	\$4.1mm
1		
Gross Margins ⁽²⁾	30%	22%

Cumulative Organic

Growth (5 Years)(3)

EBITA Growth (5 Years)⁽³⁾ +68%

+4%

-59%

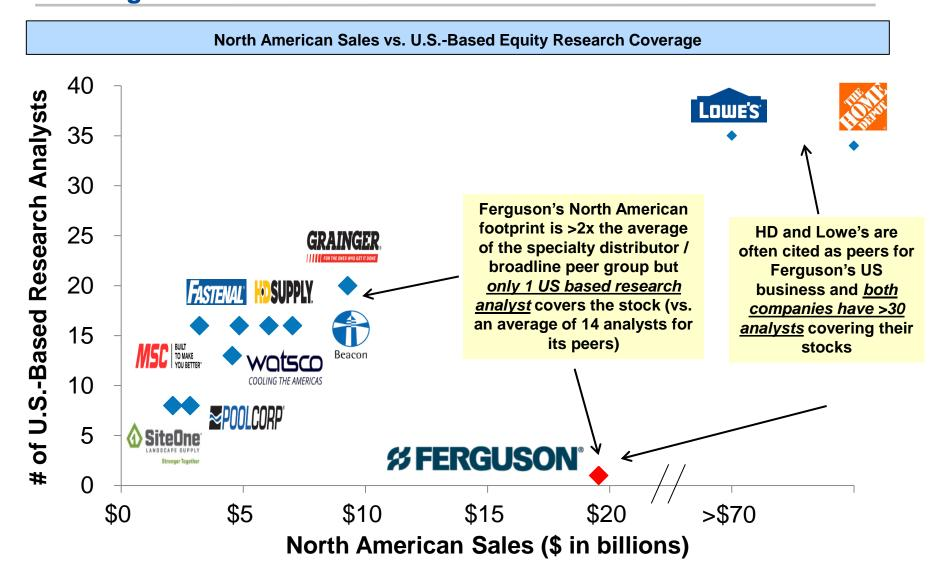
Source: Company filings, investor presentations.

⁽¹⁾ Ferguson US is ~95% of North America EBITDA (Canada is the other 5%). Ferguson is the go-to-market brand in the US and Wolseley is the go-to-market brand in Canada.

Assumes Canada earns same gross margin as US business.

⁽³⁾ Represents US market only as Canada was formerly part of a segment that included Ferguson's divested Wasco division. UK organic sales growth presented on a "like-for-like" basis to remove the impact of closed branches and the exit of low margin business.

Why is Ferguson Mispriced? It Has Minimal US Research Coverage



Source: FactSet, SEC filings, company reports.

Note: Trian believes the most relevant peers for Ferguson are specialty building products distributors (Watsco, Pool Corp, SiteOne Landscape Supply, Beacon Roofing Supply) but we include broadline industrial distributors (Fastenal, WW Grainger, HD Supply, MSC Industrial) and home improvement retailers (Home Depot and Lowe's) as two additional peer groups that are frequently used as comparables for Ferguson.

Why is Ferguson Mispriced? It is Under-Owned by U.S. Institutions

Top Shareholder Ownership U.S. Industrial Distributor Market⁽¹⁾

	Shareholder	Total US Distributor AUM (\$ mil)	Top 25 Ferguson Holder
1	The Vanguard Group, Inc.	\$7,059	✓
2	BlackRock, Inc.	\$4,939	✓
3	State Street Corp.	\$2,275	✓
4	Fidelity Investments	\$1,792	\checkmark
5	The Bank of New York Mellon Corp.	\$1,706	✓
6	JPMorgan Chase & Co.	\$1,116	\checkmark
7	T Rowe Price Group, Inc.	\$1,102	X
8	Northern Trust Corp.	\$939	X
9	Neuberger Berman Group, LLC	\$887	X
10	TIAA-CREF	\$844	Х
11	Invesco, Ltd.	\$829	\checkmark
12	Geode Capital Management, LLC	\$823	X
13	Bank of America Corp.	\$780	X
14	14 Ameriprise Financial, Inc. \$768 ✓		✓
15			X
16	Norges Bank	\$669	\checkmark
17	ClearBridge LLC	\$653	X
18	Dimensional Fund Advisors LP	\$586	X
19	19 Kayne Anderson Rudnick Investment \$552		X
20	The Charles Schwab Corp.	\$534	Х
21	21 The Goldman Sachs Group, Inc. \$533		X
22	Government Pension Investment Fund	\$510	\checkmark
23	The Capital Group Companies, Inc.	\$461	X
24	OppenheimerFunds, Inc.	\$444	✓
25	Baillie Gifford & Co.	\$444	X

Top Shareholder Ownership U.S. Home Improvement Retail Market⁽²⁾

0.5. Home improvement ivetali market			
	<u>Shareholder</u>	Total US HI Retailer AUM (\$ mil)	Top 25 Ferguson Holder
1	The Vanguard Group, Inc.	\$26,767	✓
2	The Capital Group Companies, Inc.	\$21,910	X
3	BlackRock, Inc.	\$21,771	✓
4	State Street Corp.	\$16,172	✓
5	Fidelity Investments	\$7,264	✓
6	Wellington Management	\$6,272	X
7	Northern Trust Corp.	\$5,274	Х
8	UBS AG	\$5,107	X
9	Bank of America Corp.	\$4,913	X
10	Geode Capital Management, LLC	\$4,809	X
11	JPMorgan Chase & Co.	\$4,562	✓
12	Wells Fargo & Co.	\$4,013	Х
13	Norges Bank	\$3,666	✓
14	The Bank of New York Mellon Corp.	\$3,197	✓
15	Government Pension Investment Fund	\$3,009	✓
16	TIAA-CREF	\$2,730	X
17	AllianceBernstein, LP	\$2,490	X
18	Morgan Stanley	\$2,360	X
19	ClearBridge LLC	\$2,255	X
20	The Charles Schwab Corp.	\$2,105	X
21	Legal & General Group PLC	\$2,019	✓
22	Deutsche Bank AG	\$1,998	Х
23	Ameriprise Financial, Inc.	\$1,763	✓
24	The Goldman Sachs Group, Inc.	\$1,715	X
25	Invesco, Ltd.	\$1,709	✓

Non-Top 25 Ferguson Owners

\$ Invested in Sector

\$9,420

Non-Top 25 Ferguson Owners

\$ Invested in Sector

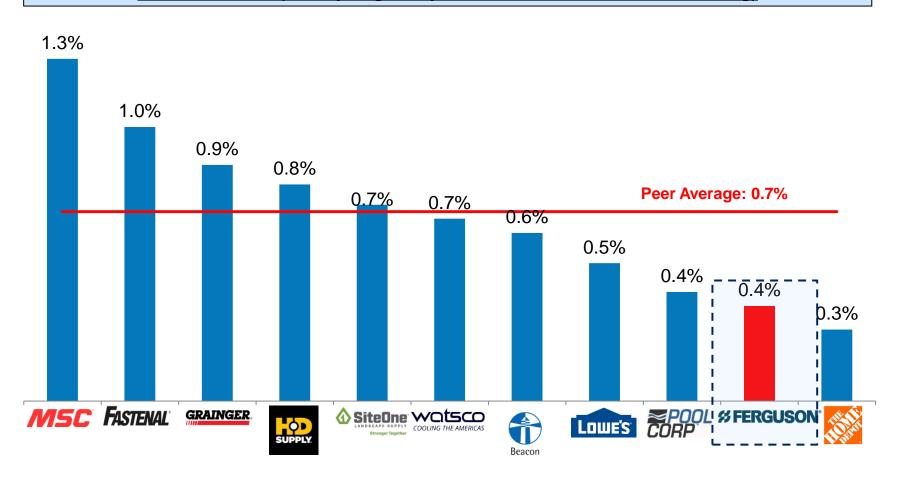
\$67,950

Source: Bloomberg. Note that Bloomberg only captures approximately 60% of outstanding shares as shareholder disclosure requirements are less comprehensive in the UK than they are in the US

Why is Ferguson Mispriced? We Believe Its UK Listing Impacts Trading Volumes

 Investors in Ferguson's U.S.-listed peers benefit from higher trading volumes and increased liquidity as compared with Ferguson's shareholders

Share Turnover (90-Day Avg. Daily Volume / Total Shares Outstanding)



Why is Ferguson Mispriced? We Believe It is Compared to the Wrong Peers

UK-Based Analyst	UK / European Building Materials	US Broadline Distribution ⁽¹⁾	US Home Improvement Retail ⁽²⁾	US Specialty Distribution ⁽³⁾
Goldman Sachs	*	\checkmark	\checkmark	*
UBS	×	✓	✓	*
cîti	×	✓	✓	×
CREDIT SUISSE	×	✓	✓	×
Deutsche Bank	✓	✓	✓	×
Jefferies	✓	✓	✓	×
Bank of America *** Merrill Lynch	×	✓	✓	×
BARCLAYS	✓	✓	✓	×
RBC Royal Bank	✓	*	*	*

Source: Wall Street research.

⁽¹⁾ Fastenal, WW Grainger, HD Supply, MSC Industrial.

⁽²⁾ Home Depot, Lowe's.

⁽³⁾ Pool Corp., Watsco, SiteOne Landscape Supply, Beacon Roofing Supply.

We Believe Ferguson is a Far Superior Business to Broadline Industrial Distributors

Broadline Industrial MRO Distributors # FERGUSON Branch-Oriented Catalogue / Internet Driven **Businesses Trade / Contractor** Direct sale to end customer **Oriented Sale Limited Competitive Multiple competitors** sell broadline Universe Customer less time **Job-Site Delivery & Next** sensitive **Day Availability Critical Residential & Commercial** Industrial **RMI Oriented Business** Production driven(3) **Gross Margin Trends**⁽⁴⁾

Source: Company filings.

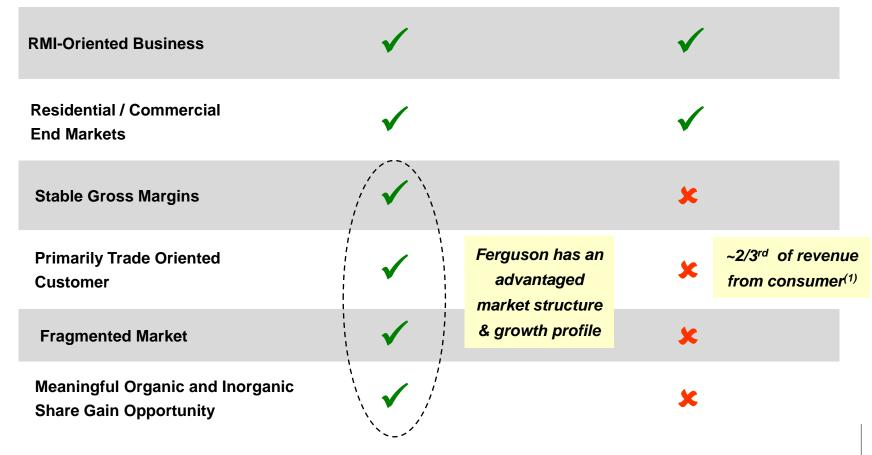
- (1) Fastenal is a branch-based distributor but sells broadline MRO products to end-users.
- (2) Represents HD Supply's facilities maintenance business which constitutes the majority of HD Supply's enterprise value.
- (3) HD Supply is driven by MRO spend into multi-family and other living spaces.
- (4) See page 19 for supporting data.

We Believe Ferguson Has a More Attractive Market Structure and Growth Profile than Home Depot and Lowe's



#FERGUSON





Ferguson Compares Favorably to Leading Specialty Distributors

RMI-Oriented Specialty Distributors





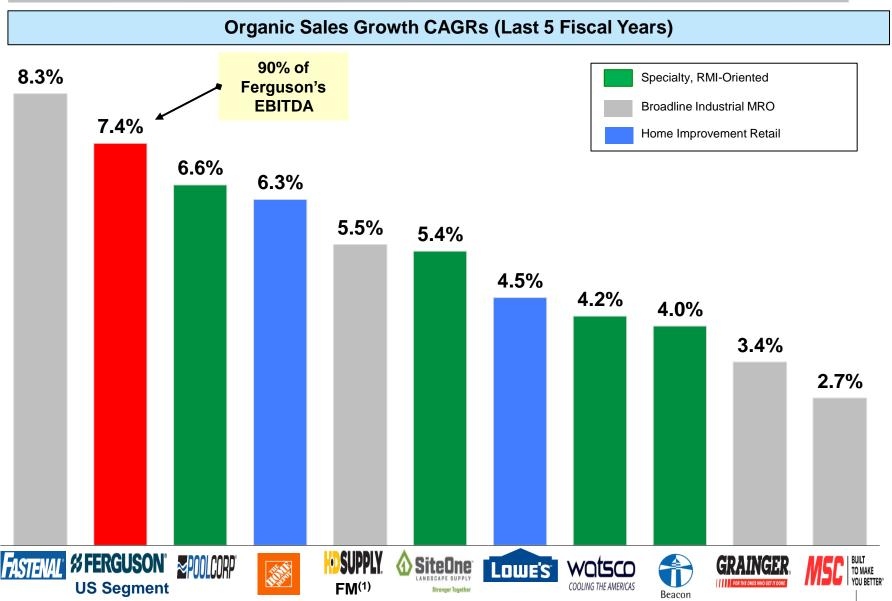




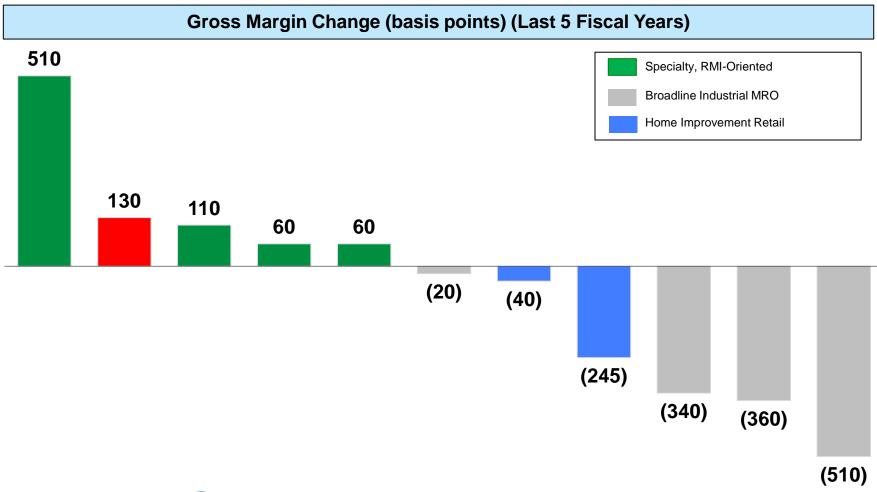


Branch-Oriented Businesses	✓	✓
Trade / Contractor Oriented Sale	\checkmark	√
Limited Competitive Universe	✓	✓
Job-Site Delivery & Next Day Availability Critical	√	✓
Residential & Commercial RMI Oriented Business	✓	✓
Meaningful Organic and Inorganic Share Gain Opportunity	\checkmark	\checkmark
Gross Margin Trends ⁽¹⁾		

Ferguson Has Delivered Differentiated Organic Growth...



...Strong Gross Margin Performance...



















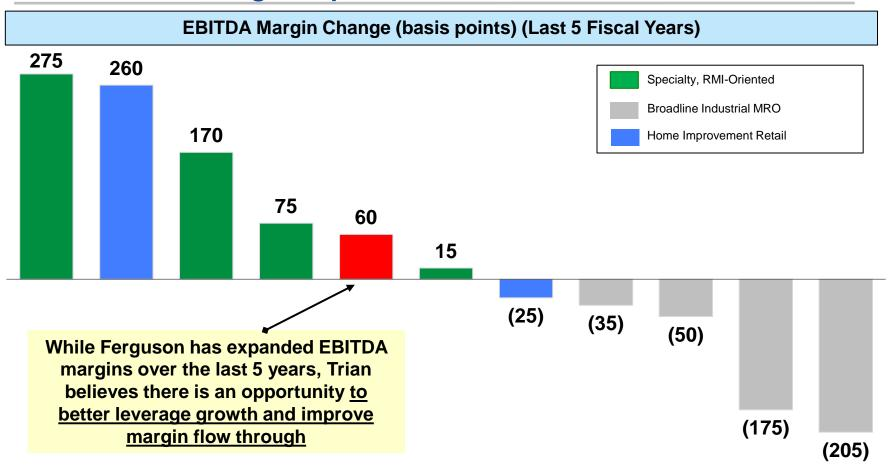




Source: Company filings.

- Uses Ferguson's consolidated gross margin as a proxy for US segment.
- HD Supply consolidated gross margin, which includes the non-comparable Construction & Industrial business. HD Supply does not provide Facility Management gross margins.

...and EBITDA Margin Expansion



























Ferguson's Management and Board Have Begun to Address The Problem

Ferguson's September 3, 2019 Announcement

- 1) Ferguson intends to demerge its UK operations⁽¹⁾
- 2) Kevin Murphy, Ferguson's US CEO, will become Group CEO on November 19, 2019
- 3) Board considering most appropriate listing structure for Ferguson going forward

We believe Ferguson can be one of the leading US RMI-oriented specialty distributors publicly traded in the United States

There are Precedents for UK-Listed Companies Re-Listing on a US Stock Exchange

 Shareholders of UK-listed companies have previously approved transactions involving a United States relisting (by significant margins):



- In September 2007, Invesco plc announced a proposal to move its primary listing from the LSE to the NYSE (and apply for a secondary listing on the LSE). Invesco's stock increased by >5% on the date of the announcement
- The relisting was partly motivated by the loss of Invesco's foreign private issuer status in the US, but Invesco's CEO also noted that "Invesco's size, scale and global focus results in few natural peers on the London Stock Exchange. A US listing will improve visibility and direct comparability with a more appropriate peer group of large, global investment management companies."1
- On November 14, 2007, the transaction was approved by <u>97%</u> of votes cast
- In July 2008, Signet Group plc (subsequently renamed Signet Jewelers) announced a proposal to move its primary listing from the LSE to the NYSE (and apply for a secondary listing on the LSE):



"The Proposal will align the place of listing with the majority of the Group's business activities. Currently over 70% of the Group's sales, operating profit and net assets are in the US. The Board considers there to be a potentially larger pool of investors in the US than in the UK who are more familiar with the Group's business model....In addition, the Board expects that the new parent company would benefit from its primary listing being amongst a more appropriate public company peer group."

-- Signet Group Press Release (July 10, 2008)

- On August 19, 2008, the transaction was approved by 94% of votes cast
- On September 2018, Barrick Gold Corporation and Randgold Resources plc announced a share-for-share merger (with no premiums) in order to create an "industry leading gold company". The merger was well received by shareholders:



Share Price Appreciation on Date of Merger Announcement

Barrick Gold	Randgold Resources	
5.4%	6.0%	

- While Randgold formerly traded on the LSE, shares of the combined company were expected to trade exclusively on the TSX and the NYSE
- On November 7, 2018, Randgold shareholders approved the transaction by 95% of votes cast

We Believe a US-Listed Ferguson Would Be an Attractive Stock to Shareholders of Its US-Listed Peers

Market Capitalization (\$ in billions)





\$19 billion





Over 20x Ferguson's market capitalization is held at peers trading in the US at far more expensive valuations than where Ferguson currently trades.

We believe Ferguson is an attractive complementary holding once investors understand the Company

Source: FactSet.

Note: Circles are sized to scale.

