© 2005 - 2014 JATIT & LLS. All rights reserved

ISSN: 1992-8645

www.jatit.org

LOW POWER AND AREA- EFFICIENT HALF ADDER BASED CARRY SELECT ADDER DESIGN USING COMMON **BOOLEAN LOGIC FOR PROCESSING ELEMENT**

¹R DHANABAL, ²DEEPIKA SRIVASTAVA, ³BHARATHI V

¹Assistant Professor (Senior Grade), VLSI division, SENSE, VIT University, Vellore, TN, INDIA ²Student, VLSI division, SENSE, VIT University Vellore, TN, INDIA

Assistant Professor, GGR College of Engineering, Anna University, Vellore, TN, INDIA E-mail: ¹rdhanabal@vit.ac.in, ²deepika0031@gmail.com, ³bharathiveerappan@yahoo.co.in

ABSTRACT

Carry select adder is the one among the fastest adder used in the data processing element however conventional carry select adder(CSLA) are still area-consuming due to multiple pair of Ripple carry adder structure. This proposed work is solely dedicated to develop a low power and area efficient half adder based carry select adder architecture (CSLA) using common Boolean logic (CBL). It only needs one Halfadder to perform summation operation for carry zero and common Boolean logic (CBL) for carry one respectively. Half adder has been designed using one XOR gate and one AND gate. CBL needs only one OR gate and one NOT gate. Through the multiplexer, we can select the correct output in the final stage according to the logic state of the carry-in- signal. Based on this modification 8-bit, 16-bit, 32-bit, 64-bit square root carry select adder (SQRT CSLA) architecture has been developed and compared with the regular SQRT CSLA structure and modified SQRT CSLA has been developed using binary to excess-1 converter (BEC). This proposed design on an average reduces area by 53.77%, power consumption by 93% and power-delay product (PDP) by 75.71%, but with some amount of increase in the delay as compared with regular SQRT CSLA architecture. The result analysis shows that the proposed CSLA architecture achieves better performance in term of area, power and power-delay product than the regular and modified SQRT CSLA structure.

Keywords: ASIC, CSLA, RCA, BEC, Boolean-logic, Area-efficient, Low power.

1. INTRODUCTION

Addition is the most fundamental arithmetic operation widely impacts the overall performance of processing elements. In digital adders, the speed of addition is limited by the time required to propagate a carry sequentially only after the previous bit position has been summed and a carry propagated into the next position.

The CSLA is used in many arithmetic systems to eliminate the problem of carry propagation delay by using multiple pair of RCA blocks which helps in generating the partial sum for with and without carry therefore conventional CSLA is not area efficient. The final required sum and carry are selected by the multiplexers (mux).

The existing modified SQRT CSLA has used the Binary to excess-1 converter (BEC) in place of RCA for cin=1 in the regular CSLA to achieve lower area and power consumption with slightly increase in the delay.

The basic idea of proposed architecture to generate one bit partial sum and carry for cin=0 using Half adder and common Boolean logic (CBL) to replace the BEC in order to achieve best performance in term of area and power. Common Boolean logic requires only one OR gate and one NOT gate. The required sum is selected using multiplexer according to the logic state of the input signal of the multiplexer.

E-ISSN: 1817-3195

This paper is structured as follows. Section II and section III explain the regular and modified SQRT CSLA and detail structure of BEC respectively. Section IV and Section V deal with basic concept of Half Adder based CSLA using Common Boolean Logic (CBL) and proposed architecture respectively. Comparison of adders in terms of area, power and delay, results are analyzed in the section VI. Finally, this work has been concluded in Section VII.

<u>30th June 2014. Vol. 64 No.3</u>

© 2005 - 2014 JATIT & LLS. All rights reserved

ISSN: 1992-8645

www.jatit.org



2. REGULAR SQRT CSLA STRUCTURE:

The basic structure of regular square root carry select adder comprises of multiple pair of uniform block of ripple carry adders with multiplexer, the main drawback is that it has the large area and delay. The regular 16-bit carry select adder is shown in Fig.1. It is divided into many stages of non-uniform blocks of ripple carry adder (RCA) to generate the partial sum for cin=0 and cin=1. The carry out is calculated from the last stage. The selection of required sum done by using multiplexer. The advantage of regular SQRT CSLA with non-uniform RCA block is that it requires less area and increases the speed of operation. In fig.1 the 16-bit SQRT CSLA divided into five groups with different bit size RCA. Internal structure of the group 3 of regular 16-bit CSLA is shown fig.2. By manually counting the number of gates used for group 3 is 87 (full adder, half adder, and multiplexer).[1] One input to the multiplexer goes from the RCA with cin=0 and other input from the RCA with cin=1. In every stage the size of the multiplexer will also vary due to the change in the no. of inputs and outputs.

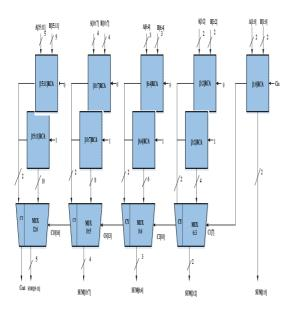


Fig.1 Regular 16-Bit SQRT CSLA

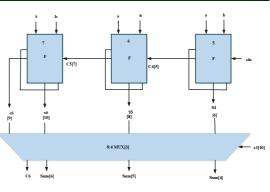


Fig.2Group 3 For Regular SQRT CSLA

3. MODIFIED SQRT CSLA USING BEC:

Instead of using a pair of RCA block, Modified SQRT CSLA architecture has developed using a single ripple carry adder with Binary to Excess-1 converter, which replace the RCA block for cin=1, in order to reduce the area and power consumption as compare to the regular CSLA. To replace n- bit RCA block, it requires n+1-bit BEC architecture [1]. 4- bit optimized Boolean logic has been obtained from the functional table of Binary to Excess-1 converter shown in Table1.The Boolean logic for 4-bit BEC has developed using ~NOT, &AND and ^XOR gates. It is very easy to develop higher bit size BEC architecture also because it is following same basic building block of AND and XOR gates for higher bits.

Table.1 Functional Table Of The 4-Bit Bec

BINARY [3:0]	EXCESS-1[3:0]	
0000	0001	
0001	0010	
0010	0011	
1110	1111	
1111	0000	

X0=~B0 X1=B0^B1 X2=B2^ (B0&B1) X3=B3^ (B0&B1&B2)

<u>30th June 2014. Vol. 64 No.3</u> © 2005 - 2014 JATIT & LLS. All rights reserved

ISSN: 1992-8645

www.jatit.org

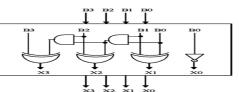


Fig.3 4-bit BEC

The modified CSLA using BEC is again divided into many groups with non-uniform RCA block size. The 16-bit modified CSLA structure divided in to five different groups with different bit size RCA and BEC shown in Fig.4.

Group 2 and group 3 has 2- bit and 3-bit RCA block requires 3-bit BEC and 4-bit BEC structure respectively and so on. Therefore it needs different size of multiplexer to select the required output according to the logic state of the input signal. One input of the multiplexer coming from RCA block for cin =0 and other input from the BEC. The internal structure of group 3 of modified CSLA is shown fig.5. By manually counting the number of gates used in group 3 is 61[1]. Comparing this architecture with regular CSLA it is clear that the BEC structure reduces the area and power. But disadvantage of BEC architecture is, it is slower than regular CSLA.

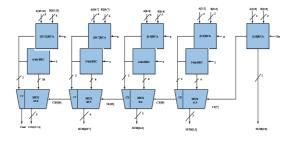


Fig.4 Modified 16-b SQRT CSLA

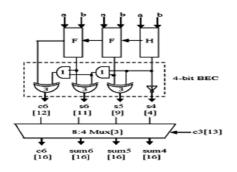


Fig.5 Modified 16-b SQRT CSLA

4. HALF ADDER BASED CSLA USING COMMON BOOLEAN LOGIC:

In proposed wok, an area- efficient and low power half adder based CSLA using common Boolean logic is designed in order to enhance the overall system performance in terms of area and power as compare to other existing architectures. Half adder is used to generate the partial sum for cin=0 and common Boolean logic (CBL) is used for computing partial sum for cin=1.this architecture is used to remove the replicated adder cells in the conventional CSLA, save number of gate counts and achieve a low power. Through analyzing the truth table of a single-bit full adder we propose that for generating output summation and carry signal for cin=0, need only one XOR gate and one AND gate respectively, the output summation signal for cin=1 is the inverse of itself as cin=0 shown in truth table.2.

Proposed design that is Half-adder based CSLA structure using common Boolean logic for singlebit shown in Fig.6. Common Boolean logic needs only one OR gate and one NOT gate to generate the carry signal and summation signal pair [2]. The required output is selected using multiplexer according to the logic state of carry-in-signal. The advantage of this proposed architecture is that area and power consumption is reduced drastically compared with regular and modified CSLA using BEC which leads to power-delay product (PDP) optimization.

TABLE.2 TRUTH TABLE OF 1-BIT FULL ADDER AND COMMON BOOLEAN LOGIC

Cin	Α	B	SUM	CARRY
0	0	0	0	0
0	0	1	1	0
0	1	0	1	0
0	1	1	0	1
1	0	0	1	0
1	0	1	0	1
1	1	0	0	1
1	1	1	1	1

4. H



www.jatit.org

<u>30th June 2014. Vol. 64 No.3</u>

© 2005 - 2014 JATIT & LLS. All rights reserved

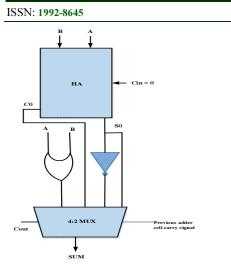


FIG.6 Half Adder With Common Boolean Logic

5. PROPOSED CSLA ARCHITECRURE USING HALF ADDER AND CBL:

Proposed method replaces the multiple pair of RCA from regular CSLA, needs only one half adder and Common Boolean Logic (CBL) which optimizing the CSLA in term of area and power. Half adder needs only one XOR and one AND gate to generate the summation and carry signal respectively and Common Boolean Logic requires only one NOT gate and one OR gate to generate the pair of output signal for cin=1. Through the multiplexer, we select the required output result according to the logic state of carry-in-signal. It is shown in Fig.7

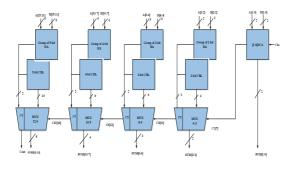


Fig.7 The Proposed16-Bit Half Adder Based SQRT CSLA Using CBL

Internal structure of proposed CSLA is shown in fig.8. By manually counting the number of gates used for Group 3 is 20 (half adder, multiplexer, not, or gate). One input to the multiplexer comes from the half adder block and other input from the common Boolean logic. Through 2:1 multiplexer the carry signal is propagate to the next adder cell. This architecture has used 4:2 multiplexer to select the correct output is the combination of 2:1 multiplexer.

E-ISSN: 1817-3195

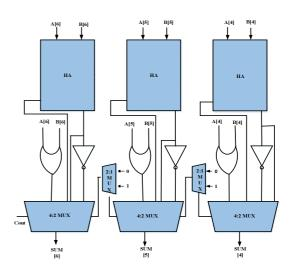


Fig.8 Group 3 Of Half Adder Based CSLA Using CBL

6. ASIC IMPLEMENTATION RESULT:

Proposed design CSLA along with Regular and Modified CSLA using BEC have been developed for 8-bit, 16-bit, 32-bit, and 64-bit using Verilog-HDL. Functional simulation is carried out using modelsim ALTERA edition 6.5b and synthesized in Cadence RTL compiler using GPDK 45nm technology. The 16-bit CSLA is developed by cascading two 8-bit CSLA and in similar manner we have cascaded the 16-bit CSLA and 32-bit CSLA to develop the 32-bit and 64-bit CSLA respectively.

The result depicted in Table.3. The synthesized results of adders has been compared for the parameters of area, power and delay and observed from Fig.9, Fig.10and Fig.11 that the proposed architecture has very less area and has very less power consumption and moreover power delay product is very less so we can directly say that it has better result in terms of area, power and power delay-product, these three parameters determine the performance of any digital system but the main

<u>30th June 2014. Vol. 64 No.3</u> © 2005 - 2014 JATIT & LLS. All rights reserved[.]



ISSN: 1992-8645 www.jatit.org E-ISSN: 1817-3195 disadvantage is that the delay is high as compare to AREA (um) existing architectures. 3000 Table 3: Area Power Delay Comparison 2500 Regular(dual Word Delay Adder Are Power RCA) 2000 size (uw) (ns) a (um) 1500 Modified(wit 317 139.09 0.853 8-bit Regular 1000 h BEC) SQRT (dual RCA) 500 **CSLA** 0.9218 230 118.89 Modified 0 (with BEC) 146 4.510 1.060 4.78 Proposed Fig.9 Comparison Of Adders For Area (with HA and CBL) 649 197.77 1.050 16-bit Regular POWER (uw) SQRT (dual RCA) 700 CSLA 600 475 175.01 1.430 Modified Regular 500 (with BEC) 400 Modifie 1.929 306 9.689 Proposed 300 Proposed((with HA and 200 CBL) 100 1.835 1346 399.34 32-bit Regular 0 SORT (dual RCA) 3 57 9 11 13 1 **CSLA** 1043 331.68 2.266 751.58 Modified Fig.10 Comparison Of Adders For Power (with BEC) 626 3.945 20.222 Proposed (with HA and 1400 CBL) 2739 586.89 2.269 64-bit Regular 1200 Regular SQRT (dual RCA) 1000 **CSLA** Modified 2165 379.61 2.555 800 Modified Pronosed (with BEC) 600 400 1266 40.535 7.977 Proposed (with HA and 200 CBL) 0

Fig.11 Comparison Of Adders For Power-Delay Product

5 7 9 11 13

7. CONCLUSION:

1 3

<u>30th June 2014. Vol. 64 No.3</u>

© 2005 - 2014 JATIT & LLS. All rights reserved

ISSN: 1992-8645	www.jatit.org	E-ISSN: 1817-3195

simple design А is proposed for implementing the CSLA with the help of half adder and common Boolean logic. It offers the great advantage in the reduction of area, total power and also reduces the power delay product (PDP). From the above data we obtained that the proposed CSLA design on an average reduces area by 53.5%, power by 93% and power-delay product by 75.71%, which is a great achievement of proposed architecture over the existing architectures of CSLA. Therefore this design is suitable for battery operated processing elements.

VIII. FUTURE DEVELOPMENT:

The improvement in design will be applied in designing ALU and Floating point unit, VLSI architecture for lifting based discrete wavelet transform, High Speed Single Precision Floating Point Unit [7][8][9]. The same will be targeted for specific real time low power and high speed applications.

REFRENCES:

- [1] B.Ramkumar, and Harish M Kittur,(2012) 'Low Power Area Efficient Carry Select Adder',IEEE Transaction on Very Large Scale Integration(VLSI) System, PP.1-5.
- [2] S.Manju, V.Sornagopal,(2013) 'An Efficient SQRT Architecture of Carry Select Adder by Common Boolean Logic'2013 IEEE
- [3] B. Ramkumar, H.M. Kittur, and P. M. Kannan, "ASIC implementation of modified faster carry save adder," *Eur. J. Sci. Res.*, vol. 42, no. 1, pp.53–58, 2010.
- [4] Y.He, C. H. Chang, and J. Gu, "An area efficient 64- bit square root carry select adder for low power application, IEEE 2005
- [5] J.M. rabaey, Digital Integrated Circuits A Design Perspective: Prentice-Hall, 2001
- [6] O. J. Bedrij, "Carry-select adder," *IRE Trans. Electron. Comput.*, pp.340–344, 1962
- [7] Ushasree G, Dhanabal r, Sarat kumar sahoo, "Implementation of a High Speed Single Precision Floating Point Unit using Verilog", International Journal of Computer Applications (0975 – 8887) National conference on VSLI and Embedded systems 2013 "

- [8] Dhanabal R, Bharathi V,Athmakuri Vivek, " Design and Implementation of Low Power Floating Point Arithmetic Unit", *International Journal of Applied Engineering Research, ISSN* 0973-4562 Volume 9, Number 3 (2014) pp. 339-346.
- [9] Ushasree G,Dhanabal r, Sarat kumar sahoo, "VLSI Implementation of a High Speed Single Precision Floating Point Unit Using Verilog", Proceedings of 2013 IEEE Conference on Information and Communication Technologies (ICT 2013), pg803-808.