<u>31<sup>st</sup> October 2014. Vol. 68 No.3</u>

 $\ensuremath{\textcircled{O}}$  2005 - 2014 JATIT & LLS. All rights reserved  $^{\cdot}$ 

ISSN: 1992-8645

www.jatit.org

### SLEEP & WAKEUP TECHNIQUE BASED CLUSTERING PROTOCOL-PERFORMANCE EVALUATION IN WIRELESS SENSOR NETWORK

#### <sup>1</sup>Dr.M.SENTHIL, <sup>1</sup>Dr.P.SIVAKUMAR, <sup>2</sup>T.C.INDHUMATHI

<sup>1</sup> Professor, Department of Electronics and Communication Engineering, SKP Engineering College, Tiruvannamalai.

<sup>2</sup> PG-Scholar., Department of Embedded system Technologies, SKP Engineering College, Tiruvannamalai. E-mail: <sup>1</sup>sivakumar.poruran@gmail.com, <sup>2</sup>tc.indhumathi91@gmail.com

#### ABSTRACT

In order to achieve data information, the Sensor Node's should form into small groups as clusters in wireless sensor network. In Multi-hop sensor network, the Base-Station (sink) is might not be considered. That is why, the hot-spot problem may occur in this network. In this paper, we analyze the sleep & wakeup approach, in order to avoid the hot spot (WLAN) problem, which aims to increase the network lifetime using energy conservation as well as increasing packet delivery ratio (PDR). In this technique, C-H (cluster-head) has been selected based on energy level & Base-Station distance. Using this technique, we can improve the energy conservation & PDR up to 63%, when compare to that of FCA (fuzzy clustering algorithm) according to their parameters of FND (First Node Dead) and HNA (Half of the Node Alive) parameter for each algorithm. Our simulation results shows that the sleep & wakeup approach is better and energy efficient clustering protocol based on their parameters.

Keywords: WSN; clustering; FCA; Sleep & Wakeup Technique.

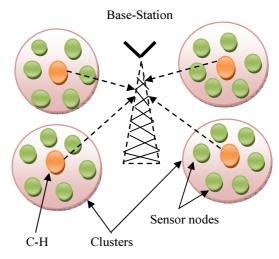
#### 1. INTRODUCTION

Wireless Sensor Network [1] performs "wireless communication" based on battery powered sensor nodes. The sensor nodes can sense the data information and send it to their base-station. After replacing (or) recharging the battery power level of each sensor nodes are not possible, when the battery power is low. The homogeneous and heterogeneous sensor nodes have chosen based on amount of energy level having same energy level; it is homogeneous, If not heterogeneous sensor node. WSN have used in many applications ex: Military applications for battlefield surveillance, Habitat monitoring, Disaster relief, Target tracking etc...

In WSN, each sensor nodes can aggregate all the clustering information known as data aggregation, which gives accurate results. Then they are partition in to small groups like clusters [2], [4]. Each cluster has a head known as C-H. Finally the packet transmission will taken place in between C-H as well as Base-Station. In this, each sensor node have a Digital Signature ID to send the data information to Base-Station in order to avoid the DoS attack, which means the sensor (source) node can send the data information with digital signature ID to Base-station. This can sense the information with digital

signature ID, and then it can receive the data information. Figure 1 shows the WSN architecture.

E-ISSN: 1817-3195



#### Figure 1: Wsn Architecture

In this paper, we compare and analyze the FCA and Sleep & Wakeup clustering protocols according to their parameters of FND and HNA. Here Sleep & Wakeup protocol is energy efficient and stable one compared to that of a FCA.

<u>31<sup>st</sup> October 2014. Vol. 68 No.3</u> © 2005 - 2014 JATIT & LLS. All rights reserved<sup>.</sup>



www.jatit.org

E-ISSN: 1817-3195

Vaibhav Godbole [9] proposed this has protocol has used threshold value for selecting temporary C-H between 0's and 1's in competitive manner. From these temporary C-H's, Base-Station can select one static C-H based on their energy as well as Basestation distance. In Fuzzy Clustering Algorithm, fuzzy logic has used to avoid the uncertainties of C-H radius estimation.

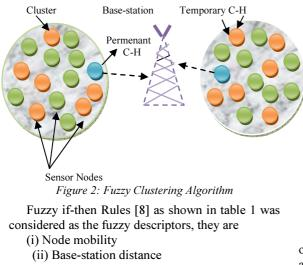
In order to improve the energy saving and get a high packet delivery ratio (PDR), we use sleep & wakeup protocol [10] like as routing protocol. In this approach, the path has created in between C-H's as well as Base-station. If the sensor nodes are in path, then it becomes awaken nodes. Rests of the nodes are sleep nodes. Here, wake up node only can send their data information to base station according to the parameters.

#### 2. RELATED WORK-CLUSTERING PROTOCOL

#### 1 Fuzzy Clustering Algorithm

ISSN: 1992-8645

Fuzzy Clustering Algorithm [6] is a distributed competitive Algorithm. The temporary clusterhead's has been selected by using threshold value. In every round, the temporary C-H have selected by randomized rotation manner (number between 0&1). From these temporary C-H, the permanent C-H has been selected by using Mamdani method [7] of fuzzy inference technique have the fuzzy if-then rules with linguistic variables, which means based on the energy consumption and base-station distance the C-H has selected. Figure 2 shows the Fuzzy Clustering Algorithm design.



<sup>(</sup>iii) Energy

(iv) The Centrality of Nodes.

TABLE 1: FUZZY IF-THEN RULES WITH LINGISTIC VARIABLES

Rule number	Fuzzy rank coefficient
1	High
2	High
3	Moderate
4	Low
5	Moderate
6	High
7	High
8	Low

The FCA uses A\* Algorithm is used to sense the path and find its destination (Base-Station) as explained below. In fuzzy clustering algorithm, the Base-Station can select new accurate C-Hs based on the energy as well as C-H radius distance, for the reason that, the Base-Station has known about all the clustering information in a network as like Centralized Clustering Algorithm [9]. Followed by the data packet has been send from C-H to Base Station. Assume if any problem occurs in C-H radius estimation, then we must use the fuzzy logic condition in order to solve the problem, since fuzzy logic, put together a real time decisions in a complete network. Algorithm. 1 shows the Fuzzy Clustering Algorithm uses A\* algorithm

Algorithm 1: The Fca Uses A\* Algorithm

.0.		
	1.	function A* (start)
	2.	set clusters
	3.	set empty set // for temporary C-H
		selection.
	4.	set $T(n) \leftarrow \mu(0,1)$
	5.	if THRESHOLD $T(n) < Number$
		be Temporary C-H ←TRUE
	6.	if THRESHOLD T(n) > Number
		be Temporary C-H←FALSE
	7.	end if
	8.	end if
	9.	apply fuzzy if- then rules = avoid
		uncertainties
	10.	$R_{competition} \& Energy \leftarrow for C-H selection$
	11.	if sensor node $\leftarrow$ high energy &< $R_{comp}$
		distance
	12	be static C-H ← TRUE
	13.	else
	14.	static C-H ← FALSE
	15	end if
		exit
	10.	exit

of sensor nodes, because the Base-Station has accumulated the C-H in a network. Do again this processes the battery level gets discharge.

<u>31<sup>st</sup> October 2014. Vol. 68 No.3</u>

© 2005 - 2014 JATIT & LLS. All rights reserved

ISSN: 1992-8645	www.jatit.org	E-ISSN: 1817-3195

(ii) Also in FCA, all the sensor nodes are in active sensor nodes. So it can spent more energy to propagate and send the data packet information to Base-Station.

#### 2 Sleep and Wakeup Approach

In sleep and wakeup approach [12], aims to increase the WSN lifetime by using reducing the energy consumption as well as increasing the Packet Delivery Ratio (PDR). Yan Wu et al., [10] proposed this approach is routing algorithm. The C-H has selected based on energy efficiency [11] and base station distance, subsequently the data packet transmission will takes place. Figure 3 shows the Sleep & Wakeup Technique design.

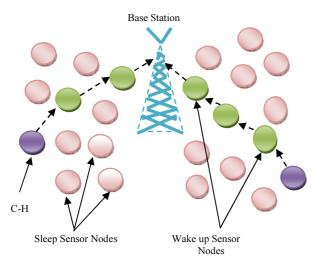


Figure 3: Sleep & Wake Up Approach

Algorithm 2, Sleep & Wakeup Approach [14] as explained below. Here the C-H has been selected as a mobile node. In mobility manner, the C-H can create a path to Base-station. Then the Base station can send the WORK\_REQUEST message to C-H. If the sensor nodes are in the path, then the C-H can send the WORK message. Consequently, that particular sensor node becomes a wake up node [13]. After that the data packet transmission will taken place to base station. If the nodes are away from the path, then the C-H can send the sleep message. Subsequently, the sleep node does not send the data packet to base station.

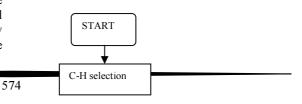
After completing the data packet transmission, the sleep nodes preserve the WORK\_REQUEST message to C-H, then the C-H can move from one place to another place, and then this process will repeated again, because of high-energy conservation. If any packet loss occurs, then the packet transmission will stop. Using this packet loss, we have to create a parameter of FND (first node dead) of HNA (half of the node alive) condition. Algorithm 2 shows the Sleep & Wakeup Technique algorithm.

Algorithm 2: The Sleep & Wakeup Technique

1.	Node state $\leftarrow$ cluster member
2.	$R_{competition}$ & Energy $\leftarrow$ for C-H selection
3.	if sensor node $\leftarrow$ high energy & < R <sub>comp</sub> distance.
4.	be static C-H $\leftarrow$ TRUE
5.	else
6.	static C-H ← FALSE
7.	end if
8.	path creation $\leftarrow$ C-H to basestation
9.	if Ready to wake up ← sensor nodes
10.	work req msg $\leftarrow$ send from C-H to
	sensor
	node
11.	be wake up node = $TRUE$
12.	sleep $msg \leftarrow$ send from C-H to rest
	of the
	nodes
13.	be sleep node = $TRUE$
14.	if completed packet transmission
15.	Mobile C-H $\leftarrow$ Repeats step 8
16.	work req $\leftarrow$ send from sleep nodes to C-
	H
17.	packet transmission $\leftarrow$ from
	С-Н
	to base station
18.	end if
19.	end if
20.	exit

Figure 4 shows the flow chart for Sleep & Wakeup Approach. The flow chart shows," how the packet will be transmitted" and it becomes dead.





<u>31<sup>st</sup> October 2014. Vol. 68 No.3</u>

 $\ensuremath{\mathbb{C}}$  2005 - 2014 JATIT & LLS. All rights reserved  $^{\cdot}$ 

ISSN: 1992-8645

www.jatit.org

E-ISSN: 1817-3195

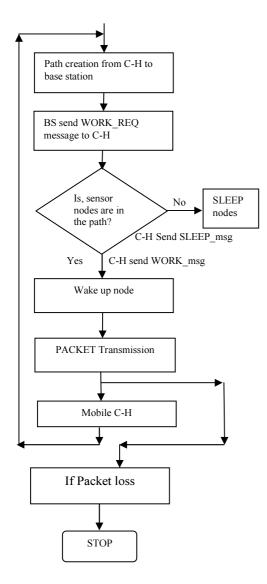


Figure 4: Flow Chart For Sleep & Wakeup Approach

## 3. SIMULATION RESULTS AND DISCUSSION

In simulation part we just compare and study the performance of the FCA with Sleep & Wake up Technique by using Network Simulator 2.32(NS2) [16] [17]. .Network simulator2 is a powerful tool and it is object oriented. The NAM area size is 200m x 200m. In this, Sleep & Wake up Technique makes a routing path to send the data packet information from source node to destination node. The table 2 represents the simulation parameters.

Simulation Parameters	Value
Network Area Size	200m x 200m
Initial energy	1J
Routing Protocol	AODV
Simulation Time	10 minutes
Traffic source	CBR
Data Packet Size	3000 Bytes
Number of Clusters	4

Table 2. Simulation Danamatan

#### Senerio 1

In this scenario 1, the FCA and SLEEP & WAKEUP Technique for FND as well as HNA parameters has been done by using simulation tool NS2. If the wake up sensor nodes alone can send the data packet information, then automatically we can save the energy and get high packet delivery ratio. Consequently, the network lifetime gets increases based on their FND and HNA parameters. Table 3 & 4 shows the value for FND of HNA parameters to prolong the network lifetime.

Figure 5 & 6 shows first node dead (FND) parameter as well as alive sensor nodes (HNA) parameter to increase the network lifetime for SLEEP & WAKEUP Technique than FCA

 Table 3: Using Fnd Parameter To Increase The Network


 Lifetime

Algorithm	FND (node dead)	Time	
FCA	17,31,36, 73, 59, 31	7.8	
SLEEP&WAKEUP Technique	8,10	10	

31<sup>st</sup> October 2014. Vol. 68 No.3

© 2005 - 2014 JATIT & LLS. All rights reserved

www.jatit.org



. **– ×** Close Hdcpy About FND fnd-enhan-indhu.tr -fnd-fca.tr 80.000 75.00 70.00 65 0000 60.0000 55.0000 50.000 45.000 40.000 35,0000 30.000 25.000 20.000 15 000 10.000 5 0000 0.0000 2.0000 4.0000 6.0000 8.0000 10.000

ISSN: 1992-8645

FIGURE 5: FIRST NODE DEAD (FND) PARAMETER FOR FCA AND SLEEP& WAKEUP TECHNIQUE

TABLE 4:	USING HNA PARAMETER TO INCREASE THE
	Network Lifetime

Algorithm	HNA (alive sensor)	Time
FCA	29, 36, 73	8.3
SLEEP&WAKEUP Technique	8, 10, 28, 79, 34	10



And Sleep & Wakeup Technique.

In simulation results, the sleep & wakeup Approach [17], have many sensor nodes in a network. From these sensor nodes, the C-H has been selected based on their energy as well as base station distance. Consequently, the path [18] has been created from C-H to Base station. If the sensor nodes are in the path, it will become a wake up node has to create a data packet transmission between C-H to BS (base station). Therefore, the energy spent get decrease and get high PDR in a simulated network algorithm.

E-ISSN: 1817-3195

Based on time, the energy and PDR value has taken by NS2. In Sleep & Wake up approach, the energy \_spent is low as well as the PDR get increase, when compare with FCA. Table 5 & 6 shows the simulation parameter of energy spent & PDR for each algorithm based on time. Figure 7 and 8 shows done the simulation results for energy Spent and PDR.

TABLE 5: SIMULATION PARAMETER ENERGY SPENT VALUE FOR EACH ALGORITHM BASED ON TIME

Algm/Time	0s	2s	4s	6s	8s	10s
FCA	0	16.75	17.35	17.91	18.48	19.07
S&W	0	0.66	11.22	11.80	12.34	12.91

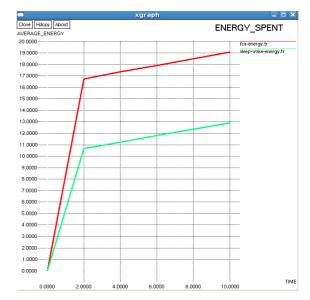


Figure 7: Simulated Results Of Energy Spent Graph For Each Algorithm Based On Time

31<sup>st</sup> October 2014. Vol. 68 No.3

				© 2	2005 - 20	14 JATIT	& LLS. A	All rights reserved.
ISSN: 1992-	8645					<u>www.j</u>	atit.org	E-ISSN: 1817-3195
Table 6:			Paramete m Basec			r Each		Computer Applications (0975 – 8887) Volume 33 – No.4, November 2011.
Algm/Time	0s	2s	4s	65	8s	10s	[3]	J.Yu and P. Chong, "A survey of clustering schemes for mobile ad hoc networks," IEEE
FCA	0	0.42 50	0.45 68	0.47 93	0.542 4	0.607 5		Communications Surveys & Tutorials, vol. 7, pp. 32-48, 2005.
S&W	0	0.72 17	0.76 16	0.86 54	0.892 5	0.938 5	[4]	E. Heidari, "Intelligent Clustering in Wireless Sensor Networks," in First International Conference on Networks and Communications,
								2009. {NETCOM '09}, 2009, pp. 12-17.
Close Hdcpy Ab DELIVERY_RATIO			xgraph		EY_DELIV	ERY_RATIC		A.K Jamal N and others," Routing Techniques in Wireless Sensor Network- A Survey" IEEE Wireless Communication 2004.
300.0000 350.0000 300.0000 750.0000							[6]	Vaibhav Godbole," Performance analysis of clustering protocol using fuzzy logic for

- ysis of gic for WSN", in: IAES International Journal of Artificial Intelligence vol 1, sep2012, pp.103-111.
- [7] J.-M. Kim, S.-H. Park, Y.-J. Han, and T.-M. "CHEF: Cluster Head Election Chung, mechanism using Fuzzy logic in Wireless Sensor Networks," in Proc. 10th Int. Conf. Advanced Communication Technology ICACT 2008, vol. 1, 2008, pp. 654-659.
- [8] Y. Meng and L. for Kwok, "A case study: Intelligent false alarm reduction using fuzzy ifthen rules in network intrusion detection," in Proc. 9th Int Fuzzy Systems and Knowledge Discovery (FSKD) Conf, 2012, pp. 505-509.
- D. R. I. Gupta and S. Sampalli, "Cluster-head [9] election using fuzzy logic for wireless sensor networks," in 3rd Annual Conference on Communication Networks and Services Research, vol. 2, 2005.
- [10] Yan Wu, Sonia Fahmy, Ness B. Shroff "Sleep/Wake Scheduling for Multi-hop Sensor Networks: Non-convexity and Approximation Algorithm", October 7, 2009
- [11] Sha Liu, Kai-Wei Fan, Prasun Sinha "Dynamic Sleep Scheduling using Online Experimentation for Wireless Sensor Networks", 2005
- [12] Bo Jiang, Binoy Ravindran and Hyeonjoong Cho "Energy Efficient Sleep Scheduling in Sensor Networks for Multiple Target Tracking", 2009
- [13] Rong Zheng, Jennifer C.Hou ,"Asynchronous wakeup for Ad-hoc network's", the research supported by NSF, MobiHoc'03, June 1-3, 2003.

Figure 8: Simulated Results Of Pdr Graph For Each Algorithm Based On Time

#### 4. CONCLUSION

2.0000

700.0000 350.0000

300.000

500.0000

450 0000

400.0000

350.0000 300.0000

250.000

200.000 150.0000

100.0000

50.0000 0.0000

0.0000

We have presented about the FCA as well as Sleep & Wakeup Technique. Under this work, the FCA has high energy spent and low PDR when compare to that of Sleep & Wake up Technique. Here we have increased the energy efficiency and packet delivery ratio (PDR) along with FND of HNA parameters to extend the network lifetime. However, the energy can be saved up to 63% along with PDR when compared to FCA.

As a future work, the Sleep & Wake up Approach can be extended for Mobile Sensor Network (MSN) like all sensor nodes as a mobile.

#### **REFRENCES:**

- [1] C.Y Chong S.P. Kumar, Sensor networks: evolution, opportunities, and challenges, Proceedings of the IEEE 91 (8) pp. 1247-1256, 2003.
- [2] Siddhartha Chauhan and Lalit Kumar Awasthi, "Cluster Based Task Scheduling in Wireless Sensor Network", International Journal of





# Journal of Theoretical and Applied Information Technology 31st October 2014. Vol. 68 No.3

© 2005 - 2014 JATIT & LLS. All rights reserved

ISSN: 1992-8645	www.jatit.org	E-ISSN: 1817-3195
[14] Guofang Nan, Guanxiong Shi, Zh Minqiang Li "CDSWS: coverag distributed sleep/ wake scheduling sensor networks", EURASIP Wireless Communications and 2012.	ge-guaranteed g for wireless Journal on	
[15] Chia Hung Tsai, Yu Chee Tse connected-cluster wireless sensor its formation, addressing, a algorithms", IEEE Sensors Journal Number 6, 2012.	network and nd routing	
[16] Network <u>http://www.isi.edu/nsnam/ns</u> .	Simulator:	
[17] M. Greis. Tutorial for the Network NS2. [Online]. http://www.isi.edu/nsnam/ns/tutorial	Available:	