



BASEBALL

GUSTAVUS ADOLPHUS COLLEGE

ABOUT GUSTAVUS ADOLPHUS COLLEGE



For over 150 years, Gustavus Adolphus College has been educating tomorrow's leaders to reason and act responsibly through its educational quality, accessible facilities, spiritual identity, and economic value.

Quality is a word that finds its way into many colleges' vocabularies. At Gustavus, quality is evident in its students, faculty, facilities, and programs, leading to recognition by a host of impartial critics. Forbes. com ranked Gustavus among the top 100 institutions in the country in its college report based upon several factors, including the average amount of student debt and the four-year graduation rate. The College is also included in other national guides and rankings, for example the Fiske Guide, U.S. News & World Report's Best College Guide, and the Princeton Review, which in addition has ranked the Gustavus Dining Service among the best in the nation in each of the past two years.

Gustavus students typically rank in the top third of their high school graduating class, and over 37 percent rank in the upper 10 percent of their class. Continuing their achievement at Gustavus, students

find a challenging academic atmosphere where professors—98

percent of tenured faculty members have earned the highest degree in their field—teach all classes (there are no graduate assistants) and serve as academic advisers. Collaborative learning is the norm, with exceptionally motivated students invited to conduct research independently or with a professor.

Top quality facilities complement educational quality. The National Review College Guide declares the two Gustavus science facilities to be "the envy of other small schools in its class," while Schaefer Fine Arts Center houses the Anderson Theatre, acoustically perfect Björling Recital Hall, Kresge Dance Studio, a MIDI computerized composition lab, and plenty of practice rooms. The Bernadotte Library provides ample study space and access to literally millions of volumes through its holdings, the MnPALS system, and LEXIS-NEXIS. Computer facilities are vital no matter what a student's major, and Gustavus provides direct network access from more than 400 public-access terminals, with all individual student residential rooms hardwired for full Ethernet connectivity.

Founded by Swedish Lutheran immigrants, Gustavus has maintained its sense of spiritual identity through a daily service held in Christ Chapel (which many students choose to attend) and a one-course religion component built into the liberal arts core academic requirements. A Gustavus education challenges students to examine, develop, and strengthen their own spiritual and moral values, which for many students translates directly into service to others.

A number of factors combine to make Gustavus an outstanding economic value. Most importantly, Gustavus students graduate on time, with a four-year graduation rate of more than four times the national average. Moreover, Gustavus offers comprehensive financial assistance programs, including merit-based and need-based grants and scholarships.

KING GUSTAV II ADOLF: THE NAMESAKE OF GUSTAVUS ADOLPHUS COLLEGE

Founded in 1862 by Swedish immigrants, Gustavus Adolphus College bears the name of the famous Swedish king Gustav II Adolf (1594-1632). Known as the "Warrior King," Gustav ascended the throne at the tender age of seventeen and reigned from 1611 to 1632. In that short time span, he became more popular and powerful than any Swedish monarch before him. King Gustav was known as a friend of the people and a strong proponent of education. He died in battle at Lutzen, Germany, as he led his troops in the Thirty Years War, fighting for his faith and securing the future of Protestantism.

2017 GOLDEN GUSTIE BASEBALL

QUICK FACTS

GUSTAVUS ADOLPHUS COLLEGE

Founded: 1862

Location: St. Peter, Minnesota
Address: 800 West College Ave.

St. Peter, MN 56082

Enrollment: 2,400

Nickname: Golden Gusties
School Colors: Black and Gold
Home Field: Gustie Baseball Field

Surface: Natural Grass

Conference: Minnesota Intercollegiate Athletic (MIAC)

President: Rebecca M. Bergman

Athletic Director: Tom Brown
AD Office Phone: 507-933-7005

Sports Information

Director: CJ Siewert SID Office Phone: 507-933-7647

Website: gustavus.edu/athletics/bb/

GUSTIE BASEBALL

Head Coach: Brad Baker

GA Record: 36-28 (Third Season (First was 1981))
Alma Mater/Year: Gustavus Adolphus College/1980

Phone: 507-933-6405

E-Mail: bbaker4@gustavus.edu

Assistant Coaches: Jeff Baker

Dean Bowyer Bob Bresnahan Mike Merrill Matt Lewis

Equipment Manager: Jed Friedrich

2016 Record: 20-18 Overall, 9-11 MIAC

All-Time Record: 990-1026-3 overall, 629-615-1 MIAC

First Year of Baseball: 1903

Last NCAA Tournament: NCAA 1st Round, 1980

Letterwinners returning: 25 Letterwinners lost: 7

Position Starters

Returning: 6
Position Starters Lost: 2

Starting Pitchers

Returning: 4
Starting Pitchers Lost: 1

CONTENTS

About Gustavus Adolphus
Quick Facts2
Coaching Staff3-4
New Field5
2017 Season Preview6
2017 Schedule7
2017 Roster8
Returning Letterwinners9-10
2016 Statistics11-14
2016 MIAC Statistics15-16
All-Time Season Records17-19
All-Time Career Records20-22
Coaching Year-by-Year23
Series Records vs. Opponents 24-25
Gustie Greats26



GUSTAVUS ADOLPHUS COLLEGE

800 West College Avenue St. Peter, MN 56082

507-933-8000 | gustavus.edu

Director of Sports Information

CJ Siewert

507-933-7647 | siewert@gustavus.edu

Sports Information Graduate Assistant

Trent Jackson

507-933-8412 | tjackso2@gustavus.edu

2017 COACHING STAFF

HEAD COACH BRAD BAKER



Brad Baker enters his third season at the helm of the Gustavus baseball program for the 2017 season. Baker returned to coach to the Gusties for the second time last season, having previously coached in the 1981 season where he directed his team to a 16-10 overall record, including a 10-6 league mark. In 2016, Baker, a 1980 graduate of Gustavus, guided the Gusties to a 20-18 overall record and 9-11 mark in the MIAC, which tied for sixth in the league.

Gustavus reached to 20-win mark for the 11th time in 89 documented seasons of the program's history. The Gusties also finished with a winning record for the first time since 2008. Under the direction of Baker, Gustavus improved from a .389 winning percentage in 2015 to a .526 winning percentage last

season. The Gusties also won nine of their last 12 games in 2016, including sweeps over MIAC foes St. Olaf, Bethel, and No. 15-ranked St. Thomas.

Baker, currently CEO of Craig-Hallum Capital Group, LLC in Minneapolis, is a member of the Gustavus Athletics Hall of Fame for his athletic accomplishments in football and baseball during the late '70s and early '80s, Baker was a four-year starter for both squads. In baseball, he earned all-conference honors as a pitcher in 1978, a second baseman in 1979, and a shortstop in 1980. He started 107 of 110 games in his career, compiling a .311 batting average and a record of 16-3 on the mound with a 3.02 earned run average. The Gusties won three MIAC titles during Baker's career and advanced to NAIA post-season play each time. After graduating cum laude with a degree in business, Baker was drafted by the Minnesota Twins and played one year at the Class A level before beginning a 30-year career in investment banking in the Twin Cities. He has remained involved in baseball serving as a youth coach in Edina.

Baker is the 25th head coach in the 89-year history of Gustavus baseball. The Gusties have won 13 conference titles, while compiling an all-time program mark of 990-1026 overall and 629-616 in Minnesota Intercollegiate Athletic Conference play.

CO-HEAD COACH JEFF BAKER



Jeff Baker, a native of St. Peter, Minnesota, assumed the role of assistant baseball coach at Gustavus Adolphus College in 2015 and was promoted to Co-Head Coach in 2016. Baker is a 1982 graduate of Oral Roberts University in Tulsa, Oklahoma, where he played infield for the Division I nationally-ranked Golden Eagles. He has enjoyed a long career in accounting, finance, and entrepreneurial pursuits.

Baker has coached many years of high school baseball and a number of highly competitive summer baseball programs. In addition, in 2002 he cofounded a baseball training facility in Ann Arbor, Michigan

with former University of Michigan coach Chris Harrison, and former Minnesota Twins pitcher Geoff Zahn. Baker's primary focus will be skill development of hitters and infielders.

ASST. COACH DEAN BOWYER



Dean Bowyer built a career record of 1064-538-7 in his 36 years as a collegiate baseball coach - 32 years at Minnesota State (formerly Mankato State) and four years at Minot State. At the time of his retirement from college coaching in 2008 his 1064 wins ranked fifth on the all-time NCAA Division II list

Under Bowyer, Minnesota State baseball teams played in NCAA post-season competition 21 out of his 32 years with the Mavericks and his teams won at least 30 games in 22 out of those same 32 years.

Bowyer's 32-year tenure in Mankato included a total of 22 league championships - three when Minnesota State was in the Northern Intercollegiate Conference (NIC) and an incredible 19 in the North Central. MSU made it to the NCAA post-season tournament 21 times under his tenure and three of those teams made it all the way to the NCAA Division II College World Series (1979, 1980 and 1986).

A native of Ada, Minn., Bowyer helped produce three All-America selections and many all-region and all-conference picks during his MSU career. A total of 26 MSU players coached by Bowyer were selected in the Major League Baseball draft and 46 Bowyer-produced players signed professional contracts. Two former Mavericks who played for Bowyer advanced to the major leagues. Pitcher Todd Revenig, who was drafted and signed with Oakland in 1990, debuted with the parent A's in 1992 and reliever Gary Mielke was drafted by Texas and had a stint with the Rangers from 1987 through 1990.

Bowyer received his B.S. degree in physical education and elementary education from Mayville State in 1966 and his Master's from MSU in 1971. Prior to working on his master's, Bowyer coached basketball and football at Barnesville, Appleton, and Benson High Schools. Bowyer was an all-conference and all-district football player at Mayville State, where he also played baseball and basketball. Bowyer, who played professionally in the Baltimore Orioles organization for three seasons after graduating from college, was inducted into the Mayville State Athletic Hall of Fame in 1984. He built a 74-51 record in four years as head coach at Minot State prior to joining MSU in 1977. Bowyer was been named North Central Conference Coach of the Year 11 times during his career and in addition to running his own baseball camps during the summer, has served as a consultant at several clinics.

A NSIC Hall of Fame and American Baseball Coaches Association Hall of Fame inductee and a recipient of the NCC Legacy Award, Bowyer was inducted into the Minnesota State Athletics Hall of Fame in 2009.

2017 COACHING STAFF

ASST. COACH BOB BRESNAHAN



Bob Bresnahan is in his second year as a Volunteer Assistant Coach with the Gustavus Baseball program.

Bresnahan is currently in his 34th year with Federated Insurance Company working out of their Edina Office.

Bresnahan is a native of St. Peter, Minnesota, who competed in Football, Basketball, and Baseball for his hometown High School. He then went on to play Baseball for Dean Bowyer at Mankato State University from 1978 - 1981, twice earning All-Conference honors, as well as All-Central Region. After graduating with a Bachelor

of Arts degree, Bresnahan played Professional Baseball in the Minnesota Twins organization.

He is a proud member of the Minnesota State University (Mankato) Hall of Fame, having been inducted with his tremendous teammates on the 1979 and 1980 teams that competed in the National Tournament both years finishing as high as 3rd place.

Prior to coming to Gustavus Adolphus, Bresnahan currently serves as a Hitting and Fielding instructor for High School and College players as he has done for the past 21 years. He also assists the Minnesota Twins Scouting Staff for the Midwest Region as he has done for the past 22 years.

Bob and his wife, Doreen, live in Edina, and have two children, son Jay, and daughter, Jamie.

ASST. COACH MIKE MERRILL



Mike Merrill begins his first season on the Gustavus baseball coaching staff for the 2017 season. Merrill is a 2005 graduate of Macalester College where he was a standout baseball player for the Scots. Merrill earn three All-Conference honors and was named Team Offensive MVP in 2003, Team Defensive MVP in 2005 and was the team captain during the 2005 season. He went on to earn his master's in sports management from Concordia University-St. Paul in 2016.

Merrill is from Lititz, Pa. and graduated from Manheim

Township in 2001. Mike previously coached at his alma mater as a hitting/outfield/catching coach from 2009-16. He also coached the Eagan 15AAA summer team in 2016, the Minnesota Millers 16U White fall/winter teams in 2015 and 2016, and has worked for the Minnesota Twins Baseball Camps and Nevers/Larkin.

Mike currently works as a Traffic Data Analyst in the Office of Transportation System Management for MnDOT. He is married to his wife Erin and lives in St. Louis Park, Minn.

ASST. COACH MATT LEWIS



Matt Lewis enters his sixth season on the coaching staff of the Gustavus baseball team in 2017, serving as the team's pitching coach.

Lewis joined the staff after a stellar pitching career at the NCAA Division III ranks. A 2007 high school graduate of Cathedral Prep in his native Pennsylvania, Lewis headed to Duluth, Minnesota where he continued education at the College St. Scholastica. Scholastica, at St. put together one of the best pitching careers in the history of Saints baseball. Over his four-year career, Matt went a combined 25-5

in 41 appearances on the mound. After throwing 197.2 innings in a Saints uniform, Lewis finished his career with an ERA of 2.32. Carrying a career strikeout-to-walk ratio of 165-to-70, opponents hit .249 against Lewis through his tenure. Following his senior season in which he went 9-1 with a 1.73 ERA, Matt was named the Upper Midwest Athletic Conference (UMAC) Pitcher-of-the-Year. He was also named to the American Baseball Coaches Association (ABCA) All-Midwest Region First Team and was bestowed honorable mention D3baseball.com All-American distinction at the conclusion of the season

Matt received his bachelor's degree in K-6 Elementary Education from St. Scholastica in December of 2012. He currently resides in Le Sueur, Minnesota with his wife, Abby, and their two childen, Abraham and Genevieve.

NEW BASEBALL FACILITY



Gustavus Adolphus College is beginning a complete renovation of the baseball facility, Athletics Director Tom Brown announced Dec. 1, 2016. The \$1.5 million project, which is completely donor funded, will begin immediately following the 2017 baseball season.

The renovation will be completed in two phases beginning with the installation of SPRINTURF Ultrablade DFE 42 on the entire field. The new field turf will be installed and ready for use before the start of the 2017-18 academic year.

The current diamond was constructed in the fall of 2006 as a part of the campus development plan that included the relocation of the football stadium and the development of intramural fields and soccer practice fields.

"We are very excited about the opportunity to add SPRINTURF to our baseball field," Athletics Director Tom Brown said. "This improvement will allow us to start our season earlier and to be able to play through weather issues we couldn't with a natural grass field."

The multi-use surface will allow the soccer programs to practice on it in preparation for opponents who have a turf soccer field. Club sports and intramurals will be able to use it as well. In addition, the field will be available to rent for local baseball organizations.

The immediate impact the new field turf will have on the baseball program is highlighted by nearly zero maintenance and the ability to use the field early in the season, when most natural grass fields in Minnesota are dealing with soggy conditions after the snow melt. Being able to practice on the field turf during seasonal changes is viewed as a major improvement for Coach Brad Baker '80 and his staff.

"We are committed to building a championship caliber baseball program at Gustavus," Baker said. "In order to accomplish this goal, we need to attract the best and brightest student-athletes and have the facilities that allow us to put in the work necessary to build a successful program."

Phase two of the baseball field renovation project, which is contingent on fundraising, includes a covered grandstand, press box, new scoreboard, dugouts, bullpens, and an elevated berm down the first base line for spectator viewing.

"When I think about Gustavus, I think about excellence in all areas – the classroom, fine arts, athletics, and alumni support. We strive to have our baseball program on that same level. I want to thank all those who share our vision and who have contributed the funds necessary to make phase one a reality for the fall of 2017," Baker said.



Current baseball field layout.



New baseball field layout.

2017 SEASON PREVIEW

Brad Baker's first year coaching baseball at Gustavus in over three decades (his first in 1981) proved to be fruitful last season as the Gusties posted their first winning record since 2008 and moved up three spots in the conference standings. But now it's time to turn to page to the 2017 campaign and see what improvements can be made as Baker and his staff continue to rebuild the program into a contender in the Minnesota Intercollegiate Athletic Conference. This season's journey begins tomorrow with a non-conference doubleheader against Mayville State at US Bank Stadium.

"We want to prepare the guys and help them, and put them in best position to win games, but we're not setting any goals," Baker said. "We've added a couple kids that can help us this year. Last year, we were so late from a recruiting standpoint, but this year we've done really well with recruiting. We've got a bunch of really good kids coming next year. So as I look at this year, we are going to be really similar talent-wise, but the big difference will be our mental approach, which will be much better."

The Gusties return a wealth of experience from last year's squad that posted the first winning record in nearly a decade. Josh Chatfield (Sr., Apple Valley, Minn.) and Isaiah Welckle (Sr., Minneapolis, Minn.) paced the team at the plate last year and will once again look to lead the Black and Gold. Chatfield, a CoSIDA Academic All-District member in 2016, posted a team-high .389 batting average in 36 games played. The right fielder tallied a team-best 51 hits with 12 doubles, two triples, one home run,

17 runs, and 26 RBI. Welckle, who earned All-Conference honors at second base, was close behind with a .365 average as he played in all 38 games. Welckle connected for 50 hits with eight doubles, 24 runs, and 16 RBI. The Minneapolis Washburn product also led the team with eight stolen bases and posted a .943 fielding percentage.

Danny Carlson (Sr., Plymouth, Minn.) returns as the starting shortstop after recording 117 assists last season, the third most in program history. Carlson registered a .911 fielding percentage and started all 38 gam<mark>es. He led th</mark>e team with 137 at-bats and had a .314 average. Carlson led the team with 33 runs and added 43 hits and 20 RBI. 2016 MIAC All-Defensive third baseman Brock Peterson (Jr., Cannon Falls, Minn.) returns to man the left corner of the infield. Peterson collected 80 assists compared to six errors for a .950 fielding percentage. The Cannon Falls product was also productive at the plate, hitting .287 with 35 hits, 18 runs, and 11 RBI. The opposite corner of the infield at first base will be filled by John Lundquist (Jr., Rochester, Minn.) and Logan Thomas (Sr., Lake City, Minn.). Lundguist last season posted a .294 average in 36 games with 35 hits and 26 RBI, while Thomas hit .342 in 16 games with 13 hits and nine runs.

The pitching staff loses All-Conference ace Jacob Volness, but he is the lone departure as the Gusties return the remaining roster from last season. Connor Kern (Sr., Hutchinson, Minn.) will be looked upon the lead the staff after posting a 3-2 record and a 4.39 ERA in 10 appearances and 53.1 innings last year. Fresh off significant playing

time as the football team's quarterback last fall, Sam Archer (So., Zimmerman, Minn.) will also be relied on to provide productive innings on this mound this spring. Archer posted a 4-0 record and 4.50 ERA in eight appearances and 28 innings in his freshman campaign. The rest of the staff includes the arms of Sam Carlson (Sr., St. James, Minn.), Adam Stockwell (So., Apple Valley, Minn.). Kyle Pinke (Sr., St. James. Minn.), Casey Lewandoski (Jr., Fairbanks, Alaska), Jacob Braun (Sr., Wayzata, Minn.), and Mitchell Nordin (Fy., Mahtomedi, Minn.). Behind the plate will include Lukas Hanson (Sr., Minneapolis, Minn.), transfer Nolan Lepel (Jr., Plato, Minn.), and John DeMarais (Sr., Winona, Minn.).

"We've been pleasantly surprised with the depth that we have this year," Baker said. "We have at least a half dozen kids that can play the outfield and it will be really competitive out there. We have some good athletes. With the pitching staff, we've got six to eight guys that we feel comfortable putting out on the mound.

"The guys started to get a taste of winning last year and learning how to win. We're just going to put the guys in the best position that we can, and we're blessed to have coaches like Jeff, Dean, Bob, Matt, and Mike. They do an unbelievable job of building confidence and really helping the guys from a fundamental coaching perspective. As we look forward, I feel we're at the beginning of something really special."

2017 SCHEDULE

Date	Opponent	Time
Mar 8	Mayville State (DH @ US Bank Stadium)	10:30 a.m.
Mar 14	MARTIN LUTHER (DH)	2:30 p.m.
Mar 18	Mount Marty	2 p.m.
Mar 19	Mount Marty (DH)	1 p.m.
Mar 21	Northwestern-St. Paul (DH)	5 p.m.
Mar 25	UW-Superior (Tucson Invite)	10 a.m.
Mar 25	Grinnell (Tucson Invite)	1:30 p.m.
Mar 26	Middlebury (Tucson Invite)	1:30 p.m.
Mar 27	Middlebury (Tucson I <mark>nvit</mark> e)	11 a.m.
Mar 28	Williams (Tucson Inv <mark>ite)</mark>	11 a.m.
Mar 29	Middlebury (Tucson Invite)	10 a.m.
Mar 29	Williams (Tucson I <mark>nvite)</mark>	1:30 p.m.
Apr 1	Carleton * (DH)	1 p.m.
Apr 5	Saint Mary's * (DH)	2:30 p.m.
Apr 8	HAMLINE * (DH)	1 p.m.
Apr 9	UW-SUPERIOR (DH)	1 p.m.
Apr 15	SAINT JOHN'S * (DH)	1 p.m.
Apr 19	Macalester * (DH)	2:30 p.m.
Apr 22	ST. OLAF * (DH)	1 p.m.
Apr 25	CONCORDIA * (DH)	2:30 p.m.
Apr 29	Bethel * (DH)	1 p.m.
Apr 30	Minneso <mark>ta-M</mark> orris (DH)	1 p.m.
May 3	Augsburg * (DH)	2:30 p.m.
May 6	ST. THOMAS * (DH)	1 p.m.

^{*} MIAC contest

HOME GAMES IN BOLD CAPS

2017 ROSTER


No.	Name	Pos.	Yr.	в/т	Hometown/High School
1	Isaiah Welckle	IF	Sr.	R/R	Minneapolis, Minn./Washburn
2	Brock Peterson	IF	Jr.	R/R	Cannon Falls, Minn./Cannon Falls
3	Jacob Braun	RHP	Sr.	R/R	Wayzata, Minn./Providence Academy
4	Jayme Munsterman	3B	So.	R/R	St. Peter, Minn./Mankato West
5	Logan Thomas	OF/1B	Sr.	R/R	Lake City, Minn./Lake City
6	Dexter Leer	SS	So.	R/R	Owatonna, Minn./Owatonna
7	Cameron Hufendick	OF, 2B	Jr.	R/R	Minneapolis, Minn./Edina
8	Sam Carlson	RHP	Sr.	R/R	St. James, Minn./St. James
9	Alex Eichner	OF	So.	R/R	Hamburg, Minn./Central
10	Daniel Carlson	SS	Sr.	R/R	Plymouth, Minn./Robbinsdale Armstrong
11	John Lundquist	RHP/1B	Jr.	R/R	Rochester, Minn./Mayo
12	Lukas Hanson	С	Sr.	R/R	Minneapolis, Minn./Washburn
13	Grant Brockhouse	OF/1B	So.	L/R	Urbandale, Iowa/Des Moines Christian
14	Nolan Lepel	C/1B	Jr.	R/R	Plato, Minn./Glencoe-Silver Lake
15	Kyle Pinke	RHP	Sr.	R/R	St. James, Minn./St. James
16	Josh Chatfield	OF	Sr.	L/R	Apple Valley, Minn./Eastview
17	Bailey Olson	OF/P	So.	R/R	Richfield, Minn./Richfield
18	Mitchell Nordin	RHP	Fy.	R/R	Mahtomedi, Minn./Mahtomedi
19	Connor Kern	RHP	Sr.	R/R	Hutchinson, Minn./Hutchinson
20	Casey Lewandoski	RHP	Jr.	L/R	Fairbanks, Alaska/West Valley
21	Hayden Meyer	RHP	So.	R/R	Waconia, Minn./Waconia
22	Matt Berkner	OF	So.	R/R	Sleepy Eye, Minn./Sleepy Eye
23	Charles Haugen	P/OF	Fy.	L/L	Falcon Heights, Minn./Cretin-Derham Hall
24	John DeMarais	C/1B	Jr.	L/R	Winona, Minn./Cotter
25	Brice Panning	OF/P	Fy.	R/L	Hamburg, Minn./Central
26	Alex Sellner	OF/P	Fy.	R/L	Fairfax, Minn./Saint Mary's
27	John Krohn	C	So.	R/R	Richfield, Minn./Richfield
28	Alex Eichner	OF	So.	R/R	Hamburg, Minn./Central
29	Thomas Fischer	RHP	Fy.	R/R	Marshall, Minn./Marshall
30	Eric Carpenter	C/1B	Fy.	R/R	Mankato, Minn./Mankato West
31	Sam Archer	RHP	So.	R/R	Zimmerman, Minn./Princeton
32	Austin Weis	RHP	So.	R/R	Bi <mark>rd Island, Mi</mark> nn./BOLD
33	Will Burley	1B	Jr.	R/R	St. Louis Park, Minn./Edina
34	Brady Miller	OF	So.	L/R	Delano, Minn./Delano
35	Adam Stockwell	Р	Fy.	R/R	Apple Valley, Minn./Eastview

Head Coach: Brad Baker (Third Season)

Assistant Coaches: Jeff Baker, Dean Bowyer, Bob Bresnahan, Mike Merrill, Matt Lewis

2017 RETURNING LETTERWINNERS

#1 Isaiah Welckle | Sr. | IF | Minneapolis, Minn.



AVG: .293	2B: 10
AB: 307	3B: 0
R: 53	HR: 1
H: 90	TB: 103
RBI: 27	HBP: 6
BB: 23	0B%: .353

#7 Cam Hufendick | Jr. | IF | Minneapolis, Minn.




AVG: .240	2B: 0
AB: 25	3B: 0
R: 7	HR: 0
H: 6	TB: 6
RBI: 0	HBP: 0
BB: 0	0B%: .240

#13 Grant Brockhouse | So. | OF | Urbandale, Iowa



AVG: .750	2B: 1
AB: 4	3B: 0
R: 0	HR: 0
H: 3	TB: 4
RBI: 2	HBP: 0
BB: 1	0B%: .800

#2 Brock Peterson | Jr. | IF | Cannon Falls, Minn.



AVG: .287	2B: 4
AB: 122	3B: 0
R: 18	HR: 0
H: 35	TB: 39
RBI: 11	HBP: 0
BB: 8	0B%: .331

#8 Sam Carlson | Sr. | P | St. James, Minn.



NAME AND ADDRESS OF	ERA: 4.98	IP: 90.1
i	W-L: 6-6	H: 104
i	APP: 24	R: 66
i	GS: 14	ER: 50
	CG: 4	BB: 34
/	SV: 3	SO: 64
J		

#15 Kyle Pinke | Sr. | P | St. James, Minn.



ERA: 6.48	IP: 25.0
W-L: 3-1	H: 36
APP: 10	R: 25
GS: 3	ER: 18
CG: 1	BB: 10
SV: 0	SO: 20

#3 Jacob Braun | Sr. | P | Wayzata, Minn.




. r wayzata,	riiiii.
ERA: 8.54	IP: 23.2
W-L: 1-5	H: 44
APP: 17	R: 38
GS: 1	ER: 31
CG: 0	BB: 18
SV: 1	SO: 24

#9 Alex Eichner | So. | OF | Hamburg, Minn.



		3,
1	AVG: .333	2B: 0
	AB: 3	3B: 0
	R: 0	HR: 0
	H:1	TB: 1
	RBI: 0	HBP: 0
	BB: 0	OB%: .333

#16 Josh Chatfield | Sr. | OF | Apple Valley, Minn.



AVG: .344	2B: 24
AB: 343	3B: 4
R: 46	HR: 4
H: 118	TB: 162
RBI: 58	HBP: 7
BB: 20	0B%: .386

#4 Jayme Munsterman | So. | IF | St. Peter, Minn. #10 Daniel Carlson | Sr. | IF | Plymouth, Minn.




AVG: .222	2B: 1	
AB: 18	3B: 0	
R: 1	HR: 1	
H: 4	TB: 8	
RBI: 3	HBP: 0	
BB: 2	0B%: .300	




AVG: .2 <mark>76</mark>	2B: 16
AB: 370	3B: 2
R: 61	HR:1
H: 102	TB: 125
RBI: 36	HBP: 12
BB: 23	OB%: .336

#17 Bailey Olson | So. | OF/P | Richfield, Minn.



	ERA: 27.0	0	IP: 1.0	
	W-L: 0-0		H: 4	
	APP: 1		R: 3	
	GS: 0		ER: 3	
	CG: 0		BB: 0	
	SV: 0		50:0	
Ц				

#5 Thomas Logan | Sr. | IF | Lake City, Minn.



	• /
AVG: .301	2B: 1
AB: 73	3B: 1
R: 12	HR: 0
H: 22	TB: 25
RBI: 10	HBP: 5
BB: 12	OB%: .433

#11 John Lundquist | Jr. | 1B/P | Rochester, Minn.



AVG: .294	2B: 5
AB: 119	3B: 1
R: 19	HR: 3
H: 35	TB: 51
RBI: 26	HBP: 4
BB: 9	OB%: .361

#19 Connor Kern | Sr. | P | Hutchinson, Minn.



ERA: 5.89	IP: 91.2
W-L: 7-6	H: 107
APP: 21	R: 77
GS: 16	ER: 60
CG: 3	BB: 32
SV: 1	SO: 51
1	

#6 Dexter Leer | So. | SS | Owatonna, Minn.




AVG: .00	2B: 0
AB: 0	3B: 0
R: 1	HR: 0
H: 0	TB: 0
RBI: 0	HBP:1
BB: 0	OB%: 1.000

#12 Lukas Hanson | Sr. | C | Minneapolis, Minn.



1	JI. C I IIII	ncupons, riiini.
	AVG: .333	2B: 0
	AB: 3	3B: 0
	R: 1	HR: 0
	H: 1	TB: 1
1	RBI: 0	HBP: 1
	BB: 0	0B%: .500


#20 Casey Lewandoski | Jr. | P | Fairbanks, Alaska



U	13KI JI. P	rdii Ddiiks, Ai
	ERA: 5.06	IP: 32.0
	W-L: 2-3	H: 38
	APP: 14	R: 24
	GS: 2	ER: 18
	CG: 0	BB: 9
	SV: 1	SO: 24

2017 RETURNING LETTERWINNERS

#21 Hayden Meyer | So. | P | Waconia, Minn.



ERA: 45.00	IP: 1.0
W-L: 0-0	H: 4
APP: 1	R: 5
GS: 0	ER: 5
CG: 0	BB: 1
SV: 0	SO: 0

#22 Matt Berkner | So. | OF | Sleepy Eye, Minn.



AVG: .313		2B: 2	
AB: 32	3	3B: 0	
R: 5	ŀ	HR: 1	
H: 10	1	TB: 15	
RBI: 4	ŀ	HBP: 1	
BB: 4	(DB%: .395	

#24 John DeMarais | Sr. | C | Winona, Minn




31. C WIIII	Jila, Pililii.
AVG: .178	2B: 4
AB: 45	3B: 0
R: 11	HR: 3
H: 8	TB: 21
RBI: 8	HBP: 3
BB: 5	0B%: .296

#31 Sam Archer | So. | P | Zimmerman, Minn.



	,
ERA: 4.50	IP: 28.0
W-L: 4-0	H: 19
APP: 8	R: 15
GS: 4	ER: 14
CG: 1	BB: 11
SV: 1	SO: 20

#33 Will Burley | Jr. | 1B | St. Louis Park, Minn.



AVG: .200	2B: 0
AB: 5	3B: 0
R: 0	HR: 0
H: 1	TB: 1
RBI: 0	HBP: 0
BB: 0	0B%: .200

#34 Brady Miller | So. | OF | Delano, Minn.



01 01 2 01001	,
AVG: 1.000	2B: 0
AB: 1	3B: 0
R: 0	HR: 0
H:1	TB: 1
RBI: 1	HBP: 0
BB: 1	OB%: 1.000

#35 Adam Stockwell | So. | P | Apple Valley, Minn.



ERA: 6.46	IP: 30.
W-L: 1-4	H: 42
APP: 8	R: 24
GS: 6	ER: 22
CG: 0	BB: 11
SV: 0	SO: 21

2016 OVERALL STATISTICS

Record: 20-18 Home: 9-5 Away: 8-8 Neutral: 3-5 MIAC: 9-11

Player	avg	gp-gs	ab	r	h	2b	3b	hr	rbi	tb	slg%	bb	hp	so	gdp	ob%	sf	sh	sb-att	ро	а	е	fld%
29 Brady Miller	1.000	1-0	1	0	1	0	0	0	1	1	1.000	1	0	0	0	1.000	0	0	0-0	0	0	0	.000
27 Grant Brockhouse	.750	3-1	4	0	3	1	0	0	2	4	1.000	1	0	1	0	.800	0	0	0-0	0	0	0	.000
18 C. Hufendick	.500	5-2	10	6	5	0	0	0	0	5	.500	0	0	1	0	.500	0	0	1-1	3	2	0	1.000
16 Josh Chatfield	.389	36-36	131	17	51	12	2	1	26	70	.534	8	4	9	2	.432	3	1	2-4	68	1	0	1.000
1 Isaiah Welckle	.365	38-37	137	24	50	8	0	0	16	58	.423	8	4	10	1	.413	1	1	8-13	84	81	10	.943
5 Logan Thomas	.342	16-14	38	9	13	1	1	0	5	16	.421	9	3	3	0	.500	0	1	0-1	36	1	1	.974
14 Josh Forst	.333	3-1	6	0	2	1	0	0	1	3	.500	0	0	4	0	.333	0	0	0-0	1	0	0	1.000
12 Lukas Hanson	.333	4-0	3	1	1	0	0	0	0	1	.333	0	1	2	0	.500	0	0	0-0	9	2	0	1.000
28 Alex Eichner	.333	2-0	3	0	1	0	0	0	0	1	.333	0	0	2	0	.333	0	0	0-0	1	0	0	1.000
7 Sam Warner	.325	37-37	123	17	40	10	1	0	25	52	.423	13	5	10	1	.411	0	1	2-5	67	0	2	.971
10 Dan Carlson	.314	38-38	137	33	43	2	2	1	20	52	.380	9	6	19	0	.379	1	1	6-7	37	117	15	.911
34 Neil Engler	.314	30-12	51	11	16	2	0	0	5	18	.353	6	1	11	2	.390	1	0	0-0	32	0	0	1.000
23 Matt Berkner	.313	17-10	32	5	10	2	0	1	4	15	.469	4	1	8	1	.395	1	0	0-0	14	1	1	.938
6 Cody Christensen	.303	36-33	99	20	30	3	0	1	12	36	.364	3	4	9	2	.346	1	3	3-4	153	23	5	.972
11 John Lundquist	.294	36-36	119	18	35	5	1	3	26	51	.429	8	4	26	0	.356	1	2	1-1	274	21	5	.983
2 Brock Peterson	.287	38-36	122	18	35	4	0	0	11	39	.320	8	0	7	2	.331	0	0	2-4	35	80	6	.950
13 Joe Melles	.263	18-15	38	1	10	0	0	0	5	10	.263	3	0	10	0	.317	0	2	0-0	3	0	0	1.000
25 Robert D'Amato	.240	19-15	50	6	12	1	0	0	4	13	.260	2	3	9	0	.304	1	0	0-0	1	3	0	1.000
4 Jayme Munsterman	.222	11-5	18	1	4	1	0	1	3	8	.444	2	0	2	0	.300	0	0	0-1	1	0	1	.500
24 John DeMarais	.211	19-13	38	8	8	4	0	3	7	21	.553	3	3	19	0	.318	0	0	0-0	20	6	0	1.000
33 Will Burley	.200	4-0	5	0	1	0	0	0	0	1	.200	0	0	2	0	.200	0	0	0-0	5	0	0	1.000
9 Danny Kimlinger	.200	15-1	5	4	1	0	0	0	0	1	.200	2	1	2	0	.500	0	1	0-0	3	4	0	1.000
26 Dexter Leer	.000	1-0	0	1	0	0	0	0	0	0	.000	0	1	0	0	1.000	0	0	0-0	0	0	0	.000
Totals	.318	38	1170	200	372	57	7	11	173	476	.407	90	41	166	11	.384	10	13	25-41	860	380	55	.958
Opponents	.284	38	1143	204	325	67	16	17	179	475	.416	92	36	188	10	.353	12	24	23-31	854	371	49	.962

LOB - Team (271), Opp (243). DPs turned - Team (20), Opp (32). CI - Team (0), Opp (1). IBB - Team (0), Opp (4). Picked off - R. D'Amato 2, I. Welckle 2, J. Lundquist 1, Dan Carlson 1, Josh Forst 1.

(All games Sorted by Earned run avg)

Player	era	w-l	app gs	cg	sho	sv	ip	h	r	er	bb	so	2b	3b	hr I	b/avg	wp	hp	bk s	sfa :	sha
35 Michael Dunne	0.00	0-0	1 0	0	0/0	0	1.0	1	0	0	2	0	1	0	0	.250	1	0	0	0	0
30 Jacob Volness	3.26	5-3	12 10	3	1/0	0	66.1	64	29	24	14	45	11	4	4	.254	6	4	0	3	3
19 Connor Kern	4.39	3-2	10 8	3	1/1	1	53.1	60	37	26	12	29	14	4	2	.284	9	9	2	2	4
31 Sam Archer	4.50	4-0	8 4	1	0/1	1	28.0	19	15	14	11	20	7	1	4	.183	1	5	0	2	1
8 Sam Carlson	6.17	3-1	11 6	2	2/0	2	35.0	38	27	24	18	24	6	0	1	.281	3	7	0	0	3
22 Adam Stockwell	6.46	1-4	8 6	0	0/0	0	30.2	42	24	22	11	21	8	0	0	.328	0	4	0	2	1
15 Kyle Pinke	6.64	2-1	8 2	1	0/0	0	20.1	27	16	15	6	16	5	3	1	.314	1	2	0	1	3
20 Casey Lewandoski	6.66	1-3	11 2	0	0/1	0	24.1	33	22	18	7	16	3	1	3	.314	3	2	0	1	4
3 Jacob Braun	6.85	1-4	11 0	0	0/0	1	23.2	29	24	18	8	16	8	2	1	.309	6	3	0	1	5
14 Josh Forst	9.00	0-0	2 0	0	0/0	0	2.0	4	2	2	2	1	3	0	0	.400	0	0	0	0	0
17 Bailey Olson	27.00	0-0	1 0	0	0/0	0	1.0	4	3	3	0	0	0	0	1	.667	0	0	0	0	0
21 Hayden Meyer	45.00	0-0	1 0	0	0/0	0	1.0	4	5	5	1	0	1	1	0	.500	0	0	0	0	0
Totals	5.37	20-18	38 38	10	5/1	5	286.2	325	204	171	92	188	67	16	17	.284	30	36	2	12	24
Opponents	4.96	18-20	38 38	5	3/1	4	284.2	372	200	157	90	166	57	7	11	.318	32	41	2	10	13

PB - Team (8), Christensen 6, J. DeMarais 2, Opp (18). Pickoffs - Team (5), Connor Kern 4, Christensen 1, Opp (7). SBA/ATT - Christensen (17-24), Sam Carlson (8-9), J. Volness (4-8), Connor Kern (4-6), L. Hanson (3-4), A. Stockwell (3-3), J. DeMarais (3-3), J. Braun (1-2), C Lewandoski (2-2), Sam Archer (1-1).

2016 LEADERS

Hitting minimums - 1 Games 2.0 AB/Game Pitching minimums - 1 Games

			2 0000		
Batting avg		Slugging pct		On base pct	
 1. 16 Josh Chatfield 2. 1 Isaiah Welckle 3. 7 Sam Warner 4. 10 Dan Carlson 	.389 .365 .325 .314	 16 Josh Chatfield 11 John Lundquist 1 Isaiah Welckle 7 Sam Warner 	.534 .429 .423 .423	 1. 16 Josh Chatfield 2. 1 Isaiah Welckle 3. 7 Sam Warner 4. 10 Dan Carlson 	.432 .413 .411
5. 6 Cody Christensen	.303	5. 10 Dan Carlson	.380	5. 11 John Lundquist	.356
Runs scored		Hits		Runs batted in	
1. 10 Dan Carlson	33	 1. 16 Josh Chatfield 	51	1. 11 John Lundquist	26
 1 Isaiah Welckle 6 Cody Christensen 	24 20	 1 Isaiah Welckle 10 Dan Carlson 	50 43	16 Josh Chatfield 3. 7 Sam Warner	26 25
4. 11 John Lundquist	18	4. 7 Sam Warner	40	4. 10 Dan Carlson	20
2 Brock Peterson	18	5. 2 tied at	35	5. 1 Isaiah Welckle	16
Doubles		Triples		Home runs	
 16 Josh Chatfield 	12	 10 Dan Carlson 	2	 24 John DeMarais 	3
7 Sam Warner	10	16 Josh Chatfield	2	11 John Lundquist	3
3. 1 Isaiah Welckle	8	3. 5 Logan Thomas	1	3. 5 tied at	1
 4. 11 John Lundquist 5. 2 tied at 	5	11 John Lundquist 7 Sam Warner	1		
	- 7		1		
Total bases		Walks	4.0	Hit by pitch	
1. 16 Josh Chatfield 2. 1 Isaiah Welckle	70	1. 7 Sam Warner	13	1. 10 Dan Carlson	6
3. 10 Dan Carlson	58 52	5 Logan Thomas10 Dan Carlson	9	 7 Sam Warner 4 tied at 	5
7 Sam Warner	52	4. 4 tied at	8	5. 4 ded de	4.
5. 11 John Lundquist	51				
Sac bunts		Sac flies		Stolen bases	
 6 Cody Christensen 	3	 1. 16 Josh Chatfield 	3	 1 Isaiah Welckle 	8
2. 13 Joe Melles	2	7 tied at	1	2. 10 Dan Carlson	6 3 2
11 John Lundquist	2			6 Cody Christensen	3
4. 6 tied at	1			4. 3 tied at	2
Caught stealing		Steal attempts		Stolen base pct	
 1 Isaiah Welckle 	5	 1 Isaiah Welckle 	13	 1. 11 John Lundquist 	1.000
7 Sam Warner	3	2. 10 Dan Carlson	7	2. 10 Dan Carlson	.857
3. 2 Brock Peterson	2	3. 7 Sam Warner	5	3. 6 Cody Christensen	.750
16 Josh Chatfield 5. 4 tied at	2 1	4. 3 tied at	4	 1 Isaiah Welckle 16 Josh Chatfield 	.615 .500
	•			3. 10 Josh Chatheld	.500
Strikeouts	36	Grounded into DP	2	Total plate appearances	
 1. 11 John Lundquist 2. 10 Dan Carlson 	26 19	 2 Brock Peterson 34 Neil Engler 	2	1. 10 Dan Carlson 1. 1 Isaiah Welckle	154 151
24 John DeMarais	19	6 Cody Christensen	2	3. 16 Josh Chatfield	147
4. 34 Neil Engler	11	16 Josh Chatfield	2	4. 7 Sam Warner	142
5. 3 tied at	10	5. 3 tied at	1	5. 11 John Lundquist	134
At bats		Games played		Game starts	
1. 10 Dan Carlson	137	 1. 10 Dan Carlson 	38	1. 10 Dan Carlson	38
1 Isaiah Welckle	137	1 Isaiah Welckle	38	2. 1 Isaiah Welckle	37
 16 Josh Chatfield 7 Sam Warner 	131 123	2 Brock Peterson 4. 7 Sam Warner	38 37	7 Sam Warner 4. 3 tied at	37 36
5. 2 Brock Peterson	122	5. 3 tied at	36	4. 3 tied at	30
Games as sub					
1. 34 Neil Engler	18				
9 Danny Kimlinger	14				
3. 23 Matt Berkner	7				
4. 4 Jayme Munsterman	6				
24 John DeMarais	6				

2016 LEADERS

Hitting minimums - 1 Games 2.0 AB/Game Pitching minimums - 1 Games

Earned run ave		Onnocing bat ava		Won-loss not	
1. 35 Michael Dunne	0.00	Opposing bat avg 1. 31 Sam Archer	.183	Won-loss pct 1. 31 Sam Archer	1.000
2. 30 Jacob Volness	3.26	2. 35 Michael Dunne	.250	2. 8 Sam Carlson	.750
3. 19 Connor Kern	4.39	3. 30 Jacob Volness	.254	3. 15 Kyle Pinke	.667
4. 31 Sam Archer	4.50	4. 8 Sam Carlson	.281	4. 30 Jacob Volness	.625
5. 8 Sam Carlson	6.17	5. 19 Connor Kern	.284	5. 19 Connor Kern	.600
5. 6 Saill Callson	0.17	3. 19 Collilor Kerri	.204	3. 19 Collilor Kerri	.000
Wins		Losses		Saves	
 30 Jacob Volness 	5	 3 Jacob Braun 	4	 8 Sam Carlson 	2
2. 31 Sam Archer	4	22 Adam Stockwell	4	2. 31 Sam Archer	1
8 Sam Carlson	3	3. 30 Jacob Volness	3	19 Connor Kern	1
19 Connor Kern	3	20 Casey Lewandoski	3	3 Jacob Braun	1
5. 15 Kyle Pinke	2	5. 19 Connor Kern	2		
Tunings nitched		Batters struck out		A	
Innings pitched 1. 30 Jacob Volness	66.1	1. 30 Jacob Volness	45	Appearances 1. 30 Jacob Volness	12
2. 19 Connor Kern	53.1	2. 19 Connor Kern	29	2. 3 Jacob Braun	11
3. 8 Sam Carlson	35.0	3. 8 Sam Carlson	24	20 Casey Lewandoski	11
4. 22 Adam Stockwell	30.2	4. 22 Adam Stockwell	21	8 Sam Carlson	11
5. 31 Sam Archer	28.0	5. 31 Sam Archer	20	5. 19 Connor Kern	10
5. 31 Saill Archei	20.0	5. 51 Salli Archer	20	5. 19 Collifor Kerri	10
Games started		Games finished		Games in relief	
 30 Jacob Volness 	10	 20 Casey Lewandoski 	7	 3 Jacob Braun 	11
2. 19 Connor Kern	8	3 Jacob Braun	5	2. 20 Casey Lewandoski	9
22 Adam Stockwell	6	8 Sam Carlson	4	3. 15 Kyle Pinke	6
8 Sam Carlson	6	4. 15 Kyle Pinke	3	8 Sam Carlson	5
5. 31 Sam Archer	4	5. 3 tied at	2	5. 31 Sam Archer	4
140111 - 14-1		- u-			
Wild pitches	0	Balks	2	Hit batters	0
1. 19 Connor Kern	9 6	1. 19 Connor Kern	2	1. 19 Connor Kern 2. 8 Sam Carlson	9 7
3 Jacob Braun 30 Jacob Volness	6				5
4. 20 Casey Lewandoski	3			3. 31 Sam Archer 4. 22 Adam Stockwell	4
8 Sam Carlson	3			30 Jacob Volness	4
6 Saill Callsoll	3			30 Jacob Voilless	4
Intentional BB allowed		Runners picked off		Batters SO out looking	
1. 15 Kyle Pinke	1	 19 Connor Kern 	4	 30 Jacob Volness 	17
30 Jacob Volness	2	6 Cody Christensen	1	8 Sam Carlson	10
3 Jacob Braun	1			3 Jacob Braun	9
				4. 19 Connor Kern	8
				5. 2 tied at	7
Sac bunts allowed		Sac flies allowed		Hits allowed	
3 Jacob Braun	5	1. 30 Jacob Volness	3	1. 35 Michael Dunne	1
2. 19 Connor Kern	4	2. 22 Adam Stockwell	2	2. 14 Josh Forst	4
20 Casey Lewandoski	4	19 Connor Kern	2	17 Bailey Olson	4
4. 3 tied at	3	31 Sam Archer	2	21 Hayden Meyer	4
	_	5. 3 tied at	1	5. 31 Sam Archer	19
				200	
Runs allowed	0	Earned runs allowed	0	Walks allowed	
1. 35 Michael Dunne	0	1. 35 Michael Dunne	0	1. 17 Bailey Olson	0
2. 14 Josh Forst	2	2. 14 Josh Forst	2	2. 21 Hayden Meyer	1
3. 17 Bailey Olson	3	3. 17 Bailey Olson	3 5	3. 35 Michael Dunne	2
4. 21 Hayden Meyer 5. 31 Sam Archer	5 15	4. 21 Hayden Meyer 5. 31 Sam Archer	14	14 Josh Forst 5. 15 Kyle Pinke	6
5. 51 Sain Archei	13	5. 51 Salli Alcilei	14	3. 13 Kyle Filike	0
Doubles allowed		Triples allowed		Home runs allowed	
 17 Bailey Olson 	0	1. 17 Bailey Olson	0	1. 21 Hayden Meyer	0
2. 35 Michael Dunne	1	35 Michael Dunne	0	35 Michael Dunne	0
21 Hayden Meyer	1	22 Adam Stockwell	0	22 Adam Stockwell	0
4. 20 Casey Lewandoski	3	8 Sam Carlson	0	14 Josh Forst	0
14 Josh Forst	3	14 Josh Forst	0	8 Sam Carlson	1

2016 LEADERS

Hitting minimums - 1 Games Pitching minimums - 1 Games

Fielding pct 1. 16 Josh Chatfield 34 Neil Engler 24 John DeMarais 12 Lukas Hanson 9 Danny Kimlinger	1.000 1.000 1.000 1.000 1.000
Assists	
 1. 10 Dan Carlson 1 Isaiah Welckle 2 Brock Peterson 6 Cody Christensen 11 John Lundquist 	117 81 80 23 21
Stolen bases against	
 6 Cody Christensen 8 Sam Carlson 19 Connor Kern Jacob Volness 3 tied at 	17 8 4 4 3
Passed balls	
 6 Cody Christensen 24 John DeMarais 	6 2

Chances 1. 11 John Lundquist 2. 6 Cody Christensen 3. 1 Isaiah Welckle 4. 10 Dan Carlson 5. 2 Brock Peterson	300 181 175 169 121
Errors	
 1. 10 Dan Carlson 2. 1 Isaiah Welckle 3. 2 Brock Peterson 4. 6 Cody Christensen 11 John Lundquist 	15 10 6 5 5
Caught stealing by	
 6 Cody Christensen 30 Jacob Volness 19 Connor Kern 3 tied at 	7 4 2 1

Catchers interference

Putouts	
 1. 11 John Lundquist 	274
6 Cody Christensen	153
1 Isaiah Welckle	84
4. 16 Josh Chatfield	68
7 Sam Warner	67
Fielding double plays	
 1. 11 John Lundquist 	18
1 Isaiah Welckle	11
2 Brock Peterson	10
4. 10 Dan Carlson	9
5. 3 tied at	1
Steal attempts against	
 6 Cody Christensen 	24
8 Sam Carlson	9
3. 30 Jacob Volness	8
4. 19 Connor Kern	6
5. 12 Lukas Hanson	4

2016 MIAC SEASON

2016 MIAC STANDINGS

<u>Team</u>	GP	Rec.	Win%	RF	RA
St. Thomas*^	20	14-6	0.700	136	78
Hamline [^]	20	13-7	0.650	138	106
Saint John's#	^ 20	13-7	0.650	125	114
Saint Mary's^	20	13-7	0.650	129	103
Concordia	20	11-9	0.550	140	127
Gustavus	20	9-11	0.450	96	122
Augsburg	20	9-11	0.450	146	135
Bethel	20	9-11	0.450	116	130
Carleton	20	8-12	0.400	91	122
Macalester	20	6-14	0.300	124	167
St. Olaf	20	5-15	0.250	116	153

^{*} Regular season champion

2016 MIAC PLAYOFFS

Thursday, May 12

Game 1: No. 4 Saint Mary's 7, No. 1 St. Thomas 0 Game 2: No. 2 Saint John's 6, No. 3 Hamline 5

Friday, May 13

Game 3: No. 2 Saint John's 4, No. 4 Saint Mary's 2 Game 4: No. 3 Hamline 7, No. 1 St. Thomas 4 Game 5: No. 4 Saint Mary's 19, No. 3 Hamline 2

Saturday, May 14

Game 6: No. 2 Saint John's 11, No. 4 Saint Mary's 4

Saint John's MIAC Playoff Champion

HITTING

Team	GP	AB	R	Н	2B	3B	HR	RBI	BB	K	SB	CS	AVG	OBP	<u>SLG</u>
Augsburg	38	1223	301	396	76	22	24	274	144	202	22	18	.324	.405	.481
Bethel	38	1229	244	405	80	13	12	223	139	153	23	10	.330	.405	.445
Carleton	40	1265	201	356	76	11	15	174	130	289	16	7	.281	.361	.394
Concordia	39	1280	256	370	90	10	29	233	133	259	30	11	.289	.370	.443
Gustavus	38	1168	200	370	57	7	11	173	92	166	25	16	.317	.384	.406
Hamline	43	1371	371	454	96	12	16	320	158	213	42	13	.331	.430	.454
Macalester	35	1130	225	356	67	13	23	207	106	180	34	9	.315	.384	.458
Saint John's	46	1590	325	518	94	20	32	290	157	230	34	4	.326	.403	.470
Saint Mary's	43	1346	284	409	70	15	25	248	177	268	65	23	.304	.396	.434
St. Olaf	37	1130	191	298	65	4	15	172	137	283	21	7	.264	.354	.368
St. Thomas	40	1247	223	380	74	10	22	203	104	206	48	16	.305	.373	.433

PITCHING

<u>Team</u>	GP	IP	H	R	ER	BB	K	K/G	HR	ERA
Augsburg	38	284.1	402	246	213	100	170	5.38	31	6.74
Bethel	38	295.0	351	208	162	97	233	7.11	27	4.94
Carleton	40	305.0	432	322	256	165	164	4.84	21	7.55
Concordia	39	315.0	386	242	192	141	230	6.57	15	5.49
Gustavus	38	286.2	328	204	173	92	189	5.93	17	5.43
Hamline	43	326.1	399	275	211	173	240	6.62	15	5.82
Macalester	35	266.0	357	233	193	152	164	5.55	18	6.53
Saint John's	46	385.1	436	222	178	113	289	6.75	31	4.16
Saint Mary's	43	347.1	418	229	178	105	210	5.44	27	4.61
St. Olaf	37	280.0	390	260	200	95	131	4.21	28	6.43
St. Thomas	40	313.2	321	172	154	127	303	8.69	11	4.42

[#] Playoff champion

[^] MIAC Playoff qualifier

2016 MIAC SEASON

	17	ГΙ	N.I	
п	ш		IN	G

Isaiah Welckle

Gustavus

RK	Name, School	GP	AB	R		Н	2B	3B	HR	RBI	ВВ	K	SB	CS	AVG	OBP	SLG
1	H Tsutsui, CAR	34	122	36	5	58	13	3	7	26	20	18	5	3	.475	.561	.803
2	W Doll, SMU	43	160) 49	9	70	10	3	4	29	23	9	22	3	.438	.523	.613
3	J Picht, HU	42	152	2 51		65	18	2	2	35	21	17	1	2	.428	.539	.612
4	Castagnetti, MAC	34	118	25	5	49	5	1	1	19	5	18	4	-	.415	.444	.500
5	Brookshaw, AUG	35	123	32	2	51	8	7	5	35	10	23	-	1	.415	.460	.715
6	G Bolte, CAR	30	114	13		47	12	4	1-	18	4	13	3	1	.412	.446	.588
7	J Smith, UST	40	146	6 40)	59	7	4	3	25	16	8	9	6	.404	.476	.568
8	B Marquardt, BU	38	159	39)	63	5	2	-	24	7	16	11	2	.396	.437	.453
9	J Abelson, MAC	28	69	13		27	5	1	-	12	11	8	1	1	.391	.476	.493
10	T Storm, CC	36	100	23	3	39	9	-	2	20	11	21	-	2	.390	.443	.540
11	J Chatfield, GAC	36	131	17		51	12	2	1	26	8	9	3	2	.389	.432	.534
PIT	CHING																
RK	Name, School	G	GS	W	L	SV	/ (CG	IP	H	R	ER	BB	K	K/G	HR	<u>ERA</u>
1	A Kendall, SJU	14	11	8	2	0	1		80.1	77	40	24	18	57	6.39	5	2.69
2	S Scatassa, SMU	13	13	7	2	0	2	<u>-</u>	74.2	63	21	18	23	61	7.35	3	2.17
3	E Veglahn, UST	14	10	6	2	2	3	5	67.0	58	19	18	7	70	9.40	1	2.42
4	T Heitmann, BU	13	10	5	4	0	3	5	66.1	80	37	32	13	63	8.55	2	4.34
4	C Jurek, SJU	16	9	2	2	4	1		66.1	94	50	44	12	43	5.83	6	5.97
4	J Volness, GAC	12	10	5	3	0	3	5	66.1	64	29	24	14	45	6.11	4	3.26
7	J Violetta, CAR	12	11	2	6	0	5	5	61.1	75	45	36	24	51	7.48	7	5.28
8	Bauermeister, HU	13	11	4	2	0	3	5	54.2	44	30	18	30	62	10.21	-	2.96
8	J Brandt, AUG	[1 1]	10	4	2	COO	egi2	te	54.2	72	45	38	20	35	5.76	3	6.26
10	C Kern, GAC	10	8	3	2	1	3	5	53.1	61	37	27	12	30	5.06	2	4.56

2016 ALL-CONFERENCE TEAM

2016 ALL	-CONF	ERE	NC	E TEAM
Name	School	Yr.	Pos.	Hometown/High School
Alex Bauermeister	Hamline	So.	Р	Andover, Minn. / St. Francis
Griffin Bolte	Carleton	So.	OF	Portland, Ore. / Lincoln
Mike Brookshaw	Augsburg	Fr.	2B	Prescott, Wis.
Ben Buerkle	Saint Mary's	Jr.	3B	Roseville, Minn.
Tim Carlson	Concordia	Sr.	DH	Cumberland, Wis.
Willie Doll	Saint Mary's	Sr.	OF	Amherst, Wis.
Logan Hershey	Saint John's	Sr.	SS	Maple Grove, Minn.
Brady Johnson	St. Thomas	Sr.	SS	Andover, Minn.
Andy Julkowski	Augsburg	Sr.	DH	Cedar, Minn. / St. Francis
Joe Keiski	St. Olaf	Fr.	С	Minneapolis, Minn. / Southwest
Alex Kendall	Saint John's	Jr.	Р	St. Cloud, Minn. / Saint John's Prep
Bob Kinne	Saint Mary's	Jr.	OF	St. Paul, Minn. / Cretin-Derham Hall
Nathan Mathwig	Saint Mary's	So.	Р	Woodbury, Minn. / Stillwater Area
Nick McMullen	Macalester	So.	1B	Payson, Ariz.
Dan Moro	Hamline	Sr.	OF	Calgary, Alberta / Vauxhall
Alex Sandahl	Concordia	Sr.	OF	Warroad, Minn.
Steph Scatassa	Saint Mary's	Sr.	Р	Westchester, III. / St. Joseph
Derek Schiebel	Saint John's	Jr.	3B	Apple Valley, Minn. / Eastview
Brandon Schmahl	Augsburg	Sr.	OF	Minneapolis, Minn. / Washburn
Nolan Schoonveld	Hamline	Fr.	Р	Middleton, Wis.
Jake Smith	St. Thomas	So.	OF	Apple Valley, Minn.
Patrick Strey	Saint John's	Sr.	1B	Apple Valley, Minn. / Eastview
Quentin Stuart	Macalester	Jr.	2B	Nashville, Ind. / Indiana Academy
Sam Stuckmayer	St. Olaf	Fr.	OF	Northfield, Minn.
Hayden Tsutsui	Carleton	Sr.	С	Northridge, Calif. / Chatsworth
Eric Veglahn	St. Thomas	Sr.	Р	LaCrescent, Minn.
Esteban Velasco	Bethel	So.	SS	San Diego, Calif. / Bonita Vista
Jack Violetta	Carleton	Sr.	Р	Green Bay, Wis. / Bay Port
Jacob Volness	Gustavus	Sr.	Р	Cokato, Minn. / Howard Lake-W-W
1! \ \ \ \ \ \ - - - - - - -			~ -	ha: 1: ha: / haz 1

2B

Minneapolis, Minn. / Washburn

2016 ALL-DEFENSIVE TEAM

	ZOIO ALI	- /-: -	113		
	Name	School	Yr.	Pos.	Hometown/High School
	Jacob Picht	Hamline	Jr.	1B	Oakdale, Minn. / Tartan
	Zach Gottfredsen	St. Thomas	So.	2B	Mendota Heights, Minn./Henry Sib
	Brock Peterson	Gustavus	So.	3B	Cannon Falls, Minn.
	Esteban Velasco	Bethel	So.	SS	San Diego, Calif. / Bonita Vista
	Willie Doll	Saint Mary's	Sr.	OF	Amherst, Wis.
	Bob Kinne	Saint Mary's	Jr.	OF	St. Paul, Minn. / Cretin-Derham Hall
	Jake Smith	St. Thomas	So.	OF	Apple Valley, Minn.
	Gabe MacDonald	Saint John's	Sr.	С	Minneapolis, Minn. / Benilde
	Tyler Heitmann	Bethel	Sr.	Р	Baldwin, Wis. / Baldwin-Woodville
	Alex Kendall	Saint John's	Jr.	Ρ	St. Cloud, Minn. / Saint John's Prep
ep					

2016 AWARDS

Max Molock Most Valuable Player
Willie Doll, Saint Mary's (Sr., OF, Amherst, Wis.)
Mike Augustin Pitcher-of-the-Year
Eric Veglahn, St. Thomas (Sr., P, LaCrescent, Minn.)
Rookie-of-the-Year
Mike Brookshaw, Augsburg (Fr., 2B, Prescott, Wis.)
Jim Dimick Coach-of-the-Year
Jim Weyandt, Hamline (4th season)

ALL-TIME SEASON RECORDS

BATTING	DECU	DUC	Alan Woitas	128	2009	Daniel Carlson	43	2016	Aaron Madson	9	2004
	KECU	כעא	Mike DesLauriers	127	2006	Tom Ramy	42	2001	Shea Roehrkasse	9	2006
BATTING AVERAGE			Shea Roehrkasse	127	2007	Pat Siering	42	2007	Alan Woitas	9	2009
Player	No.	<u>Year</u>	Brad Mazer	126	2000	Wade Vrieze	42	2005	Tory Herman	9	2009
Landon Rathmann	.505	1997	Ben Sherer	126	2005	Alan Woitas	41	2010			
Dave Hultgren	.493	1992	Tory Herman	126	2009	Tim Miller	41	2010	TRIPLES		
Tony Konicek	.484	2006	Chris Swansson	125	1997	Erick Hoberg	41	2001	Player	No.	<u>Year</u>
Brad Mazer	.478	2002	Brandon Burmeister	125	2002	Dalton Mattson	41	2015	Brian Sorum	6	1997
Tim Schwartz	.476	1989	Nate Ruff	125	2007	Tim Schwartz	40	1989	Ty Kaus	6	2007
Brad Mazer	.460	2000	Shea Roehrkasse	125	2008	Chris Swansson	40	1998	Tyler Vrieze	5	2004
Tony Konicek	.452	2007	Garrett Fuchs	125	2015	Chris Swansson	40	1999	Tony Konicek	5	2004
Kyle Rains	.452	2010				Ben Sherer	40	2006	Tony Konicek	5	2007
Bill Soule	.447	1980	HITS			Nate Ruff	40	2007	Cody Sukalski	5	2011
Jim Halvarson	.438	1982	Players	No.	Year				Drew Block	5	2012
Tony Konicek	.433	2004	Tony Konicek	74	2004	DOUBLES			Marc Illies	4	1985
Wade Vrieze	.429	2005	Ben Sherer	65	2004	Player	No.	Year	Dan Dohmeier	4	1984
Jim Mortinsen	.426	1980	Brad Mazer	64	2002	Brad Mazer	18	2002	Dave Hultgren	4	1992
Mike DesLauriers	.415	2007	Byrant Rogness	64	2004	Ben Sherer	17	2004	Tim Schwartz	4	1988
Dan Dohmeier	.414	1986	Tony Konicek	59	2006	Tony Konicek	16	2006	Brad Meyer	4	1995
Tom Illies	.412	1985	Mike DesLauriers	59	2007	Tony Konicek	15	2007	Trent Larson	4	2003
Ben Sherer	.409	2004	Brad Mazer	58	2000	Chris Swansson	15	1998	Wade Vrieze	4	2006
Chris Swansson	.408	1997	Tony Konicek	56	2007	Tom Ramy	15	2001	Pat Siering	4	2008
Dave Pfeiffer	.407	1978	Ash Larsen	54	2004	Brad Mazer	14	2001	Garrett Fuchs	4	2015
Jim Mortinsen	.405	1979	Landon Rathmann	53	1997	Tony Konicek	14	2004	darreterations	•	2013
Doug Moran	.404	1976	Tyler Vrieze	53	2004	Chris Swansson	13	1997	HOME RUNS		
			Ty Kaus	52	2007	Wade Vrieze	13	2006	Player	No.	Year
AT BATS			Andrew Woitas	52	2010	Ben Sherer	12	2006	Brad Mazer	14	2002
<u>Player</u>	No.	<u>Year</u>	Chris Swansson	51	1997	Dave Hultgren	12	1991	Bill Soule	11	1980
Tony Konicek	171	2004	Josh Chatfield	51	2016	Brad Mazer	12	2000	Landon Rathmann	10	1998
Bryant Rogness	162	2004	Aaron Madson	50	2004	Bryant Rogness	12	2004	Brad Mazer	10	2000
Aaron Madson	159	2004	Shea Roehrkasse	50	2007	Ash Larsen	12	2004	Tony Konicek	10	2007
Ben Sherer	159	2004	Isaiah Welckle	50	2016	Josh Chatfield	12	2016	Jay Soule	9	1980
Ash Larsen	150	2004	Garrett Fuchs	49	2015	Landon Rathmann	11	1998	Landon Rathmann	8	1997
Aaron Madson	149	2006	Aaron Madson	48	2006	Josh Brix	11	2000	Tony Konicek	8	2004
Mike DesLauriers	142	2007	Josh Chatfield	48	2015	Josh Brix	10	1997	Ben Sherer	8	2004
Mike DesLauriers	138	2009	Alan Woitas	47	2009	Brad Meyer	10	1997	Tony Konicek	8	2004
Josh Chatfield	137	2015	Josh Brix	46	2000	Tim Schwartz	10	1989	Brad Meyer	7	1997
Isaiah Welckle	137	2016	Brandon Burmeister	46	2002	Brad Mazer	10	1999	Tom Illies	6	1986
Daniel Carlson	137	2016	Mike DesLauriers	46	2002	Adam Beers	10	2000	Rod Swenson	6	1997
Alan Woitas	134	2010	Mike DesLauriers	45	2006	Joe Thorvig	10	2002	Brad Mazer	6	1999
Brad Mazer	134	2002	Ben Sherer	45	2005	Ty Kaus	10	2002	Tom Ramy	6	2002
Ash Larson	134	2005	Brad Mazer	45	2003	Shea Roehrkasse	10	2007	Tom Ramy	6	2002
Bryant Rogness	133	2003	Brad Meyer	44	1997	Sam Warner	10	2016	IOIII Kaiiiy	U	2003
Tim Miller	131	2010	Shea Roehrkasse	44	2008	Tim Schwartz	9	1990	RBI		
Josh Chatfield	131	2016	Brad Mazer	43	1999	Brad Baker	9	1980	Player	No.	Voar
Ben Sherer	130	2006	Shea Roehrkasse	43	2006	Dave Windschitl	9	1994	Tony Konicek	55	<u>Year</u> 2007
	IJV			47	2000	Pare Miliascilli	J	1774	IOITY NOTIFICEN	ענ	ZUU1
Tv Kaus					2000	Prad Mouor	0	1005	Tony Konicol		2004
Ty Kaus Shea Roehrkasse	130	2007	Mike DesLauriers	43	2008	Brad Meyer	9	1995 1000	Tony Konicek	54	2004
Ty Kaus Shea Roehrkasse Nate Ruff					2008 2008 2012	Brad Meyer Josh Brix Trent Larsen	9 9 9	1995 1999 2003	Tony Konicek Tony Konicek Ben Sherer		2004 2006 2004

17

ALL-TIME SEASON RECORDS

RBI Continued			Tony Konicek	38	2007	STOLEN BASES			Max Laureano	70	2012
Landon Rathmann	44	1997	Aaron Madson	36	2006	<u>Player</u>	No.	Year	Trent Larson	69	2002
Brad Meyer	40	1997	Tim Miller	37	2010	Chris Swansson	22	1999	Brad Toft	68	1987
Landon Rathmann	39	1998	Brad Mazer	36	2002	Steve Swansson	17	1978	Bryant Rogness	68	2001
Brad Mazer	39	2000	Ty Kaus	35	2007	Mike Glynn	17	1993	Aaron Madson	67	2005
Brad Mazer	37	2002	Brad Meyer	35	1997	Chris Swansson	17	1997	Aaron Madson	66	2006
Bill Soule	36	1980	Aaron Madson	33	2004	Marc Illies	15	1985	Alan Woitas	65	2010
Jay Soule	35	1980	Ash Larson	33	2005	Tim Miller	14	2010	Brian Sorum	65	1997
Brad Mazer	34	1999	Pat Siering	33	2007	Chris Barnick	14	1997	Rob Melin	64	1988
Brad Mazer	34	2001	Trent Larson	33	2003	Brian Sorum	12	1997	Max Fidler	64	2013
Bryant Rogness	34	2004	Marc Illies	33	1985	Garrett Fuchs	12	2015	Ted Johnson	63	1995
Ben Sherer	33	2005	Daniel Carlson	33	2016	Brad Toft	11	1987			
Ash Larsen	33	2004	Chris Swansson	32	1998	Landon Rathmann	11	1997	PUT OUTS		
Dave Pfieffer	31	1978	Bryant Rogness	32	2003	Chris Barnick	11	1998	Player	No.	Year
Rod Swenson	31	1997	Nate Ruff	31	2007	Chris Swansson	11	1998	Pat Siering	299	2008
Pat Siering	31	2007	Steve Swansson	31	19 <mark>78</mark>	Aaron Madson	11	2003	Erick Hoberg	281	2001
Tom Illies	30	1985	Erik Sveen	31	2012				John Lundquist	274	2016
Brad Baker	30	1980	Alan Woitas	30	2010	PITCHING	/		Ben Sherer	273	2004
Dan Dohmeier	30	1985	Ben Sherer	30	2005		•		Pat Siering	263	2007
Josh Brix	30	2000	Bill Soule	30	1980	DEFENSE	RECO	IRDS	Dalton Mattson	254	2015
Shea Roehrkasse	30	2006	Brad Mazer	30	1999	ASSISTS		INDU	Tom Ramy	240	2003
Garrett Fuchs	30	2015	Colin Sehnert	30	1999	Player	No.	Year	Garret Fuchs	240	2014
						Mike DesLauriers	124	2009	Alan Woitas	239	2009
BASE ON BALLS			SACRIFICE HITS			Joe Thorvig	118	2003	Drew Block	237	2012
Player	No.	Year	Player	No.	Year	Daniel Carlson	117	2016	Ben Sherer	231	2005
Steve Swansson	36	1980	Joe Thorvig	10	2001	Mike DesLauriers	106	2008	Drew Block	230	2013
Steve Swansson	32	1978	Jeff Sell	9	1989	Daniel Carlson	105	2015	Mike Holman	224	2004
Jay Soule	29	1978	Pete Burkstrand	9	1998	Joe Thorvig	101	2002	Josh Kramer	219	1999
Brad Baker	28	1978	Brad Meyer	7	1996	Mike DesLauriers	95	2002	Erick Hoberg	218	2002
Marc Illies	27	1985	Joe Thorvig	7	2000	Aaron Madson	92	2007	Brad Mazer	213	2002
Jay Soule	25	1980	Brad Mazer	7	2001	Brian Sorum	91	1996	Jeff Couchman	209	1995
Brad Baker	24	1980	Tom Ramy	7	2001	Nate Ruff	91	2008	Drew Block	197	2010
Tim Miller	24	2010	Jon R <mark>asching</mark>	6	1985	Mike DesLauriers	90	2006	Brad Mazer	194	2001
Brad Meyer	24	1997	Rob <mark>Melin</mark>	6	1988	Danny Carlson	90	2014	Rod Swenson	190	1997
Marc Illies	23	1983	Jo <mark>e Thorvig</mark>	6	1999	Trent Larson	84	2003	Shea Roehrkasse	190	2006
Mike Frandsen	23	1991	Tyler Vrieze	6	2001	Nate Ruff	81	2007	Dave Muetzel	188	1993
			Eric Nelson	5	1984	Isaiah Welckle	81	2016	Kent Golberg	184	1980
RUNS SCORED			Tim Illies	5	1985	Joe Thorvig	80	2000	Scott Benjamin	181	2011
Player	No.	<u>Year</u>	Rick Espeset	5	1992	Bryant Rogness	80	2004	Brad Mazer	174	2000
Bryant Rogness	53	20 <mark>04</mark>	Jeff Couchman	5	1996	Brock Peterson	80	2016	Mike Holman	174	2005
Tony Konicek	45	2004	Blake Malloy	5	1999	Bryant Rogness	77	2003	Dan Dohmeier	172	1985
Chris Swansson	43	1997	Colin Sehnert	5	1999	Michael Holbrook	77	2011	Chris Barnick	172	1998
Brad Mazer	43	2000	Blake Malloy	5	2000	Nate Ruff	76	2009	Shea Roehrkasse	172	2008
Trent Larson	41	2004	Erick Hoberg	5	2001	Joe Thorvig	72	1999	Rod Swenson	168	1996
Tyler Vrieze	41	2004	Trent Larson	5	2001	Cody Sukalski	72	2011	Jason Borchardt	167	1994
Steve Swansson	40	1980	Bryant Rogness	5	2001	Brad Baker	71	1980	Kent Golberg	160	1979
Ben Sherer	40	2004	Joe Thorvig	5	2002	Pete Burkstrand	71	1998			
Mike DesLauriers	40	2007	Aaron Madson	5	2006	Trent Larson	71	2004			
Alan Woitas	39	2009	Michael Holbrook	5	2011	Taylor Fish	70	2011			
						Taylor FISH	70	2011			

ALL-TIME SEASON RECORDS

STRIKEOUTS			Jacob Volness	10	2016	Jamie Strey	11	1985	Dennis Teske	58	1971
Player	No.	<u>Year</u>	Brad Baker	9	1980	Bruce Ensrud	11	1988	Nels Jacobson	58	1984
Mike Fritz	56	2003	Steve Musser	9	1981	Joel Daniels	11	1989	Kellan Euerle	58	2012
Andy Schmidt	56	2005	Gary Distel	9	1983	Rod Swenson	11	1998			
Justin Newman	55	1995	Nels Jacobson	9	1984	Evan Molde	11	2000	PITCHING VICTORIES		
Rod Swenson	55	1998	Nels Jacobson	9	1985	Mike Fritz	11	2003	Player	No.	Year
Steve Musser	54	1981	Dan Dohmeier	9	1986	Jake Hauck	11	2001	Jay Soule	11	1980
Michael Strelow	52	2015	Erik Hanson	9	1987	Trent Larson	11	2004	Doug Brinkman	8	1971
Rod Swenson	49	1997	Bruce Ensrud	9	1987	Kraig Olson	11	2007	Brad Baker	8	1980
Rod Swenson	49	1999	Mike Jensen	9	1997	Cody Sukalski	11	2008	Josh Spitzack	8	2006
Mike Fritz	49	2002	Rod Swenson	9	1997	Cody Sukalski	11	2010	Andy Schmidt	7	2005
Erik Hansen	48	1987	Jesse Retzer	9	2001	Sam Carlson	11	2016	Steve Musser	7	1981
Bruce Ensrud	47	1987	Mike Fritz	9	2002	Casey Lewandoski	11	2016	Rod Swenson	7	1998
Nels Jacobsen	47	1984	Mike Fritz	9	2003	Jacob Braun	11	2016	Dennis Teske	6	1971
Josh Spitzack	46	2006	Josh Spitzak	9	2005				Jay Soule	6	1978
Brad Baker	46	1979	Dave Wold	9	2006	PITCHING SAVES			Brad Baker	6	1978
Kellan Euerle	46	2012	Dave Wold	9	2008	<u>Pla</u> yer	No.	<u>Year</u>	Brian Engel	6	1979
Grant Soderberg	46	2012	Brandon Knoll	9	2009	Adam Roberts	4	2003	Bruce Ensrud	6	1986
Grant Soderberg	45	2013	Alan Woitas	9	2010	Robb Gamm	3	1984	Bruce Ensrud	6	1987
Jacob Volness	45	2016	Cody Sukalski	9	2011	Marc Illies	3	1985	Mike Fritz	6	2001
Brad Baker	44	1978	Grant Soderberg	9	2013	Carl Dedolph	3	1998	John Schaffler	6	2002
Jamie Strey	44	1984				John Schaffler	3	2001	Mike Fritz	6	2003
			PITCHING APPEARA	NCES		Chad Schnettler	3	2007	Andrew Hoffer	6	2007
ERA (7 INN.)			Player	No.	Year	Christopher Kelly	3	2015			
Player	No.	Year	Andy Schmidt	16	2004	John Hermann	2	1978			
Taylor Fish	0.29	2011	Ryan Michaelis	16	2008	Charlie Cicalello	2	2007			
Josh Spitzack	0.73	2003	Darren Strafelda	15	1994	Paul Obinger	2	1978			
Nate Slinde	1.38	1995	Tim Peterson	14	1983	Tom Bjork	2	1981			
Doug Brinkman	1.46	1971	Adam Roberts	14	2002	Da <mark>rren Strafelda</mark>	2	1994			
John Schaffler	1.46	2002	Andy Schmidt	14	2005	Justi <mark>n Newman</mark>	2	1995			
Adam Roberts	1.53	2003	Josh Spitzack	14	2006	Trent <mark>Larson</mark>	2	2004			
Bruce Ensrud	1.59	1987	Derek E <mark>ddie</mark>	14	2009	Charlie <mark>Cicalello</mark>	2	2008			
Mick Goudy	1.62	1968	Christ <mark>opher Kelly</mark>	14	2015	Chad Sch <mark>nettler</mark>	2	2008			
Stan Fredrickson	1.66	1969	Cha <mark>rlie Cicalello</mark>	13	2007	Sam Carlson	2	2016			
Dave Pfieffer	1.67	1975	Adam Roberts	13	2003						
Matt Musta	1.69	2005	Mike Jensen	13	1995	INNINGS PITCHED					
Jay Soule	1.70	1980	Bruce Ensrud	12	1987	<u>Player</u>	No.	<u>Year</u>			
John Schaffler	1.72	2001	Justin Newman	12	1995	Josh Spitzack	75	2006			
Rod Swenson	1.78	1997	Rod Swenson	12	1999	Brad Baker	69	1980			
Jake Hauck	1.84	2002	John Schaffler	12	2001	Mike Fritz	66.1	2003			
			Andy Schmidt	12	2006	Jacob Volness	66.1	2016			
PITCHING STARTS			Chad Schnettler	12	2007	Jay Soule	66	1980			
Player	No.	Year	Chad Schnettler	12	2008	Steve Musser	65	1981			
Rod Swenson	12	1999	Charlie Cicalello	12	2008	Rod Swenson	64	1999			
Jay Soule	11	1980	Jacob Volness	12	2016	Rod Swenson	63.1	1998			
Josh Spitzack	11	2006	Brad Baker	11	1979	Doug Brinkman	62	1971			
Rod Swenson	10	1998	Jay Soule	11	1980	Andy Schmidt	60.2	2005			
Rod Swenson Mike Fritz Kellan Euerle		1998 2001 2012	Jay Soule Brad Baker Steve Musser		1980 1980 1981	Andy Schmidt Justin Newman Josh Spitzak	60.2 58.1 58.1	2005 1995 2005			

ALL-TIME CAREER RECORDS

BATTING I	DEC	UDDC	Shea Roehrkasse	397	2005-08	Dave Hultgren	108	1989-92	Dan Dohmeier	7	1983-86
	KEU	UKD2	Joe Thorvig	396	1999-02	Brian Sorum	105	1996-99	Marc Illies	7	1982-85
BATTING AVERAGE			Garrett Fuchs	386	2012-15	Joe Thorvig	105	1999-02	Brad Meyer	7	1995-97
Player	No.	Years	Tom Ramy	385	2000-03	Tim Miller	105	2010-P	Brad Mazer	7	1999-02
Tony Konicek	.440	2004-07	Sam Warner	377	2013-16	Colin Sehnert	104	1997-00	Alan Woitas	7	2007-10
Brad Mazer	.421	1999-02	Dan Carlson	370	2014-P	Tory Herman	104	2007-10	Cody Sukalski	7	2008-11
Dan Dohmeier	.392	1983-86	Ty Kaus	367	2005-08	Erick Hoberg	103	1999-02	Tom Illies	6	1983-86
Dave Hultgren	.390	1989-92	Chris Barnick	364	1996-99	Andy Schmidt	102	2003-06	Kevin Dreier	6	1984-87
Landon Rathmann	.386	1995,97-98	Brian Sorum	362	1996-99	Dan Carlson	102	2014-P	Dave Hultgren	6	1989-92
Mike DesLauriers	.366	2006-09	Alan Woitas	353	2007-10				Trent Larson	6	2001-04
Wade Vrieze	.364	2004-07	Tory Herman	347	2007-10	DOUBLES			Tyler Vrieze	6	2001-04
Ben Sherer	.361	2003-06	Tim Miller	344	2010-13	Player	No.	Years			
Shea Roehrkasse	.358	2005-08	Josh Chatfield	343	2014-P	Brad Mazer	54	1999-02	HOME RUNS		
Chris Swansson	.349	1996-99	Bryant Rogness	341	2001-04	Tony Konicek	53	2004-07	<u>Player</u>	No.	<u>Years</u>
Ty Kaus	.349	2005-08	Tim Schwartz	333	1987-9 <mark>0</mark>	Chris Swansson	43	1996-99	Brad Mazer	35	1999-02
Jim Mortinsen	.348	1978-81	Andy Schmidt	332	200 <mark>3-06</mark>	Ben Sherer	41	2003-06	Tony Konicek	31	2004-07
Josh Chatfield	.344	2014-P	Colin Sehnert	330	19 <mark>97-00</mark>	Josh Brix	38	1997-00	Landon Rathmann	18	1995,97-98
Ash Larsen	.343	2002-05	Erick Hoberg	317	1999-02	Bryant Rogness	38	2001-04	Tom Illies	16	1983-86
Tim Schwartz	.339	1987-90	Taylor Fish	313	2009-12	Ash Larsen	27	2002-05	Tom Ramy	16	2000-03
Bryant Rogness	.338	2001-04	Isaiah Welckle	307	2014-P	Tom Ramy	27	2000-03	Joe Thorvig	14	1999-02
Paul Jokela	.336	1973-76	Brad Meyer	304	1995-97	Joe Thorvig	26	1999-02	Ben Sherer	14	2003-06
Garrett Fuchs	.332	2012-15				Shea Roehrkasse	26	2005-08	Josh Brix	13	1997-00
Brandon Burmeister		2001-02	HITS			Dave Hultgren	25	1989-92	Tyler Vrieze	12	2001-04
Erick Hoberg	.325	1999-02	<u>Player</u>	No.	Years	Brad Meyer	24	1995-97	Bill Soule	11	1980
Jay Soule	.324	1977-80	Tony Konicek	228	2004-07	Erick Hoberg	24	1999-02	Jay Soule	10	1977-80
Josh Brix	.324	1997-00	Brad Mazer	210	1999-02	Tyler Vrieze	24	2001-04	Steve Koble	10	1981-84
Pat Siering	.321	2005-08	Mike DesLauriers	193	2006-09	Wade Vrieze	24	2004-06	Aaron Madson	10	2003-06
Max Fidler	.320	2012-15	Ben Sherer	183	2003-06	Jo <mark>sh Chatfield</mark>	24	2014-P			
Robby Wiens	.319	2005-08	Ash Larsen	174	2002-05	Aa <mark>ron Madson</mark>	23	2003-06	RBI		
Erik Sveen	.319	2009-12	Bryant Rogness	170	2001-04	Tim S <mark>chwartz</mark>	23	1987-90	Player	No.	Years
Tyler Vrieze Dave Pfieffer	.318 .317	2001-04 1975-78	Chris Swansson	166	1996-99	Blake Malloy	21	1997-00	Tony Konicek	178	2004-07
Steve Olsonoski	.317	1972-76	Aaron Madson	165	2003-06	Mike De <mark>sLauriers</mark>	21	2006-09	Brad Mazer	144	1999-02
216A6 OIZOHOZKI	.31/	1972-73	Shea Roehrkasse	142	2005-08	Chris Barn <mark>ick</mark>	20	1996-99	Ben Sherer	109	2003-06
AT BATS			Tim Miller	141	2010-13	Tory Herman	20	2007-10	Aaron Madson	95	2003-06
Player	No.	Years	Josh Brix	138	1997-00	Pat Siering	19	2005-08	Pat Siering	93	2005-08
Aaron Madson	554	2003-06	Tyler Vrieze	132	2001-04	Ty Kaus	19	2005-08	Chris Swansson	88	1996-99
Mike DesLauriers	527	2006-09	Ty Kaus	128	2005-08	Garrett Fuchs	19	2012-15	Ash Larsen	86	2002-05
Tony Konicek	518	2004-07	Andrew Woitas	128	2007-10	Mike Holman	18	2002-05	Tom Ramy	86	2000-03
Ash Larsen	508	2002-05	Garrett Fuchs	128	2012-15	Trent Larson	18	2001-04	Landon Rathmann	84	1995,97-98
Ben Sherer	507	2003-06	Trent Larson	127	2001-04	TDIDLEC			Josh Brix	83	1997-00
Bryant Rogness	503	2001-04	Pat Siering	127	2005-08	TRIPLES	Ma	Voors	Shea Roehrkasse	81	2005-08
Brad Mazer	499	1999-02	Nate Ruff	123	2006-09	Player	No.	Years 2004 07	Bryant Rogness	80	2001-04
Chris Swansson	475	1996-99	Scott Benjamin	121	2011-14	Tony Konicek Garrett Fuchs	12	2004-07 2012-15	Joe Thorvig	78 76	1999-02
Tim Miller	453	2010-13	Tom Ramy	119 110	2000-03 2014-P		11	1996-99	Dan Dohmeier	76 75	1983-86
Nate Ruff	427	2006-09	Josh Chatfield Chris Barnick	118 114	2014-P 1996-99	Brian Sorum	9	2005-08	Jay Soule Erick Hoborg	75 74	1977-80 1999-02
Josh Brix	426	1997-00		114 117		Ty Kaus			Erick Hoberg		
Trent Larsen	415	2001-04	Tim Schwartz Alan Woitas	113	1987-90 2007-10	Pat Siering Tim Schwartz	9	2005-08 1987-90	Brad Baker	72	1977-80
Tyler Vrieze	415	2001-04	Dan Dohmeier	109 108	2007-10 1983-86	Drew Block	8 8	2010-13			
Andrew Woitas	410	2007-10	שמוז שטווווופופו	100	1703-00	DIEW DIOCK	O	2010-13			
	-										

ALL-TIME CAREER RECORDS

BASE ON BALLS			Taylor Fish	11	2009-12	Josh Brix	133	1997-00	PUT OUTS		
Player	No.	<u>Years</u>	Eric Nelson	10	1981-84	Tom Ramy	132	2000-03	Player	No.	Years
Steve Swansson	89	1978-80	Rick Espeset	10	1989-92	Brian Sorum	130	1996-99	Brad Mazer	728	1999-02
Jay Soule	82	1977-80	Brad Meyer	10	1995-97	Shea Roehrkasse	130	2005-08	Ben Sherer	699	2003-06
Brad Baker	81	1977-80	Landon Rathmann	10	1995,97-98	Nate Ruff	130	2006-09	Pat Siering	696	2005-08
Marc Illies	74	1982-85	Chris Swansson	10	1996-99	Ty Kaus	128	2005-08	Drew Block	696	2010-13
Chris Swansson	74	1996-99	Josh Brix	10	1997-00	Sam Warner	125	2013-16	Erick Hoberg	635	1999-02
Steve Koble	69	1981-84	Bryant Rogness	10	2001-04	Scott Benjamin	124	2011-14	Shea Roehrkasse	563	2005-08
Tim Schwartz	59	1987-90	Aaron Madson	10	2003-06	Alan Woitas	123	2007-10	Mike Holman	538	2002-05
Pat Siering	56	2005-08	Mike DesLauriers	10	2006-09	Taylor Fish	123	2009-12	Brent Erickson	469	1981-84
Rob Melin	55	1985-88	Time Destauriers	10	2000 05	Chris Barnick	122	1996-99	Josh Kramer	455	1998-00
Trent Larson	52	2001-04	STOLEN BASES			Andy Schmidt	122	2003-06	Mike Halverson	433	1989-92
Scott Golberg	52	1978-81	Player	No.	Years	Erick Hoberg	117	1999-02	Chris Barnick	402	1996-99
Brad Mazer	51	1999-02	Chris Swansson	56	1996-99	Mike Holman	117	2002-05	David Tranvik	391	2011-14
Nate Ruff	51	2006-09	Marc Illies	43	1982-85	Colin Sehnert	114	1997-00	Tom Ramy	386	2000-03
Nute Kull	<i>J</i> 1	2000 03	Chris Barnick	40	1996-99	Blake Malloy	113	1997-00	Rod Swenson	378	1996-99
RUNS SCORED			Brian Sorum	35	199 <mark>6-99</mark>	Tory Herman	113	2007-10	Sam Warner	372	2013-16
Player	No.	Years	Bryant Rogness	32	2001-04	Tim Schwartz	112	1987-90	Alan Woitas	352	2007-10
Tony Konicek	135	2004-07	Tim Schwartz	30	1987-90	IIIII SCIIWai tz	ΠZ	1301-30	Kent Golberg	344	1978-81
Brad Mazer	135	1999-02	Aaron Madson	30	2003-06	DITCHING	- /		David Tranvik	334	2011-14
Chris Swansson	125	1996-99	Mike DesLauriers	26	2005-00	PITCHING	1/		Dan Dohmeier	320	1983-86
Bryant Rogness	123	2001-04	Steve Swansson	25	1977-80	DEFENSE	-	UDDC	Cody Christensen	318	2013-16
Mike DesLauriers	116	2006-09	Jim Mortinson	25	1977-80		KEC	כעאט	Ash Larsen	309	2002-05
Ash Larsen	112	2000-09	Brad Meyer	23	1995-97	ASSISTS			Tony Konicek	275	2002-03
Steve Swansson	112	1977-81	Ty Kaus	23	2005-08	Player	No.	<u>Years</u>	Chris Swansson	267	1996-99
Ben Sherer	112	2003-06	Tim Miller	23	2003-08	Mike DesLauriers	415	2006-09	Nate Ruff	243	2006-09
Aaron Madson	103	2003-06	Tom Illies	22	1983-86	Joe Thorvig	371	1999-02	Tom Illies	243	1983-86
	103	2003-00	Paul Petterson	22	1980-83	Dan Carlson	329	2014-P		231	2001-04
Trent Larson		1997-00				Na <mark>te Ruff</mark>	288	2006-09	Bryant Rogness	229	1997-00
Josh Brix	99 06		Colin Sehnert	22	1997-00	Tre <mark>nt Larson</mark>	288	2001-04	Colin Sehnert		
Tyler Vrieze	96 05	2001-04	Brad Mazer	21	1999-02	Brya <mark>nt Rogness</mark>	281	2001-04	Randy Stuckey	224	1980-83
Tim Schwartz	95	1987-90	Tim Miller	21	2010-13	Aaron <mark>Madson</mark>	270	2003-06	CTDIVEOUTC		
Brad Baker	90	1978-80	Ash Larsen	20	2002-05	Brian So <mark>rum</mark>	232	1996-99	STRIKEOUTS	M.	V
Ty Kaus	90	2005-08	CAMEC DI AVED			Taylor Fish	186	2009-12	<u>Player</u>	No.	Years
Alan Woitas	89	2007-10	GAMES PLAYED	M.	V	Rob Melin	178	1985-88	Mike Fritz	177	2000-03
Tim Miller	88	2010-13	<u>Player</u>	No.	Years oc	Tory Herman	178	2007-10	Rod Swenson	175	1996-99
Colin Sehnert	87	1997-00	Aaron Madson	158	2003-06	Colin Sehnert	160	1997-00	Josh Spitzak	142	2003-06
Nate Ruff	86	2006-09	Ben Sherer	156	2003-06	Blake Malloy	155	1997-00	Bruce Ensrud	141	1987-90
Jay Soule	82	1977-80	Ash Larsen	154	2002-05	Isaiah Welckle	150	2014-P	Andy Schmidt	130	2003-06
Pat Siering	81	2005-08	Bryant Rogness	152	2001-04	Cody Sukalski	143	2008-11	Nels Jacobson	127	1982-85
CACDIFICE IIITC			Tyler Vrieze	152	2001-04	Max Laureano	138	2010-13	Trent Larson	111	2001-04
SACRIFICE HITS			Mike DesLauriers	150	2006-09	Rick Espeset	137	1989-92	John Schaffler	109	2000-03
<u>Player</u>	No.	<u>Years</u>	Tony Konicek	148	2004-07	Eric Nelson	135	1981-84	Jay Soule	108	1977-80
Joe Thorvig	17	1999-02	Brad Mazer	145	1999-02	Tom Carlson	124	1983-86	Brad Baker	100	1977-79
Blake Malloy	15	1997-00	Joe Thorvig	141	1999-02	Brad Toft	121	1985-88	Dave Wold	98	2005-08
Rob Melin	14	1985-88	Andrew Woitas	141	2007-10	Jay Soule	116	1977-80	Cody Sukalski	98	2008-11
Mike Holman	13	2002-05	Trent Larson	139	2001-04	Jim Mortinsen	116	1978-81	Kellan Euerle	95	2011-13
Jeff Sell	12	1988-90	Chris Swansson	139	1996-99	Alan Woitas	114	2007-10	Carl Gieser	92	1979-82
Trent Larson	11	2001-04	Pat Siering	139	2005-08	Dave Hultgren	112	1989-92	Mike Jensen	91	1994-97
Brad Mazer	11	1999-02	Tim Miller	137	2010-13	Tim Schwartz	106	1987-90	Grant Soderberg	91	2012-P

ALL-TIME CAREER RECORDS

Steve Musser	90	1981-82	Adam Roberts	38	2000-03
FDA (7 INN.)			Dave Wold	37 75	2005-08
ERA (7 INN.)	No	Voors	Joel Daniels John Schaffler	35 34	1989-92 2000-03
<u>Player</u> Brad Baker	No. 2.33	<u>Years</u> 1978,80	Chad Schnettler	34 33	2005-08
	2.55	1976,60		32	1977-80
Jay Soule Bruce Ensrud	2.61	1977-00	Jay Soule	32 32	2008-11
	2.65	1987-90	Cody Sukalski Jacob Volness	32	2008-11
Mike Dunphy Rod Swenson	2.68	1971-74	Nels Jacobson	31	1982-85
Grant Soderberg	2.69	2012-15	Evan Molde	31	1902-05
Charlie Cicalello	2.09	2005-08	Nate Slinde	31	1997-00
Steve Musser	2.73	1981-82	Charlie Cicalello	31 31	2005-08
Josh Spitzack	2.74	2003-06	Derek Eddie	31	2005-06
Andy Schmidt	2.74	2003-00	Grant Soderberg	31 31	2007-10
Alluy Sciilliut	2.03	2003-00	Tim Peterson	30	1980-83
PITCHING STARTS			Kraig Olson	30 30	2005-08
Player	No.	Years	Brandon Knoll	30 30	2006-09
Mike Fritz	36	2000-03	Ryan Michaelis	30 30	2000-09
Rod Swenson	34	1996-99	Erik Hansen	29	1985-88
Josh Spitzak	33	2003-06	Trent Larson	29	2001-04
Cody Sukalski	32	2003-00	Jesse Retzer	29	1997-00
Grant Soderberg	31	2008-11	Jesse Kerzei	23	1337-00
Nels Jacobson	27	1982-85	PITCHING SAVES		
Bruce Ensrud	26	1987-90	Players	No.	Years
Dave Wold	25	2005-08	Chad Schnettler	5	2005-08
Erik Hansen	24	1985-88	Adam Roberts	5	2000-03
Trent Larson	24	2001-04	Carl Dedolph	4	1998-99
Kellan Euerle	21	2011-13	Charlie Cicalello	4	2005-08
Gary Distel	20	1981-84	Robb Gamm	3	1984
Brandon Knoll	20	2006-09	Marc Illies	3	1985
Jake Hauck	19	2001-04	Dave Hultgren	3	1989-92
Paul Anderson	18	1988-90	John Schaffler	3	2000-03
Nate Slinde	18	1995-98	Andy Schmidt	3	2003-06
Andy Schmidt	18	2003-06	Andy Schilliat	J	2003 00
Carl Gieser	17	1979-82	INNINGS PITCHED		
Joel Daniels	17	1989-92	Player	No.	Years
Jeremy Krumwiede	17	1996-99	Josh Spitzak	225.0	2003-06
John Schaffler	17	2000-03	Mike Fritz	222.2	2000-03
Kraig Olson	17	2005-08	Rod Swenson	206.1	1996-99
radig 0.50m	.,	2003 00	Grant Soderberg	193.2	2012-15
PITCHING APPEARAN	CES		Jay Soule	191	1977-80
Player	No.	<u>Years</u>	Cody Sukalski	190	2008-11
Andy Schmidt	44	2003-06	Bruce Ensrud	187	1987-90
Josh Spitzak	44	2003-06	Andy Schmidt	154	2003-06
Cody Sukalski	42	2008-11	Nels Jacobson	149	1982-85
Bruce Ensrud	41	1987-90	Dave Wold	142.2	2005-08
Rod Swenson	40	1996-99	Brad Baker	142	1977-80
Mike Fritz	40	2000-03	Joel Daniels	140	1989-92
Mike Jensen	39	1994-97	Erik Hansen	137	1985-88
-		-			

PITCHING VICTORIES		
Player	No.	Years
Jay Soule	23	1977-80
Josh Spitzak	22	2003-06
Bruce Ensrud	21	1987-90
Mike Fritz	20	2000-03
Andy Schmidt	17	2003-06
Rod Swenson	17	1996-99
Brad Baker	15	1977-80
Doug Brinkman	13	1969-72
<mark>Da</mark> ve Wold	13	2005-08
Cody Sukalski	13	2008-11
<mark>Nels J</mark> acobson	11	1982-85
<mark>Erik Ha</mark> nsen	11	1985-88
Jeremy Krumwiede	11	1996-99
John Schaffler	10	2000-03
Steve Musser	10	1981-82
Joel Daniels	10	1989-92
Charlie Cicalello	10	2005-08

135

133

125.1

125

2001-04

2011-13

1995-98

1994-97

Trent Larson

Kellan Euerle

Nate Slinde

Mike Jensen

ALL-TIME COACHING YEAR-BY-YEAR

SINGLE SEASON TEAM RECORDS							
Highest Batting Average	.354	2004					
Most At-Bats	1362	2004					
Most Hits	482	2004					
Most Doubles	94	2004					
Most Triples	20	1997					
Most Runs Batted In	298	2004					
Most Runs Scored	338	2004					
Highest Slugging	.521	1997					
Highest On-Base Percent.	.416	2004					
Most Stolen Bases	76	1997					
Most Games Played	44	2004					

Coach	Years	0'all	MIAC	W%	Titles
George Myrum	1927-38	109-36	76-14	.722	8
Orris Atkinson	1939	12-3	8-1	.800	1
Bump Gabrielson	1940	9-4	6-2	.692	0
	1941		susp.		
Louie Benson	1942	12-1	susp.	.923	
Lloyd Hollingsworth	1943,	17-18	12-16	.486	0
	46-47				
Lt. Ferguson	1944	4-3	none	.571	0
Tuddie Lindenberg	1945	3-5	none	.600	0
Jiggs Westergard	1948-51	28-35	18-22	.444	0
Art Avis	1952	9-8	4-4	.529	0
Gus Young	1953-54	14-14	12-11	.500	0
Lee Krough	1955-57,	12-36	6-30	.250	0
	1959				
Whitey Skoog	1958,	16-42	14-36	.276	0
	65-67				
Don Roberts	1960-64	30-36-1	20-29-1	.455	0
Pete Nyhus	1968	3-8	2-7	.273	0
Dennis Raarup	1969-71	28-35	27-23	.444	1
Alex Rowell	1972-73	21-27	14-16	.438	0
Steve Hokanson	1974-77	40-42	32-30	.529	0
Keith Erickson	1982	6-18	5-12	.250	0
Ron Wiebold	1983-86	45-69-1	3 <mark>4-40</mark>	.395	0
Randy Stuckey	1987-90	49-68	38-40	.419	0
Ross Peterson	1991-93	40-54	26-32	.426	0
Barry Bowles	1978-80,	99-85-1	65-47	.538	3
	94-96				
Mike Carroll	1997-2015	344-351	191-186	.495	0
Brad Baker	1981,	36-28	19-17	.615	0
	2016-P				
Total	1927-P 9	990-1026-3	629-615-1	.49	l 13

Voor	Oʻall	MIAC	Conf Fin	Coach
<u>Year</u>	0'all	MIAC	Conf. Fin	
1903	4-5			Mgr. H. Samuelson
1904	0-2			
<i>1906</i>	1-0			
1907	1-0-1			
1908	0-0-1			
1910	2-2			
1911	3-7			
1912	2-1			MacElmeel
1914	0.2			0.5. Andress
1916	0-2			O.E. Anderson
1917	0-2			Barney E. Anderson
1918	3-2			Barney E. Anderson
<i>1919</i>	1-5		(66)	Barney E. Anderson
1920	0-3		(SC)	William Lindberg
1921	4-5	1-5	,,	Harry Besseler
1922	2.7	No Baseb	all	5.6.45.1.11
1923	2-3			D.C. Mitchell
1924	2-4	1-3		D.C. Mitchell
1925	5-3			George Myrum
1926	9-3	8-2		George Myrum
1927	8-1	5-1	1st	George Myrum
1928	11-1	6-1	1st	George Myrum
1929	12-2	8-2	2nd	George Myrum
1930	9-3	7-1	1st	George Myrum
1931	7-1	3-1	2nd	George Myrum
1932	7-4	3-0	1st	George Myrum
1933	6-4	5-1	1st	George Myrum
1934	8-4	7-1	2nd	George Myrum
1935	10-3	8-1	1st	George Myrum
1936	7-5	7-3	2nd	George Myrum
1937	13-5	9-1	1st	George Myrum
1938	11-3	8-1	1st	George Myrum
1939	12-3	8-1	1st	Orris Atkinson
1940	9-4	6-2	1st	Bump Gabrielson
1941		suspensio	n	
1942	12-1	suspensio	n	Louie Benson
1943	8-1	6-1	2nd	Lloyd Hollingsworth
1944	4-3	no MIAC		Lt. Ferguson
1945	3-5	no MIAC		Tuddie Lindenberg
1946	5-8	3-8	6th	Lloyd Hollingsworth
1947	4-9	3-7	7th	Lloyd Hollingsworth
1948	7-11	3-7	6th	Jiggs Westergard
1949	8-11	5-6	5th	Jiggs Westergard
1950	5-7	4-5	5th	Jiggs We <mark>stergard</mark>
1951	8-6	6-4	2nd	Jiggs Wes <mark>tergard</mark>
1952	9-8	4-4		Art Avis
1953	7-8	6-5	3rd	Gus Yo <mark>ung</mark>
1954	7-6	6-6	4th	Gus Young
1955	5-9	1-9	8th	Lee Krough
1956	3-8	2-5		Lee Krough
1957	2-7	2-7	7th	Lee Krough
1958	6-7	5-7	5th	Whitey Skoog
1959	2-12	1-9	7th	Lee Krough
1960	10-1-1	6-1-1	2nd	Don Roberts
1961	4-8	3-5	4th	Don Roberts
1962	5-5	4-4		Don Roberts
1963	7-11	4-8	6th	Don Roberts
1964	4-11	3-11	8th	Don Roberts
1065	4-11 2.10	2.0	0t11	Whitey Chang

1965

2-10

2-8

9th

Whitey Skoog

<u>Year</u>	0'all	MIAC		Conf. Fin.	Coach
1966	6-9	5-9		7th	Whitey Skoog
1967	2-16	2-12		8th	Whitey Skoog
1968	3-8	2-7		8th	Pete Nyhus
1969	6-11	5-10		8th	Dennis Raarup
1970	5-14	4-10		9th	Dennis Raarup
1971	17-10	11-3		1st	Dennis Raarup
1972	11-14	8-6		6th	Alex Rowell
1973	10-13	6-10		8th	Alex Rowell
1974	6-10	4-8		7th	Steve Hokanson
1975	11-7	11-5		2nd	Steve Hokanson
1976	11-9	9-9		6th	Steve Hokanson
1977	12-16	8-8		5th	Steve Hokanson
1978	22-9	16-2		1st	Barry Bowles
1979	18-9	15-3		1st	Barry Bowles
1980	24-5-1	15-1		1st	Barry Bowles
1981	16-10	10-6		3rd	Brad Baker
1982	8-16	5-12		9th	Keith Erickson
1983	8-17	4-12		9th	Ron Wiebold
1984	12-16	11-7		4th	Ron Wiebold
1985	15-19	12-8		6th	Ron Wiebold
1986	10-17-1	7-13		8th	Ron Wiebold
1987	16-16	11-9		5th	Randy Stuckey
1988	10-18	8-12		8th	Randy Stuckey
1989	9-19	7-11		6th	Randy Stuckey
1990	14-15	12-8		3rd	Randy Stuckey
1991	18-15	12-8		5th	Ross Peterson
1992	14-13	9-9		7th	Ross Peterson
1993	8-26	5-15		9th	Ross Peterson
1994	15-16	8-12		7th	Barry Bowles
1995	11-20	7-13		9th	Barry Bowles
1996	9-26	4-16		11th	Barry Bowles
1997	19-17	11-9		3rd	Mike Carroll
1998	16-17	10-10		5th	Mike Carroll
1999	18-18	10-10		5th (tie)	Mike Carroll
2000	15-22	9-11		7th (tie)	Mike Carroll
2001	20-17	11-9		5th	Mike Carroll
2002	25-11	15-5		2nd (tie)	Mike Carroll
2003	19-19	12-8		4th (tie)	Mike Carroll
2004	29-15	13-7		3rd	Mike Carroll
2005	21-18	11-9		5th	Mike Carroll
2006	28-12	14-6		3rd	Mike Carroll
2007	21-15	14-6		3rd	Mike Carroll
2008	21-18	12-8		4th	Mike Carroll
2009	17-21	9-11		8th	Mike Carroll
2010	15-23	5-15		10th	Mike Carroll
2011	14-21	10-10		5th	Mike Carroll
2012	16-19	7-13		9th (tie) 4th (tie)	Mike Carroll Mike Carroll
2013 2014	13-22	10-10			
2014	7-24	2-18 6-11		11th 9th	Mike Carroll Mike Carroll
2015	14-22 20-18	9-11		6th	Brad Baker
	20-18 : 990-1026-3 (UUI	DIAN DAKEI
	. 990-1020-3 (29-615-1 (.507				
			lider	d in the tota	al count because
	from the era				court betaust
actans					

SERIES RECORDS VS. OPPONENTS

CONFERENCE	RECORD	LAST MEETI	ING	Dakota State Univ.	1-1	W	3-2	3/2/04	Mankato Comm. Coll.	7-6	W 10	0-3	1923
Augsburg	88-71		1/12/16	Dakota Wesleyan, SD			15-6	4/21/14	Mankato H.S.	1-1	W 22		3/1906
Bethel	35-41		5/4/16	Dallas Baptist, TX	0-4		0-6	4/1/85	Mankato Normal	2-1	L 4		1924
Carleton	56-35		/30/16	Delaware Valley	1-0		11-0	3/20/78		15-8	L (1956
Concordia	53-58		/26/16	DePauw University			4-5	3/25/16	Mankato YMCA	1-0	W 37		1921
Hamline	99-57-1	-	/10/16	Dickinson State, ND			6-2	3/5/06	Marian University	2-0	W		3/28/10
Macalester	98-40-1		/22/16	Dominican, NY	0-1	L		3/30/88	Martin Luther College		W		4/4/16
Saint John's	77-81		/16/16	Dowling College, N		L		3/29/91	Maryville	1-0	W 16		4/2/98
Saint Mary's	61-89		4/6/16	Duluth Dukes	0-1	L		5/22/52	Mass. Institute of Te				, , ,
St. Olaf	72-94		/23/16	East Tennessee	1-0		13-12	3/28/88		2-1	L 4	-14	3/25/08
St. Thomas	48-107		5/7/16	Eastern Nazarene	2-0		21-6	3/29/00	Massachusetts Coll.		L 7		3/27/01
			,,,,,	Edgewood	1-1		15-2	3/26/05	Middlebury College		W 5		3/30/16
NON-CONFERENCE	E RECORD	LAST MEETI	ING	Elmhurst	3-2		4-8	3/3/13	Milligan	0-1	L 1		3/21/78
Allegheny	2-0	W 9-2 3/		Embry Riddle Univ., FL		Ĺ	4-5	4/4/96	_	16-49	L 3		4/1/15
Arkansas Tech.	0-2	•	/31/89	Endicott, MA	2-0		8-5	3/29/01	MSU-Moorhead	1-0	W 10		1962
Augustana Colleg		L 3-5	1937	Finlandia	2-0		10-0	5/10/04	Missouri Western State			5-7	3/27/82
Austin, TX	1-1		4/4/85	Florida Gulf Coast Univ			3-9	3/30/03	Moravian College, PA		W 8		3/27/91
Bellarmine, KY	0-1		/22/78	Franklin, IN	4-2		4-2	3/31/96	Morton College, IL	1-2	W 4		4/1/83
Bemidji	2-0		/10/60	Fredonia State	1-0		5-4	3/29/83	Mt. Marty, SD	3-6	W 2		3/20/16
Bethany J.C.	3-0	·	/26/55	Grace University	0-1		1-10	3/23/15	Mt. Mercy, IA	3-3	L 3		3/30/02
Bethany (KS)	1-1	i de la companya de	3/4/07	Grand View Univ.	1-1		7-4	3/11/12	Mt. St. Mary's, NY	1-0		21	4/1/80
Bethany (MN)	1-1		/29/07	Hamilton	2-1	W		3/23/99	Mount Senario	2-0	W 1		3/30/99
Binghampton, N		·	1/2/80	Harri <mark>s Stowe, M</mark> O	1-0		11-1	3/27/81	National Christian	1-1	W 12		3/20/99
Bishop College	1-1		4/2/85	Hastings, NE	1-1		2-13	3/27/90	Nebraska Wesleyan		L 4		4/7/56
Bloomfield, NJ	0-1		/24/91	Henderson State, AF			12-8	3/27/90	North Carolina Wesl		-		., .,
Bloomsburg, PA	1-0		3/2/78	Huston-Tillotston, T)		W		4/7/77		1-1	L 1	-13	3/29/06
Bluefield, WV	3-1		/29/91	Illinois IT	1-1	1	6-7	3/20/14	N. Dakota State Univ.				4/25/64
Bowling Green, (/30/83	Illinois Wesleyan	0-2	Ī	6-18	3/29/98	Northeastern	0-1	L 2	-19	3/29/83
Briar Cliff	0-1		/23/80	Iowa State Teachers					Northern State	2-0	W 8		3/22/97
Buena Vista	6-10		/24/14		0-1		1-7	4/21/49		4-0		4-1	3/08/03
California Luther			/24/13	Jarvis Christian, TX			21-7	4/5/71	Northwestern, MN		L 3		3/22/16
Carthage	1-4		/26/16	Newman, KS	2-1		4-7	3/31/79	Northwestern Bible		W 7		5/2/49
Castleton State	2-0		30/04	Keene State College			3-9	3/22/08	Northwood, FL	0-2	L 2		3/30/01
Calvin	0-4		/21/09	Lake Crystal H.S.	1-0			4/4/1903	Oberlin College	4-7	W 19		3/22/15
Central Arkansas		•	4/1/86	Lakeland, WI	2-2		4-2	1996	Ouachita Baptist, AR			5-5	4/3/86
Central, Iowa	2-1		/20/15	Lawrence University			4-2	3/29/03	,	0-4	1		1904
Central Missouri	0-3		<mark>/27/8</mark> 2	Lea	1-0		15-6	4/8/70	Parkside	0-1	- L 4	l-6	5/23/80
Central Methodist,			<mark>/31/</mark> 94		0-0-1		3-3	4/1907	Paul Quinn, TX	1-1	W Z		4/7/71
Cleveland State,			<mark>/2</mark> 6/95	Lincoln, NE	0-1		3-6	3/23/78	Phillips University, OK		L 1		3/31/85
Coker, SC	0-2		/31/96	Lindenwood	0-1		4-8	3/28/98	Pillsbury	1-3			1914
Colby-Sawyer, N			/28/01	Loras	3-3		3-4	3/22/10	Plano, TX	1-1	L 2	7-5	4/6/71
Concordia J.C.	1-1	W 9-1	1932	Luther	14-18	Ĺ		3/26/16	Polytechnic, NY	1-0	W 5		4/3/80
Concordia Univer			/22/14	Luther Seminary	1-0		3-0	1918	Pomona-Pitzer	0-1	L 4		3/23/13
Cortland, NY	1-0	•	/20/78	MacMurray College, IL		W		3/28/91	Ramapo	1-1	W 13		3/25/05
Culver Stockton	1-1		4/2/97	Manchester, IN	0-1		2-8	3/25/95	Savannah, SC	1-0	W 6		3/25/01

SERIES RECORDS VS. OPPONENTS

St. Andrews, NC 0)-1 L	0-	7 3/23/70
*	-7-2 L		
St. Cloud Technical Coll. 9			
	-3 L	2-1	
•)-1 L		
St. Lawrence Univ., NY 2	_	-	
	-0 W		
	-0 W		
	-0 W 1-1 W		1912
St. Peter Independent 1:			
)-1 L		
	-6 L	0-	
,)-1 L	2-3	
3 ())-1 L	8-1	, ,
11 3/)-1 L		
. P	-3 W		
	-2 L		
South Connecticut St. 3			
S. Dakota State Univ. 2			
Univ. of S. Dakota 1	-1 W	3-2	2 3/5/96
Southeast Oklahoma 0	-2 L	1-8	3 4/5/85
Southern Maine 1-	-10 L	2-1	0 3/24/09
Southwest Baptist, MO 1	-1 W	10-	6 4/6/85
Southwest State, MN 7	-9 L	1-8	3 4/30/01
Southwest Texas State 0	-3 L	9-1	4 1972
Southwestern Texas 0	-2 L	1-9	4/5/77
State Hospital 1-	-0 W	7-6	5 1914
Sul Ross State (TX) 0)-1 L	4-2	2 3/21/99
Taylor, IN 1	-1 W	1 2-	
Texas Lutheran 0	-2 L	3-1	0 1972
Thomas College, ME 9	-4 W	/ 11-	1 3/2 <mark>2/12</mark>
	-0 W	14-	
	-2 L	5-6	
Trinity University, TX 0			
	-0 W		
- ·	-1 W		
Univ. of Central Florida 0			
)-1 L		
Univ. of Dubuque, IA 1			
Univ. of Upper Iowa 10			
	-10 L		
	-5 L		
	-5 L -5 W		
Univ. of North Dakota 1			
UW - Eau Claire 1	-1 W	6-3	3 3/24/87

JW - La Crosse	1-3	L	1-3	4/5/10
JW - Oshkosh	1-1	W	2-1	3/14/10
JW - River Falls	9-3	L	9-12	4/18/00
JW - Stevens Point	0-4	L	5-14	3/10/13
JW - Stout	1-1	W	12-2	3/10/08
JW - Superior	3-1	W	3-0	3/21/15
JW - Whitewater	3-2	W	4-0	3/22/07
/iterbo College, WI	1-3	W	4-1	3/17/13
Warner Southern Coll.	0-2	L	2-4	5/31/03
Wartburg	8-8	L	1-6	3/18/12
Washington Univ.	1-1	L	8-14	4/1/98
Wesleyan University	1-1	W	24-0	3/21/14
West Connecticut State	0-1	L	1-4	3/26/9
West Georgia	1-0	W	6-0	3/24/70
Nest Virginia-Wesley <mark>an</mark>	0-1	L	2-13	3/28/94
Westminster, MO	2-0	W	5-0	3/28/88
Wichita State, <mark>KS</mark>	0-2	L	2-11	3/30/79
William Penn	2-0	W	12-11	4/1/97
Williams Co <mark>llege</mark>	11-9	W	16- 7	3/30/16
Winnipeg	2-0	W	8-5	194
Winona <mark>State</mark>	1-11	L	3-4	3/30/93
Winth <mark>rop Independ</mark> ent	:1-0	W	25-1	1928
Win <mark>throp Indu</mark> strial	0-1	L	4-5	5/24/49
Wo <mark>fford, SC</mark>	0-1	L	10-15	3/25/70

ALL-CONFERENCE ALL-AMERICA

II-Confe	erence		Tom Illies		Grant Soderberg
ear	Player	1989	Tim Schwartz	2015	Garrett Fuchs
939	Orris Atkinson	1990	Tim Schwartz	2016	Jacob Volness
	Bud Lutz	1991	Michael Halverson		Isaiah Welckle
	Duane Rippel		David Hultgren		
	Ronnie Spelbrink	1992	Dave Hultgren	<u>Academic</u>	All-Conference
	Jerome Webster		Dave Muetzel	Year	Player
	Bill Young	1995	Justin Newman	1987	Jeff Cox
43	Eugene Farrell	1997	Brad Meyer	1991	Gregg AAmot
	John Hovanic		Landon Rathmann	1993	Dan Eckman
	Eli Vuicich		Chris Swansson	1995	Dan Eckman
	Verl Westergard		Rod Swenson	1997	Brad Meyer
70	Brain Robb	1998	Rod Swenson	1999	Chris Barnick
70 71		1990	Landon Rathmann	1333	
/1	Kendall Compton	1000			Karl Dedolph
	Brian Robb	1999	Br <mark>ad Mazer</mark>		Evan Molde
	Dennis Teske	2000	Rod Swenson		Colin Sehnert
	Rick Webb	2000	Brad Mazer	2047	Brian Sorum
73	Kendall Compton	2001	Brad Mazer	2013	Kellan Euerle
)74	Paul Jokela	2002	Brandon Burmeister	2014	Grant Soderberg
75	Paul Jokela		Brad Mazer		Steven Zehms
	Steve Olsonoski		John Schaffler	2015	Daniel Carlson
	Jim Sandlin		Joe Thorvig		Josh Chatfield
76	Paul Jokela	2003	Mike Fritz		Dalton Mattson
78	Brad Baker		Trent Larson		Grant Soderberg
	David Pfeiffer		Tom Ramy		Isaiah Welckle
	Jay Soule		Ben Sherer	2016	Daniel Carlson
79	Brad Baker	2004	Trent Larson		Josh Chatfield
	Brian Engel		Tony Konicek		John DeMarias
	Jim Mortinsen		Ben Sherer		Isaiah Welckle
	Jay Soule		Josh Spitzack		isalah welekie
80	Brad Baker		Tyler Vrieze	Acadomic	All-America
00		2005			
	Bill Soule	2005	Ben Sherer	Year	Player
	Jay Soule	2006	Anders Schmidt	1980	Jim Mortinson
01	Steve Swansson	2006	Josh Spitzack	1987	Jeff Cox
81	Scott Golberg		Aaron Madson	2004	Ben Sherer
	Steve Koble		Tony Konicek	2005	Ben Sherer
	Jim Mortinsen		Shea Roehrkasse	2006	Ben Sherer
	Steve Musser	2007	Mike DesLauriers		
82	Jim Halvarson		Tony Konicek	All-Amer	can
83	Steve Koble		Pat Siering	2002	Brad Mazer
84	Dan Dohmeie <mark>r</mark>		Nate Ruff	2006	Tony Konicek
	Marc Illies	2008	Pat Siering	2007	Tony Konicek
	Nels Jacobson	2009	Mike DesLauriers		
85	Dan Dohmeier	2010	Andrew Woitas		
	Marc Illies	2011	Cody Sukalski		
	Tom Illies	2012	Drew Block		
26		2013			
186	Dan Dohmeier	2013	Christopher Kelly		