



NEXT LEVEL APARTMENTS	2-3
EXTERIOR ARCHITECTURE	4-5
EXCEPTIONAL CONNECTIONS	6-7
THE COMPLEX	8-9
TIME TO EXHALE	10-11
PAR EXCELLENCE	12-13
EXPLORE LONDON	14-15
EXECUTIVE SPECIFICATION	16-19
ALL THE EXTRAS	20 - 21
GREAT EXPECTATIONS	22 - 23
EXPRESS YOURSELF	24 - 25
SHARED OWNERSHIP EXPERTISE	26





# NEXT LEVEL APARTMENTS

A vibrant North London suburb on the edge of rolling Hertfordshire countryside, less than 20 minutes from Central London, Enfield brings you the best of both worlds.

In the heart of this welcoming and evolving neighbourhood sits NEXUS, a landmark development of stylish 1 and 2 bedroom apartments by architects Pollard Thomas Edwards.

Built around landscaped gardens and play areas, NEXUS is designed for this new neighbourhood to come together. With Alma Primary School and Oasis Academy right on your doorstep and future plans for a new Station Square of boutiques, cafés and a gym it's easy to feel at home.

Just one minute from Ponders End station with both the City and many of the capital's cultural hubs less than half an hour away, NEXUS is where your new London lifestyle begins.

Newlon Living is proud to offer these homes for Shared Ownership sale prices starting from £87,000 for a one bedroom apartment (30% equity share based on a full value of £290,000) giving you an unmissable opportunity to join in the NEXUS journey.



### **EXCEPTIONAL** CONNECTIONS

Your London commute just got easier. With Ponders End station just a moment away you can arrive in the City in less than 20 minutes.

The same West Anglia main line trains that whisk you into Liverpool Street also take you to Tottenham Hale in less than 5 minutes. Jump on the Victoria Line here and you can be in Oxford Street in a quarter of an hour.

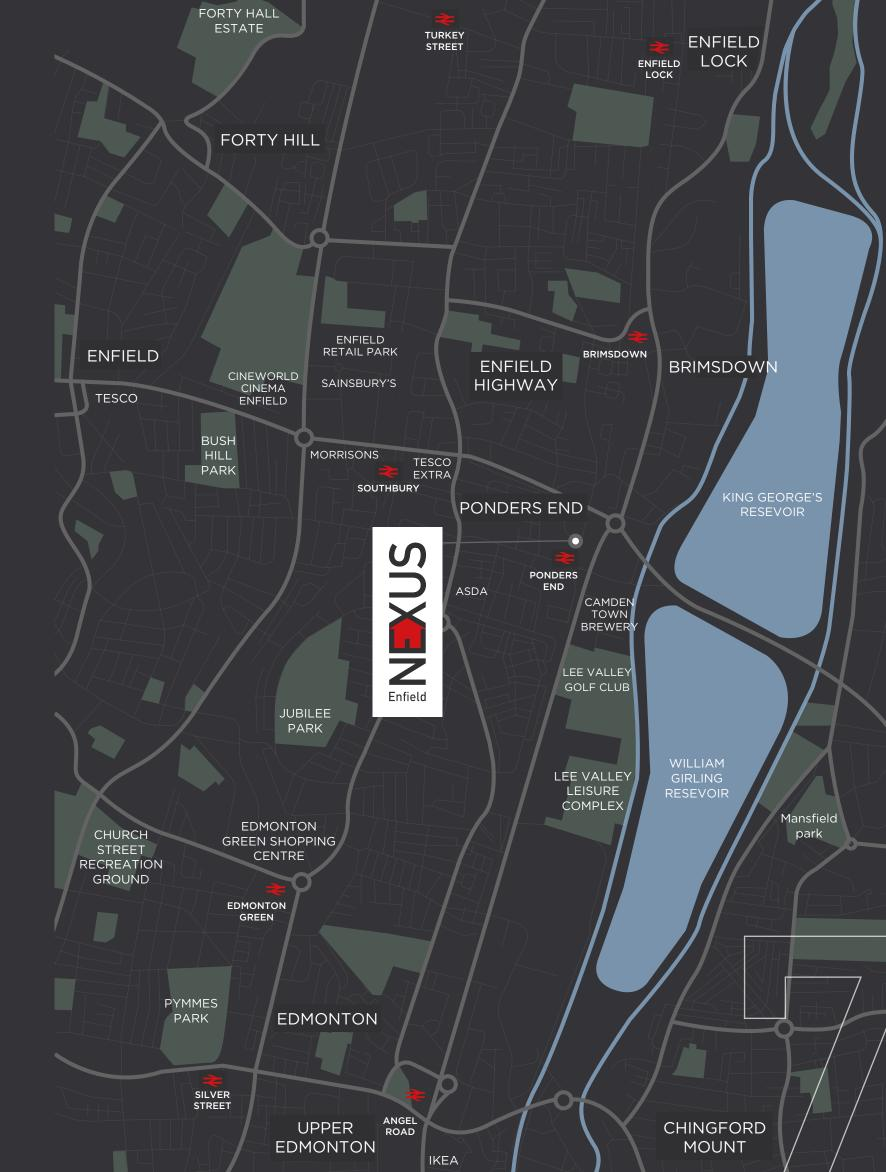
For weekends away, St Pancras
International is under 25 minutes away
while Stansted and Heathrow are less than
an hour's drive. And with many local bus
routes to the villages and towns of rural
Hertfordshire there's always somewhere
new to explore.

#### Journey times




Source: Transport for London

















Enfield Market Church Street, Enfield

## PAR **EXCELLENCE**

It doesn't take long to discover why those in the know are being drawn to this little corner of North London. Around your new home you'll find a vibrant and welcoming neighbourhood of riverside pubs, local markets, and craft ale taprooms.

To really feel what makes this community tick head to Enfield Market. Set beside the 14th Century St Andrew's Church and Grade II listed King's Head pub, this is one of London's oldest markets. Today a new generation of artisan traders and creative entrepreneurs set up their stalls beside old family businesses.

After sampling some of the international street food, there are often live events to enjoy.

Following a long walk past the narrowboats pop in for lunch at the Navigation with its attractive canal side terrace just along from Ponders End Lock. Another lovely waterside gastro pub is the Crown & Horseshoes tucked away beside a quaint Edwardian terrace overlooking New River in Enfield Town Park.

London's craft ale scene also has strong roots here with Camden Town Brewery offering tours followed by a choice of their hoppy ales. They are now being joined by Beavertown whose new ambitious home Beaverworld opens in the not too distant future.



The Art Town Bistro, Enfield



The Picture Palace 128 High Street, Ponders End, Enfield





Broadway Market, Hackney

## **EXPLORE** LONDON


With Central London less than half an hour away by train you are perfectly placed to enjoy all the capital has to offer - from the pavement cafés of Soho to the boutiques of Covent Garden. One of your North London neighbours Kings Cross is home of Coal Drops Yard, where stylish stores and renowned restaurants are housed in the attractive Victorian brick viaducts of the old warehouses.



Coal Drops Yard, King's Cross



Carnaby Street, Soho



Just over 15 minutes away, Liverpool Street is a short walk from Shoreditch where East London's creative renaissance began. Browse the cutting edge fashion stores before enjoying the street food at pop up pioneers Boxpark. From here it's a short stroll to Brick Lane, home of some of London's best vintage shops. For East London at its coolest head to Broadway Market, home to an eclectic range of artisan traders. Or head deeper into Hackney where an ever-evolving artistic scene awaits.





# **EXECUTIVE**SPECIFICATION

#### KITCHEN

Kitchens by BK Nolte from the Kiwi range. Integrated appliances by Electrolux including:

- Fridge freezer
- Dishwasher
- Stainless steel oven
- Electric ceramic hob
- Extractor hood
- Microwave
- \*Washing machine (free-standing, located in utility cupboard)




\*From either the AEG or Zanussi ranges



#### BATHROOM

- Renaissance bath with Roca sanitary wear
- VADO single lever basin mixer
- VADO Exofill bath filler, with shower mixer
- Chrome heated towel rail
- Vanity Unit: Mission Logic Driftwood mirrored bathroom cabinet
- Saloni tiles to floor/walls
- Soft closing WC seats



#### INTERIOR FINISHES

- Amtico laminated wood flooring to hallway, kitchen and living room
- Abingdon luxurious touch 'earth' carpets to bedrooms
- Jeldwen solid core painted internal doors
- White Crown paint to walls

#### HEATING

 HIU Communal Heating System served by radiators (Please see scheme information sheet)

#### GUARANTEE

• NHBC Building Warranty

#### PARKING

- Gated parking included with selected apartments (security fob access)
- BP Electric Chargemaster car charging ports on site (payment card required subject to registration)

#### GENERAL

- Passenger lift to all floors (security fob access)
- CCTV to lift and entrance for your security
- Secure cycle/pushchair storage on the ground floor (fob access)
- \*BT Fibre enabled for all properties
- \*Freeview/Sky Plus/FM/DAB)
- Smoke and heat detectors
- Audio/Visual entry system with handset located within apartments




<sup>\*</sup> Subscription required





### EXPRESS YOURSELF







### SHARED OWNERSHIP **EXPERTISE**

You can buy an initial share of between 25% – 75% of the property's value, and pay a subsidised rent on the proportion you don't yet own. You can choose to increase the share you have in your home as your income increases, until you own 100% of the property. This scheme makes getting onto the property ladder affordable and flexible, as the split between owned/rented is based on how much you can afford to pay.

#### **CANIAPPLY?**

Most people who do not own a property are eligible to apply for Shared Ownership with Newlon Living. To qualify you should fall into the following categories:

You must be a first time buyer who cannot afford to buy a suitable home on the open market.

You should have access to savings to cover the cost of the mortgage deposit, mortgage valuation or survey, legal fees and stamp duty (where applicable). Priority will go to people who live or work in the London Borough of Enfield.

#### Gross household income must not exceed £90,000 per annum.

If you are interested in these homes and would like further information about this criteria, please email sales@newlon.org.uk

#### **NEWLON LIVING**

Newlon Living is part of Newlon Housing Trust, an award-winning charitable housing association founded in Hackney in 1968. Today we own or manage 8,000 homes in boroughs across north and east London.

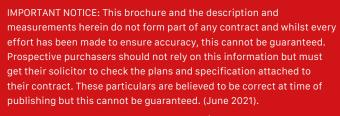
Newlon provides a wide range of affordable housing, including Shared Ownership homes and we have an experienced sales team dedicated to helping you take a first step onto the property ladder.



Sales: 0800 058 2544 www.newlonliving.co.uk

#### Find out more:

www.nexus-enfield.co.uk



Designed and produced by Oracle Creative | www.oraclecreative.co.uk



SUPPORTED BY
MAYOR OF LONDON



