

Nebraska Media Relations + One Memorial Stadium + Lincoln, NE 68588-0123 + Phone: (402) 472-2263 + sportsinfo@huskers.com

2012 NEBRASKA SCHEDULE

<u>Date</u>	Opponent (TV)	Time/Result			
Sept. 1	Southern Miss (ABC)	W, 49-20			
Sept. 8	at UCLA (FOX)	L, 36-30			
Sept. 15	Arkansas State (ESPN2)	W, 42-13			
Sept. 22	Idaho State (BTN)	2:30 p.m.			
Sept. 29	Wisconsin (ABC)	7 p.m.			
Oct. 6	at Ohio State (ABC/ESPN/2)	7 p.m.			
Oct. 20	at Northwestern (TBA)	TBA			
Oct. 27	Michigan (ABC/ESPN/2)	7 p.m.			
Nov. 3	at Michigan State (TBA)	TBA			
Nov. 10	Penn State (TBA)	TBA			
Nov. 17	Minnesota (TBA)	TBA			
Nov. 23	at Iowa (ABC)	11 a.m.			
Dec. 1	Big Ten Championship (FOX)	7 p.m			
	at Indianapolis, Ind.				
All times Central					

All times central

TELEVISION

BTN

Tom Werme, Play-by-Play Kelly Stouffer, Analyst Damon Benning, Sidelines

RADIO

Husker Sports Network Greg Sharpe, Play-by-Play Matt Davison, Color Lane Grindle, Sidelines

INTERNET

Huskers.com HSN free audio Live stats, game-day information, photos

OTHER Satellite Radio Sirius Channel 117, XM 196





Taylor Martinez's completion percentage in two Nebraska home games in 2012. Martinez has completed 39-of-48 passes in home victories over Southern Miss and Arkansas State, while throwing for 534 yards and seven touchdowns. Martinez completed 13-of-14 passes against Arkansas State and his 92.9 completion percentage set an NU single-game record.



HUSKERS

Record: 2-1 Rankings: AP-25; Coaches-22 Last Game: def. Arkansas St., 42-13 Coach: Bo Pelini Career/NU Record: 41-17/5th year vs. Idaho State: first meeting

68588-0123 * Phone: (402) 472-2263 * sportsinfor GAME 4: NEBRASKA VS. IDAHO STATE SEPT. 22, 2012 | MEMORIAL STADIUM LINCOLN, NEB. | 2:30 P.M. (CT) GAME INFORMATION

Television: BTN Radio: Husker Sports Network Capacity: 81,091 (321st Consecutive Sellout) Surface: FieldTurf Series Record: first meeting Special Events: Nebraska Football Hall of Fame/ Teammates



BENGALS Record: 1-1 Rankings: Not ranked Last Game: def. Black Hills St., 38-5 Coach: Mike Kramer ISU/Career Record: 3-10/2nd year 80-85/14th year ys. Nebraska: 0-0

ТНЕ МАТСНИР

Nebraska continues its three-game homestand on Saturday afternoon when the Huskers take on Idaho State at Memorial Stadium. The contest will be televised on BTN with kickoff set for shortly after 2:30 p.m. (CDT).

The Huskers improved to 2-1 on the season with an impressive 42-13 victory over Arkansas State on Saturday in Lincoln. The Husker offense was explosive again, rolling up 527 yards of total offense, including 347 yards on the ground. It marked the third straight game NU has posted better than 250 rushing yards. The Huskers also were stout on defense, holding Arkansas State to just 286 total yards after the Red Wolves came to Lincoln averaging better than 570 yards per game.

With the victory, Nebraska re-entered the Associated Press rankings at No. 25, and improved to No. 22 in the USA Today Coaches Poll.

Idaho State, a member of the Big Sky Conference and Football Championship Subdivision, comes into the contest with a 1-1 record. The Bengals opened the year with a loss at Air Force, before responding with a victory against Black Hills State on Sept. 8. Idaho State was idle last week. The Bengals have a productive offense, averaging 541.0 yards per game, including 443.5 yards passing through two games, the second-best passing average in the FCS ranks.

A victory on Saturday would give Nebraska a 3-1 record in non-conference play and mark the 31st consecutive year the Huskers have posted a winning non-conference record, dating back to a 2-2 mark in 1981.

THE SERIES

Saturday's game will be the first between Nebraska and Idaho State, and also the first against a current member of the Big Sky Conference. The matchup with Idaho State will mark the third consecutive season the Huskers have faced an FCS opponent, defeating South Dakota State in 2010 and Chattanooga in 2011.

THE COACHES

Nebraska: Bo Pelini (Ohio State, '90) owns a 41-17 record in his fifth season. Pelini has guided NU to nine or more wins in each of his first four seasons as head coach, joining Bob Devaney, Tom Osborne and Frank Solich in accomplishing that feat. Pelini is one of only six first-time head coaches in NCAA history to win at least nine games in each of his first four seasons at a BCS conference school.

Idaho State: Mike Kramer (Idaho, '77) is in his second season as the head coach of the Bengals and owns a 3-10 record at Idaho State. Kramer has an 80-85 overall record in his 14th season as a collegiate head coach. Kramer spent six seasons as the head coach at Eastern Washington from 1994 to 1999, and was the head coach at Montana State from 2000 to 2006. Kramer has been named Big Sky Coach of the Year three times.

NEBRASKA FOOTBALL

Nebraska is 848-340-40 all-time, one of just seven schools with 800 all-time victories • Nebraska has won five national championships (1970, 1971, 1994, 1995, 1997). • The Cornhuskers have won 43 conference championships. • NU's 48 all-time bowl appearances rank fourth nationally. • Since 1970, NU has 414 wins, 26 more than any other school. • Nebraska's 102 football Academic All-Americans lead the nation. • The Huskers have 110 All-Americans in school history.





HUSKERSCOM

NEBRASKA-ARK. STATE STAT WRAP

Team Stats	ASU	NU
First Downs	17	26
Rushes-Yards	37-148	59-347
Passes	16-32-1	13-14-0
Passing Yards	138	180
Total Offense	286	527
3rd-Down Conversions	6-of-16	10-of-13
Turnovers	2	4
Penalties	6-39	4-34
Time of Possession	25:24	34:36

NU Rushing Leaders

Ameer Abdullah–30 carries, 167 yards, 2 TD Imani Cross–7 carries, 66 yards, TD Taylor Martinez–11 carries, 54 yards, TD **NU Passing Leader** Taylor Martinez–13-14-0, 180 yards, 2 TD **NU Receiving Leaders**

Kenny Bell–3 receptions, 71 yards, 2 TD Quincy Enunwa–3 receptions, 34 yards NU Defensive Leaders

P.J. Smith–4 UT, 5 AT, 9 TT, INT, 1-2 sacks, 2-3 TFL

Daimion Stafford–3 UT, 4 AT, 7 TT, PBU

NU Special Teams Leader

Brett Maher-6-6 PAT, 57.5 yard punt average, 4 touchbacks

2012 BIG TEN STANDINGS

Legends Division

Records		
Big Ten	Overall	Next Game
0-0	3-0	Syracuse
0-0	3-0	South Dakota
0-0	2-1	Idaho State
0-0	2-1	Central Michigan
0-0	2-1	at Notre Dame
0-0	2-1	Eastern Michigan
	Big Ten 0-0 0-0 0-0 0-0 0-0 0-0	Big Ten Overall 0-0 3-0 0-0 3-0 0-0 2-1 0-0 2-1 0-0 2-1

Leaders Division

	Records		
Team	Big Ten	Overall	Next Game
Ohio State	0-0	3-0	UAB
Illinois	0-0	2-1	Louisiana Tech
Indiana	0-0	2-1	at N'western (9/29)
Purdue	0-0	2-1	Marshall (9/29)
Wisconsin	0-0	2-1	UTEP
Penn State	0-0	1-2	Temple

2012 NON-CONFERENCE OPPONENTS

Team	Overall	Conf.	Next Game
Southern Miss	0-0	0-2	at W. Kentucky
UCLA	0-0	3-0	Oregon State
Arkansas State	0-0	1-2	Alcorn State
Idaho State	0-0	1-1	at Nebraska

NOTING GAME 3...NEBRASKA 42, ARKANSAS STATE 13

▶ Junior quarterback **Taylor Martinez** completed 13-of-14 passes for 180 yards and two touchdowns, including a 42yard strike to Kenny Bell in the first quarter and a 25-yard TD pass to Bell in the second quarter. Martinez completed 8-of-8 passes for 150 yards in the first half. Martinez's two touchdown passes give him 30 in his career, and he became the ninth quarterback in school history with at least 30 career touchdown passes.

▶ Martinez's 54 rushing yards pushed his career rushing total to 2,015 yards. Martinez became the 27th player in Nebraska history and fourth quarterback to reach 2,000 career rushing yards. He joins quarterbacks Eric Crouch, Jammal Lord and Steve Taylor in the 2,000-yard club. With 2,015 career rushing yards, Martinez ranks 27th overall on the NU career rushing list.

• Martinez joined Eric Crouch as just the second player in school history and 25th player in FBS history to record 2,000 career rushing yards and 4,000 career passing yards. Martinez is just the 13th player to reach the milestone before the start of their senior season.

▶ Sophomore receiver Kenny Bell had three receptions for 71 yards, including a 42-yard touchdown catch in the first quarter, and a 25-yard TD reception in the second quarter. Bell has now had at least one reception in 15 straight games with at least three receptions in eight of those contests.

▶ Sophomore I-back Ameer Abdullah rushed 30 times for 167 yards and two touchdowns, all career highs for Abdullah. The 167-yard effort marked Abdullah's second consecutive 100-yard rushing game, after racking up 119 yards at UCLA. He also had two touchdowns last week at UCLA.

▶ Freshman I-back Imani Cross rushed for a career-high 66 yards and his first career touchdown. In addition to his two-yard touchdown run in the fourth quarter, Cross unleashed a career-long 44-yard run in the final quarter.

▶ Nebraska rushed for 347 yards, marking its third straight game with at least 250 yards on the ground. The last time Nebraska had rushed for better than 250 yards in three consecutive games was the first three games of the 2010 season against Western Kentucky, Idaho and Washington. Nebraska is now 19-1 since the start of 2010 when rushing for at least 200 yards.

▶ The Huskers converted 10-of-13 third-down conversions after going just 1-of-11 on third down in a loss at UCLA Sept. 8. The Huskers were 12-of-15 on third down in the opening game two weeks ago against Southern Miss. NU is 22-of-28 on third down at Memorial Stadium this season.

▶ Arkansas State made three trips into the Nebraska red zone in the game and those drives resulted in two field goals. ASU's second red zone appearance occurred after a muffed punt. That drive started at the NU 15 and ASU gained no yardage before a 32-yard field goal. Nebraska has allowed the opposition to convert just 2-of-12 red zone drives into touchdowns.

The Nebraska defense limited Arkansas State to 286 total yards - approximately half of the Red Wolves offensive average of 574.5 yards entering the game.

• Nebraska senior safety **P.J. Smith** had a first-quarter interception to end a Red Wolves scoring threat. The interception was the first of the season for Nebraska and marked the fifth interception of Smith's Nebraska career. Smith led the Huskers with nine total tackles on the day.

• Eric Martin forced and recovered a fourth-quarter fumble that led to Nebraska's final touchdown of the day. Martin also posted a quarterback sack on the play for one of NU's three sacks on the day. Martin added three quarterback hurries in the game.

• Nebraska senior linebacker **Will Compton** recorded seven tackles. Compton posted 12 tackles in each of NU's first two games and leads the Huskers with 31 tackles through three games.

Nebraska senior safety Daimion Stafford recorded seven tackles and one breakup. Josh Mitchell and Ciante Evans also posted seven tackles apiece on the day.

INSIDE THE CORNHUSKERS' 2012 SCHEDULE

Date Opponent Time/Resu	t TVSeries	Last Meeting (Site)/Notes
Sept. 1 Southern Miss W, 49-20	ABCNU, 3-1	Nebraska rolls to Pelini-era high 632 yards of offense/Martinez 26-34, 354 yards, 5 TD
Sept. 8 at UCLA L, 36-30	FOX NU, 6-5	Martinez, Abdullah top 100 rushing yards/Maher 54-yard FG longest ever in road game
Sept. 15 Arkansas State W, 42-13	ESPN2NU, 2-0	Abdullah rushes for 167 yards, 2 TD/Martinez 13-of-14 passing/Bell two receiving TDs
Sept. 22 Idaho State 2:30 p.m	BTNFirst meetin	gHuskers face an FCS opponent for second time under Bo Pelini (South Dakota State in 2010)
Sept. 29 Wisconsin 7 p.m	ABCTied, 3-3	2011, UW 48-17 in Madison/Huskers have been ranked in top 10 in each of last five meetings
Oct. 6 at Ohio State 7 p.m	ABC/ESPNTied, 2-2	2011, NU 34-27 in Lincoln/NU staged biggest comeback in school history in 2011 after trailing 27-6
Oct. 20 at Northwestern TBD	TBDNEB, 3-2	2011, NW 28-25 in Lincoln/Huskers ranked in the top 10 in each of the last three meetings
Oct. 27 Michigan 7 p.m	ABC/ESPNUM, 4-2-1	2011, UM 45-17 in Ann Arbor/Wolverines make second trip to Lincoln, first to Memorial Stadium
Nov. 3 at Michigan State TBD	TBDNU, 6-0	2011, NU 24-3 in Lincoln/NU handed MSU lone Big Ten loss last season to stay perfect vs. Spartans
Nov. 10 Penn State TBD	TBDTied, 7-7	2011, NU 17-14 in State College/7 of the last 11 meetings decided by 10 points or less
Nov. 17 Minnesota TBD	TBDUM, 29-21-2	22011, NU 41-14 in Minneapolis/NU trails all-time series but has won 15 straight dating to 1963
Nov. 23 lowa 11 a.m	ABCNU, 27-12-3	2011, NU 20-7 in Lincoln/NU has held Iowa to fewer than 14 points in last six meetings





2012 NEBRASKA FOOTBALL

NOTING PELINI

Born: Dec. 13, 1967 Hometown: Youngstown, Ohio Wife: Mary Pat Children: Patrick, Kate and Caralyn High School: Cardinal Mooney, 1986 College: Ohio State, 1990

Playing Experience 1987-90, Ohio State, free safety

Coaching Experience Nebraska, 2008-present Head Coach	N
LSU, 2005-07 defensive coordinator	
Oklahoma, 2004 co-def. coordinator, defensive backs	Q
Nebraska, 2003 defensive coordinator, interim head coach for Alamo Bowl	N
Green Bay Packers, 2000-02 linebackers	C
New England Patriots, 1997-99 linebackers	
San Francisco 49ers, 1994-96 assistant secondary	Ş
Cardinal Mooney High School, 1993 quarterbacks	
lowa, 1991 graduate assistant	6 2

NU UNDER PELINI

Overall	41-17
vs. AP Ranked Teams	7-10
vs. AP Top 10 Teams	2-7
vs. Unranked Teams	34-7
vs. Big Ten Teams	6-3
Home	25-6
Road	13-7
Neutral	3-4
In August	1-0
In September	15-3
In October	10-6
In November	12-4
In December	2-3
In January	1-1
When Rushing for 200 or more yards	26-3
When Rushing for 300 or more yards	10-0
When Passing for 200 or more yards	15-7
When Passing for 300 or more yards	8-1
When NU player rushes for 100 yards	27-3
When NU has two 100-yard rushers	4-1
When NU player has 100 yards receiving	9-2
When Opponent has 100 Yd. Rusher	9-7
When Scoring 35 or More Points	23-0
When Holding Opponent to 10 Pts. or less	16-2
When forcing three or more turnovers	12-2
When Nebraska scores first	33-5
When Nebraska leads at halftime	34-2
When Nebraska trails at halftime	6-13
When Nebraska is tied at halftime	3-2
Games decided by 11 points or more	30-7
Games decided by 10 or less	9-8
Games decided by 7 or less	
Games decided by 3 or less	2-6
Overtime games	
-	



NEBRASKA HEAD COACH BO PELINI

Bo Pelini is in his fifth season as Nebraska's head coach and owns a 41-17 record with the Huskers. Pelini helped Nebraska to at least a share of three straight Big 12 North division titles, becoming the first coach in the history of that league to win at least a share of a division title in each of his first three years. He has guided Nebraska to at least nine wins in each of his first four seasons.

HUSKERS.COM

Pelini took charge of the Huskers after a highly successful five-year run as a collegiate defensive coordinator, including orchestrating NU's defensive efforts in 2003. Pelini picked up his first college head coaching victory as NU's interim coach in the 2003 Alamo Bowl against Michigan State.

Following his one season at Nebraska, Pelini served as the co-defensive coordinator at Oklahoma in 2004, helping the Sooners to the Big 12 title and BCS title game. He then followed with three seasons as the defensive coordinator at LSU. With the Tigers, Pelini led three consecutive defenses to No. 3 national rankings in total defense. He culminated his time in Baton Rouge by helping the Tigers to the 2007 national championship.

In addition to his five seasons at the collegiate level, Pelini coached in the NFL for nine seasons, serving three years each with the San Francisco 49ers, New England Patriots and Green Bay Packers. Pelini was a team captain and four-year letterman as a safety at Ohio State from 1987 to 1990.

PELINI STACKS UP WELL WITH PEERS

In guiding Nebraska to a 41-17 record, Pelini has put himself in some impressive company.

- > Among schools currently in a BCS-AQ conference, Pelini has become just the 15th head coach in college football history to win at least nine games in their first four seasons on the job at that school. The group includes four Nebraska coaches (Bob Devaney, Tom Osborne, Frank Solich, Pelini).
- > When looking only at coaches in their first head coaching job at a BCS Conference school, Pelini is one of only six to win nine games in each of their first four years on the job, joining Osborne, Solich, Barry Switzer (Oklahoma), Larry Coker (Miami) and Bobby Petrino (Louisville).
- > Pelini, Solich and Texas' Mack Brown were the only coaches in Big 12 history (1996) to win nine or more games in each of their first three seasons.
- ▶ Pelini was among a group of 18 FBS head coaches who were hired for their jobs beginning with the 2008 season. Pelini leads that group of 18 head coaches in victories over the past four-plus years with 40 wins. In fact, Pelini is one of only six coaches in the group of 18 still in the job they were hired for prior to the 2008 season.

PELINI CONTINUES DEFENSIVE ACCOMPLISHMENTS AT NEBRASKA

At Nebraska, Pelini has continued his history of building championship defenses. In 2009, the Huskers led the nation in scoring defense and had the nation's best scoring defensive improvement (18.1 ppg). When combining statistics from the past three seasons, NU ranks second in pass efficiency defense, sixth in scoring defense, fifth in passing defense and ninth in total defense.

With Pelini's previous track record, the success of his Nebraska defenses is no surprise.

> Pelini led the 2003 Blackshirts to a school-record 47 takeaways, including a Big 12-record 32 interceptions, and finished second nationally in scoring defense, first in pass efficiency defense and 11th in total defense.

- Pelini guided LSU defenses to No. 3 national finishes in total defense each of his three seasons in Baton Rouge.
- In 124 games as a collegiate coach, Pelini's defenses have posted 10 shutouts, held the opposition to seven
- points or less 38 times and to 20 points or less 82 times.

> Pelini-led defenses have 236 total takeaways, including two top-three national rankings.

TWO ASSISTANTS IN FIRST SEASON ON HUSKER STAFF

Bo Pelini welcomed two new defensive assistants in 2012, while the offensive staff returns intact. Terry Joseph (secondary) and Rick Kaczenski (defensive line) are both in their first seasons on the NU staff, although Kaczenski coached in the 2012 Capital One Bowl. Pelini also shuffled some duties among returning coaches. John Papuchis was promoted from defensive line coach to defensive coordinator, becoming the youngest solo defensive coordinator in the nation. Linebacker coach Ross Els added the responsibilities of special teams and recruiting coordinator. Nebraska also took advantage of a new NCAA rule allowing four graduate assistants, adding Joe Ganz and Jake Mandelko.

NEBRASKA COACHING STAFF



DEFENSE

Ron Brown **Running Backs**





John Papuchis Defensive Coordinator 5th Year-Field



Terry Joseph Secondary

1st Year-Press Box

Barney Cotton

Assoc. HC/OL

5th/6th Year-Press Box



Wide Receivers



Asst. OL/TE 2nd Year-Field



Defensive Line

1st Year-Field



James Dobson Strength Coach 5th Year

GAME 4 VS. IDAHO STATE

4

2012 NEBRASKA FOOTBALL





Idaho State Bengals

(1-1, 0-0 Big Sky)

SCOUTING IDAHO STATE

Idaho State is playing its first game in two weeks today, as the Bengals move up a division to play their second Football Bowl Subdivision (FBS) opponent of the season. ISU dropped a 49-21 decision at Air Force in its season opener, before defeating Black Hills State, 38-5, on Sept. 8.

Offensively, the Bengals feature the second-best passing attack in the FCS, led by senior quarterback Kevin Yost. Idaho State has thrown for nearly 900 yards through two games this season, averaging 443.5 passing yards per game. Yost has completed 74 percent of his passes for 803 yards and four touchdowns, while throwing only one interception. Ten Bengals have caught at least two passes this season. Derek Graves leads the team with 30 catches and 269 yards, as he is averaging 15 catches and 134.5 receiving yards per game.

IDAHO STATE QUICK FACTS

Location: Pocatello, Idaho Nickname: Bengals Enrollment: 12,000 Colors: Black & Orange Conference: Big Sky (FCS) Stadium: Holt Arena Capacity: 12,000 Series Record: First meeting Head Coach: Mike Kramer Alma Mater (Year): Idaho (1977) Record at Idaho State: 3-10 (2 years) Career Record: 80-85 (14 years) Record vs. Nebraska: 0-0

	IDAHO	STATE	SCHEDULE
--	--------------	-------	----------

10/11/0	OTATE OUTEDOLL	
Date	Opponent	Time/Result
9/1	at Air Force	L, 21-49
9/8	Black Hills State	W, 38-5
9/22	at Nebraska	2:30 p.m.
9/29	Sacramento State	2:35 p.m.
10/6	at Portland State	7:05 p.m.
10/13	UC Davis	5:05 p.m.
10/20	at Northern Colorado	2:35 p.m.
10/27	at Montana	2:30 p.m.
11/3	Northern Arizona	5:05 p.m.
11/10	at Cal Poly	8:05 p.m.
11/17	Weber State	5:05 p.m.

Cam Richmond is averaging 10 catches and 108.5 yards per game.

On the ground, ISU is averaging only 97.5 rushing yards per game and just 3.3 yards per rush. The Bengals average 29.5 points per game, and they have scored 38 of their 59 points (64 percent) in the second half.

ISU is averaging 541 yards of total offense per game and 6.0 yards per play.

Defensively, Idaho State is allowing an average of 27.0 points per game, although the Bengal defense has not allowed a touchdown in more than four quarters. ISU is allowing 292.5 rushing yards per game, a number inflated by Air Force's 484 rushing yards in the season opener. The Falcons finished with 626 yards of total offense.

The Bengals have not recorded a sack this season, while totaling only seven tackles-for-loss. ISU has also forced only one turnover this season, a fumble against Black Hills State.

SERIES HISTORY

Nebraska and Idaho State meet

for the first time this afternoon. The Huskers will face a team from Idaho for the second time in three seasons, as Nebraska defeated Idaho, 38-17 in 2010. NU will also face an opponent from the Football Championship Subdivision (FCS) for the third straight year. The Huskers defeated South Dakota State 17-3 in 2010, before topping Chattanooga, 40-7 last season.

Although the Huskers have never faced Idaho State, Athletic Director and Nebraska Hall of Fame Coach Tom Osborne lost to the Bengals in 1957 during his collegiate playing career at Hastings College.

IDAHO STATE HEAD COACH MIKE KRAMER

Mike Kramer is in his second season as Idaho State's head coach and his 14th season as a collegiate head coach. Kramer has led the Bengals to a 3-10 record through his first 13 games. ISU went 2-9 last season, and the Bengals lost their season opener at Air Force this season before beating Black Hills State two weeks ago.

In his first season on the Idaho State sideline in 2011, Kramer laid the foundation for what he expects from his program. Although the Bengals only won two games, ISU set several offensive school records and one Big Sky Conference record. Idaho State also placed a record 17 football players on the Big Sky all-academic team.

Before arriving at ISU, Kramer had previous coaching experience in the Big Sky, leading the programs at Eastern Washington and Montana State. He is one of only five coaches in Big Sky history to be named the conference's coach of the year three times, twice while he was at Montana State and once at Eastern Washington. Kramer coached Montana State from 2000 until 2006, posting a 35-26 record. At Eastern Washington, Kramer produced a 37-32 record from 1994 to 1999.

In between head coaching jobs, Kramer spent the 2010 season as the assistant football operations coordinator at Washington State.



(2-1, 0-0 Big Ten)

2012 STATISTICAL COMPARISON

Category (per game)	NU	ISU	Big Ten	Big Sky	Natl.	FCS
Rushing Offense	295.0	97.5	1st	10th	8th	95th
Passing Offense	237.7	443.5	4th	1st	62nd	2nd
Total Offense	532.7	541.0	2nd	1st	16th	3rd
Scoring Offense	40.3	29.5	2nd	6th	22nd	33rd
Rushing Defense	225.7	292.5	12th	13th	111th	118th
Pass Efficiency Defense	116.16	85.81	5th	1st	40th	4th
Pass Defense	174.0	121.5	4th	1st	25th	13th
Total Defense	399.7	414.0	11th	11th	73rd	84th
Scoring Defense	23.0	27.0	11th	8th	58th	58th
Net Punting	36.6	45.6	7th	1st	68th	1st
Punt Returns	11.2	-0.8	5th	13th	44th	118th
Kickoff Returns	24.1	23.8	1st	3rd	33rd	29th
Turnover Margin	-0.7	-1.0	10th	11th	86th	t-90th
Sacks	3.0	0.0	1st	13th	t-15th	113th
Tackles For Loss	7.0	3.5	1st	11th	32nd	11th
Sacks Allowed	1.7	1.0	5th	3rd	t-52nd	t-20th

2012 IDAHO STATE STATISTICAL LEADERS

LUIL IDAILO JIA	LJIAI	JIICAL	LLADEN	5		
Rushing	G	Att.	Yards	YPC	TD	Avg./G
Xavier Finney, RB	2	34	98	2.9	3	49.0
Aaron Prier, RB	1	9	57	6.3	1	57.0
Braeden Mitchell, RB	1	3	21	7.0	0	21.0
Passing	Comp.	Att.	Pct.	Int.	Yards	TD
Kevin Yost, QB	2	81	109	1	803	4
C.J. Reyes, PK/QB	2	10	12	1	84	0
Receiving	G	No.	Yards	Avg.	TD	Avg./G
Derek Graves, WR	2	30	269	9.0	1	134.5
Cam Richmond, WR	2	20	217	10.9	1	108.5
Josh Hill, TE	2	13	119	9.2	2	59.5
Luke Austin, WR	2	12	148	12.3	0	74.0
Xavier Finney, RB	2	6	45	7.5	0	22.5
Tackles	G	UT	AT	TT	TFL	Sacks
Mitch Beckstead, LB	2	4	5	19	0.5	0.0
Tanner Davis, DB	2	6	9	15	0.0	0.0
Demetrius Allen, LB	2	5	10	15	0.0	0.0
Jake Pele, LB	2	3	8	11	0.0	0.0
Anthony Boyles, DB	2	3	7	10	0.0	0.0
Punt Returns	No.	Yards	Avg.	TD	Long	
Jon Davidson, DB	5	-4	0.8	0	4	
Field Goals	Att.	Made	Pct.	Blkd.	Long	
Brendon Garcia, PK	1	2	50.0	0	19	
Punts	No.	Yards	Avg.	Blkd.	Long	
C.J. Reyes, PK/P	7	318	45.4	0	63	

NEBRASKA-IDAHO STATE SERIES First meeting

800-WIN CLUB

Nebraska is one of seven programs with 800 alltime victories, and NU's 848 all-time victories are fourth nationally.

1.	Michigan	897
2.	Texas	861
3.	Notre Dame	857
4.	Nebraska	848
5.	Ohio State	828
6.	Oklahoma	823
7.	Alabama	817

Nebraska is in its 123rd season of college football, and owns an 848-350-40 all-time record in 1,238 games (.701).

Since the first season of Nebraska football in 1890, Husker teams have won 11 or more games 12 times, including seven times since 1993.

Nebraska has won 12 or more games seven times, including three seasons with 13 wins (1971, 1994, 1997).

NU (702), Michigan (705), Alabama (728) and Notre Dame (736) were the only schools to win 700 games in the 1900s.

NATION'S BEST SINCE '70

Nebraska ranks as the nation's winningest program since 1970. During the past four decades, the Huskers have compiled a 414-109-5 record, for a .789 winning percentage in 528 games. NU's 414 wins in that time period are 26 more than any other school.

- 1. Nebraska 414
- 2. Oklahoma 388
- 3. Michigan 380
- 4. Ohio State
- 375

Nebraska has 38 nine-win seasons and 23 10-win seasons since 1970. NU has posted four straight nine-win seasons for the first time since an NCAA-record 33 straight from 1969 to 2001.

HUSKER HONORS/WATCH LISTS

Ameer Abdullah, Sophomore, IB/KR

Johnny "The Jet" Rodgers Award Watch List (1 of 34) Paul Hornung Award Watch List (1 of 49)

Rex Burkhead, Senior, IB

Big Ten Conference Player to Watch (1 of 10) Walter Camp Award Watch List (1 of 50) Doak Walker Award Watch List (1 of 52) Maxwell Award Watch List (1 of 65) Preseason Second-Team All-American (SI, Athlon) Preseason First-Team All-Big Ten (Athlon, Phil Steele)

Spencer Long, Junior, OL

Outland Trophy Watch List (1 of 71) Lombardi Award Watch List Preseason First-Team All-Big Ten (Phil Steele)

Brett Maher, Senior, P/PK

Ray Guy Award Watch List (1 of 25) Lou Groza Award Watch List (1 of 30) Preseason Second-Team All-American (Athlon) Preseason First-Team All-Big Ten Punter (Athlon, Phil Steele) Preseason First-Team All-Big Ten Kicker (Athlon, Phil Steele)

Taylor Martinez, Junior, QB

Manning Award Watch List (1 of 25) Davey O'Brien Award Watch List (1 of 34) Big Ten Offensive Player of the Week (Sept. 2 vs. So. Miss)

Cameron Meredith, Senior, DE

Ted Hendricks Award Watch List (1 of 40)

Kyler Reed, Senior, TE John Mackey Award Watch List (1 of 33)

Baker Steinkuhler, Senior, DT

Lott IMPACT Trophy Watch List (1 of 42) Outland Trophy Watch List (1 of 71) Lombardi Award Watch List

Nebraska is once again facing one of the nation's more challenging schedules in 2012. The Huskers opened the season with three straight teams that participated in bowl games in 2011, and will complete its non-conference schedule this week against Idaho State. NU opens a challenging Big Ten schedule on Sept. 29 against Wisconsin. Overall, Nebraska's 2012 schedule includes 10 teams that participated in a bowl game in 2011. The Huskers' 10 bowl opponents from last season lead the country and are matched only by Big Ten schools Michigan and Penn State.

The 2012 schedule is highlighted by BCS bowl participants Wisconsin (Rose) and Michigan (Sugar), which will both visit Lincoln. The Big Ten schedule opens at home against Wisconsin on Sept. 29 in a prime-time game, and the home schedule also includes Michigan, Penn State and MInnesota. Overall, NU's seven-game home schedule includes five teams that won at least nine games last season.

Each of Nebraska's five road opponents in 2012 participated in a bowl game last season. Six of Nebraska's 11 scheduled opponents won at least nine games in 2011, including Arkansas State's 10 victories.

- Michigan will be making only its second trip to Lincoln and its first ever to Memorial Stadium. The only previous meeting between the two schools in Lincoln occurred in 1911 before the construction of Memorial Stadium (1923).
- ▶ Nebraska will open Big Ten play against Leaders Division opponent Wisconsin for the second straight year. The Badgers' visit to Lincoln will mark the first trip by UW to Memorial Stadium since 1973.
- > Penn State will make its seventh visit to Memorial Stadium, but its first as a Big Ten opponent. PSU last came to Lincoln in 2003.
- > The Huskers' visit to Columbus on Oct. 6, will mark the first matchup between the two schools at Ohio Stadium since Nebraska played there in 1955 and 1956.
- ▶ The Huskers travel to Northwestern for the first time since before World War II (1931).
- > Nebraska and Iowa will meet in the second Heroes Game on Friday, Nov. 23, the day after Thanksgiving.

HUSKERS HAVE POSTED FOUR STRAIGHT NINE-WIN SEASONS

Nebraska finished 9-4 in 2011 to secure its fourth straight nine-win season under Head Coach Bo Pelini. The current streak of four straight nine-win seasons puts Nebraska in an elite class nationally.

- The four straight years of nine wins marks the first time NU has accomplished that since its NCAA record streak of 33 straight nine-win seasons from 1969 to 2001.
- Nebraska is one of eight schools with nine wins or more each season from 2008 to 2011, joining TCU, Oregon, Boise State, Oklahoma State, Virginia Tech, Alabama and West Virginia.
- Nebraska has 46 nine-win seasons in school history, including 39 since 1969.

HUSKER PLAYERS FILL NATIONAL AWARD WATCH LISTS

Several Huskers earned preseason recognition entering the 2012 season. Highlighting the list of honorees are seniors Rex Burkhead and Brett Maher, who both earned preseason All-America honors from Athlon. Burkhead was a second-team running back selection, while Maher was a second-team kicker. Burkhead also earned second-team preseason All-America honors from Sports Illustrated.

Burkhead earned recognition as one of 50 players on the Walter Camp Award watch list and one of 65 players on the Doak Walker Award and Maxwell Award watch lists. The Walter Camp and Maxwell awards are presented annually to the nation's player of the year, while the Doak Walker Award honors the nation's top running back.

In addition to his preseason All-America recognition, Maher was named to the watch lists for the Ray Guy and Lou Groza awards. A native of Kearney, Neb., Maher was one of only two kickers nationally to be named to the watch list for both the Guy and Groza awards, which honor the nation's top punter and place-kicker, respectively.

Other NU offensive players earning preseason recognition were sophomore Ameer Abdullah, juniors Spencer Long and Taylor Martinez and senior Kyler Reed. Abdullah was on the watch list for "The Jet" award, which recognizes the nation's top returner and is named in honor of former Husker Heisman Trophy winner Johnny Rodgers. Abdullah also earned a spot on the Paul Hornung Award watch list, an award given to the most versatile player in college football. Long is being considered as one of the nation's top linemen with his inclusions on the watch list for the Outland Trophy and Lombardi Award, while Martinez earned preseason recognition on a pair of watch lists for two of the top quarterback honors, the Manning and Davey O'Brien awards. Reed wrapped up the list of offensive honorees by earning his second straight selection to the Mackey Award watch list, awarded to the nation's top tight end.

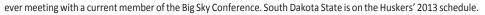
Defensive end Cameron Meredith earned a spot on the Ted Hendricks Award watch list for the second straight year, an award given to the nation's best defensive end. Baker Steinkuhler earned a trio of preseason honors, including spots on the Outland Trophy and Lombardi Award watch lists. He was also considered among the nation's best overall defenders, as he was one of 42 national candidates for the Lott IMPACT Tophy.

NEBRASKA SET TO TAKE ON FCS FOE

The matchup with Idaho State will mark the third straight season Nebraska has faced a Football Championship Subdivison foe. The Huskers defeated South Dakota State, 17-3, in 2010, and defeating Chattanooga in the 2011 season opener by a score of 40-7.

Overall, Nebraska has taken on eight FCS foes (at game time) since 1992, defeating each of the opponents by an average score of 44.5-9.5. The matchup with Idaho State is the Huskers' first-

PAST FIVE NEBRASKA GAMES VS. FCS FOES					
Date Opponent Result					
Sept. 4, 2004	Western Illinois	W, 56-17			
Sept. 3, 2005	Maine	W, 25-7			
Sept. 9, 2006	Nicholls State	W, 56-7			
Sept. 25, 2010	South Dakota St.	W, 17-3			
Sept. 3, 2011	Chattanooga	W, 40-7			





2012 NEBRASKA FOOTBALL

HUSKERS IN SECOND SEASON IN BIG TEN

Nebraska has spent the past two football seasons in transition. First in 2010, NU competed in its final year in the Big 12 Conference and



advanced to the conference title game. Last fall, Nebraska spent its first year in the Big Ten and posted a 5-3 record in league play.

This season, Nebraska is in its second year in the Big Ten with a goal of capturing its first conference title since 1999. The Big Ten Championship will be decided on Dec. 1 at Lucas Oil Stadium in Indianapolis. Nebraska has won football championships in four conferences during its 122 years of intercollegiate football. Overall, Nebraska has 43 conference championships.

LEGENDS AND LEADERS

The Big Ten enters its second season of divisional play, brought about by the addition of Nebraska to the conference.

Nebraska competes in the Legends Division along with Iowa, Michigan, Michigan State, Minnesota and Northwestern. NU faces each member of the Legends Division on an annual basis. The Leaders Division consists of Illinois, Indiana, Ohio State, Penn State, Purdue and Wisconsin. The Huskers will face Penn State every year in a protected cross-over game, while the other five opponents will rotate onto Nebraska's schedule.

Nebraska is facing Ohio State and Wisconsin from the Leaders Division for the second straight year in 2012. Nebraska will take on Illinois and Purdue in the 2013 and 2014 seasons, and Indiana and Wisconsin in the 2015 and 2016 seasons.

2012 GAME CAPTAINS

Southern Miss–IB Rex Burkhead, TE Ben Cotton, LB Will Compton, P/PK Brett Maher UCLA–QB Taylor Martinez, DE Cameron Meredith, DE Eric Martin, S Daimion Stafford Arkansas State–WR Quincy Enunwa, C Justin Jackson, WR Steven Osborne, DB Ciante Evans

BIG TEN CONFERENCE POW NOMINEES

Game	Offense	Defense	Sp. Teams	Frosh
USM	Martinez	Compton		Cross
UCLA				
ASU	Abdullah	Smith	Maher	Cross
ISU				
WIS				
OSU				
NW				
MICH				
MSU				
PSU				
MINN				
IOWA				
Bold indi	cates winner	•		

2012 OFFENSE GAME-BY-GAME

Rushing							
Game	Att.	Yds.	TD	Long			
SO MISS	45	278	2	57			
UCLA	36	260	3	92			
ASU	59	347	4	45			

Passes	Yds.	TD	Long	Sacks
26-34-0	354	5	36	1-8
17-31-1	179	0	36	2-18
13-14-0	180	2	42	2-23
	26-34-0 17-31-1	26-34-0 354 17-31-1 179	26-34-0 354 5 17-31-1 179 0	26-34-0 354 5 36 17-31-1 179 0 36

HUSKERS LOOK TO SECURE WINNING NON-CONFERENCE SEASON

A victory on Saturday against Idaho State would give Nebraska a 3-1 record in non-conference play. The victory would give Nebraska 31 straight winning non-conference seasons dating back to a 2-2 record outside of Big Eight play in 1981. Since that season, Nebraska has lost zero (17 times) or one (14 times) non-conference game. Nebraska is 16-3 in non-conference play under Head Coach Bo Pelini.

Nebraska has been particularly strong in non-conference play at Memorial Stadium, losing just three non-league home games since 1991.

HUSKERS OFF TO EXPLOSIVE OFFENSIVE START IN 2012

Nebraska has started strong on offense in 2012, beginning with rolling up 632 yards of total offense in the season opener against Southern Miss, including 354 passing yards and 278 rushing. The 632 yards were the most for Nebraska in 57 games since rolling up 710 yards against Kansas State in 2007. It was the most in Bo Pelini's 58 games as head coach, bettering a 610-yard effort at K-State in 2008.

The Huskers have since posted 439 yards of total offense at UCLA and 527 total yards against Arkansas State. Through three games, Nebraska ranks 16th nationally and second in the Big Ten in total offense, averaging 532.7 yards of total offense. NU is also eighth nationally and first in the Big Ten in rushing offense at 295.0 yards per game. NU also averages 237.7 passing yards per game and is one of only 13 teams to average better than 230 yards on the ground and through the air.

The Huskers' average of 532.7 yards per game through three games is NU's best three-game total offense average since the 1997 season when NU averaged 543.3 yards per game through the first three contests.

The offensive success has come despite the absence of senior I-back **Rex Burkhead** for all but three carries in the first quarter of the opener. Without Burkhead, Nebraska has shown its numerous offensive playmakers.

Seven players scored a touchdown for Nebraska against Southern Miss. The last time NU had seven players reach the end zone was in 2006 against Nicholls State when seven Huskers combined for eight offensive touchdowns.

• Twelve Huskers have caught a pass this season, including 10 in the season opener. The 10 players with a reception against Southern Miss marked the fourth time in Bo Pelini's five seasons as head coach that Nebraska has had 10 or more players catch passes in a game. Nebraska has eight players with a reception of at least 20 yards this season.

• Nine players had a rushing attempt in the season opener against Southern Miss, led by **Ameer Abdullah**'s 15 rushes. Nebraska fullbacks had five carries in the game, including four by **Mike Marrow**. His four carries were the most by an NU fullback since 2003.

▶ In Burkhead's absence, sophomore I-back **Ameer Abdullah** has carried the biggest share of the running game. Abdullah is averaging 122.3 yards per game, including career highs of 30 carries, 167 yards and two touchdowns against Arkansas State. Abdullah had topped the century mark for the first time at UCLA with 16 carries, 119 yards and two touchdowns. Abdullah and quarterback **Taylor Martinez** (112 yards) combined for the 70th game in school history with a pair of 100-yard rushers. Four rushers have a run of at least 40 yards this season.

• The NU offense has shown the ability to put together long drives in 2012. Through three games, Nebraska has had eight scoring drives of 75 yards or longer, including four against Southern Miss, three at UCLA and one against Arkansas State.

Nebraska has 20 offensive plays of 20 yards or more, including nine rushes and 11 pass plays.

NEBRASKA ENJOYING SUCCESS ON FIRST DOWN

A big part of Nebraska's early-season success offensively has been the Huskers' efficiency on first down. Through three games, NU has posted an average gain of 7.9 yards on first down. The Huskers have run 105 first-down plays this season and totaled 826 yards, producing 52 percent of their total yards on first down.

Nebraska totaled 359 yards on 38 first-down snaps in the season opener against Southern Miss, averaging 9.4 yards on first down. Against UCLA, the Huskers gained 194 yards on 33 first-down snaps, an average of 5.9 yards per play, and in a 42-13 win over Arkansas State the Huskers rolled up 273 yards on 34 first-down attempts, for an average of 8.0 yards per play.

NU's ability to succeed on first down has been an indicator of offensive success. In its first six quarters, Nebraska racked up 73 points, while averaging 8.7 yards on its first down attempts. In the second half at UCLA, NU struggled on first down, averaging just 1.3 yards per play, before rebounding in the win over Arkansas State.

HUSKERS AT HOME IN RED ZONE

The Red Zone has been good to Nebraska through the season's first three games. Offensively, the Huskers have scored on 11 of their 15 trips into the red zone, producing 10 touchdowns. Defensively, the Blackshirts have allowed the opponent to score on just seven of their 12 trips to the red zone, including only two touchdowns. The opposition's 17 percent touchdown rate in the Nebraska red zone ranks seventh nationally.

Overall, Nebraska has outscored their opponents 73-29 in red-zone trips.

BURKHEAD AND MARTINEZ GIVE NU ONE OF NATION'S TOP RUSHING TANDEMS

Nebraska's rushing attack has been among the nation's best each of the past two seasons and appears to be very potent again in 2012. Through three games, NU ranks eighth nationally averaging 295.0 rushing yards per game. The big numbers have come without the services of senior I-back **Rex Burkhead** who has missed 11 of 12 quarters with a sprained knee. Burkhead and junior quarterback **Taylor Martinez** led the way on the ground last season and are expected to rank among the nation's top rushing tandems.

Burkhead finished 2011 ranked 19th nationally in rushing, averaging 104.4 yards per game. Burkhead's 1,357 rushing yards ranked seventh in NU history, were the most by a Husker since 2002 and the most by a Nebraska running back



2012 NEBRASKA FOOTBALL

HUSKERS.COM



HUSKERS PUT TOGETHER

CLEAN EFFORT IN SEASON OPENER

Nebraska had an explosive offensive effort in its 49-20 season-opening win over Southern Miss. It was also one of Nebraska's most disciplined efforts in recent seasons.

▶ Nebraska did not have a turnover in the game, marking the first time NU did not have a turnover in the season opener since 2002 against Arizona State. Last season Nebraska had zero turnovers in two of 13 games (Iowa, Minnesota).

Nebraska did not put the ball on the ground with a fumble. The fumble-free effort was Nebraska's first since the 2009 Holiday Bowl victory over Arizona.

▶ Nebraska committed just two penalties in the game, its fewest in Bo Pelini's tenure as head coach. The last time Nebraska committed two or fewer penalties came at Kansas State in 2006. The last time NU had fewer penalties was zero against Maine in the 2005 season opener.

▶ In three games, Nebraska has committed a total of 13 penalties for 124 yards, averages of 4.3 penalties and 41.3 yards per game. Those totals rank as the 21st and 38th fewest in the nation, respectively.

MARTINEZ STARTS THIRD CONSECUTIVE SEASON OPENER

Junior quarterback **Taylor Martinez** made his 26th career start in Saturday's victory over Southern Miss. The 6-1, 200-pound Martinez started Nebraska's season opener for the third straight year, becoming just the third Husker signal caller to start the season opener three straight seasons. Martinez also became the first quarterback in school history to start the season opener as a freshman, sophomore and junior. The previous two quarterbacks to start three consecutive season openers were Steve Taylor in 1986, 1987 and 1988, and Tommie Frazier in 1993, 1994 and 1995. Both Taylor and Frazier earned All-America honors during their Nebraska careers.

MARTINEZ GAME-BY-GAME IN 2012

	Rushing				Passing			
Game	Att.	Yards	TD	Lg	C-A-I	Yds.	TD	Lg
SO MISS	6	10	0	10	26-34-0	354	5	36
UCLA	13	112	1	92	17-31-1	179	0	36
ASU	11	54	1	27	13-14-0	180	2	42

MARTINEZ'S TOP CAREER PASSING GAMES 2010

23-35-0, 323 yards, 5 TD at Oklahoma State **2011** 10-21-2, 219 yards, 2 TD vs. Fresno State 28-37-0, 289 yards, 2 TD vs. Northwestern **2012** 26-34-0, 354 yards, 5 TD vs. Southern Miss

TOP FIVE PASS EFFICIENCY GAMES

IN NEBRASKA SCHOOL HISTORY

Player, Game, Date	Rating
1. Steve Taylor vs. UCLA, Sept. 12, 1987	298.2
(10-15-0, 217 yards, 5 TD)	
2. Gerry Gdowski, vs. Oklahoma, Nov. 18, 1989	294.0
(12-15-0, 225 yards, 4 TD)	
3. Joe Dailey, vs. Baylor, Oct. 16, 2004	291.1
(13-20-0, 342 yards, 5 TD)	
4. Scott Frost vs. Kansas, Oct. 26, 1996	270.2
(12-16-0, 254 yards, 3 TD)	
5. Taylor Martinez vs. Ark. St., Sept. 15, 2012	248.0
(13-14-0, 180 yards, 2 TD)	

B

since 1997. He now has 2,722 career rushing yards, just 21 yards outside of the top 10 on the NU career rushing list. Martinez is in a position to challenge nearly every Nebraska career record for rushing by a quarterback. The Corona, Calif., native enters the Idaho State game with 2,015 rushing yards to rank fourth among Nebraska quarterbacks. Against Arkansas State last week, Martinez ran for 54 yards to become the 27th Husker - and fourth quarterback - to rush for 2,000 career yards.

With Martinez now past 2,000 career rushing yards, Nebraska has two players in the same backfield with 2,000 career rushing yards for the first time since 2000, and the fifth time in school history. Nebraska has had only four backfields (1978, 1982, 1992, 2000) in school history with multiple players owning 2,000 career rushing yards. The 2000 backfield, which featured quarterback Eric Crouch and I-backs Dan Alexander and Correll Buckhalter, is the only other backfield in school history to feature both a quarterback and an I-back with 2,000 yards rushing each.

Husker Backfields with Multiple Players with 2,000 Career Rushing Yards

- 1. 1978 I.M. Hipp (IB), Rick Berns (IB)
- 2. 1982 Roger Craig (IB), Mike Rozier (IB
- 3. 1992 Calvin Jones (IB), Derek Brown (IB)
- 4. 2000 Eric Crouch (QB), Dan Alexander (IB), Correll Buckhalter (IB)
- 5. 2012 Taylor Martinez (QB), Rex Burkhead (IB)

Together, Burkhead and Martinez racked up 2,231 rushing yards in 2011. That figure ranked as the second-best quarterback-running back rushing total in the nation last season. The twosome was the top returning QB-RB rushing tandem in the country, just ahead of Michigan's Denard Robinson and Fitzgerald Toussaint.

FBS Top Returning Quarterback-Running Back Rushing Combos

1. Nebraska, 2,231 yards (Rex Burkhead, RB, 1,357; Taylor Martinez, QB, 874)

- 2. Michigan, 2,217 yards (Denard Robinson, QB, 1,176; Fitzgerald Toussaint, RB, 1,041)
- 3. Missouri, 2,149 yards (Henry Josey, RB, 1,168; James Franklin, QB, 981)
- 4. Kansas State, 2,111 yards (Collin Klein, QB, 1,141; John Hubert, RB, 970)

MARTINEZ HOPES TO CONTINUE SEPTEMBER SUCCESS

Junior quarterback **Taylor Martinez** had a sparkling season-opening effort for the third straight season against Southern Miss. The Corona, Calif., native threw for a career-high 354 yards and connected for five touchdowns in NU's 49-20 win. The prolific passing effort added to two monster rushing efforts in Martinez's season-opening starts in 2010 and 2011.

In leading NU to a 3-0 mark in season openers the past three seasons, Martinez has a combined 878 yards of total offense, including 606 passing yards and 272 yards on the ground.

TAYLOR MARTINEZ IN SEASON OPENERS

		Passing			Rushing	3	
Opponent	C-A-INT	Yds.	TD	Att.	Yds.	Avg.	TD
2010 vs. W. Kentucky	9-15-0	136	0	7	127	18.1	3
2011 vs. Chattanooga	11-22-0	116	0	19	135	7.1	3
2012 vs. So. Miss		354	5	6	10	1.7	0
3-Year Totals	46-71-0	606	5	32	272	8.5	6

TAYLOR MARTINEZ IN SEPTEMBER

		Passing			Rushing		
Opponent	C-A-INT	Yds.	TD	Att.	Yds.	Avg.	TD
2010							
Western Kentucky	9-15-0	136	0	7	127	18.1	3
Idaho	12-17-1	106	0	14	157	11.2	2
at Washington	7-11-0	150	1	19	137	7.2	3
South Dakota State	6-14-2	140	1	13	75	5.8	0
2011							
Chattanooga	11-22-0	116	0	19	135	7.1	3
Fresno State	10-21-2	219	1	15	166	11.1	2
Washington	10-21-0	155	2	17	83	4.8	1
Wyoming	12-21-0	157	1	12	37	3.1	1
2012							
Southern Miss	26-34-0	354	5	6	10	1.7	0
UCLA	17-31-1	179	0	13	112	8.6	1
Arkansas State	13-14-0	180	2	11	54	4.9	1
Totals	133-221-6	1,892	13	146	1,093	7.5	17

Martinez has extended his excellent early season play throughout the month of September. In 11 career September games, Martinez has thrown for 1,892 yards and 13 touchdowns, while rushing for 1,093 yards and 17 touchdowns. He has averaged 271.4 yards of total offense in his September starts.

Martinez has 16 rushes of 20 yards or more in September, and has scored 17 of his 21 career rushing touchdowns in that month. Martinez has three September games with three rushing touchdowns, and runs of 43 (twice), 45 (twice), 47, 67, 80 and 92 yards in the month.

He has guided NU to a 10-1 record in the month of September the past three seasons, suffering the first loss at UCLA last. The Husker offense has averaged 41.1 points in nine September games under Martinez's direction.

NU CAREER QB RUSHING YARDS

<u>Rk.</u>	Player, Years	Yards
1.	Eric Crouch, 1998-2001	3,434
2.	Jammal Lord, 2000-03	2,573
3.	Steve Taylor, 1985-88	2,125
4.	Taylor Martinez, 2010-present	2,015
5.	Tommie Frazier, 1992-95	1,955

NU CAREER PASSING YARDS

	U CAREER FASSING TARDS	
Rk.	Player, Years	Yards
1.	Zac Taylor, 2005-06	5,850
2.	Joe Ganz, 2006-08	5,125
3.	Dave Humm, 1972-74	5,035
4.	Jerry Tagge, 1969-71	4,704
5.	Eric Crouch, 1998-2001	4,481
6.	Taylor Martinez, 2010-present	4,433
7.	Tommie Frazier, 1992-95	3,521
8.	Turner Gill, 1980-83	3,317

NU QB SEASON RUSHING YARDS

Rk.	Player, Year	Yards
1.	Jammal Lord, 2002	1,412
2.	Eric Crouch, 2001	1,115
3.	Scott Frost, 1997	1,095
4.	Eric Crouch, 2000	971
5.	Taylor Martinez, 2010	965
6.	Jammal Lord, 2003	948
7.	Gerry Gdowski, 1989	925
8.	Eric Crouch, 1999	889
9.	Taylor Martinez, 2011	874
10.	Steve Taylor, 1988	826

NU CAREER TOTAL OFFENSE YARDS

Rk.	Player, Years	Yards			
1.	Eric Crouch, 1998-2001	7,915			
2.	Taylor Martinez, 2010-present	6,448			
3.	Zac Taylor, 2005-06	5,777			
4.	Tommie Frazier, 1992-95	5,476			
5.	Joe Ganz, 2005-08	5,466			

NU SEASON TOTAL OFFENSE YARDS

<u>Rk</u> .	. Player, Year	Yards
1.	Joe Ganz, 2008	3,826
2.	Zac Taylor, 2006	3,165
3.	Taylor Martinez, 2011	2,963
4.	Jammal Lord, 2002	2,774
5.	Eric Crouch, 2001	2,625
6.	Zac Taylor, 2005	2,612
7.	Taylor Martinez, 2010	2,596
8.	Sam Keller, 2007	2,344
9.	Jerry Tagge, 1971	2,333
10.	Scott Frost, 1997	2,332

MARTINEZ HAS RECORD-SETTING

ACCURACY AGAINST ARKANSAS STATE

Nebraska quarterback Taylor Martinez completed 13-of-14 passes in the Huskers' 42-13 victory over Arkansas State. The 92.9 percent completion percentage marked the highest single-game mark in school history with a minimum of 10 attempts. Martinez's effort surpassed the previous record of 91.7 percent by Turner Gill (11-of-12) against Kansas State in 1982.

Martinez's pass efficiency rating of 248.0 was also the fifth-best single-game efficiency rating in Nebraska history.

FBS QUARTERBACK CAREER RUSHING

Rk. Player, School, Yr.	Yards
1. Denard Robinson, Michigan, Sr.	3,580
2. Trent Steelman, Army, Sr.	2,191
3. Alex Gillett, Eastern Michigan, Sr.	2,139
4. Taylor Martinez, Nebraska, Jr.	2,015

HUSKERS.COM



MARTINEZ CONTINUING CHARGE UP NEBRASKA STATISTICAL CHARTS

The strong starts to both the 2010 and 2011 seasons have catapulted Martinez to record-setting seasons as a freshman and a sophomore, and he is hopeful that this year's strong start will provide a similar springboard. Martinez accounted for 2,596 yards of total offense as a freshman in 2010, shattering the NU frosh record, and his 2,963 total offense yards last season were the most ever by a Husker sophomore and the third-most by any player in school history. Through three games in 2012, Martinez is averaging 296.3 yards of total offense to rank third in the Big Ten and 21st nationally.

Martinez has thrown for 713 yards this season, while rushing for 176 more. His 354 passing yards against Southern Miss was a career best and his 364 yards of total offense was his fourth-best career effort. The quick start to his junior campaign has pushed Martinez's career totals to 4,433 passing yards and 2,015 rushing yards. In addition to moving up the Husker career record book, Martinez also joined an elite group of players in NCAA history against Arkansas State.

• With the 354-yard passing effort against Southern Miss, Martinez became just the sixth Husker to throw for 4,000 career yards. By reaching the milestone in the first game of his junior season, Martinez became the first Husker quarterback to total 4,000 career passing yards before his senior season. Martinez enters this week's game with 4,433 career passing yards, good for sixth place in school history. He needs 49 passing yards to pass Eric Crouch for fifth on that list and is 1,417 yards from the top spot on that list (Zac Taylor, 5,850 yards, 2005-06).

• Martinez has 2,015 career rushing yards. Against Arkansas State, he became the 27th Husker to rush for 2,000 career yards, and just the fourth quarterback to reach that rushing plateau. Martinez currently ranks fourth on Nebraska's all-time guarterback rushing chart, 110 yards behind Steve Taylor.

• With 4,433 career passing yards and 2,015 career rushing yards, has become just the 25th quarterback in NCAA history to have thrown for 4,000 yards and rushed for 2,000 yards. Martinez is just the second Husker in that group, joining Eric Crouch, and Martinez is only the 13th player to reach the milestone prior to his senior season.

• Martinez has 6,448 yards of career total offense. He passed Zac Taylor for second place on NU's all-time total offense chart in the season opener, and he is only the second Husker to accumulate 6,000 yards of total offense. Eric Crouch holds the school record with 7,915 yards of career total offense, a mark Martinez could threaten by season's end.

• Martinez has 30 career passing touchdowns, including seven in 2012. Martinez became the ninth quarterback in school history with 30 passing touchdowns. The Nebraska career record for passing touchdowns is 45 by Zac Taylor (2005-06).

Though only a junior, quarterback Taylor Martinez has put up career numbers that rank among the best of any active NCAA quarterback, as the chart below illustrates. Martinez and Louisiana-Monroe's Kolton Browning are the only junior quarterbacks in the country to rank in the top 20 in career total offense, career rushing and touchdowns responsible for.

MARTINEZ'S ACTIVE NCAA CAREER QUARTERBACK RANKINGS

	to a to a the contract of the		
Category	Martinez's Total	Rank Among Active NCAA QBs	Rank Among Non-Seniors
Rushing Yards Per Carry	5.3	2nd	1st
Rushing Yards	2,015	4th	1st
Yards Per Play	6.8	12th	6th
TDs Responsible For	53	13th	3rd
Total Offense Per Game	222.3	14th	5th
Total Offense	6,448	16th	4th

BURKHEAD A WORKHORSE IN NU RUSHING ATTACK

Senior I-back Rex Burkhead was the focal point of the NU rushing attack in 2011, topping 100 yards seven times, while recording at least 20 carries eight times, including a school-record 38 carries against Iowa. The 5-11, 210-pound Burkhead figures to again be a workhorse for the Husker ground game in 2012, however he has more depth and

experience behind him at I-back this fall. That depth has come into play early in the season as Burkhead has been sidelined by a knee injury since midway through the first quarter of the season opener. Burkhead is hopeful of returning to action this week against Idaho State.

▶ Burkhead's 284 rushing attempts in 2011 were just two shy of the school record of 286 attempts by Lawrence Phillips in 1994. Among players returning for the 2012 season, Burkhead's 284 attempts ranked as the sixth-highest total in the nation.

 Burkhead has 540 career rushing attempts, which ranks as the seventh-most in Nebraska history. He is 128 rushing attempts away from Mike Rozier's school record of 668 rushing attempts.

▶ Burkhead's 540 career rushing attempts are the fourthmost among active players in the FBS ranks, trailing only Fresno State's Robbie Rouse, Wisconsin's Montee Ball and Denard Robinson of Michigan.

In addition to the possibility of becoming NU's all-time leader in rushing attempts, Burkhead is poised to make a significant dent in the Husker record book this season. Before leaving with the injury against Southern Miss, Burkhead made his mark with a career-long 57-yard rush for a touchdown on the game's opening series. He totaled 68 rushing yards on his three carries.

NU CAREER RUSHING YARDS				
Rk. Player, Years	Yards			
1. Mike Rozier, 1981-83	4,780			
5. Calvin Jones, 1991-93	3,153			
6. Ken Clark, 1987-89	3,037			
7. I.M. Hipp, 1977-79	2,814			
8. Lawrence Phillips, 1993-95	2,777			
9. Dahrran Diedrick, 1999-2002	2,745			
10. Cory Ross, 2002-05	2,743			
11. Rex Burkhead, 2009-present	2,722			
12. Derek Brown, 1990-92	2,699			
20. Jeff Kinney, 1969-71	2,244			
21. Doug DuBose, 1982-85	2,205			
22. Bobby Reynolds, 1950-52	2,196			
23. Jarvis Redwine, 1979-80	2,161			
24. Tony Davis, 1973-75	2,153			
25. Steve Taylor, 1985-88	2,125			
26. Monte Anthony, 1974-77	2,077			
27. Taylor Martinez, 2010-present	2,015			

BURKHEAD 100-YARD RUSHING GAMES

18 carries, 100 yards, TD at Colorado 2010

13 carries, 104 yards, TD at Washington 20 carries, 129 yards, 2 TD at Iowa State 19 carries, 101 yards vs. Colorado 2011

22 carries, 120 yards, 2 TD vs. Washington 15 carries, 170 yards, 2 TD at Wyoming 26 carries, 119 yards, TD vs. Ohio State 23 carries, 117 yards, TD at Minnesota 35 carries, 130 yards, 2 TD vs. Michigan St. 25 carries, 121 yards, TD at Penn State 38 carries, 160 yards, TD vs. Iowa

NU SEASON RUSHING YARDS

<u>Rk.</u>	Player, Year	Yards
1.	Mike Rozier, 1983	2,148
2.	Ahman Green, 1997	1,877
3.	Lawrence Phillips, 1994	1,722
4.	Mike Rozier, 1982	1,689
5.	Ken Clark, 1988	1,497
6.	Jammal Lord, 2002	1,412
7.	Rex Burkhead, 2011	1,357
8.	Bobby Reynolds, 1950	1,342
9.	Derek Brown, 1991	1,313
10.	I.M. Hipp, 1977	1,301

NU SEASON TOUCHDOWNS

<u>Rk.</u>	Player, Year	TDs
1.	Mike Rozier, 1983	29
2.	Ahman Green, 1997	22
	Bobby Reynolds, 1950	22
4.	Eric Crouch, 2000	20
5.	Eric Crouch, 2001	19
	Scott Frost, 1997	19
7.	Eric Crouch, 1999	17
	Mike Rozier, 1982	17
	Johnny Rodgers, 1972	17
	Johnny Rodgers, 1971	17
	Rex Burkhead, 2011	17

NU SEASON MOST FIELD GOALS

<u>Rk</u>	. Player, Year	FGs
1.	Alex Henery, 2009	24
2.	Brett Maher, 2011	19
	Jordan Congdon, 2005	19

NU CAREER FIELD GOALS MADE

NO CAREER HELD GOALS MADE				
<u>Rk.</u>	Player, Years	FGs		
1.	Alex Henery, 2007-10	68		
2.	Kris Brown, 1995-98	57		
3.	Josh Brown, 1999-2002	43		
4.	Dale Klein, 1984-86	27		
5.	Gregg Barrios, 1986-90	26		
6.	Byron Bennett, 1990-93	24		
	Jordan Congdon, 2005-06	24		
8.	Brett Maher, 2009-present	22		
	Billy Todd, 1977-78	22		

NINE HUSKER SENIORS NAMED TO

SENIOR BOWL WATCH LIST

Nebraska placed a nation-leading nine players on the first-ever Senior Bowl watch list released in late August.

The Huskers on the Senior Bowl watch list include Rex Burkhead, Will Compton, Ben Cotton, Sean Fisher, Brett Maher, Cameron Meredith, Kyler Reed, Daimion Stafford and Baker Steinkuhler. Nebraska joins Alabama and Georgia as the only schools with nine selections.

The watch list features 309 seniors from 114 schools for the 2012 football season. The 2013 Senior Bowl is scheduled for Jan. 26, in Mobile, Ala.

• Burkhead has 2,722 career rushing yards, and is just 22 yards from the top 10 on the NU career list. If Burkhead could post a second consecutive 1,000 yard season he would finish third on the NU career rushing list, trailing only 1983 Heisman winner Mike Rozier (4,780) and Ahman Green (3,880).

HUSKERS.COM

▶ The Texas native has racked up 11 career 100-yard rushing games, including seven in 2011. His 11 career 100-yard games are tied for 11th in school history. Rozier tops the chart with 26 career 100-yard games, followed by Green (20), Eric Crouch (17) and Calvin Jones (16).

• Burkhead has 26 career rushing touchdowns, including 15 as a junior. With five rushing touchdowns as a senior, Burkhead would become only the ninth Husker in school history to record 30 rushing touchdowns. Just four players have reached 40 career rushing touchdowns at Nebraska.

• Burkhead reached the end zone in each of the first 10 games last season, the longest streak to open a season in NU history. The 10 straight games with a touchdown also tied the overall record for most consecutive games with at least one touchdown (Eric Crouch, 10, 2000-01).

Bell, ENUNWA LEADING NEBRASKA RECEIVING CORPS

The Nebraska passing game has been much improved early in the 2012 season. Much of the discussion about the improved aerial effort by Nebraska has been in regard to quarterback Taylor Martinez. However, receivers **Kenny Bell** and **Quincy Enunwa** have also appeared to take their games to another level this fall.

Bell has caught 10 passes in the first three games and averages 20.5 yards per catch and 68.5 yards per game. His yards per game total ranks fifth in the Big Ten. Bell has already matched his 2011 touchdown total with three receiving scores this season, including a pair of touchdown grabs against Arkansas State. Bell also established career highs with six catches for 108 yards a week earlier at UCLA. His 108-yard effort was the first time an NU receiver had topped the century mark since Niles Paul at Oklahoma State in 2010. Bell has caught at least one pass in each of the past 15 games, including at least three catches in eight of those games.

Enunwa has also been steady in the passing game. The California native leads the Huskers with 13 receptions, including at least three catches in every game this season.

MAHER CONTINUING NEBRASKA TRADITION OF KICKING SUCCESS

In recent years, Nebraska has produced a line of place-kickers and punters that could rival any school in the country. Since 1999, three NU place-kickers have had extensive NFL careers, including two active kickers, and the Huskers have also placed two punters in the NFL.

Senior **Brett Maher** had the unenviable task of replacing Alex Henery as Nebraska's starting place-kicker and punter in 2011. Henery made his mark on the NU program by becoming NU's all-time leading scorer and the most accurate field goal kicker in NCAA history, while earning All-America honors in 2010.

Maher, a Kearney, Neb., native, was more than up to the challenge in his first season as a starter. Maher was named both the Big Ten Kicker of the Year and the Big Ten Punter of the Year. This fall, Maher should again be a strong contender for conference awards, while being a leading candidate for both the Groza Award and the Ray Guy Award. Maher is one of just two players on the watch lists for both awards. In addition to handling place-kicking and punting chores, Maher also kicks off for Nebraska and is one of seven returning players in the FBS ranks who handled punts, field goals, PATs and kickoffs in 2011.

Maher connected on four field goals in his first start against Chattanooga in 2011, and built on that effort. He made 19-of-23 field goals, including 16-of-17 from inside 50 yards. His 19 field goals tied for second in school history, behind only Henery's 24 field goals in 2009. Maher also made 43-of-44 PAT attempts and his 7.7 points per game ranked third in the Big Ten.

He was equally efficient in the punting department, averaging 44.5 yards per punt, the sixth-highest single-season average in school history. His average topped the Big Ten and ranked 10th nationally. Maher boomed 20 punts of at least 50 yards and pinned the opposition inside their own 20 on 24 of his punts.

Maher has made 3-of-6 field goals to start the 2012 season, including three field goals at UCLA. Maher connected on a 54-yard field goal at the Rose Bowl, the longest field goal in school history away from Memorial Stadium. Maher remains among the nation's most accurate career kickers at 75.9 percent. The UCLA game marked Maher's sixth career game with at least two field goals. His 22 career field goals rank in a tie for eighth in school history, and he is poised to become just the fourth Nebraska kicker to make 30 career field goals. Maher is averaging 41.1 yards on 10 punts this season, including four punts of more than 50 yards.

Maher was also one of five former walk-ons to be placed on scholarship for the 2012 season.

FIVE WALK-ONS PLACED ON SCHOLARSHIP

NU Coach Bo Pelini announced during fall camp that five Huskers had been placed on scholarship after originally joining the team as walk-ons. The group included senior place-kicker **Brett Maher**, senior offensive guard **Seung Hoon Choi**, senior center **Justin Jackson**, senior safety **Justin Blatchford** and junior offensive guard **Spencer Long**.

Pelini has made the walk-on program a huge priority since taking over the Nebraska program. In his first five recruiting classes, Nebraska has welcomed more than 100 walk-on players into the Nebraska program. In his first five seasons, Pelini has placed 19 players on scholarship prior to the start of the season.

A senior from Kearney, Neb., Maher has continued Nebraska's excellence on special teams. He earned first-team All-Big Ten honors last season as both a punter and place-kicker.

Long emerged as a starter at offensive guard during his sophomore season in 2011, and earned second-team All-Big Ten honors. The Omaha, Neb., native enters the season as a preseason All-Big Ten choice.

The other guard spot on the offensive line is manned by Choi. A native of Korea, Choi played his high school football at Lincoln Christian High School and earned a starting job midway through 2011.

COMBINED DEFENSIVE NUMBERS

(2009-CURRENT)

TOTAL DEFENSE						
Team GP Yds. YPG						
Alabama	43	10,158	236.2			
TCU	41	11,052	269.6			
Texas	42	12,093	287.9			
Florida	43	12,416	288.7			
Ohio St.	42	12,201	290.5			
LSU	43	12,528	291.4			
Boise St.	42	12,388	294.9			
S. Carolina	43	13,296	309.2			
Nebraska 44 13,761 312.8						

SCORING DEFENSE

Team	GP	Pts.	PPG
Alabama	43	460	10.7
TCU	41	607	14.8
LSU	43	637	14.8
Ohio St.	42	676	16.1
Boise St.	42	678	16.1
Nebraska	44	762	17.3

PASS EFFICIENCY DEFENSE

Opp. Pass Numbers					
Team	%	INT	Yds	TD	Rating
Alabama	49.3	65	6,521	30	91.22
Nebraska	49.7	51	7,676	41	100.83
LSU	53.9	56	7,607	39	104.70

PASSING YARDS PER GAME

Team	GP	Yds.	YPG
Alabama	43	6,521	151.7
Air Force	41	6,668	162.6
Florida	43	7,278	169.3
TCU	41	6,983	170.3
Nebraska	44	7,676	174.5
LSU	43	7,607	176.9

2012 GAME-BY-GAME

DEFENSE

RUSHING

ROSING					
Game	Att.	Yds.	TD	Long	
SO MISS	47	185	0	17	
UCLA	56	344	0	54	
ASU	37	148	0	15	
PASSING					
Game	Passes	Yds.	TD	Long	Sacks
SO MISS	7-19-0	75	1	24	3-17
UCLA	22-36-0	305	4	49	3-18
ASU	16-32-1	138	0	22	3-12
SACKS/T	FL				
Game	Sacks	Yds.	TFL	Yards	
SO MISS	3	17	8	30	
UCLA	3	18	7	22	
ASU	3	12	6	15	

TEAM

TURNOVER MARGIN							
	Turnov	ers		Takeaw	ays		
Game	Fumb.	INT	Total	Fumb.	INT	Total	+/-
SO MISS	0	0	0	1	0	1	+1
UCLA	1	1	2	1	0	1	-1
ASU	4	0	4	1	1	2	-2

PENALTIES

	NU	NU Opponent		
Game	Pen.	Yds.	Pen.	Yds.
SO MISS	2	30	4	35
UCLA	7	60	11	126
ASU	4	34	6	39

Jackson has played both offensive and defensive line during his Nebraska career. Last season, he s portion of the year on offense, before moving back to defensive tackle when injuries hit that position hard. The Roca, Neb., native moved back to offense last season and is the Huskers' starter at center.

A native of Ponca, Neb., Blatchford has been a standout on NU's special teams for each of the past three years. He also has played a role as a dime back on the NU defense and will compete for playing time at safety.

HUSKER DEFENSE LOOKS TO CONTINUE BLACKSHIRT TRADITION

The Nebraska defense has long been regarded as one of the nation's best. That tradition of excellence for the Blackshirt defense has thrived under Head Coach Bo Pelini, who enters his fifth season in 2012.

The defensive highlights in Pelini's first four seasons, include...

> The 2009 defense led the nation at 10.4 points per game, and held seven foes to single digits and eight teams to 10 or fewer points. Both of those totals led the nation. Nebraska posted two shutouts for the first time since 2003.

▶ Nebraska's 10.4 points per game allowed in 2009 were the fewest since the 1984 defense led the nation by allowing just 9.5 points per game. NU had not allowed fewer than 15 points per game since 2003.

Only 21 Nebraska opponents have scored as many as 17 points since the start of the 2009 season (44 games). In that stretch, Nebraska has allowed 10 or fewer points in 15 games.

Nebraska led the nation in pass efficiency defense in 2009, and finished third in the category in 2010. The Huskers also finished seventh in total defense in 2009.

> The Huskers' combined numbers since the start of the 2009 season rank among the nation's best. Since the start of 2009, Nebraska ranks ninth in composite total defense, allowing 312.8 yards per game over the past 44 games. The Huskers are sixth in that time span in scoring defense (17.3 ppg), second in pass efficiency defense (104.70 rating) and fifth in passing yards allowed per game (174.5 ypg).

2012 HUSKERS MIX EXPERIENCE AND YOUTH

The 2012 Nebraska Cornhuskers boast a great deal of experience, including a senior class of 30 players. The group was Head Coach Bo Pelini's first recruiting class and includes 24 fifth-year seniors. Nearly every member of the senior class is competing for playing time this season, with well over 20 seniors competing for a spot in the two deep. The Blackshirt defense alone featured five fifth-year seniors in the starting lineup in game one.

While Pelini's fifth team is arguably his most experienced and deepest squad, several newcomers to the program have made an impact during fall camp and could earn an opportunity for playing time. Four true freshmen have seen action including I-back Imani Cross, defensive tackle Aaron Curry, defensive end Avery Moss and defensive back Charles Jackson. Junior-college transfers Zaire Anderson at linebacker and Mo Seisay at cornerback and both saw extensive action against Arkansas State.

SOLICH, SIX FORMER PLAYERS SET FOR INDUCTION INTO NEBRASKA FB HALL OF FAME

The Nebraska Chapter of the National Football Hall of Fame will induct its 2012 class in Lincoln this weekend. The group will officially be inducted at a banquet on Friday evening, then will be honored on the field on Saturday afternoon.

The 2012 class is headlined by former Husker coach Frank Solich, who becomes the first person to join the Nebraska Football Hall of Fame as both a coach and player. The current head coach at Ohio University, Solich will not be able to attend this weekend's festivities. Solich guided Nebraska to a 58-19 record in six seasons as head coach from 1998 to 2003. Solich was inducted to the Hall of Fame for his playing accomplishments at Nebraska 20 years ago.

Solich is joined by six Nebraska players in the 2012 Nebraska Football Hall of Fame Class. Ahman Green (1995-96-97) earned All-America honors at running back in 1997 and ranks No. 2 on Nebraska's career rushing chart (and No. 1 on the all-time rushing chart of the Green Bay Packers). **DeJuan Groce** (1999-00-01-02) was a standout defensive back on Solich's teams and earned All-America honors as a punt returner in 2002, when he returned four punts for touchdowns.

The other four 2012 inductees include center Josh Heskew, a two-time all-conference player who lettered on two national title teams; NCAA record-setting place-kicker Dale Klein; defensive end Steve Manstedt, who began his career as a walk-on and went on to play with the Washington Redskins in the NFL, and defensive end Bill Weber, a four-year letterwinner from 1981 to 1984 who was part of four Big Eight championship teams.

In addition to Solich and the five Husker players, the 2012 banquet will feature two special award winners - Dan (Larry the Cable Guy) and Cara Whitney, who will receive the Clarence E. Swanson Meritorious Service Award and Ron and Jeanie Carson, who will receive the Nebraska Chapter's Lyell Bremser Special Merit Award. Both couples have made major commitments to Nebraska football as well significant contributions to their respective communities in the Lincoln and Omaha areas.

Rounding out the 2012 Nebraska Football Hall of Fame class are two former Kearney State College/University of Nebraska-Kearney players - Jim Irwin, an end who played from 1960 to 1963 and Mitch Johnson, a defensive back and punt returner who played from 1973 to 1976.

2012 NEBRASKA FOOTBALL

HUSKERS' TOP 10 HOME CROWDS

No.	Attend.	Opponent	Date
1.	86,304	LaLafayette (W, 55-0)	Sept. 26, 2009
2.	86,115	Oklahoma (W, 10-3)	Nov. 7, 2009
3.	86,107	Texas Tech (L, 31-10)	Oct. 17, 2009
4.	85,998	Kansas State (W, 17-3)	Nov. 21, 2009
5.	85,938	Iowa State (L, 9-7)	Oct. 24, 2009
6.	85,907	Missouri (W, 31-17)	Oct. 30, 2010
7.	85,831	Virginia Tech (L, 35-30)	Sept. 27, 2008
8.	85,800	Colorado (W, 37-14)	Nov. 24, 2006
9.	85,732	Idaho (W, 38-17)	Sept. 11, 2010
10.	85,719	Florida Atlantic (W, 49-3)	Sept. 5, 2009

LARGEST CROWDS TO SEE NEBRASKA PLAY

No.	Opponent	Attend.		
1.	at Michigan, Nov. 19, 2011	113,718		
2.	at Penn State, Sept. 14, 2002	110,753		
3.	at Penn State, Nov. 12, 2011	107,903		
4.	Miami (Rose Bowl), Jan. 3, 2002	93,781		
5.	Stanford (Rose Bowl), Jan. 1, 1941	92,000		
	at USC, Sept. 16, 2006	92,000		
7.	at Texas A&M, Nov. 20, 2010	90,079		
8.	vs. Louisiana-Lafayette, Sept. 26, 2009	86,304		
9.	vs. Oklahoma, Nov. 7, 2009	86,115		
10.	vs. Texas Tech, Oct. 17, 2009	86,107		
hom	home games in bold			

HUSKERS PROMINENT ON NFL ROSTERS

Nebraska has a long-standing tradition of placing large numbers of players in the NFL. As of Sept. 1, Nebraska had 27 players on active NFL rosters, with several others expected to be re-signed to practice squads in the coming days. The 27 players represent 18 teams.

Nebraska owns one of the most impressive histories of any school in

producing NFL-caliber players. NU had four players selected in the 2012 NFL Draft, a year after having seven players selected in 2011. Since 1997, Nebraska has had 76 players selected in the NFL Draft, including 49 defensive players. Nebraska has had at least three players selected in the draft each of the past 43 seasons.

HUSKERS IN THE NFL

Player	Team
Prince Amukamara, CB	New York Giants
Stewart Bradley, LB	Arizona
Adam Carriker, NT	Washington
Jared Crick, DE	Houston
Lavonte David, LB	Tampa Bay
Alfonzo Dennard, CB	New England
DeJon Gomes, S	Washington
Eric Hagg, S	Cleveland
Roy Helu Jr., RB	Washington
Alex Henery, PK	Philadelphia
Ricky Henry, OL	New Orleans (Practice Squad)
Richie Incognito, OL	Miami
Brandon Jackson, RB	Cleveland
Marcel Jones, OL	New Orleans
Chris Kelsay, DE	Buffalo
Sam Koch, P	Baltimore
Mike McNeill, TE	St. Louis
Carl Nicks, OG	Tampa Bay
Niles Paul, WR	Washington
Zach Potter, TE	Jacksonville
Dominic Raiola, C	Detroit
Barrett Ruud, LB	New Orleans
Scott Shanle, LB	New Orleans
Matt Slauson, OG	New York Jets
Ndamukong Suh, DT	Detroit
Kyle Vanden Bosch, DE	Detroit
Demorrio Williams, LB	San Diego

HUSKERS.COM



NEBRASKA TO CELEBRATE 50TH ANNIVERSARY OF NCAA RECORD SELLOUT S

One of the most remarkable streaks in collegiate sports is expected to reach its 50th anniversary during the 2012 season. Nebraska has sold out every game at Memorial Stadium since Nov. 3, 1962, and the streak now stands at 320 games.

With five remaining home games in 2012, the streak is likely to reach 325 by season's end. Nebraska celebrated the 300th consecutive sellout at Memorial Stadium on Sept. 26, 2009 against Louisiana-Lafayette with a stadium record crowd of 86,304.

Notre Dame is second in all-time consecutive sellouts with 228, 92 fewer than Nebraska.

HUSKERS OWNS DOMINANT EDGE AT MEMORIAL STADIUM

- Nebraska has rewarded the loyalty of its fans with incredible success at Memorial Stadium through the years.
- » Nebraska has won at least six home games in 21 of the past 26 seasons. Nebraska is 143-20 (.877) at home in the last 23 seasons (since 1989). Nebraska finished 6-1 at home in 2011, marking its second straight 6-1 home season.
- » During Nebraska's run of success at home in the past 26 years, NU has had three home winning streaks of 20 or more games, and overall has posted 40 unbeaten and untied home seasons.
- » The Huskers are 512-139-20 (.778, 671 games, 123 years) in Lincoln, and 387-116-13 (.763, 516 games, 90 years) in Memorial Stadium (since 1923). Nebraska has had 43 straight winning home seasons.
- » Nebraska posted its 500th all-time home win against Idaho on Sept. 11, 2010. The 500th home victory put Nebraska in elite company. Only three other schools in college football history (Michigan, Ohio State, Tennessee) reached the 500-win plateau at home before Nebraska.

MEMORIAL STADIUM CONSTRUCTION CONTINUING

Fans in attendance at Memorial Stadium throughout the 2012 season will quickly notice the construction progress in East Stadium. Despite ongoing construction throughout the fall, no seats will be lost to construction issues.

Light construction occurred during the 2011 season, and crews resumed work in full force following Nebraska's regular-season finale against lowa last November. A mild winter and spring allowed construction crews to make great progress and stay on time on the project.

All of the structural steel and pre-cast exterior skin was in place before the season opener, along with the new stadium light towers, which are in a temporary location for the 2012 season. Access to the East Stadium will be through the new entrances and fans will pass through the new concourse to get to their seats.

When fully completed for the 2013 season, the East Stadium expansion will push Nebraska's average attendance beyond 90,000. The expansion will add about 6,000 seats, including a combination of club seats, suites and general public seating, while preserving the rich tradition and original architecture of Memorial Stadium. The East Stadium addition will also include dedicated restrooms and concessions areas. A new grand lobby, expanded concourse, and additional first-aid areas are also included. No current East Stadium seats will be removed, and no season ticket holders will be required to relocate their seats as part of this project.

The addition will also include dedicated areas on the ground floor for research, both for Athletics and UNL Research. In June of 2012, the Big Ten Conference and Ivy League announced a collaboratioin to study brain injuries in sports and much of that research will be done in the East Stadium facilities.

HUSKERS WITH NFL CONNECTIONS

Several current Huskers have family connections with the National Football League. Barney Cotton logged four seasons in the NFL with the Cincinnati Bengals and St. Louis Cardinals from 1979 to 1982, giving his sons Ben, Jake and Sam a direct line to the NFL. Other players whose fathers played in the NFL include Kenny Bell (Ken, Denver, 1986-89), Mike Marrow (Vince, Buffalo, Carolina, N.Y. Jets, Chicago, San Francisco, 1992-99) Baker Steinkuhler (Dean, Houston, 1984-91), Todd Peat Jr. (Todd Sr., Oakland, Arizona).

HUSKER FOOTBALL: A NATIONAL PROGRAM

Nebraska has long been known as one of the nation's most prominent programs. Part of that tradition comes from attracting top student-athletes from all parts of the United States. The 2012 Husker roster is no different.

The 2012 roster includes players from 23 states, including seven states with at least five players on the NU roster. The 2012 roster includes 69 in-state players, with Texas (20), Ohio (9), California (8), and Colorado (6) also with at least five players on the team.

Nebraska's 2012 recruiting class was representative of the geographic diversity on the Husker roster. The Huskers'

- $17\ scholarship\ signees\ in\ 2012\ came\ to\ the\ Nebraska\ program\ from\ 13\ states.$
- » Nebraska signed two players each from Texas, California, Illinois and Ohio in the 2012 class, with single players from nine states.
- » The Huskers have continued to make Texas recruiting a priority. Pelini's first five recruiting classes at Nebraska have included 29 signees from Texas.
- » Pelini and his staff have had success in his homestate of Ohio. Including the two signees in 2012, NU has added six signees from the state in Pelini's five-year tenure.
- » Linebacker Zaire Anderson joined the Nebraska program from Riverside CC in California. Originally from Philadelphia, Anderson is the first Pennsylvania native to sign at Nebraska since 1999.
- » Nebraska's two signees from California marked the 14th straight year the Huskers have added at least one scholarship player from California.

In addition to the talented class of scholarship signees, NU added 22 walk-on prospects to the program. The group of walk-ons includes 18 in-state players and four out-of-state standouts. Nebraska has continued to make the walk-on program a major priority under Pelini's direction, with the Husker program adding 100 walk-ons in his five seasons.



NEBRASKA FOOTBALL FACTS

ТЕАМ
Season of Football
National Championships 5
Back-to-Back National Championship Seasons 2
Undefeated Seasons11
Perfect Seasons
Total Conference Championships
All-Time Games Played
All-Time Record
National Ranking in All-Time Wins
All-Time Bowl Appearances
All-Time Bowl Record
Home Games Played
Home Games Record
Memorial Stadium Games Played
Memorial Stadium Record
Consecutive Home Winning Seasons
Consecutive Home Sellouts
Record in Sellout Streak 277-43
vs. Ranked Teams 42-24
All-Time Record in August 11-0-0 (1.000)
All-Time Record in September 160-38-6 (.799)
All-Time Record in October 350-132-19 (.718)
All-Time Record in November 292-149-15 (.657)
All-Time Record in December 21-11-0 (.656)
All-Time Record in January 13-20-0 (.394)
All-Time Record in February 1-0-0 (1.000)
Since 1962
Away
Road (on campus)294-166-17
Neutral Sites41-43-3
vs. Big Ten Teams
In Big Ten Action (beginning 2011) 5-3 Home
ноте
Away
When Scoring 35+ Points
When Allowing 10 or Less Points
In Overtime
At Night
vs. Ranked Teams
All-Time
Home46-36-0
Away32-61-3
Neutral
as No. 1 Team46-7-1
INDIVIDUAL
College Football Hall of Fame Players
College Football Hall of Fame Coaches
First-Team All-Americans
CoSIDA Academic All-Americans* 102
NCAA Top Eight Award Winners*9
Heisman Trophy Winners
Walter Camp Award Winners 3
Maxwell Trophy Winners1
Outland Trophy Winners*9
Lombardi Trophy Winners 5
Butkus Award Winners1
Johnny Unitas Golden Arm Award Winners 1
Davey O'Brien Award Winners
Rimington Award Winners

100 PERCENT COTTON

Nebraska Associate Head Coach and offensive line coach **Barney Cotton** is in his sixth season as an assistant coach with the Huskers. Cotton also played at Nebraska in the 1970s, and was a graduate assistant in Lincoln in the 1980s.

Cotton now has the unique opportunity to watch three of his sons practice every day as part of the Nebraska football program.

Ben Cotton is a senior tight end for Nebraska and a three-year letterwinner. He completed his prep career at Ames (lowa) High, while his father was an assistant at lowa State.

Jake Cotton is a third-year sophomore who is part of his father's offensive line unit. Jake suffered a season-ending knee injury last year, but played against Southern MIss in the season opener. Jake Cotton played his high school ball at Lincoln Southeast High School.

The youngest of three brothers, **Sam Cotton**, helped Southeast to a Class A state title in 2011, before signing with the Huskers. Sam will join his oldest brother, Ben, as part of the tight end corps in 2012.

- » The Cotton brothers are believed to be the only group of three brothers on one FBS roster in 2012. Central Florida had three brothers–Cliff, Jordan and Justin McCray–on its roster in 2010 and 2011, but Cliff graduated following the 2011 season.
- » In addition to the Cottons, Nebraska also has two sets of twins on its roster. Junior tight end Jake Long and junior offensive guard Spencer Long and senior safety Courtney Osborne and senior receiver Steven Osborne give NU three brother combinations on the 2012 roster. Jake Long and Steven Osborne both caught touchdown passes in NU's season-opening win.

NU FOURTH IN ALL-TIME BOWL APPEARANCES

Nebraska played in its 48th all-time bowl game with its appearance in the Capital One Bowl following the 2011 season. The Huskers have played in the postseason in 41 of the past 43 seasons, including an NCAA-record 35 straight bowl games from 1969 to 2003. Nebraska is 3-2 in bowl games under Bo Pelini and owns a 24-24 all-time bowl record.

The Huskers' 48 all-time bowl appearances overall tie for fourth, trailing only Alabama (59), Texas (50) and Tennessee (49), and tying with USC (48). Nebraska's 24 bowl victories rank eighth nationally.

Nebraska played the first of its 48 bowls in the Rose Bowl, when No. 7 Nebraska lost to No. 2 Stanford, 21-13, following the 1940 season. Nebraska's 35 consecutive bowls began with a 45-6 win over Georgia in the 1969 Sun Bowl, and ended following its appearance in the 2003 Alamo Bowl. The Huskers have been successful in recent years, winning 10 of their last 16 bowl games since the 1994 season.

ALL-TIME BOWL APPEARANCES

	Team	Bowls
1.	Alabama	58
2.	Texas	50
3.	Tennessee	49
4.	Nebraska	48
	USC	48

NEBRASKA AMONG LEADERS IN ASSOCIATED PRESS NATIONAL TITLES

Notre Dame leads the nation by winning eight Associated Press national titles since 1936, with Oklahoma (7), Alabama (7), Miami (5), USC (5), Nebraska (4) and Minnesota (4) next in line. While the Huskers were awarded the national title by the coaches in 1997, NU finished second to Michigan in the AP poll.

In 1970, Nebraska was awarded the AP national title, but not the coaches (Texas was first, Ohio State second and NU third) as the final poll was released before the bowl games were played. In the coaches poll (since 1950), NU is tied for fourth with Miami and Texas with four titles, behind Alabama (7), Oklahoma (6) and USC (5).

CONFERENCE CROWNS

Nebraska has won 43 football conference championships in school history, and is looking for its first Big Ten Conference crown in its second year in the league in 2012. The Huskers won 13 conference titles under Tom Osborne and eight under Bob Devaney.

During its 15-year history in the Big 12 Conference, Nebraska won league titles in 1997 and 1999, and also appeared in the Big 12 Championship Game in 1996, 2006, 2009 and 2010. Nebraska was one of just three teams to capture two or more Big 12 titles in the first 15 years of the league, joining Oklahoma and Texas. Nebraska's six Big 12 title game appearances were second only to Oklahoma's eight.

NATION-LEADING TOTAL OF ACADEMIC ALL-AMERICANS

Nebraska had three players earn Capital One/CoSIDA Academic All-America honors in 2011, including first-team selections Austin Cassidy and **Rex Burkhead** and second-team honoree **Sean Fisher**.

With three players earning academic All-America honors in 2011, Nebraska added to its nation-leading total. The Huskers have produced a total of 106 academic All-Americans all-time, including 102 CoSIDA Academic All-Americans, and 66 first-team selections. Nebraska's football program has produced more CoSIDA Academic All-Americans than any other program in the country, while Nebraska leads all institutions in the nation with 299 selections across all sports, and will likely become the first school with 300 CoSIDA Academic All-Americans in 2012-13.

NU STREAKS...THE HUSKERS HAVE...

Bednarik Award Winners.....1

Retired Numbers 2

All-Conference Selections 508

• won 98 straight when rushing for 400 yards

scored in 207 consecutive games

*Total leads the nation

- scored in 286 straight home games
 shut out opponents 105 times

2012 NEBRASKA FOOTBALL

NU ADDS TO SEASON-OPENING STREAK

Nebraska's 49-20 victory over Southern Miss on Sept. 1 marked the 27th straight year Nebraska has won its season opener. The Huskers' streak leads the nation, bettering Florida's 23 straight wins. NU's last loss in a season opener was a 17-13 setback against Florida State at Memorial Stadium in 1985.

▶ NU has won each of the 27 games by at least nine points, and has scored at least 40 points in 20 of the 27 games, including each of the last seven seasons. NU has outscored the opposition 234-64 in five openers under Bo Pelini.

• The Cornhuskers have limited the opponent to 14 points or less 18 times in the winning streak.

Nebraska is 92-26-5 all-time in season openers.

SEASON OPENING WIN STREAK

JLAJON OF LINING WIN JINLAK				
Year	Opponent (rank)	Result		
1986	Florida State (11)	W, 34-17		
1987	Utah State	W, 56-12		
1988	Texas A&M (10)*	W, 23-14		
1989	Northern Illinois	W, 48-17		
1990	Baylor	W, 13-0		
1991	Utah State	W, 59-28		
1992	Utah	W, 49-22		
1993	North Texas	W, 76-14		
1994	West Virginia (24)*	W, 31-0		
1995	at Oklahoma State	W, 64-21		
1996	Michigan State	W, 55-14		
1997	Akron	W, 59-14		
1998	Louisiana Tech**	W, 56-27		
1999	at Iowa	W, 42-7		
2000	San Jose State	W, 49-13		
2001	TCU***	W, 21-7		
2002	Arizona State@	W, 48-10		
2003	Oklahoma St. (24)	W, 17-7		
2004	Western Illinois	W, 56-17		
2005	Maine	W, 25-7		
2006	Louisiana Tech	W, 49-10		
2007	Nevada	W, 52-10		
2008	Western Michigan	W, 47-24		
2009	Florida Atlantic	W, 49-3		
2010	Western Kentucky	W, 49-10		
2011	Chattanooga	W, 40-7		
2012	Southern Miss	W, 49-20		
	f Classic ; **-Eddie Rob			
***-Pigskin Classic; @-BCA Classic				

ZIMMERER RECEIVES

BERRINGER SCHOLARSHIP

Nebraska junior fullback **C.J. Zimmerer** was presented with the Brook Berringer Memorial Endowed Scholarship before the Southern Mississippi game. The scholarship was endowed in the memory of former NU quarterback Brook Berringer who died in a plane crash on April 18, 1996. Criteria for the scholarship includes the following: football studentathlete; involved in community service with high ideals, excellent character and integrity.

A native of Omaha, Zimmerer has been a community leader since joining the Huskers in 2009. He is a two-time member of the Brook Berringer Citizenship Team and was also a first-team academic All-Big Ten choice last season. He has volunteered his time with team school and hospital visits, at the Madonna Rehabilitation Center, in addition to Cub Scouts, School is Cool Week, Husker Connect, Husker Hotline and the YWCA. Zimmerer is a contender for playing time at fullback in 2012.

NU RETURNS TWO ACADEMIC ALL-AMERICANS

Burkhead and Fisher give Nebraska a pair of returning academic All-Americans. A history major, Burkhead has the opportunity to join Austin Cassidy in being a two-time academic All-American. Last fall, Cassidy became Nebraska's first two-time first-team academic All-American since Kyle Vanden Bosch in 1999-2000.

Nebraska's two first-team selections in 2011 were tied for the most in the country, and its three players on the first two teams were the most of any school.

In addition, tight end **Ben Cotton** and offensive guard **Spencer Long** were CoSida Academic All-District VII picks, and NU's five all-district selections also led the nation. Both Long and Cotton return for the 2012 season.

27 PLAYERS EARN ACADEMIC ALL-BIG TEN HONORS IN FIRST SEASON IN CONFERENCE

Nebraska made a strong impression in its first opportunity on the academic All-Big Ten team. To be eligible for academic All-Big Ten selection, student-athletes must be letterwinners who are in at least their second academic year at their institution and carry a cumulative grade-point average of 3.0 or higher.

A total of 27 football student-athletes were named to the team, as part of 786 fall student-athletes across the conference receiving honors. Among that group, 14 student-athletes have maintained unblemished cumulative gradepoint averages, including NU linebacker Sean Fisher, who was one of four football student-athletes with a perfect GPA.

Among the 27 football honorees, 11 student-athletes received multiple academicall-conference recognition between the Big Ten and Big 12 Conferences. Lance Thorell, a senior defensive back in 2011, earned academic all-conference honors for the fourth consecutive year, including first-team academic All-Big 12 honors in 2008 and second-team honors in both 2009 and 2010.

Six football student-athletes earned academic all-conference honors for a third time and four others were honored for the second time in their careers. Overall, Nebraska's 27 academic All-Big Ten football selections were second in the conference, trailing only Northwestern.

2012 HUSKER ROSTER FILLED WITH GRADUATE STUDENTS AND ACADEMIC HONOREES

Coach Pelini's Husker teams have continued Nebraska's long tradition of academic honors and outstanding work in the classroom.

In the summer of 2011, Nebraska's team cumulative grade-point average surpassed 3.0 for the first time since that statistic had been tracked since the 1980s, and the cumulative GPA remains near that mark through the 2012 spring semester.

The 30-member 2012 senior class carries an impressive academic standing heading into the fall.

- » Four members of the senoir class earned their degrees in December of 2011, and began graduate classes in January. That group includes defensive end Kenny Anderson, linebacker Will Compton, tight end Ben Cotton and defensive tackle Baker Steinkuhler, who all finished their undergraduate work in 3 1/2 years.
- » Three additional players earned their degrees in May of 2012, giving Nebraska seven graduate students during the 2012 season.
- » Another 13 players are on track to earn their undergraduate degrees in December at the conclusion of the fall semester, and all 30 players are on track to complete their degrees by August of 2013.
- » Among Head Coach Bo Pelini's first four senior classes, 70 of 78 student-athletes have earned their degrees as of the summer of 2012.

BURKHEAD TO BE PRESENTED UPLIFTING ATHLETE AWARD

Senior I-back **Rex Burkhead** will be presented the Uplifting Athlete Rare Disease Champion Award before the start of Saturday's game against Idaho State. Burkhead was awarded the honor last winter for his work with Jack Hoffman, a young cancer patient from Atkinson, Neb. Burkhead was originally scheduled to receive the award at Nebraska's Red-White Spring Game in April, however the game was canceled due to inclement weather.

Burkhead is one of the nation's most complete student-athletes. An All-Big Ten selection on the field last season, Burkhead also earned first-team CoSIDA Academic All-America honors during his junior season. Burkhead is completing his undergraduate work in history this semester and will graduate in December, finishing in just 3 1/2 years. Burkhead is also a leading candidate for the AFCA Good Works Team and the Lowe's Senior CLASS Award. Burkhead has been named to Nebraska's Brook Berringer Citizenship Team each of the past three years.

FISHER HONORED WITH SULLIVAN SCHOLARSHIP

Senior linebacker **Sean Fisher** was presented the George Finley Sullivan Endowed Scholarship before the start of the Arkansas State game. "Sully" as many call him is admired by hundreds of former Husker student-athletes and taped thousands of ankles while serving as Nebraska's head trainer from 1977 to 1995, and as an Assistant Athletic Trainer and Head Physical Therapist from 1953 to 1977.

The scholarship was fully endowed in Sullivan's honor in 2008 by the Touchdown Club of Nebraska, Inc., and many former Husker student-athletes graciously contributed to the fund. The scholarship will be presented annually to a "Nebraska varsity football student-athlete who has demonstrated a high level of athletic and academic achievement, with a strong commitment to community, effective leadership skills, a high degree of integrity, and commitment to excellence in all endeavors." Preference is given to student-athletes who intend to pursue a career in a health-related field.

This marks the third consecutive year that Fisher has received the Sullivan scholarship. Fisher carries a perfect 4.0 cumulative grade-point average in business administration and plans to attend medical school following graduation. Fisher recently earned a score of 39 on the MCAT exam.



NATIONAL RANKINGS

Asso	CIATED PRESS	(Sept. 16)			
No.	Team (1st)	Record	Points		
1.	Alabama (58)	3-0	1,498		
2.	LSU (2)	3-0	1,433		
3.	Oregon	3-0	1,356		
4.	Florida State	3-0	1,275		
5.	Georgia	3-0	1,203		
6.	Oklahoma	2-0	1,181		
7.	South Carolina	3-0	1,081		
8.	West Virginia	2-0	1,051		
9.	Stanford	3-0	1,009		
10.	Clemson	3-0	899		
11.	Notre Dame	3-0	854		
12.	Texas	3-0	816		
13.	USC	2-1	776		
14.	Florida	3-0	743		
15.	Kansas State	3-0	683		
16.	Ohio State	3-0	680		
17.	TCU	2-0	535		
18.	Michigan	2-1	448		
19.	UCLA	3-0	429		
20.	Louisville	3-0	366		
21.	Michigan State	2-1	318		
22.	Arizona	3-0	296		
23.	Mississippi State	3-0	106		
24.	Boise State	1-1	95		
25.	Nebraska	2-1	80		
	-				
USA	USA TODAY COACHES (SEPT. 16)				

No.	Team (1st)	Record	Points
1.	Alabama (54)	3-0	1,470
2.	LSU (5)	3-0	1,411
3.	Oregon	3-0	1,339
4.	Florida State	3-0	1,240
5.	Oklahoma	2-0	1,201
6.	Georgia	3-0	1,150
7.	West Virginia	2-0	1,114
8.	South Carolina	3-0	1,071
9.	Clemson	3-0	955
10.	Texas	3-0	869
11.	Stanford	3-0	868
12.	USC	2-1	779
13.	Kansas State	3-0	767
14.	Florida	3-0	689
15.	Notre Dame	3-0	681
16.	TCU	2-0	675
17.	Michigan	2-1	507
18.	Louisville	3-0	434
19.	UCLA	3-0	375
20.	Michigan State	2-1	354
21.	Arizona	3-0	296
22.	Nebraska	2-1	194
23.	Mississippi State	3-0	99
24.	Wisconsin	2-1	97
25.	Oklahoma State	2-1	73

HUSKERS IN THE 2012 POLLS Date AP C H BCS Results

Date	AP	<u> </u>	 DUS	Results
Pre.	17	16	 	def. Southern Miss, 49-20
9-4	16	14	 	lost to UCLA, 36-30
9-9	NR	24	 	def. Arkansas State, 42-13
9-16	25	22	 	

HUSKERS.COM



NEBRASKA POSSIE	RIF S'	TARTERS	AT A GLANCE
OFFENSE			
	(* 1		50)
RETURNING STARTERS	•		•
PosPlayer	Yr.	Ht/Wt	Notable
WR-Kenny Bell*	So.	6-1/185	Averaging 20.5 yards on 10 catches/three TDs matches 2011 total
WR–Quincy Enunwa**	Jr.	6-2/215	Team leader with 13 catches, including career-high six vs. USM
WR–Jamal Turner*	So.	6-1/185	Five receptions, three rushes in first three games
TE-Kyler Reed***	Sr.	6-3/230	Averaging better than 13 yards on eight catches/10 career TD catches
Ben Cotton***	Sr.	6-6/255	One of most experienced Huskers with 28 career starts
LT– Brent Qvale**	Jr.	6-7/315	Junior has broken into starting lineup for first time in career
LG– Seung Hoon Choi*	Sr.	6-2/290	Korea native spent HS years in Lincoln/Earned scholarship in August
C-Justin Jackson*	Sr.	6-3/280	Has split time at OL and DL at NU/Placed on scholarship for 2012
RG–Spencer Long*	Jr.	6-4/305	Second-team All-Big Ten as a soph./Placed on scholarship for 2012
RT– Jeremiah Sirles**	Jr.	6-6/310	Has made 17 career starts, including all 14 games as RFr. in 2010
-or- Andrew Rodriguez**	Jr.	6-6/325	Moved from OG to OT during spring ball/Seven career starts
QB– Taylor Martinez**	Jr.	6-1/200	Set Nebraska completion percentage record with 13-of-14 effort vs. Ark St.
FB–Mike Marrow	Jr.	6-2/250	Four carries vs. Southern Miss was most by NU fullback since 2003
-or- C.J. Zimmerer*	Jr.	6-0/230	Contributor throughout career on special teams units
IB–Rex Burkhead***	Sr.	5-11/210	Career-long 57-yard TD run vs. USM before injury/Listed as day-to-day
Ameer Abdullah*	So.	5-9/185	Ranks second in Big Ten and 13th nationally in rushing at 122.3 ypg
DEFENSE			
Pos.–Player	Yr.	Ht/Wt	Notable
DE–Jason Ankrah**	Jr.	6-4/265	11 tackles, 3 TFL, sack and forced fumble through three games
-or Eric Martin***	Sr.	6-2/250	Sack, fumble caused and recovered, three QB hurries vs. Ark. State
DT-Thad Randle**	Jr.	6-1/295	Back near full strength after late-season knee injury in 2011
-or- Kevin Williams	RFr.	6-2/265	Redshirt freshman back at full strength after knee injury in 2011
DT–Baker Steinkuhler***	Sr.	6-6/290	Eight tackles in opener one off career high/2 TFL tied career high
DE-Cameron Meredith***	Sr.	6-4/260	16 tackles in 2012 /Five tackles or more in 9 of past 16 games
WILL-Zaire Anderson	Jr.	5-11/220	First career start against Ark. State/three tackles in victory
Alonzo Whaley**	Sr.	6-1/230	Career-high six tackles in opener in third career start
MIKE–Will Compton***	Sr.	6-2/225	Team-high 31 tackles/Cracked top 50 on NU career tackles chart
BUCK–Sean Fisher**	Sr.	6-6/235	Fifth-year senior carries perfect 4.0 grade point average
LCB- Andrew Green*	Jr.	6-0/195	Has racked up 13 tackles, a sack and a PBU in three games
RCB–Josh Mitchell*	So.	5-11/155	10 tackles, a sack and three breakups on season
S-Daimion Stafford*	Sr.	6-1/205	Second on team with 23 tackles/At least seven tackles each game
S–P.J. Smith***	Sr.	6-2/210	Recorded team-high nine tackles, sack, INT, 2 TFL vs. Ark. State
NICKEL-Ciante Evans**	Jr.	5-11/185	Ability to play either corner or nickel spot in NU defense
SPECIAL TEAMS			
PosPlayer	Yr.	Ht/Wt	Notable
PK–Brett Maher***	Sr.	6-0/185	19 field goals as a junior tied for second-most in NU history
P–Brett Maher***	Sr.	6-0/185	Had 25 punts inside the opponents 20-yard line in 2011/3 in 2012
KO–Brett Maher***	Sr.	6-0/185	One of only seven returning players to handle PK, P and KO duties
KOR–Ameer Abdullah*	So.	5-9/185	Ranked among nation's leader in KOR as true freshman in 2012
Kenny Bell*	50. So.	6-1/185	Averaging 29.7 yards per return through three games
Jamal Turner*	So.	6-1/185	Former HS quarterback has contributed as runner and receiver
PR–Ameer Abdullah*	So.	5-9/185	Totaled 232 all-purpose yards vs. Arkansas State
LS–P.J. Mangieri***	50. Sr.	6-4/240	Fourth season as starter/PK are 62-of-74 on FG with him as snapper
H–Jase Dean***	Sr.	6-0/200	Contributed on special teams throughout NU career
	•	0 0, 200	

GAME 4 VS. IDAHO STATE

NEBRASKA DEPTH CHART-IDAHO STATE

OFFENSE

Pos.	No.	Name, Ht., Wt., Yr.
WR X	80	Kenny Bell, 6-1, 185, So.
	88	Tyler Evans, 6-1, 200, So.
LT	76	Brent Qvale, 6-7, 315, Jr.
	79	Brandon Thompson, 6-6, 300, Sr.
LG	77	Seung Hoon Choi, 6-2, 290, Sr.
	62	Cole Pensick, 6-2, 275, Jr.
	68	Jake Cotton, 6-6, 295, So.
с	72	Justin Jackson, 6-3, 280, Sr.
	62	Cole Pensick, 6-2, 275, JrOR-
	56	Mark Pelini, 6-0, 285, So.
RG	61	Spencer Long, 6-4, 305, Jr.
	69	Brodrick Nickens, 6-5, 305, Jr.
	65	Ryne Reeves, 6-3, 295, RFr.
RT	71	Jeremiah Sirles, 6-6, 310, JrOR-
	63	Andrew Rodriguez, 6-6, 325, Jr.
TE	81	Ben Cotton, 6-6, 255, SrOR-
	25	Kyler Reed, 6-3, 230, Sr.
	41	Jake Long, 6-4, 240, JrOR-
	89	Conor McDermott, 6-2, 245, Sr.
WR Z	18	Quincy Enunwa, 6-2, 215, Jr.
	7	Taariq Allen, 6-3, 200, RFrOR-
	21	Steven Osborne, 6-4, 205, Sr.
WR A	10	Jamal Turner, 6-1, 185, So.
	88	Tyler Evans, 6-1, 200, So.
QB	3	Taylor Martinez, 6-1, 200, Jr.
	12	Ron Kellogg III, 6-1, 210, JrOR-
	4	Tommy Armstrong Jr., 6-1, 215, Fr.
IB	22	Rex Burkhead, 5-11, 210, Sr.
	8	Ameer Abdullah, 5-9, 185, So.
	5	Braylon Heard, 5-11, 185, So.
	32	Imani Cross, 6-1, 225, Fr.
FB	19	Mike Marrow, 6-2, 250, JrOR-
	31	C.J. Zimmerer, 6-0, 230, Jr.
	38	Graham Stoddard, 6-2, 230, Sr.
	35	Andy Janovich, 6-1, 215, Fr.

DEFENSE

Pos.	No.	Name, Ht., Wt., Yr.
DE	9	Jason Ankrah, 6-4, 265, Jr.
	7	Joseph Carter, 6-5, 265, Sr.
DT	53	Thad Randle, 6-1, 295, JrOR-
	92	Kevin Williams, 6-2, 265, RFr.
DT	55	Baker Steinkuhler, 6-6, 290, Sr.
	96	Aaron Curry, 6-1, 280, Fr.
DE	34	Cameron Meredith, 6-4, 260, Sr.
	46	Eric Martin, 6-2, 250, Sr.
	94	Avery Moss, 6-2, 260, Fr.
BUCK	42	Sean Fisher, 6-6, 230, Sr.
	45	Alonzo Whaley, 6-1, 230, SrOR-
	40	Max Pirman, 6-5, 220, RFr.
MIKE	51	Will Compton, 6-2, 230, Sr.
	43	Trevor Roach, 6-2, 230, So.
	15	Michael Rose, 5-11, 230, Fr.
WILL	8	Zaire Anderson, 5-11, 220, JrOR-
	45	Alonzo Whaley, 6-1, 230, SrOR-
	41	David Santos, 6-0, 220, RFr.
СВ	11	Andrew Green, 6-0, 195, Jr.
	16	Stanley Jean-Baptiste, 6-3, 215, Jr.
	2	Antonio Bell, 6-2, 200, Sr.
S	13	P.J. Smith, 6-2, 210, Sr.
	1	Harvey Jackson, 6-2, 210, So.
	6	Corey Cooper, 6-1, 210, So.
S	3	Daimion Stafford, 6-1, 205, Sr.
	12	Courtney Osborne, 6-3, 200, Sr.
	39	Justin Blatchford, 6-1, 200, Sr.
СВ	5	Josh Mitchell, 5-11, 155, So.
	4	Mohammed Seisay, 6-2, 200, Jr.
	23	Daniel Davie, 6-1, 185, RFr.
NICKEL	17	Ciante Evans, 5-11, 185, Jr.

SPECIAL TEAMS

Pos.	No.	Name, Ht., Wt., Yr.
РК	96	Brett Maher, 6-0, 185, Sr.
	37	Mauro Bondi, 6-0, 200, So.
Р	96	Brett Maher, 6-0, 185, Sr.
	37	Mauro Bondi, 6-0, 200, So.
LS	92	P.J. Mangieri, 6-4, 240, Sr.
	97	Joseph Rotherham, 6-0, 220, RFr.
ко	96	Brett Maher, 6-0, 185, Sr.
	37	Mauro Bondi, 6-0, 200, So.
HOLD	31	Jase Dean, 6-0, 200, Sr.
KOR	8	Ameer Adbullah, 5-9, 185, So.
	80	Kenny Bell, 6-1, 185, So.
	10	Jamal Turner, 6-1, 185, So.
	5	Braylon Heard, 5-11, 185, So.
PR	8	Ameer Adbullah, 5-9, 185, So.
	10	Jamal Turner, 6-1, 185, So.
	22	Rex Burkhead, 5-1, 210, Sr.

HUSKERS.COM



CAREER STARTS OFFENSE

Ben Cotton, Sr., TE
Taylor Martinez, Jr., QB
Jeremiah Sirles, Jr., OT 17
Spencer Long, Jr., OG16
Kyler Reed, Sr., TE
Rex Burkhead, Sr., IB
Kenny Bell, So., WR14
Quincy Enunwa, Jr., WR 10
Seung Hoon Choi, Sr., OG9
Andrew Rodriguez, Jr., OT7
Brent Qvale, Jr., OT
Justin Jackson, Sr., C3
Ameer Abdullah, So., IB2
Jake Long, Jr., TE 2
Jamal Turner, So., WR1
Tim Marlowe, Sr., WR 1
Mike Marrow, Jr., FB 1

SPECIAL TEAMS

P.J. Mangieri, Sr., LS 44	ļ
Brett Maher, Sr., P 16	5
Brett Maher, Sr., PK 16	5

DEFENSE

Cameron Meredith, Sr., DE)
Baker Steinkuhler, Sr., DT 29)
Will Compton, Sr., LB 26	5
Daimion Stafford, Sr., S 15	;
Andrew Green, Jr., CB13	3
Jason Ankrah, Jr., DE 11	
Ciante Evans, Jr., DB 11	
Sean Fisher, Sr., LB 10)
P.J. Smith, Sr., S 7	7
Courtney Osborne, Sr., S 5	;
Eric Martin, Sr., DE 5	;
Alonzo Whaley, Sr., LB 4	ŀ
Josh Mitchell, So., CB 4	ŀ
Zaire Anderson, Jr., LB 1	
Stanley Jean-Baptiste, Jr., CB 1	
Corey Cooper, So., S 1	
Justin Blatchford, Sr., DB 1	

PRONUNCIATION

Jared Afalava	OFF-uh-lava
Taariq Allen	tuh-reak
Mauro Bondi	bond-ee
Tyson Broekemeier	broke-meyer
Brion Carnes	BREE-on
Brandon Chapek	chap-ick
Seung Hoon Choi	
Cole Chvatal	WODD-el
Quincy Enunwa	uh-NUN-wuh
Ciante Evans	see-ON-tay
Joey Felici	feh-LEE-see
Micah Kreikemeier	crack-meyer
Adam Kucera	coo-CHAIR-uh
Murat Kuzu	murr-AT koo-zoo
Brett Maher	mah-HER
P.J. Mangieri	man-JEER-ee
Mike Marrow	MARE-oh
Mike Moudy	MOU-dee
Tobi Okuyemi	oak-ooh-YEM-ee
Max Pirman	peer-man
Brent Qvale	kwal-ee
Mohammed Seisay	see-SAY
Baker Steinkuhler	STINE-kooler
Zach Sterup	stair-up
Yusef Wade	
Tyler Wullenwaber	WOOL-en-way-bur
C.J. Zimmerer	zim-er-er

2012 NEBRASKA CORNHUSKERS ROSTER

	rmen II	n bold ; *-Indicates Letters I	Earned				
No.		Name	Pos.	Ht.	Wt.	Yr.	Hometown (High School/College)
8	*	Abdullah, Ameer	IB	5-9	185	So.	Homewood, Ala.
33		Afalava, Jared	LB	6-3	215	Fr.	South Jordan, Utah (Bingham)
18		Alexander, LeRoy	DB	6-0	185	Fr.	Toledo, Ohio (Whitmer)
7		Allen, Taariq	WR	6-3	200	RFr.	Weston, Mass. (The Rivers School) Omaha, Neb. (Millard West)
0		Anderson, Kenny	DT	6-2	260	Sr.	, , , ,
8 9	**	Anderson, Zaire	LB	5-11 6-4	220 265	Jr.	Philadelphia, Pa. (Riverside CC/Frankford) Gaithersburg, Md. (Quince Orchard)
		Ankrah, Jason	DE	6-4 6-1	205 215	Jr. Er	
4 '0		Armstrong Jr., Tommy Ash, Nick	QB OL	6-5	215	Fr. Jr.	Cibolo, Texas (Steele)
		Ashburn, Walker	DE		265		Keller, Texas
17 2	***	Bell, Antonio	CB	6-2 6-2	255	So. Sr.	Kenner, La. (John Curtis) Daytona Beach, Fla. (Mainland)
0	*	Bell, Kenny	WR	6-1	185	So.	Boulder, Colo. (Fairview)
9	***	Blatchford, Justin	S	6-1	200	S0. Sr.	Ponca, Neb.
3		Blum, Jared	TE	6-4	230	Fr.	Gretna, Neb.
7	*	Bondi, Mauro	PK	6-0	200	So.	Boca Raton, Fla. (West Boca Raton)
9		Broekemeier, Tyson	QB	6-1	190	RFr.	Aurora, Neb.
8		Brown, Thomas	LB	6-2	210	Fr.	Gardena, Calif. (Junipero Serra)
2	***	Burkhead, Rex	IB	5-11	210	Sr.	Plano, Texas (Plano Senior High)
5		Burtch, Sam	WR	6-3	190	RFr.	Elmwood, Neb. (Elmwood-Murdock)
5	*	Carnes, Brion	WR	6-1	200	So.	Bradenton, Fla. (Manatee)
7	*	Carter, Joseph	DE	6-5	265	Sr.	Jackson, S.C. (Silver Bluff/Chaffey College
1		Chapek, Brandon	OL	6-5	310	Jr.	Wahoo, Neb. (Bishop Neumann)
7	*	Choi, Seung Hoon	OL	6-2	295	Sr.	Lincoln, Neb. (Christian)
3		Chvatal, Cole	WR	5-11	175	Fr.	Wahoo, Neb. (Bishop Neumann)
1		Clare, Colin	PK	5-10	170	Fr.	Lincoln, Neb. (Southeast)
4		Collins, Carson	FB	5-8	220	Fr.	Omaha, Neb. (Burke)
1	***	Compton, Will	LB	6-2	230	Sr.	Bonne Terre, Mo. (North County)
6	*	Cooper, Corey	S	6-1	210	So.	Maywood, Ill. (Proviso East)
1	***	Cotton, Ben	TE	6-6	255	Sr.	Ames, Iowa
8	*	Cotton, Jake	OL	6-6	295	So.	Lincoln, Neb. (Southeast)
4		Cotton, Sam	TE	6-4	230	Fr.	Lincoln, Neb. (Southeast)
7		Criss, Scott	OL	6-3	280	Jr.	Omaha, Neb. (Creighton Prep/Wyoming)
2		Cross, Imani	IB	6-1	225	Fr.	Gainesville, Ga. (North Hall)
ŝ		Curry, Aaron	DT	6-1	280	Fr.	Keller, Texas (Fossil Ridge)
3		Davie, Daniel	CB	6-1	185	RFr.	Beatrice, Neb.
1	***	Dean, Jase	S	6-0	200	Sr.	Bridgeport, Neb.
7		Dixon, Taylor	WR	5-11	195	Sr.	Wauneta, Neb. (Wauneta-Palisade)
8		Dzuris, Ross	DE	6-3	235	Fr.	Plattsmouth, Neb.
8	**	Enunwa, Quincy	WR	6-2	215	Jr.	Moreno Valley, Calif. (Rancho Verde)
7	**	Evans, Ciante	CB	5-11	185	Jr.	Arlington, Texas (Juan Seguin)
8	*	Evans, Tyler	WR	6-1	200	So.	Waverly, Neb.
5		Felici, Joey	CB	5-9	175	So.	Omaha, Neb. (Millard South)
2	**	Fisher, Sean	LB	6-6	230	Sr.	Omaha, Neb. (Millard North)
7		Foltz, Sam	WR	6-1	185	Fr.	Grand Island, Neb.
)		Foster, Derek	CB	5-11	190	So.	Elm Creek, Neb.
2		Foster, Trey	TE	6-0	235	Fr.	Lincoln, Neb. (Southeast)
3		Frazier, King	IB	6-0	205	Fr.	Lee's Summit, Mo. (Lee's Summit)
7		Fyfe, Ryker	QB	6-2	180	Fr.	Grand Island, Neb.
8		Gabriel, Aaron	LB	6-0	210	Fr.	Marion, Ohio (Harding)
5		Gangwish, Jack	LB	6-2	230	RFr.	Wood River, Neb.
1	*	Green, Andrew	CB	6-0	195	Jr.	San Antonio, Texas (James Madison)
9	*	Guy, Jay	DT	6-1	290	So.	Houston, Texas (Eisenhower)
5	*	Heard, Braylon	IB	5-11	185	So.	Youngstown, Ohio (Cardinal Mooney)
5		Hovey, Lane	WR	6-4	190	Fr.	Adel, Iowa (Adel-Desoto-Minburn)
5	*	Hyland, KC	WR	6-6	220	Sr.	Lincoln, Neb. (Pius X)
1	ىك	Jackson, Charles	CB	5-11	175	Fr.	Spring, Texas (Klein Collins)
1	*	Jackson, Harvey	S	6-2	210	So.	Fresno, Texas (Hightower)
2	*	Jackson, Justin	OL	6-3	280	Sr.	Roca, Neb. (Norris)
) -		Jameson, Seth	S	6-1	195	Jr.	Southlake, Texas (Southlake Carroll)
5	*	Janovich, Andy	FB	6-1	215	Fr.	Gretna, Neb.
5	*	Jean-Baptiste, Stanley	CB	6-3	215	Jr.	Miami, Fla. (Miami Central/Fort Scott CC)
)		Johns, Garret	OL	6-0	275	Fr.	Aurora, Neb.
2		Kellogg III, Ron Kraikamaian Misah	QB	6-1	210	Jr.	Omaha, Neb. (Westside)
1		Kreikemeier, Micah	LB	6-3	220	Sr.	West Point, Neb. (Central Catholic)
`		Kucera, Adam	OL	6-6	300	RFr.	Litchfield, Neb.
		Kuzu, Murat	IB DK	5-11	195	RFr.	Plano, Texas (Plano Senior High)
4			PK	5-9	190	Fr.	Kearney, Neb.
4 5		Lindsay, Spencer				0.5	
4 5 5	÷	Long, Chris	OL	6-4	280	RFr.	Blair, Neb.
3 4 5 5 1	*	<i>i</i> . <i>i</i>				RFr. Jr. Jr.	

HUSKERS.COM

Harvey Jackson S



Position

NUMERICAL ROSTER No. Name.....

1 *

1		Harvey Jackson S
1		Jordan WesterkampWR
2	***	Antonio BellCB
2		Alonzo MooreDB
3	**	Taylor Martinez QB
3	*	Daimion Stafford S
4		Tommy Armstrong Jr QB
4		Mohammed Seisay CB
5	*	Braylon Heard IB
5	*	Josh MitchellCB
6	*	Corey Cooper S
6	***	Tim MarloweWR
7		Taarig AllenWR
7	*	
	*	Joseph CarterDE
8		Ameer Abdullah IB
8	**	Zaire Anderson LB
9	**	Jason AnkrahDE
9		Tyson Broekemeier QB
10	*	Jamal TurnerWR
11	*	Andrew GreenCB
12		Ron Kellogg III QB
12	***	Courtney Osborne S
13	***	P.J. SmithS
14		Bronson Marsh QB
15	*	Brion CarnesWR
15		Michael Rose LB
16	*	Stanley Jean-BaptisteCB
17	**	
		Ciante EvansCB
17		Ryker Fyfe QB
18		LeRoy AlexanderDB
18	**	Quincy EnunwaWR
19		Mike Marrow FB
19	*	Wil Richards S
21		Charles JacksonCB
21	*	Steven OsborneWR
22	***	Rex BurkheadIB
22		Anthony RidderCB
23		Daniel DavieCB
23		King FrazierRB
23 24		King FrazierRB Murat KuzuIB
23 24 24		King FrazierRB Murat Kuzu IB Austin Williams LB
23 24 24 25	***	King FrazierRB Murat Kuzu IB Austin Williams LB Joey Felici
23 24 24 25 25	***	King FrazierRB Murat KuzuIB Austin WilliamsLB Joey FeliciCB Kyler ReedTE
23 24 24 25 25 25 26	***	King Frazier RB Murat Kuzu IB Austin Williams LB Joey Felici CB Kyler Reed TE Yusef Wade CB
23 24 24 25 25 26 27	***	King Frazier
23 24 25 25 26 27 28	***	King Frazier
23 24 25 25 26 27 28 29	***	King Frazier
23 24 25 25 26 27 28	***	King Frazier
23 24 25 25 26 27 28 29	***	King FrazierRBMurat KuzuIBAustin WilliamsLBJoey FeliciCBKyler ReedTEYusef WadeCBSam FoltzWRThomas BrownLBSeth JamesonS
23 24 25 25 26 27 28 29 29	***	King Frazier RB Murat Kuzu IB Austin Williams LB Joey Felici CB Kyler Reed TE Yusef Wade CB Sam Foltz WR Thomas Brown LB Seth Jameson S Graham Nabity IB
23 24 25 25 26 27 28 29 29 30	***	King FrazierRBMurat KuzuIBAustin WilliamsLBJoey FeliciCBKyler ReedTEYusef WadeCBSam FoltzWRThomas BrownLBSeth JamesonSGraham NabityIBDerek FosterCB
23 24 25 25 26 27 28 29 29 30 30		King Frazier RB Murat Kuzu IB Austin Williams LB Joey Felici CB Kyler Reed TE Yusef Wade CB Sam Foltz WR Thomas Brown LB Seth Jameson S Graham Nabity IB Derek Foster CB Richard Wynne Jr. WR
23 24 25 25 26 27 28 29 29 30 30 30	***	King FrazierRBMurat KuzuIBAustin WilliamsLBJoey FeliciCBKyler ReedTEYusef WadeCBSam FoltzWRThomas BrownLBSeth JamesonSGraham NabityIBDerek FosterCBRichard Wynne Jr.WRJase DeanSC.J. ZimmererFB
23 24 25 25 26 27 28 29 29 30 30 30 31 31 32	***	King FrazierRBMurat KuzuIBAustin WilliamsLBJoey FeliciCBKyler ReedTEYusef WadeCBSam FoltzWRThomas BrownLBSeth JamesonSGraham NabityIBDerek FosterCBRichard Wynne Jr.WRJase DeanSC.J. ZimmererFBImani CrossIB
23 24 25 25 26 27 28 29 29 30 30 30 31 31 32 32	***	King FrazierRBMurat KuzuIBAustin WilliamsLBJoey FeliciCBKyler ReedTEYusef WadeCBSam FoltzWRThomas BrownLBSeth JamesonSGraham NabityIBDerek FosterCBRichard Wynne Jr.WRJase DeanSC.J. ZimmererFBImani CrossIBGreg MillikenDB
23 24 25 25 26 27 28 29 29 30 30 31 31 31 32 32 33	***	King FrazierRBMurat KuzuIBAustin WilliamsLBJoey FeliciCBKyler ReedTEYusef WadeCBSam FoltzWRThomas BrownLBSeth JamesonSGraham NabityIBDerek FosterCBRichard Wynne Jr.WRJase DeanSC.J. ZimmererFBImani CrossIBGreg MillikenDBJared AfalavaLB
23 24 24 25 25 26 27 28 29 29 30 30 31 31 31 32 33 34	***	King FrazierRBMurat KuzuIBAustin WilliamsLBJoey FeliciCBKyler ReedTEYusef WadeCBSam FoltzWRThomas BrownLBSeth JamesonSGraham NabityIBDerek FosterCBRichard Wynne Jr.WRJase DeanSC.J. ZimmererFBImani CrossIBJared AfalavaLBCarson CollinsFB
23 24 24 25 25 26 27 28 29 29 30 30 31 31 31 32 33 34 34	***	King FrazierRBMurat KuzuIBAustin WilliamsLBJoey FeliciCBKyler ReedTEYusef WadeCBSam FoltzWRThomas BrownLBSeth JamesonSGraham NabityIBDerek FosterCBRichard Wynne Jr.WRJase DeanSC.J. ZimmererFBImani CrossIBGreg MillikenDBJared AfalavaLBCarson CollinsFBCameron MeredithDE
23 24 24 25 25 26 27 28 29 29 30 30 31 31 31 32 33 34 34 34 35	*** *	King FrazierRBMurat KuzuIBAustin WilliamsLBJoey FeliciCBKyler ReedTEYusef WadeCBSam FoltzWRThomas BrownLBSeth JamesonSGraham NabityIBDerek FosterCBRichard Wynne Jr.WRJase DeanSC.J. ZimmererFBImani CrossIBGreg MillikenDBJared AfalavaLBCarson CollinsFBCameron MeredithDEAndy JanovichFB
23 24 24 25 25 26 27 28 29 30 30 31 31 31 32 33 34 34 35 37	***	King FrazierRBMurat KuzuIBAustin WilliamsLBJoey FeliciCBKyler ReedTEYusef WadeCBSam FoltzWRThomas BrownLBSeth JamesonSGraham NabityIBDerek FosterCBRichard Wynne Jr.WRJase DeanSC.J. ZimmererFBImai CrossIBGreg MillikenDBJared AfalavaLBCarson CollinsFBCameron MeredithDEAndy JanovichFBMauro BondiPK
23 24 24 25 25 26 27 28 29 30 30 31 31 31 32 33 34 34 35 37 38	*** * *	King FrazierRBMurat KuzuIBAustin WilliamsLBJoey FeliciCBKyler ReedTEYusef WadeCBSam FoltzWRThomas BrownLBSeth JamesonSGraham NabityIBDerek FosterCBRichard Wynne Jr.WRJase DeanSC.J. ZimmererFBImani CrossIBGarey MilikenDBJared AfalavaLBCameron MeredithDEAndy JanovichFBMauro BondiPKAaron GabrielLB
23 24 25 25 26 27 28 29 30 30 31 31 31 32 33 34 34 35 37 38 38	*** * * *	King FrazierRBMurat KuzuIBAustin WilliamsLBJoey FeliciCBKyler ReedTEYusef WadeCBSam FoltzWRThomas BrownLBSeth JamesonSGraham NabityIBDerek FosterCBRichard Wynne Jr.WRJase DeanSC.J. ZimmererFBImani CrossIBGreg MillikenDBJared AfalavaLBCameron MeredithDEAndy JanovichFBMauro BondiPKAaron GabrielLBGraham StoddardFB
23 24 24 25 25 26 27 28 29 30 30 31 31 31 32 33 34 34 35 37 38	*** * *	King FrazierRBMurat KuzuIBAustin WilliamsLBJoey FeliciCBKyler ReedTEYusef WadeCBSam FoltzWRThomas BrownLBSeth JamesonSGraham NabityIBDerek FosterCBRichard Wynne Jr.WRJase DeanSC.J. ZimmererFBImani CrossIBGreg MillikenDBJared AfalavaLBCarson CollinsFBCameron MeredithDEAndy JanovichFBMauro BondiPKAaron GabrielLBGraham StoddardFBJustin BlatchfordS
23 24 25 25 26 27 28 29 30 30 31 31 31 32 33 34 34 35 37 38 38	*** * * *	King FrazierRBMurat KuzuIBAustin WilliamsLBJoey FeliciCBKyler ReedTEYusef WadeCBSam FoltzWRThomas BrownLBSeth JamesonSGraham NabityIBDerek FosterCBRichard Wynne Jr.WRJase DeanSC.J. ZimmererFBImani CrossIBGreg MillikenDBJared AfalavaLBCameron MeredithDEAndy JanovichFBMauro BondiPKAaron GabrielLBJordan NelsonIB
23 24 25 25 26 27 28 29 29 30 30 31 31 31 32 33 34 34 35 37 38 38 39	*** * * * *	King FrazierRBMurat KuzuIBAustin WilliamsLBJoey FeliciCBKyler ReedTEYusef WadeCBSam FoltzWRThomas BrownLBSeth JamesonSGraham NabityIBDerek FosterCBRichard Wynne Jr.WRJase DeanSC.J. ZimmererFBImani CrossIBGreg MillikenDBJared AfalavaLBCarson CollinsFBCameron MeredithDEAndy JanovichFBMauro BondiPKAaron GabrielLBGraham StoddardFBJustin BlatchfordS
23 24 24 25 25 26 27 28 29 30 30 31 31 31 32 33 34 34 35 37 38 38 39 39	*** * * *	King FrazierRBMurat KuzuIBAustin WilliamsLBJoey FeliciCBKyler ReedTEYusef WadeCBSam FoltzWRThomas BrownLBSeth JamesonSGraham NabityIBDerek FosterCBRichard Wynne Jr.WRJase DeanSC.J. ZimmererFBImani CrossIBGreg MillikenDBJared AfalavaLBCameron MeredithDEAndy JanovichFBMauro BondiPKAaron GabrielLBJordan NelsonIB
23 24 24 25 25 26 27 28 29 30 30 31 31 31 32 33 34 34 35 37 38 38 39 39 40	*** * * * *	King FrazierRBMurat KuzuIBAustin WilliamsLBJoey FeliciCBKyler ReedTEYusef WadeCBSam FoltzWRThomas BrownLBSeth JamesonSGraham NabityIBDerek FosterCBRichard Wynne Jr.WRJase DeanSC.J. ZimmererFBImani CrossIBGreg MillikenDBJared AfalavaLBCameron MeredithDEAndy JanovichFBMauro BondiPKAaron GabrielLBGraham StoddardFBMax PirmanLB
23 24 24 25 25 26 27 28 29 29 30 30 31 31 32 33 34 34 35 37 38 38 39 39 40 41	*** * * * *	King FrazierRBMurat KuzuIBAustin WilliamsLBJoey FeliciCBKyler ReedTEYusef WadeCBSam FoltzWRThomas BrownLBSeth JamesonSGraham NabityIBDerek FosterCBRichard Wynne Jr.WRJase DeanSC.J. ZimmererFBImani CrossIBJared AfalavaLBCarson CollinsFBCameron MeredithDEAndy JanovichFBMauro BondiPKAaron GabrielLBGraham StoddardFBJustin BlatchfordSJordan NelsonIBMax PirmanLBJake LongTE
23 24 24 25 25 26 27 28 29 29 30 30 31 31 32 33 34 35 37 38 38 39 39 40 41 41 42	*** * ****	King FrazierRBMurat KuzuIBAustin WilliamsLBJoey FeliciCBKyler ReedTEYusef WadeCBSam FoltzWRThomas BrownLBSeth JamesonSGraham NabityIBDerek FosterCBRichard Wynne Jr.WRJase DeanSC.J. ZimmererFBImani CrossIBGreg MillikenDBJared AfalavaLBCarson CollinsFBCameron MeredithDEAndy JanovichFBMauro BondiPKAaron GabrielLBJustin BlatchfordSJordan NelsonIBJake LongTEDavid SantosLBSean FisherLBSean FisherLBSean FisherLB
23 24 24 25 25 26 27 28 29 29 30 30 31 31 32 33 34 34 35 37 38 838 39 40 41 41 42 42	*** * ****	King FrazierRBMurat KuzuIBAustin WilliamsLBJoey FeliciCBKyler ReedTEYusef WadeCBSam FoltzWRThomas BrownLBSeth JamesonSGraham NabityIBDerek FosterCBRichard Wynne Jr.WRJase DeanSC.J. ZimmererFBImani CrossIBGreg MillikenDBJared AfalavaLBCarson CollinsFBCameron MeredithDEAndy JanovichFBMauro BondiPKAaron GabrielLBGraham StoddardFBJake LongTEDavid SantosLBSean FisherLBTrey FosterLBTen SeanLBTen SeanLBTen SeanLBTen SantosLBSantosLBSean FisherLBTrey FosterTE
23 24 24 25 25 26 27 28 29 29 30 30 31 31 31 32 33 34 35 37 38 39 39 40 41 41 42 42 43	*** * ****	King FrazierRBMurat KuzuIBAustin WilliamsLBJoey FeliciCBKyler ReedTEYusef WadeCBSam FoltzWRThomas BrownLBSeth JamesonSGraham NabityIBDerek FosterCBRichard Wynne Jr.WRJase DeanSC.J. ZimmererFBImani CrossIBGreg MillikenDBJared AfalavaLBCameron MeredithDEAndy JanovichFBMauro BondiPKAaron GabrielLBGraham StoddardFBJustin BlatchfordSJordan NelsonIBMax PirmanLBJake LongTEDavid SantosLBTrey FosterTECole ChvatalWR
23 24 24 25 25 26 27 28 29 20 30 30 31 31 31 32 33 34 35 37 38 38 39 40 41 41 42 42 43 43	*** * * * * *	King FrazierRBMurat KuzuIBAustin WilliamsLBJoey FeliciCBKyler ReedTEYusef WadeCBSam FoltzWRThomas BrownLBSeth JamesonSGraham NabityIBDerek FosterCBRichard Wynne Jr.WRJase DeanSC.J. ZimmererFBImani CrossIBGreg MillikenDBJared AfalavaLBCarson CollinsFBCameron MeredithDEAndy JanovichFBMauro BondiPKAaron GabrielLBGraham StoddardFBJustin BlatchfordSJordan NelsonIBJake LongTEDavid SantosLBSean FisherLBTrey FosterTECole ChvatalWRTrevor RoachLB
23 24 24 25 25 26 27 28 29 29 30 30 31 31 32 32 33 34 35 37 38 38 39 40 41 41 42 243 43 44	*** * * * * *	King FrazierRBMurat KuzuIBAustin WilliamsLBJoey FeliciCBKyler ReedTEYusef WadeCBSam FoltzWRThomas BrownLBSeth JamesonSGraham NabityIBDerek FosterCBRichard Wynne Jr.WRJase DeanSC.J. ZimmererFBImani CrossIBGarey MilikenDBJared AfalavaLBCameron MeredithDEAndy JanovichFBMauro BondiPKAaron GabrielLBGraham StoddardFBJustin BlatchfordSJordan NelsonIBJake LongTEDavid SantosLBSean FisherLBTrey FosterTECole ChvatalWRTrevor RoachLBMicah KreikemeierLBMicah KreikemeierLB
23 24 24 25 25 26 27 28 29 20 30 30 31 31 31 32 33 34 35 37 38 38 39 40 41 41 42 42 43 43	*** * * * * *	King FrazierRBMurat KuzuIBAustin WilliamsLBJoey FeliciCBKyler ReedTEYusef WadeCBSam FoltzWRThomas BrownLBSeth JamesonSGraham NabityIBDerek FosterCBRichard Wynne Jr.WRJase DeanSC.J. ZimmererFBImani CrossIBGreg MillikenDBJared AfalavaLBCarson CollinsFBCameron MeredithDEAndy JanovichFBMauro BondiPKAaron GabrielLBGraham StoddardFBJustin BlatchfordSJordan NelsonIBJake LongTEDavid SantosLBSean FisherLBTrey FosterTECole ChvatalWRTrevor RoachLB

2012 NEBRASKA FOOTBALL

HUSKERS.COM



92 **** Manger, PJ. LS 6.4 240 Sr. Peeria, III. (Unitar) 6 **** Marlows, Tim WB 5:10 175 Sr. Youngstown, Ohio (Cardinal Mooney) 6 *** Marlows, Tim WB 5:10 175 Sr. Youngstown, Ohio (Cardinal Mooney) 14 Marsh, Errorson 08 6:0 195 Rfr. Omaha, Neb. (Miller, Catholic/Testerm Michigan) 3 *** Martine, Trylor 08 6:1 200 Fr. Omaha, Neb. (Creighton Prep) 6 Michell, Cameron DE 6:4 200 Fr. Vanhoo, Neb. 5 Mitchell, Josh DB 5:11 155 So. Corona, Calif. (Elanor Rossevelt) 4 Moore, Alorazo DB 6:2 200 Fr. Winfield, La. (Winfield Senior) 7 Moore, Alorazo DB 6:2 200 Fr. Vanhoo, Neb. 7 Moore, Alorazo DB 6:2 200 Fr. Vanhoo, N								
44 Maninger, Matt LB 6-1. 220 Sr. Omaha, Neb. (Creighton Prep) 19 Marrow, Mike FB 6-2 250 Jr. Holland, Ohio (Cartiral Catholic/Exstern Michigan) 46 *** Martine, Tric DE 6-2 250 Jr. Moreno Valley, Calif, Riancho Verde) 45 ** Martine, Tric DE 6-2 250 Fr. Omaha, Neb. (Burke) 54 ** Martine, Tric DE 6-3 280 Fr. Omaha, Neb. (Creighton Prep) 58 McCann, Mitch LB 6-0 220 Fr. Omaha, Neb. (Creighton Prep) 59 * Mitcheli, Iosh CB 5-1 205 Fr. Alton (Neb. 54 Mitcheli, Iosh CB 5-11 15 So. Corona, Calif, (Edeanor Rosevell) 54 Mitcheli, Iosh CB 5-11 So. Costen Rot, Colo, Dougás County) 54 Moss, Avery DE 6-2 205 So. Caste Rot, Colo, Colo,	92	***	Mangieri, P.J.	LS	6-4	240	Sr.	Peoria, III. (Dunlap)
6 **** Marlow, Tim WR 5-10 175 Sr. Youngstown, Dio (Cardinal Mooney) 19 March, Brico RB 6-0 195 RFr. Omaha, Neb. (Millard South) 14 Martine, Fr. DE 6-2 250 Sr. Omaha, Neb. (Barke) 3 *** Martine, Fr. DE 0-220 Fr. Omaha, Neb. (Barke) 9 McClam, Mitch LB 6-0 220 Fr. Omaha, Neb. (Barke) 9 McMullen, Greg DE 6-3 280 Fr. Akron, Ohio (Hoba) 14 More, Alonzo DB 6-1 200 Fr. Wahon, Neb. 5 ** Mitchel, Losh CB 5-11 155 So. Corona, Calif. (Beaner Rossewell) 6 Moss, Avery DE 6-2 275 So. Corona Actin. (Beaner Rossewell) 7 Moss, Avery DE 6-2 275 So. Corona Actin. (Beaner Rossewell) 7 Moss, Avery			0,					
14 March, Erroson QB 6-0 19.5 RFr. Omaha, Neb. (Millard South) 3 *** Martine, Traylor QB 6-1 200 <i>Ir.</i> Corona, Calif. (Centennia) 4 McCann, Mitch LB 6-0 220 <i>Ir.</i> Omaha, Neb. (Creighton Prep) 74 McCann, Mitch LB 6-10 200 <i>Ir.</i> Omaha, Neb. (Greighton Prep) 34 **** Meredith, Cameron DE 6-4 200 <i>Ir.</i> Muthon, Neb. 2 Moore, Aloraco DB 6-21 170 <i>Ir.</i> Muthon, Neb. 3 Mitchell, Last CB 5-11 155 So. Carona, Calif. (Eleanor Roosevelt) 2 Moore, Aloraco DB 6-2 205 <i>Ir.</i> Tempe, Arz. (Corona Del Sol) 3 Mitchell, Last Nable, So. Corona, Calif. (Eleanor Roosevelt) Nable, So. 4 Moudy, Mike OL 6-5 305 So. Castle Rock, Cole. (Corona Del Sol) 7	6	***	-			175	Sr.	Youngstown, Ohio (Cardinal Mooney)
46 **** Martine, Tarjo DE 6-2 250 Sr. Morenovalley, Calif, (Rancho Verde) 54 McCano, Mitch UB 6-1 200 Jr. Cornan, Calif, (Centennial) 54 McCano, Mitch UB 6-2 245 Jr. Omaha, Neb. (Burke) 34 *** Maredinh, Cameron DE 6-3 280 Fr. Akron, Ohio (Hoban) 34 *** Maredinh, Cameron DE 6-4 260 Sr. Huntington Beach, Calif, (Mater Dei) 34 *** Maredinh, Cameron DE 6-2 270 Fr. Wahon, Neb. 34 Mitchel, Josh CB 5-11 155 So. Carsen Acit, Colic, Douglas County Nabiry, Graham B 6-0 200 Fr. Omaha, Neb. (Birke) 10	19		Marrow, Mike	FB	6-2	250	Jr.	Holland, Ohio (Central Catholic/Eastern Michigan)
** Martinez, Taylor CB 6-1 200 Jr. Corona, Call, Jr. Corona, Call, Jr. Corona, Call, Jr. Corona, Call, Centennial) 54 McCann, Mitch LB 6-0 220 Fr. Omaha, Neb. (Burke) 96 McCann, Mitch LB 6-1 2200 Fr. Atron, Ohio (Hoban) 97 Mitliken, Greg DB 6-1 200 Fr. Martinez, Corona, Call, (Eleanor Roosevelt) 98 Moore, Alonzo DB 6-2 170 Fr. Wano, Neb. 91 Moore, Alonzo DB 6-2 170 Fr. Wano, Neb. 92 Nabity, Graham B 6-0 200 Fr. Omaha, Neb. (Birkon) 94 Moos, Avery DE 6-2 205 Sr. Carna, Call (Eleanor Roosevelt) 94 Moos, Avery DE 2-205 Sr. Carna, Call (Eleanor Roosevelt) 94 Moody, Mike OL 6-5 305 Sr. Carna, Call (Eleanor Roosevelt) 94 Moudy, Mike	14		Marsh, Bronson	QB	6-0	195	RFr.	Omaha, Neb. (Millard South)
54 MrcCarnn, Mitch UB 6 0 220 Fr. Omaha, Neb. (Burke) 89 MrcCarnn, Mitch UB 6 220 Fr. Omaha, Neb. (Creighton Prep) 34 *** Meredith, Cameron DE 6 280 Fr. Akron, Ohio (Hoban) 34 *** Mitchell, Josh CB 5 * Muttington Reach, Calif. (Mater Dei) 34 *** Mitchell, Josh CB 5 * Mutchell, Josh CB 5 * Mutchell, Josh CB 5 200 Fr. Tempe, Ariz, (Corona Del Sol) 10 34 Moss, Avery DE 6 200 Fr. Omaha, Neb. (Burke) 10 6 200 Fr. Omaha, Neb. (Burke) 10 10 10 10 10 20 Xr. Malel Growe, Minn. (Wayzta) 10 10 10 10 10 10 10 10 10 10 10 10 10 10 10 10	46		Martin, Eric	DE	6-2	250	Sr.	Moreno Valley, Calif. (Rancho Verde)
88 McDermott, Conor TE 6-2 245 Jr. Omnaha, Neb. (Creighton Prep) 34 **** Meredith, Cameron DE 6-3 220 Fr. Wurlington Beach, Calif. (Mater Dei) 32 Milliken, Greg DE 6-4 260 Sr. Wurlington Beach, Calif. (Mater Dei) 34 Milliken, Greg DE 6-4 260 Sr. Wurlington Beach, Calif. (Mater Dei) 35 Miltchell, Josh CB 5-2 210 Fr. Wunfrield, St. (Corona Del Sol) 36 Moore, Alonzo DB 6-2 200 Fr. Tempe, Ariz. (Corona Del Sol) 37 Moody, Mile DL 6-5 305 So. Castle Rock, Colo. (Douglas Court) 38 Nelson, Jordan 18 5-7 170 Oraha, Neb. (Burke) 39 Nelson, Jordan 18 5-7 Carland, Texas (South Garland) 311 Yosorne, Survern WR 6-4 205 Sr. Garland, Texas (South Garland) 312 Yosorne,	3	**	Martinez, Taylor	QB		200	Jr.	Corona, Calif. (Centennial)
90 McMullen, Greg DE 6-3 280 Fr. Akron, Ohio (Hoban) 34 **** Meredith, Cameron DE 6-4 260 Sr. Hurtington Beach, Calif. (Mater Dei) 5 ** Mitchell, Josh CB 5-11 155 So. Corona, Calif. (Eleann Roosevelt) 94 Moss, Avery DE 6-2 200 Fr. Tempe, Ariz. (Corona Del Sol) 94 Moss, Avery DE 6-2 200 Fr. Omaha, Neb. (Birkhorn) 95 Nelson, Jordan 18 6-0 200 Fr. Omaha, Neb. (Burke) 94 Nelkens, fordan 18 6-0 200 Sr. Garland, Texas (South Garland) 21 *** Osborne, Steven WR 6-4 205 Sr. Garland, Texas (South Garland) 21 *** Osborne, Steven WR 6-4 205 Sr. Garland, Texas (South Garland) 21 *** Osborne, Steven WR 6-1 225 Vr. <td>54</td> <td></td> <td>McCann, Mitch</td> <td></td> <td>6-0</td> <td>220</td> <td>Fr.</td> <td>Omaha, Neb. (Burke)</td>	54		McCann, Mitch		6-0	220	Fr.	Omaha, Neb. (Burke)
34 **** Meredith (zameron DE 6-4 260 Sr. Huntington Beach, Call, (Mater Dei) 35 * Mitchell, Josh CB 5-11 155 So. Corona, Callf, (Eleanor Roosevelt) 2 Moore, Alonzo DB 6-2 270 Fr. Winnfield, La, (Winnfield Senior) 34 Moss, Avery DE 6-2 260 Fr. Tempe, Ariz, (Corona Del Sol) 34 Mosdy, Mike OL 6-5 305 So. Castle Rock, Colo, (Douglas Courty) 39 Nelson, Jordan B 5-7 170 Fr. Omaha, Neb. (Burke) 41 Okuyemi, Tobi DT 6-2 275 So. Maple Grove, Minn. (Wayzta) 21 *** Osborne, Steven WR 6-4 250 Fr. Garand, Texas (South Garland) 21 *** Osborne, Steven WR 6-4 250 Fr. Carland, Texas (South Garland) 22 *** Pariter, Robby OL 6-12 255								
32 Milliken, Gregorom DB 6-1 200 Fr. Wahon, Neb. Wahon, Neb. 5 * Mitchell, Josh CB 5-11 155 So. Corona, Calif. (Eleann Roosevelt) 5 Moss, Avery DE 6-2 200 Fr. Tempe, Ariz. (Corona Del Sol) 94 Moss, Avery DE 6-2 200 Fr. Omaha, Neb. (Bw/ron) 94 Moks, Nervy DE 6-2 200 Sr. Castle Rock, Colo. (Douglas County) 94 Nobion, Jordan IB 6-0 200 Fr. Omaha, Neb. (Bw/reb) 94 Nekley, Coluth Garland IB 6-2 275 So. Male Growe, Minn. (Wayzta) 92 Patiner, Robby OL 6-4 250 Fr. Cernenail, Colo. (Grand Mooney) 94 Patiner, Robby OL 6-4 250 Sr. Garland, Texas (South Garland) 97 Patiner, Robby OL 6-2 275 Jr. Lincoin, Neb. (Northesat)								
* Mitchell, Josh CB 5-11 So. Carona, Calif. (Eleanor Roosevelt) 94 Moore, Alorov DB 6-2 170 Fr. Tempe, Ariz. (Corona Del Sol) 94 Moudy, Mike OL 6-5 305 So. Castle Rock, Colo. (Douglas County) 95 Nelson, Jordan B 5-7 170 Fr. Omaha, Neb. (Bknre) 91 Nelson, Jordan B 5-7 170 Fr. Omaha, Neb. (Bknre) 92 Nabity, Graham B 5-7 170 Fr. Omaha, Neb. (Bknre) 94 Nelson, Jordan B 5-7 275 So. Maple Grove, Minn. (Wayzata) 94 Okureni, Tobi DT 6-2 275 So. Garland, Texas (South Garland) 97 Pather, Robby OL 6-4 205 Sr. Carland, Texas (South Garland) 97 Pather, Robby OL 6-7 215 Sr. Carland, Texas (South Garland) 97 Pather, Kobady Nak		***						
2 Moore, Alonzo DB 6-2 170 Fr. Winnfield, La (Winnfield Senior) 94 Moss, Avery DE 6-2 126 Fr. Tempe, Ariz. (Corona Del Sol) 94 Moudy, Mike OL 6-5 305 Caste Rock, Colo. (Douglas County) 94 Nabity, Graham IB 6-0 200 Fr. Omaha, Neb. (Elkhorn) 95 Nekens, Brodrick OL 6-5 305 Jr. Allance, Neb. 94 Nickens, Brodrick OL 6-2 275 Sondapted Forey, Minn. (Wayzta) 12 *** Osborne, Steven WR 6-4 205 Sr. Garland, Texas (South Garland) 12 ** Osborne, Steven WR 6-4 205 Yr. Circinal Mooney) 12 ** Osborne, Steven WR 6-4 290 Rr. Tempe, Ariz. (Corona Del Sol) 13 Fr. Tordan Be 5-2 205 Yr. Soluthowest) 14 Pera								
94 Moss, Avery DE 6-2 260 Fr. Tempe, Ariz, (Corona Del Sol) 74 Moudy, Mike OL 6-5 305 Scatte Rock, Colo, (Douglas County) 79 Nabity, Graham IB 6-0 200 Fr. Omaha, Neb. (Elkhorn) 78 Nelson, Jordan IB 5-7 170 Fr. Omaha, Neb. (Elkhorn) 78 Postore, Courtney 5 6-3 200 Sc. Garland, Texas (South Garland) 71 Painter, Robby 0L 6-4 205 Sr. Garland, Texas (South Garland) 72 Painter, Robby 0L 6-4 205 Sr. Voingstown, Ohio (Cardinal Mooney) 74 Painter, Robby 0L 6-2 275 Jr. Lincino, Neb. (Northesat) 75 Peat Jr., Todd 0T 6-3 225 Jr. Lincino, Neb. Northesat) 76 *** Rondle, Frad 0T 6-3 235 Sr. Shawnee, Kan, (St. Tomasa Aquinas) 75		*						, , ,
74 Moudy, Mike OL 6-5 205 So. Castle Rock, Colo, [Douglas County] 29 Nabity, Graham IB 6-0 200 Fr. Omaha, Neb. (Birkorn) 39 Nekson, Jordan IB 5-7 170 Fr. Omaha, Neb. (Birkorn) 12 **** Osborne, Steven VR 6-2 275 So. Maple Grove, Minn, (Wayzata) 12 ** Osborne, Steven VR 6-4 205 So. Garland, Texas (South Garland) 14 Osborne, Steven VR 6-4 205 So. Youngstown, Ohio (Cardinal Mooney) 15 Pelini, Mark OL 6-4 205 Kr. Houston, Texas (South Garland) 16 Priman, Max LB 6-5 220 Kr. Houston, No. 17 Pensick, Cole OL 6-4 230 Sr. Galena Park, Texas (North Shore) 18 Reid, Nyler TE 6-3 230 Sr. Galena Park, Texas (North Shore)								
29 Nabity Graham IB 6-0 200 Fr. Omaha, Neb. (Ethorn) Description 39 Nelson, Jordan IB 5-7 170 Fr. Omaha, Neb. (Burke) 48 Okuyemi, Tobi DT 6-2 275 So. Maple Grove, Minn. (Wayzata) 12 *** Osborne, Steven WR 6-4 205 Sr. Garland, Texas (South Garland) 21 ** Osborne, Steven WR 6-4 205 Sr. Garland, Texas (South Garland) 21 ** Osborne, Steven WR 6-4 205 Sr. Garland, Texas (South Garland) 21 ** Reprice, Givens OL 6-2 275 Fr. Ourpelson, Texas (Alef Taylor) 25 ** Randle, Thad DT 6-1 295 Sr. Savame, Kan. (St. Thomas Aquinas) 25 ** Reed, Kyler TE 6-2 295 Sr. Savame, Kan. (St. Thomas Aquinas) 25 ** Randel, Thado WR </td <td></td> <td></td> <td></td> <td></td> <td></td> <td></td> <td></td> <td></td>								
39 Nelson, Jordan IB 5-7 170 Fr. Omaha, Neh, (Burke) 69 Nickens, Brodrick DL 6-5 305 Ir. Alliance, Neb. 12 *** Osborne, Steven WR 6-4 200 Sr. Garland, Texas (South Garland) 12 ** Osborne, Steven WR 6-4 205 Sr. Garland, Texas (South Garland) 7 Peat,r., Tody DT 6-3 205 Sr. Carland, Texas (South Garland) 62 ** Penisk, Cole OL 6-4 220 Fr. Centennial, Cola. (Grandview) 62 ** Penisk, Cole OL 6-5 220 Nr. Lincoin, Neb. (Northeast) 63 ** Rande, Thad DT 6-1 235 Sr. Galana Park, Texas (North Shore) 53 ** Randk, Thad DT 6-3 295 Rr. Crete, Neb. 64 Reves, Ryne OL 6-3 295 Rr. Garlana P								
69 Nickens, Brodrick OL 6-5 305 Jr. Alliance, Neb. 48 Okuyemi, Tobi DT 6-2 275 So. Maple Grove, Minn. (Wayzata) 12 *** Osborne, Courtney S 6-3 205 Sr. Garland, Texas (South Garland) 12 ** Osborne, Steven WR 6-4 205 Sr. Garland, Texas (South Garland) 7 Painter, Robby OL 6-4 205 Sr. Garland, Texas (South Garland) 64 Priman, Max L 6-0 285 So. Youngstown, Ohio (Cardinal Mooney) 14 Priman, Max L 6-7 315 Sr. Williston, N.D. 15 #r. Road, Rent OL 6-1 295 Jr. Galama Park, Texas (North Shore) 15 #reeks, Ryne OL 6-3 295 Rr. Houn, Neb. 16 #ikder, Anthony C 8-2 305 Sr. Shamee, Kan. (St. Thomas Aquuinas) 17								
48 Okuyemi, Tobi DT 6-2 275 So. Maple Grove, Minn. (Wayrata) 12 *** Osborne, Steven WR 6-3 200 Sr. Garland, Texas (South Garland) 71 Painter, Robby OL 6-4 205 Fr. Centennial, Colo. (Grandview) 72 Peat Ir., Todd DT 6-3 305 Kr. Tempe, Artz. (Coran Del Sol) 74 Peat Ir., Todd DL 6-4 220 Fr. Centennial, Colo. (Grandview) 75 Peat Ir., Todd DL 6-4 220 RFr. Torulito, Nucl. (Northeast) 76 ** Qvale, Brent OL 6-7 315 Sr. Shawnee, Kan. (St. Thomas Aquinas) 75 ** Red, Kyler TE 6-3 220 Sr. Shawnee, Kan. (St. Thomas Aquinas) 76 ** Qvale, Brent CE 6-3 230 Sr. Shawnee, Kan. (St. Thomas Aquinas) 77 Rade, Thad DT 6-6 235 RFr.								
12 **** Oxborne, Courtney S 6-3 200 Sr. Garland, Texas (South Garland) 21 * Oxborne, Steven WR 6-4 205 Sr. Garland, Texas (South Garland) 77 Paiter, Robby OL 6-3 305 RFr. Tempe, Ariz. (Corona Del Sol) 66 Pensick, Cole OL 6-2 275 Jr. Lincoln, Neb. (Northeast) 76 Pentick, Cole OL 6-2 275 Jr. Lincoln, Neb. (Northeast) 76 # Quale, Brent OL 6-7 315 Sr. Williston, N.D. 73 # Redik, Kyler TE 6-3 230 Sr. Shawnee, Kan. (St. Thomas Aquinas) 74 Relik, brandon WR 6-1 180 Fr. Lee's Summit, Mo. (West) 75 # Richards, Wil S 5-11 195 Jr. Lee's Summit, Mo. (West) 74 Relik, brandon WR 6-4 230 So. Elkhoron, Neb. 75								-
21 * Osborne, Steven WR 6-4 205 Fr. Garland, Texas (South Garand) 77 Painter, Robby OL 6-4 205 Fr. Centennial, Colo. (Grandview) 77 Petir, Tody DT 6-3 205 Fr. Centennial, Colo. (Grandview) 78 Pensick, Cole OL 6-2 225 Jr. Lincoln, Neb. (Northeast) 40 Pirman, Max LB 6-5 220 RFr. Orrville, Ohio 78 Rodig, Thad DT 6-1 295 Jr. Galean Park, Texas (North Shore) 53 *** Reed, Kyler TE 6-3 295 RFr. Crete, Neb. 54 Reilly, Brandon WR 6-1 180 Fr. Lincoln, Neb. (Nouthwest) 54 Ridder, Eddie TE 6-2 230 Sn. Shawnee, Kan. (Mout Michael Banedictine) 54 Rodriguez, Andrew OL 6-6 325 RFr. Orete S Summit, Mo. (West) 57		***						
77 Painter, Robby OL 6-4 250 Fr. Centennial, Colo. (Gradiview) 57 Peat Jr., Todd DT 6-3 305 RFr. Tempe, Ariz. (Corona Del Sol) 56 Pelnis, Mark OL 6-2 275 Jr. Lincoln, Neb. (Northeast) 62 ** Pensick, Cole OL 6-2 275 Jr. Lincoln, Neb. (Northeast) 76 ** Qvale, Brent OL 6-7 315 Sr. Williston, N.D. 75 *** Reed, Ryler TE 6-3 230 Sr. Shawnee, Kan. (St. Thomas Aquinas) 75 Reeves, Ryne OL 6-3 295 RFr. Cree, Neb. 79 * Richards, Wil S 5-11 195 Jr. Lee'S Summit, Mo. (West) 79 * Richards, Wil S 5-11 195 Fr. Verse Toint, Neb. (Central Catholic) 78 Richer, Eddie TE 6-6 235 Jr. Auorra, Neb.		*						
57 Peat Jr., Todd DT 6-3 305 RFr. Tempe, Ariz. (Corona Del Sol) 56 Pelini, Mark OL 6-0 285 So. Youngstown, Ohio (Cardinal Mooney) 52 *** Pensick, Cole OL 6-2 Zir. Dirucoln, Neb. (Northeast) 40 Pirnan, Max LB 6-5 220 RFr. Orrville, Ohio 78 Price, Givens OL 6-1 295 Rr. Williston, N.D. 53 ** Randle, Thad DT 6-1 295 Rr. Williston, N.D. 54 Reed, Kyler TE 6-3 230 Sr. Shawnee, Kan. (St. Thomas Aquinas) 55 Reed, Kyler TE 6-3 235 RFr. Crete, Neb. 44 Reility, Brandon WR 6-1 180 Fr. Circol, Neb. (Nount Michael Benedictine) 45 Ridder, Anthony CB 6-2 230 So. Elkhorn, Neb. 46 Roach, Trevor LB			,					
56 Pelini, Mark OL 6-0 285 So. Youngstown, Ohio (Cardinal Mooney) 62 *** Pensick, Cole OL 6-2 275 Jr. Lincoln, Neb. (Northeast) 64 Price, Givens OL 6-4 200 RFr. Houston, Texas (Alief Taylor) 76 ** Qivale, Brent OL 6-7 315 Sr. Williston, N.D. 75 ** Randle, Thad DT 6-1 295 RFr. Crete, Neb. 76 ** Qivale, Brandon WR 6-1 180 Fr. Galena Park, Texas (North Shore) 78 Reider, Strin OL 6-3 230 Sr. Shawnee, Kan. (St. Thomas Aquinas) 78 Ridder, Anthony CB 6-2 215 RFr. Lincoln, Neb. (Mount Michael Benedictine) 78 Ridder, Anthony CB 6-2 200 So. Ekhorn, Neb. 78 Roach, Trevor LB 6-12 200 Fr. Creen Bay, Wis. (Notre Damed								
62 ** Pensick, Cole OL 6-2 275 Jr. Lincoln, Neb. (Northeast) 40 Pirman, Max LB 6-5 220 RFr. Orrville, Ohio 78 Price, Givens OL 6-4 200 RFr. Houston, Texas (Alief Taylor) 76 *** Qvale, Brent OL 6-7 315 Sr. Williston, N.D. 53 *** Reed, Kyler TE 6-3 295 Sr. Shawnee, Kan. (St. Thomas Aquinas) 64 Reilly, Brandon WR 6-1 180 Fr. Licoln, Neb. (Southwest) 19 * Richards, Wil S 5-11 180 Fr. Licoln, Neb. (Mount Michael Benedictine) 8 Ridder, Eddie TE 6-6 225 RFr. Omaha, Neb. (Mount Michael Benedictine) 98 Ridder, Eddie TE 6-6 220 Rr. Kanasa City, Mo. (Nockhurst) 97 Rotherham, Joseph LS 6-0 220 RFr. Saniaso, Kichaich								
40 Pirman, Max LB 6-5 220 RFr. Orrville, Ohio 78 Price, Givens OL 6-7 290 RFr. Houston, Texas (Alief Taylor) 53 *** Randle, Thad DT 6-1 295 Jr. Galena Park, Texas (North Shore) 25 *** Reed, Kyler TE 6-3 230 Sr. Shawnee, Kan. (St. Thomas Aquinas) 65 Reeves, Ryne OL 6-3 230 Sr. Shawnee, Kan. (St. Thomas Aquinas) 19 * Richards, Wil S 5-11 195 Jr. Lee's Summit, Mo. (West) 22 Ridder, Anthony CB 6-2 230 So. Elkhorn, Neb. 78 Roach, Trevor LB 6-2 230 So. Elkhorn, Neb. 63 ** Rodriguez, Andrew OL 6-6 220 RFr. Crete, Neb. 79 Rotherham, Joseph LS 6-0 220 RFr. Carlon, Neb. (Northeast) 4		**						5 <i>i i i i</i>
76 ** Qvale, Brent OL 6-7 315 Sr. Williston, N.D. 53 *** Radile, Thad DT 6-1 295 Jr. Galena Park, Texas (North Shore) 54 Reed, Kyler TE 6-3 230 Sr. Shawnee, Kan. (St. Thomas Aquinas) 65 Reeves, Ryne OL 6-3 295 RFr. Crete, Neb. 44 Reilly, Brandon WR 6-1 180 Fr. Lec'S Summit, Mo. (West) 22 Ridder, Anthony CB 6-2 195 RFr. West Point, Neb. (Southwest) 78 Roach, Trevor LB 6-2 200 So. Elkhorn, Neb. 63 ** Rodriguez, Andrew OL 6-6 325 Jr. Aurora, Neb. 79 Rotherham, Joseph LS 6-0 220 RFr. Green Bay, Wis. (Notre Dame de la Baie Academy) 59 Sailors, Will OL 6-3 270 RFr. Lincoln, Neb. (Southwest)								
Status Clin Clin <thclin< th=""> Clin Clin <t< td=""><td>78</td><td></td><td>Price, Givens</td><td>OL</td><td>6-4</td><td>290</td><td>RFr.</td><td>Houston, Texas (Alief Taylor)</td></t<></thclin<>	78		Price, Givens	OL	6-4	290	RFr.	Houston, Texas (Alief Taylor)
Seed, Kyler TE 6-3 230 Sr. Shawnee, Kan, (St. Thoma Aquinas) 65 Reeves, Ryne OL 6-3 295 RFr. Crete, Neb. 44 Reilly, Brandon WR 6-1 180 Fr. Lincoln, Neb. (Southwest) 19 * Richards, Wil S 5-11 195 Jr. Lee's Summit, Mo. (West) 22 Ridder, Anthony CB 6-2 195 RFr. West Point, Neb. (Central Catholic) 98 Ridder, Eddie TE 6-6 325 Jr. Aurora, Neb. 63 ** Rodriguez, Andrew OL 6-6 325 Jr. Aurora, Neb. 15 Rose, Michael LB 5-11 230 Kr. Green Bay, Wis. (Notre Dame de la Baie Academy) 163 *** Rotherham, Joseph LS 6-0 220 RFr. Green Bay, Wis. (Notre Dame de la Baie Academy) 19 Saitors, Will OL 6-3 210 Sr. Springfield, Va. (Eastern Arizona C/Memphis)	76	**	Qvale, Brent	OL	6-7	315	Sr.	Williston, N.D.
Lice Number of the second	53	**	Randle, Thad	DT	6-1	295	Jr.	Galena Park, Texas (North Shore)
44 Reilly, Brandon WR 6-1 180 Fr. Lincoln, Neb. (Southwest) 19 * Ridder, Anthony CB 6-2 195 Rr. Lee's Summit, Mo. (West) 22 Ridder, Anthony CB 6-2 195 Rr. Uset Point, Neb. (Central Catholic) 8 Ridder, Eddie TE 6-6 233 Rr. Aurora, Neb. 63 ** Rodriguez, Andrew OL 6-6 220 Rr. Karora, Neb. 57 Rose, Michael LB 5-11 230 Fr. Karora, Neb. 63 *** Rodriguez, Andrew OL 6-6 220 Rr. Crean Bay, Wis. (Notre Dame de la Baie Academy) 59 Sailors, Will OL 6-3 270 Rr. Lincoln, Neb. (Southwest) 41 Santos, David LB 6-0 195 Fr. Omaha, Neb. (Raiston) 71 *** Sirles, Jeremiah OL 6-6 190 Stafway, Ocho. (Bear Creek)	25	***	Reed, Kyler	TE	6-3	230	Sr.	Shawnee, Kan. (St. Thomas Aquinas)
19 * Richards, Wil S 5-11 195 Jr. Lee's Summit, Mo. (West) 22 Ridder, Anthony CB 6-2 195 RFr. West Point, Neb. (Central Catholic) 98 Ridder, Eddie TE 6-6 235 RFr. Omaha, Neb. (Mount Michael Benedictine) 43 * Roach, Trevor LB 6-2 230 So. Elkhorn, Neb. 63 ** Rodriguez, Andrew OL 6-6 325 Jr. Aurora, Neb. 15 Rose, Michael LB 5-11 230 Fr. Kansas City, Mo. (Rockhurst) 97 Rotherham, Joseph LS 6-0 220 RFr. Green Bay, Wis. (Notre Dame de la Baie Academy) 59 Sailors, Will OL 6-3 270 RFr. Unicoln, Neb. (Rotherham, Joseph 4 Sentos, David LB 6-0 195 Fr. Omaha, Neb. (Rolice Collins) 4 Sentos, David LB 6-1 200 Sr. Everood, Colo. (Bear	65		Reeves, Ryne	OL	6-3	295	RFr.	Crete, Neb.
22 Ridder, Anthony CB 6-2 195 RFr. West Point, Neb. (Central Catholic) 98 Ridder, Eddie TE 6-6 235 RFr. Omaha, Neb. (Mount Michael Benedictine) 43 * Roach, Trevor LB 6-2 230 So. Elkhorn, Neb. 63 ** Rodriguez, Andrew DL 6-6 325 Jr. Aurora, Neb. 15 Rose, Michael LB 5-11 230 Fr. Kansas City, Mo. (Rockhurst) 97 Rotherham, Joseph LS 6-0 220 RFr. Green Bay, Wis (Notre Dame de la Baie Academy) 141 Santos, David LB 6-0 220 RFr. Spring, Texas (Klein Collins) 4 Seisay, Mohammed CB 6-2 200 Jr. Spring, Teake (Ralston) 11 *** Smito, P.J. S 6-2 210 Sr. Norco, Calif, (Norco/Chaffey College) 13 **** Stafford, Daimion S 6-1 220 Jr.								
98 Ridder, Eddie TE 6-6 235 RFr. Omaha, Neb. (Mount Michael Benedictine) 43 * Roach, Trevor LB 6-2 230 So. Elkhorn, Neb. 63 ** Rodriguez, Andrew OL 6-6 325 Jr. Aurora, Neb. 63 ** Rose, Michael LB 5-11 230 Fr. Kansas City, Mo. (Rockhurst) 97 Rotherham, Joseph LS 6-0 220 RFr. Green Bay, Wis. (Northe Dame de la Baie Academy) 59 Sailors, Will OL 6-3 270 RFr. Lincoln, Neb. (Northeast) 41 Santos, David LB 6-0 220 RFr. Spring, Texas (Klein Collins) 4 Santos, David LB 6-0 195 Fr. Omaha, Neb. (Ralston) 71 ** Sirles, Jaremiah OL 6-6 310 Jr. Lakewood, Colo. (Bear Creek) 3 * Stafford, Daimion S 6-1 200 Sr. Lincoln,		*						
43 ** Roach, Trevor LB 6-2 230 So. Elkhorn, Neb. 63 *** Rodriguez, Andrew OL 6-6 325 Jr. Aurora, Neb. 15 Rose, Michael LB 5-11 230 Fr. Karsas City, Mo. (Rockhurst) 97 Rotherham, Joseph LS 6-0 220 RFr. Green Bay, Wis. (Notre Dame de la Baie Academy) 59 Sailors, Will OL 6-3 270 RFr. Lincoln, Neb. (Northeast) 41 Santos, David LB 6-0 220 RFr. Spring, Freax (Klein Collins) 56 Simpson, Brad LB 6-0 195 Fr. Omaha, Neb. (Ralston) 71 *** Sirles, Jeremiah OL 6-6 310 Jr. Lakewood, Colo. (Bear Creek) 73 * Stafford, Daimion S 6-1 220 Sr. Norco, Calif. (Norco/Chaffey College) 57 Starkebaum, Colby LB 6-1 220 Sr. Lincoln, Neb. (Southwest) 58 Starkebaum, Carpad DL 6-8 300								
43***Rodriguez, AndrewOL6-6325Jr.Aurora, Neb.15Rose, MichaelLB5-11230Fr.Kansas City, Mo. (Rockhurst)97Rotherham, JosephLS6-0220RFr.Green Bay, Wis. (Notre Dame de la Baie Academy)19Sailors, WillOL6-3270RFr.Spring, Texas (Klein Collins)4Seisay, MohammedCB6-0220RFr.Spring, Texas (Klein Collins)4Seisay, MohammedCB6-2200Jr.Springfield, Va. (Eastern Arizona CC/Memphis)56Simpson, BradLB6-0195Fr.Omaha, Neb. (Ralston)71***Sinites, JeremiahOL6-6310Jr.Lakewood, Colo. (Bear Creek)3*Stafford, DaimionS6-1205Sr.Norco, Calif. (Norco/Chaffey College)59Starkebaum, ColbyLB6-1220Jr.Sterling, Neb. (Hastings St. Cecilia)38****Stoddard, GrahamFB6-2230Sr.Lincoln, Neb. (Southwest)57Sterup, ZachOL6-6300Sr.Lincoln, Neb. (Southeast)79***Thomson, BrandonOL6-6300Sr.Lincoln, Neb. (Southeast)79***Thomson, BrandonOL6-5275Fr.Arvada, Colo. (Arvada West)10*Turner, JamalWR6-1185So.Arlington, Texas (Sam Houston)								
15Rose, Michael166-12-207								
97Rotherham, JosephLS6-0220RFr.Green Bay, Wis. (Notre Dame de la Baie Academy)59Sailors, WillOL6-3270RFr.Lincoln, Neb. (Northeast)41Santos, DavidLB6-0220RFr.Springfield, Va. (Eastern Arizona CC/Memphis)56Simpson, BradLB6-0195Fr.Omaha, Neb. (Ralston)71***Sirles, JeremiahOL6-6310Jr.Lakewood, Colo. (Bear Creek)13****Smith, P.J.S6-2210Sr.River Ridge, La. (John Curtis)3* Stafford, DaimionS6-1220Jr.Sterling, Colo.55****Steinkuhler, BakerDT6-6290Sr.Lincoln, Neb. (Southwest)57Sterup, ZachOL6-8300RFr.Hastings, Neb. (Hastings St. Cecilia)38****Stoddard, GrahamFB6-2230Sr.Lincoln, Neb. (Southwest)56Sutton, DavidTE6-3240RFr.Lincoln, Neb. (Southwest)57Sterup, ZachOL6-6300Sr.Lincoln, Neb. (Southwest)86Sutton, DavidTE6-3240RFr.Lincoln, Neb. (Southeast)79**Thompson, BrandonOL6-5275Fr.Arvada, Colo. (Arvada West)10*Turner, JamalWR6-1185So.Omaha, Neb. (Papillion-LaVista)98Valentine, Vincent <td></td> <td></td> <td>-</td> <td></td> <td></td> <td></td> <td></td> <td></td>			-					
59Sailors, WillOL6-3270RFr.Lincoln, Neb. (Northeast)41Santos, DavidLB6-0220RFr.Spring, Texas (Klein Collins)4Seisay, MohammedCB6-2200Jr.Springfield, Va. (Eastern Arizona CC/Memphis)56Simpson, BradLB6-0195Fr.Omaha, Neb. (Ralston)71***Sirles, JeremiahOL6-6310Jr.Lakewood, Colo. (Bear Creek)13***Smith, P.J.S6-2210Sr.River Ridge, La. (John Curtis)3*Stafford, DaimionS6-1205Sr.Norco, Calif. (Norco/Chaffey College)59Starkebaum, ColbyLB6-1220Jr.Sterling, Colo.55****Steinkuhler, BakerDT6-6290Sr.Lincoln, Neb. (Southwest)57Sterup, ZachOL6-8300RFr.Hastings, Neb. (Hastings St. Cecilia)38****Stoddard, GrahamFB6-2230Sr.Lincoln, Neb. (Southwest)58Sutton, DavidTE6-3240RFr.Lincoln, Neb. (Southeast)79***Thompson, BrandonOL6-6300Sr.The Woodlands, Texas79**Thompson, BrandonOL6-5275Fr.Arvada Qeolo. (Arvada West)10*Turner, JamalWR6-1185So.Arlington, Texas (Sam Houston)61Uher, Jeff								
41Santos, DavidLB6-0220RFr.Spring, Texas (Klein Collins)4Seisay, MohammedCB6-2200Jr.Springfield, Va. (Eastern Arizona CC/Memphis)56Simpson, BradLB6-0195Fr.Omaha, Neb. (Ralston)71**Sirles, JeremiahOL6-6310Jr.Lakewood, Colo. (Bear Creek)13***Smith, P.J.S6-2210Sr.River Ridge, La. (John Curtis)3*Stafford, DaimionS6-1205Sr.Norco, Calif. (Norco/Chaffey College)59Starkebaum, ColbyLB6-1220Jr.Sterling, Colo.57Sterup, ZachOL6-8300RFr.Hastings, Neb. (Hastings St. Cecilia)38***Stoddard, GrahamFB6-2220Sr.Lincoln, Neb. (Southwest)56Sutton, DavidTE6-3240RFr.Lincoln, Neb. (Southwest)79**Thompson, BrandonOL6-6300Sr.The Woodlands, Texas55Thurston, PaulOL6-5275Fr.Arvada Colo. (Arvada West)10*Turner, JamalWR6-1185So.Arlington, Texas (Sam Houston)66Utter, DylanOL6-1300Fr.Papillion, Neb. (Papillion-LaVista)98Valentine, VincentDT6-3320Fr.Edwardsville, III.91Vestal, DonovanDE6-5 </td <td></td> <td></td> <td></td> <td></td> <td></td> <td></td> <td></td> <td></td>								
4Seisay, MohammedCB6-2200Jr.Springfield, Va. (Eastern Arizona CC/Memphis)56Simpson, BradLB6-0195Fr.Omaha, Neb. (Ralston)71***Sirles, JeremiahOL6-6310Jr.Lakewood, Colo. (Bear Creek)13****Smith, P.J.S6-2210Sr.River Ridge, La. (John Curtis)3*Stafford, DaimionS6-1205Sr.Norco, Calif. (Norco/Chaffey College)59Starkebaum, ColbyLB6-1220Jr.Sterling, Colo.55***Steinkuhler, BakerDT6-6290Sr.Lincoln, Neb. (Southwest)57Sterup, ZachOL6-8300RFr.Hastings, Neb. (Hastings St. Cecilia)38***Stoddard, GrahamFB6-2230Sr.Lincoln, Neb. (Southwest)79**Thompson, BrandonOL6-6300Sr.The Woodlands, Texas55Thurston, PaulOL6-5275Fr.Arvada, Colo. (Arvada West)10*Turner, JamalWR6-1185So.Omaha, Neb. (Creighton Prep)66Utter, DylanOL6-1300Fr.Paulion, Neb. (North Star)98Valentine, VincentDT6-3240Fr.Lincoln, Neb. (North Star)1Westar, DonovanDE6-5260So.Arlington, Texas (Bowie)26Wade, YusefCB <t< td=""><td></td><td></td><td></td><td></td><td></td><td></td><td></td><td></td></t<>								
56Simpson, BradLB6-0195Fr.Omaha, Neb. (Ralston)71**Sirles, JeremiahOL6-6310Jr.Lakewood, Colo. (Bear Creek)13***Smith, P.J.S6-2210Sr.River Ridge, La. (John Curtis)3*Stafford, DaimionS6-1205Sr.Norco, Calif. (Norco/Chaffey College)59Starkebaum, ColbyLB6-1220Jr.Sterling, Colo.55***Steinkuhler, BakerDT6-6290Sr.Lincoln, Neb. (Southwest)57Sterup, ZachOL6-8300RFr.Hastings, Neb. (Hastings St. Cecilia)38***Stoddard, GrahamFB6-2230Sr.Lincoln, Neb. (Southwest)86Sutton, DavidTE6-3240RFr.Lincoln, Neb. (Southeast)79**Thompson, BrandonOL6-6300Sr.The Woodlands, Texas55Thurston, PaulOL6-5275Fr.Arvada, Colo. (Arvada West)10*Turner, JamalWR6-1185So.Omaha, Neb. (Creighton Prep)66Utter, DylanOL6-1280Sr.Edwardsville, III.91Vestal, DonovanDE6-5260So.Arlington, Texas (Bowie)26Wade, YusefCB5-10185So.Lincoln, Neb. (North Star)1Westerkamp, JordanWR6-0200Fr.<								
71**Sirles, JeremiahOL6-6310Jr.Lakewood, Colo. (Bear Creek)13***Smith, P.J.S6-2210Sr.River Ridge, La. (John Curtis)3*Stafford, DaimionS6-1205Sr.Norco, Calif. (Norco/Chaffey College)59Starkebaum, ColbyLB6-1220Jr.Sterling, Colo.55***Steinkuhler, BakerDT6-6290Sr.Lincoln, Neb. (Southwest)57Sterup, ZachOL6-8300RFr.Hastings, Neb. (Hastings St. Cecilia)38***Stoddard, GrahamFB6-2230Sr.Lincoln, Neb. (Southwest)86Sutton, DavidTE6-3240RFr.Lincoln, Neb. (Southeast)79**Thompson, BrandonOL6-6300Sr.The Woodlands, Texas55Thurston, PaulOL6-5275Fr.Arvada, Colo. (Arvada West)10*Turner, JamalWR6-1185So.Arlington, Texas (Sam Houston)61Uher, JeffDT6-1280So.Omaha, Neb. (Creighton Prep)66Utter, DylanOL6-5260So.Arlington, Texas (Bowie)26Wade, YusefCB5-10185So.Lincoln, Neb. (North Star)1Westrkamp, JordanWR6-0200Fr.Lombard, Ill. (Montini Catholic)45**Whaley, AlonzoLB <td< td=""><td></td><td></td><td></td><td></td><td></td><td></td><td></td><td></td></td<>								
13****Smith, P.J.S6-2210Sr.River Ridge, La. (John Curtis)3*Stafford, DaimionS6-1205Sr.Norco, Calif. (Norco/Chaffey College)59Starkebaum, ColbyLB6-1220Jr.Sterling, Colo.55***Steinkuhler, BakerDT6-6290Sr.Lincoln, Neb. (Southwest)57Sterup, ZachOL6-8300RFr.Hastings, Neb. (Hastings St. Cecilia)38***Stoddard, GrahamFB6-2230Sr.Lincoln, Neb. (Southwest)86Sutton, DavidTE6-3240RFr.Lincoln, Neb. (Southeest)79**Thompson, BrandonOL6-6300Sr.The Woodlands, Texas55Thurston, PaulOL6-5275Fr.Arvada, Colo. (Arvada West)10*Turner, JamalWR6-1185So.Arlington, Texas (Sam Houston)61Uher, JeffDT6-1280So.Omaha, Neb. (Creighton Prep)66Utter, DylanOL6-1300Fr.Papillion, Neb. (North Star)98Valentine, VincentDT6-3320Fr.Edwardsville, Ill.91Vestal, DonovanDE6-5260So.Arlington, Texas (Bowie)26Wade, YusefCB5-10185So.Lincoln, Neb. (North Star)1Westerkamp, JordanWR6-0200Fr. <td></td> <td>**</td> <td></td> <td></td> <td></td> <td></td> <td></td> <td></td>		**						
3*Stafford, DaimionS6-1205Sr.Norco, Calif. (Norco/Chaffey College)59Starkebaum, ColbyLB6-1220Jr.Sterling, Colo.55***Steinkuhler, BakerDT6-6290Sr.Lincoln, Neb. (Southwest)57Sterup, ZachOL6-8300RFr.Hastings, Neb. (Hastings St. Cecilia)38***Stoddard, GrahamFB6-2230Sr.Lincoln, Neb. (Southwest)86Sutton, DavidTE6-3240RFr.Lincoln, Neb. (Southwest)79**Thompson, BrandonOL6-6300Sr.The Woodlands, Texas55Thurston, PaulOL6-5275Fr.Arvada, Colo. (Arvada West)10*Turner, JamalWR6-1185So.Arlington, Texas (Sam Houston)61Uher, JeffDT6-1280So.Omaha, Neb. (Creighton Prep)66Utter, DylanOL6-5260So.Arlington, Texas (Bowie)98Valentine, VincentDT6-3320Fr.Edwardsville, Ill.91Vestal, DonovanDE6-5260So.Arlington, Texas (Bowie)26Wade, YusefCB5-10185So.Lincoln, Neb. (North Star)1Westerkamp, JordanWR6-1230Sr.Madisonville, Texas58Whitaker, CoreyOL6-4280Fr.Mudisonville, Tex		***						
59Starkebaum, ColbyLB6-1220Jr.Sterling, Colo.55***Steinkuhler, BakerDT6-6290Sr.Lincoln, Neb. (Southwest)57Sterup, ZachOL6-8300RFr.Hastings, Neb. (Hastings St. Cecilia)38***Stoddard, GrahamFB6-2230Sr.Lincoln, Neb. (Southwest)86Sutton, DavidTE6-3240RFr.Lincoln, Neb. (Southeast)79**Thompson, BrandonOL6-6300Sr.The Woodlands, Texas55Thurston, PaulOL6-5275Fr.Arington, Texas (Sam Houston)61Uher, JeffDT6-1185So.Arlington, Texas (Sam Houston)66Utter, DylanOL6-1300Fr.Papillion, Neb. (Papillion-LaVista)98Valentine, VincentDT6-3320Fr.Edwardsville, Ill.91Vestal, DonovanDE6-5260So.Arlington, Texas (Bowie)26Wade, YusefCB5-10185So.Lincoln, Neb. (North Star)1Westerkamp, JordanWR6-1230Fr.Lombard, Ill. (Montini Catholic)45**Whaley, AlonzoLB6-1230Sr.Madisonville, Texas58Whitaker, CoreyOL6-4280Fr.Murieta, Calif. (Vista Murrieta)24Williams, AustinLB6-0200So.Omaha, Neb.		*						
57Sterup, ZachOL6-8300RFr.Hastings, Neb. (Bottinues)38***Stoddard, GrahamFB6-2230Sr.Lincoln, Neb. (Southwest)86Sutton, DavidTE6-3240RFr.Lincoln, Neb. (Southwest)79**Thompson, BrandonOL6-6300Sr.The Woodlands, Texas55Thurston, PaulOL6-5275Fr.Arvada, Colo. (Arvada West)10*Turner, JamalWR6-1185So.Arlington, Texas (Sam Houston)61Uher, JeffDT6-1280So.Omaha, Neb. (Papillion-LaVista)98Valentine, VincentDT6-3320Fr.Edwardsville, Ill.91Vestal, DonovanDE6-5260So.Arlington, Texas (Bowie)26Wade, YusefCB5-10185So.Lincoln, Neb. (North Star)1Westerkamp, JordanWR6-1230Sr.Madisonville, Texas58Whitaker, CoreyOL6-4280Fr.Murieta, Calif. (Vista Murrieta)24Williams, AustinLB6-0200So.Omaha, Neb. (Burke)92Williams, KevinDT6-2265RFr.Holland, Ohio (Springfield)82Wullenwaber, TylerWR6-1195So.Utica, Neb. (Centennial)30Wynne Jr., RichardWR5-9180RFr.Omaha, Neb. (Creighton Prep)<	59			LB	6-1	220	Jr.	
38***Stoddard, GrahamFB6-2230Sr.Lincoln, Neb. (Southwest)86Sutton, DavidTE6-3240RFr.Lincoln, Neb. (Southeast)79**Thompson, BrandonOL6-6300Sr.The Woodlands, Texas55Thurston, PaulOL6-5275Fr.Arvada, Colo. (Arvada West)10*Turner, JamalWR6-1185So.Arlington, Texas (Sam Houston)61Uher, JeffDT6-1280So.Omaha, Neb. (Creighton Prep)66Utter, DylanOL6-3320Fr.Papillion, Neb. (Papillion-LaVista)98Valentine, VincentDT6-3320Fr.Edwardsville, Ill.91Vestal, DonovanDE6-5260So.Arlington, Texas (Bowie)26Wade, YusefCB5-10185So.Lincoln, Neb. (North Star)1Westerkamp, JordanWR6-0200Fr.Lombard, Ill. (Montini Catholic)45**Whaley, AlonzoLB6-1230Sr.Madisonville, Texas58Whitaker, CoreyOL6-4280Fr.Murrieta, Calif. (Vista Murrieta)24Williams, AustinLB6-0200So.Omaha, Neb. (Burke)92Williams, KevinDT6-2265RFr.Holland, Ohio (Springfield)82Wullenwaber, TylerWR6-1195So.Utica, Neb. (Creigh	55	***	Steinkuhler, Baker	DT	6-6	290	Sr.	Lincoln, Neb. (Southwest)
36Subdula, Ordinan106.2200Fir.Encon, Neb. (Southest)86Sutton, DavidTE6-3240RFr.Lincoln, Neb. (Southeast)79**Thompson, BrandonOL6-6300Sr.The Woodlands, Texas55Thurston, PaulOL6-5275Fr.Arvada, Colo. (Arvada West)10*Turner, JamalWR6-1185So.Arlington, Texas (Sam Houston)61Uher, JeffDT6-1280So.Omaha, Neb. (Creighton Prep)66Utter, DylanOL6-1300Fr.Papillion, Neb. (Papillion-LaVista)98Valentine, VincentDT6-3320Fr.Edwardsville, Ill.91Vestal, DonovanDE6-5260So.Arlington, Texas (Bowie)26Wade, YusefCB5-10185So.Lincoln, Neb. (North Star)1Westerkamp, JordanWR6-0200Fr.Lombard, Ill. (Montini Catholic)45**Whaley, AlonzoLB6-1230Sr.Madisonville, Texas58Whitaker, CoreyOL6-4280Fr.Murrieta, Calif. (Vista Murrieta)24Williams, AustinLB6-0200So.Omaha, Neb. (Burke)92Williams, KevinDT6-2265RFr.Holland, Ohio (Springfield)82Wullenwaber, TylerWR6-1195So.Utica, Neb. (Creighton Prep)	57		Sterup, Zach	OL	6-8	300	RFr.	Hastings, Neb. (Hastings St. Cecilia)
79**Thompson, BrandonOL6-6300Sr.The Woodlands, Texas55Thurston, PaulOL6-5275Fr.Arvada, Colo. (Arvada West)10*Turner, JamalWR6-1185So.Arlington, Texas (Sam Houston)61Uher, JeffDT6-1280So.Omaha, Neb. (Creighton Prep)66Utter, DylanOL6-1300Fr.Papillion, Neb. (Papillion-LaVista)98Valentine, VincentDT6-3320Fr.Edwardsville, Ill.91Vestal, DonovanDE6-5260So.Arlington, Texas (Bowie)26Wade, YusefCB5-10185So.Lincoln, Neb. (North Star)1Westerkamp, JordanWR6-0200Fr.Lombard, Ill. (Montini Catholic)45**Whaley, AlonzoLB6-1230Sr.Madisonville, Texas58Whitaker, CoreyOL6-4280Fr.Murrieta, Calif. (Vista Murrieta)24Williams, AustinLB6-0200So.Omaha, Neb. (Burke)92Williams, KevinDT6-2265RFr.Holland, Ohio (Springfield)82Wullenwaber, TylerWR6-1195So.Utica, Neb. (Creighton Prep)	38	***	Stoddard, Graham	FB	6-2	230	Sr.	Lincoln, Neb. (Southwest)
55Thurston, BuiltonOL6-0200FitArvada, Colo. (Arvada West)55Thurston, PaulOL6-5275Fr.Arvada, Colo. (Arvada West)10*Turner, JamalWR6-1185So.Arlington, Texas (Sam Houston)61Uher, JeffDT6-1280So.Omaha, Neb. (Creighton Prep)66Utter, DylanOL6-1300Fr.Papillion, Neb. (Papillion-LaVista)98Valentine, VincentDT6-3320Fr.Edwardsville, Ill.91Vestal, DonovanDE6-5260So.Arlington, Texas (Bowie)26Wade, YusefCB5-10185So.Lincoln, Neb. (North Star)1Westerkamp, JordanWR6-0200Fr.Lombard, Ill. (Montini Catholic)45**Whaley, AlonzoLB6-1230Sr.Madisonville, Texas58Whitaker, CoreyOL6-4280Fr.Murrieta, Calif. (Vista Murrieta)24Williams, AustinLB6-0200So.Omaha, Neb. (Burke)92Williams, KevinDT6-2265RFr.Holland, Ohio (Springfield)82Wullenwaber, TylerWR6-1195So.Utica, Neb. (Creighton Prep)	86			TE	6-3	240	RFr.	
10*Turner, JamalWR6-1185So.Arlington, Texas (Sam Houston)61Uher, JeffDT6-1280So.Omaha, Neb. (Creighton Prep)66Utter, DylanOL6-1300Fr.Papillion, Neb. (Papillion-LaVista)98Valentine, VincentDT6-3320Fr.Edwardsville, Ill.91Vestal, DonovanDE6-5260So.Arlington, Texas (Bowie)26Wade, YusefCB5-10185So.Lincoln, Neb. (North Star)1Westerkamp, JordanWR6-0200Fr.Lombard, Ill. (Montini Catholic)45**Whaley, AlonzoLB6-1230Sr.Madisonville, Texas58Whitaker, CoreyOL6-4280Fr.Murrieta, Calif. (Vista Murrieta)24Williams, AustinLB6-0200So.Omaha, Neb. (Burke)92Williams, KevinDT6-2265RFr.Holland, Ohio (Springfield)82Wullenwaber, TylerWR6-1195So.Utica, Neb. (Centennial)30Wyne Jr., RichardWR5-9180RFr.Omaha, Neb. (Creighton Prep)		**			6-6		Sr.	
61Uher, JeffDT6-1280So.Omaha, Neb. (Creighton Prep)66Utter, DylanOL6-1300Fr.Papillion, Neb. (Papillion-LaVista)98Valentine, VincentDT6-3320Fr.Edwardsville, Ill.91Vestal, DonovanDE6-5260So.Arlington, Texas (Bowie)26Wade, YusefCB5-10185So.Lincoln, Neb. (North Star)1Westerkamp, JordanWR6-0200Fr.Lombard, Ill. (Montini Catholic)45**Whaley, AlonzoLB6-1230Sr.Madisonville, Texas58Whitaker, CoreyOL6-4280Fr.Murrieta, Calif. (Vista Murrieta)24Williams, AustinLB6-0200So.Omaha, Neb. (Burke)92Williams, KevinDT6-2265RFr.Holland, Ohio (Springfield)82Wullenwaber, TylerWR6-1195So.Utica, Neb. (Creighton Prep)30Wynne Jr., RichardWR5-9180RFr.Omaha, Neb. (Creighton Prep)							Fr.	
66Utter, DylanOL6-1300Fr.Papillion, Neb. (Papillion-LaVista)98Valentine, VincentDT6-3320Fr.Edwardsville, Ill.91Vestal, DonovanDE6-5260So.Arlington, Texas (Bowie)26Wade, YusefCB5-10185So.Lincoln, Neb. (North Star)1Westerkamp, JordanWR6-0200Fr.Lombard, Ill. (Montini Catholic)45**Whaley, AlonzoLB6-1230Sr.Madisonville, Texas58Whitaker, CoreyOL6-4280Fr.Murrieta, Calif. (Vista Murrieta)24Williams, AustinLB6-0200So.Omaha, Neb. (Burke)92Williams, KevinDT6-2265RFr.Holland, Ohio (Springfield)82Wullenwaber, TylerWR6-1195So.Utica, Neb. (Certennial)30Wynne Jr., RichardWR5-9180RFr.Omaha, Neb. (Creighton Prep)		*						
98Valentine, VincentDT6-3320Fr.Edwardsville, Ill.91Vestal, DonovanDE6-5260So.Arlington, Texas (Bowie)26Wade, YusefCB5-10185So.Lincoln, Neb. (North Star)1Westerkamp, JordanWR6-0200Fr.Lombard, Ill. (Montini Catholic)45**Whaley, AlonzoLB6-1230Sr.Madisonville, Texas58Whitaker, CoreyOL6-4280Fr.Murrieta, Calif. (Vista Murrieta)24Williams, AustinLB6-0200So.Omaha, Neb. (Burke)92Williams, KevinDT6-2265RFr.Holland, Ohio (Springfield)82Wullenwaber, TylerWR6-1195So.Utica, Neb. (Centennial)30Wynne Jr., RichardWR5-9180RFr.Omaha, Neb. (Creighton Prep)								
91Vestal, DonovanDE6-5260So.Arlington, Texas (Bowie)26Wade, YusefCB5-10185So.Lincoln, Neb. (North Star)1Westerkamp, JordanWR6-0200Fr.Lombard, Ill. (Montini Catholic)45**Whaley, AlonzoLB6-1230Sr.Madisonville, Texas58Whitaker, CoreyOL6-4280Fr.Murrieta, Calif. (Vista Murrieta)24Williams, AustinLB6-0200So.Omaha, Neb. (Burke)92Williams, KevinDT6-2265RFr.Holland, Ohio (Springfield)82Wullenwaber, TylerWR6-1195So.Utica, Neb. (Centennial)30Wynne Jr., RichardWR5-9180RFr.Omaha, Neb. (Creighton Prep)								
26Wade, YusefCB5-10185So.Lincoln, Neb. (North Star)1Westerkamp, JordanWR6-0200Fr.Lombard, Ill. (Montini Catholic)45**Whaley, AlonzoLB6-1230Sr.Madisonville, Texas58Whitaker, CoreyOL6-4280Fr.Murrieta, Calif. (Vista Murrieta)24Williams, AustinLB6-0200So.Omaha, Neb. (Burke)92Williams, KevinDT6-2265RFr.Holland, Ohio (Springfield)82Wullenwaber, TylerWR6-1195So.Utica, Neb. (Centennial)30Wynne Jr., RichardWR5-9180RFr.Omaha, Neb. (Creighton Prep)								
1Westerkamp, JordanWR6-0200Fr.Lombard, Ill. (Montini Catholic)45**Whaley, AlonzoLB6-1230Sr.Madisonville, Texas58Whitaker, CoreyOL6-4280Fr.Murrieta, Calif. (Vista Murrieta)24Williams, AustinLB6-0200So.Omaha, Neb. (Burke)92Williams, KevinDT6-2265RFr.Holland, Ohio (Springfield)82Wullenwaber, TylerWR6-1195So.Utica, Neb. (Centennial)30Wynne Jr., RichardWR5-9180RFr.Omaha, Neb. (Creighton Prep)								o , ()
45**Whaley, AlonzoLB6-1230Sr.Madisonville, Texas58Whitaker, CoreyOL6-4280Fr.Murrieta, Calif. (Vista Murrieta)24Williams, AustinLB6-0200So.Omaha, Neb. (Burke)92Williams, KevinDT6-2265RFr.Holland, Ohio (Springfield)82Wullenwaber, TylerWR6-1195So.Utica, Neb. (Centennial)30Wynne Jr., RichardWR5-9180RFr.Omaha, Neb. (Creighton Prep)								
58Whitaker, CoreyOL6-4280Fr.Murrieta, Calif. (Vista Murrieta)24Williams, AustinLB6-0200So.Omaha, Neb. (Burke)92Williams, KevinDT6-2265RFr.Holland, Ohio (Springfield)82Wullenwaber, TylerWR6-1195So.Utica, Neb. (Centennial)30Wynne Jr., RichardWR5-9180RFr.Omaha, Neb. (Creighton Prep)		**						
24Williams, AustinLB6-0200So.Omaha, Neb. (Burke)92Williams, KevinDT6-2265RFr.Holland, Ohio (Springfield)82Wullenwaber, TylerWR6-1195So.Utica, Neb. (Centennial)30Wynne Jr., RichardWR5-9180RFr.Omaha, Neb. (Creighton Prep)								
92Williams, KevinDT6-2265RFr.Holland, Ohio (Springfield)82Wullenwaber, TylerWR6-1195So.Utica, Neb. (Centennial)30Wynne Jr., RichardWR5-9180RFr.Omaha, Neb. (Creighton Prep)								
82 Wullenwaber, Tyler WR 6-1 195 So. Utica, Neb. (Centennial) 30 Wynne Jr., Richard WR 5-9 180 RFr. Omaha, Neb. (Creighton Prep)								
30 Wynne Jr., Richard WR 5-9 180 RFr. Omaha, Neb. (Creighton Prep)								
		*						
			,					

			-
45	**	Alonzo Whaley LB	1
46		Sam BurtchWR	
46	***	Eric MartinDE	
47		Walker Ashburn DE	
48		Tobi Okuyemi DT	
49		Matt Manninger LB	
50		Garret JohnsOL	
51		Brandon ChapekOL	
51	***	Will ComptonLB	
53		Adam KuceraOL	
53	**	Thaddeus RandleDT	
54		Mitch McCann LB	
54		Robby PainterOL	
55	***	Baker SteinkuhlerDT	
55		Paul ThurstonOL	
55			
		Mark PeliniOL	
56		Brad Simpson LB	
57		Todd Peat JrDT	
57		Zach SterupOL	
58		Corey WhitakerOL	
59		Will Sailors OL	
59		Colby Starkebaum LB	
61	*	Spencer LongOL	
61		Jeff Uher DT	
62	**	Cole PensickOL	
63	**	Andrew Rodriguez OL	
65		Ryne ReevesOL	
66		Dylan Utter OL	
67		Scott Criss OL	
68	*	Jake CottonOL	
69		Brodrick NickensOL	
70		Kenny AndersonDT	
70		Nick AshOL	
70	**	Jeremiah SirlesOL	
72	*		
74		Justin JacksonOL	
		Mike MoudyOL	
75	**	Chris LongOL	
76		Brent QvaleOL	
77	*	Seung Hoon ChoiOL	
78		Givens PriceOL	
79	**	Brandon ThompsonOL	
80	*	Kenny BellWR	
81	***	Ben Cotton TE	
82		Tyler WullenwaberWR	
83		Jared Blum TE	
84		Sam Cotton TE	
85	*	KC HylandWR	
86		David Sutton TE	
87		Taylor DixonWR	
88		Ross DzurisDE	
88	*	Tyler EvansWR	
89		Conor McDermott TE	
90		Greg McMullenDE	
91		Colin ClarePK	
91		Donovan VestalDE	
91	***	P.J. MangieriLS	
		5	
92		Kevin WilliamsDT	
94		Avery MossDE	
95		Jack Gangwish LB	
95		Spencer Lindsay PK	
96	. د. ب	Aaron CurryDT	
96	**	Brett MaherP/PK	
97		Joseph RotherhamLS	
98		Eddie Ridder TE	
98		Vincent ValentineDT	
99	*	Jay Guy DT	
*de	notes l	etters earned	



HARVEY JACKSON Cafaty

	Salety
1	Sophomore 6-2 210
-	Fresno, Texas

1

В

SFASON HIGHS

Tackles - 4 vs. Arkansas State; Sacks - None; Tackles for Loss -None; QB Hurries - None; PBUs - None; Interceptions - None

CAREER STATISTICS							
Year	G/GS	TT	Sacks	TFL	PBU		
2010	Redshi	rt					
2011	12/0	8	0.0-0	0-0	0		
2012	3/0	8	0.0-0	0-0	0		
Totals	15/0	16	0.0-0	0-0	0		

2012 GAME BY GAME

Southern Miss: Posted three total tackles, including two solo stops against the Golden Eagles. UCLA: Totaled one solo tackle against the Bruins. Arkansas State: Tied a career-high with four tackles against the Red Wolves, including three solo stops.



TAYLOR MARTINEZ Quarterback

Junior | 6-1 | 200 Corona, Calif.

SEASON HIGHS

Passing Attempts - 34 vs. Southern Miss; Completions -26 vs. Southern Miss; Passing Yards - 354 vs. Southern Miss; Long Pass - 42 vs. Arkansas State; Passing TDs - 5 vs. Southern Miss

Rushes - 13 at UCLA; Rushing Yards - 112 at UCLA; Rushing TDs - 1 at UCLA, vs. Arkansas State; Long Run - 92 at UCLA

CAREER PASSING STATISTICS

Year	G/GS	CompAttInt.	Yards	TD
2009	Redshir	t		
2010	13/12	116-196-7	1,631	10
2011	13/13	162-288-8	2,089	13
2012	3/3	56-79-1	713	_7
Totals	29/28	334-563-16	4,433	30

CAREER RUSHING STATISTICS

Year	G/GS	Att.	Yards	TD
2009	Redshir	t		
2010	13/12	162	965	12
2011	13/13	188	874	9
2012	3/3	30	176	2
Totals	29/28	380	2.015	23

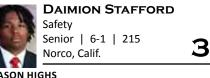
2012 HONORS

Big Ten Co-Offensive Player of the Week (vs. USM) Manning Award Watch List (1 of 25) Davey O'Brien Award Watch List (1 of 34)

2012 GAME BY GAME

Southern Miss: Martinez completed 26-of-34 passes, including five touchdown passes... 354 passing yards were a career high, bettering his 323 passing yards at Oklahoma State in 2010... 26 completions were the second most in his career (28 vs. Northwestern, 2011)... 34 attempts were the third most of his career... topped 300 passing yards in his career for the fourth time (OSU, 2010; Fresno State, Northwestern, 2011)... 354 passing yards pushed his career total to 4,074 yards, making him the sixth Husker with 4,000 career passing yards... five touchdown passes tied the most in his career, matching his five touchdowns at Oklahoma State in 2010, and tying the second-highest single-game touchdown total in school history behind Joe Ganz's seven touchdown passes against Kansas State in 2007... accounted for 364 yards of total offense, the fourth-best single-game total offensive day of Martinez's career and his fifth career game with more than 300 yards of total offense... 364 yards pushed his career total to 5,923 yards, moving him past Zac Taylor (5,777 yards, 2005-06) into second place on the career total offense list (Eric Crouch, NU record, 7,915 yards, 1998-2001)... completed

passes to 10 different receivers before halftime, and 10 for the game. UCLA: Gave Nebraska a 14-7 lead in the second quarter with a career-long 92-yard TD run... longest run by an NU player since Eric Crouch's school-record 95-vard TD run at Missouri in 2001 ... went over the century mark on the ground for the ninth time in his career with 112 yards on 13 carries... added another 179 yards through the air to total 291 yards on the day... became the second player in NU history to eclipse 6,000-vard mark in career total offense with 6,214 yards. Arkansas State: Was 13-of-14 (92.9 percent) through the air to set a Nebraska record for completion percentage in a game with a minumum of 10 attempts... Turner Gill previously set the record in 1982 when he went 11-of-12 (91.7 percent) against Kansas State in 1982... posted a NCAA efficiency rating of 248.0, the fifth-best single-game efficiency rating in Nebraska history and best by a Husker QB since Joe Dailey against Baylor in 2004 (291.1) ... was a perfect 8-for-8 in the first half for 150 yards and two touchdowns, including a season-long 42-yard TD pass to Kenny Bell... 54 yards rushing pushed his career rushing total to 2,015 yards to became the 27th player in Nebraska history and fourth quarterback to reach 2,000 career rushing yards... joined quarterbacks Eric Crouch, Jammal Lord and Steve Taylor in the 2,000-yard club... joined Eric Crouch as just the second player in school history and 25th player in FBS history to record 2,000 career rushing yards and 4,000 career passing yards... became the 13th player to reach the milestone before the start of their senior season



SEASON HIGHS

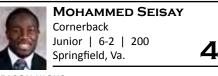
Tackles - 8 vs. Southern Miss; Sacks - None; Tackles for Loss - None; QB Hurries - None; PBUs - 2 at UCLA; Interceptions - None

CAREER STATISTICS

2
3
<u>3</u> 1

2012 GAME BY GAME

Southern Miss: Totaled eight tackles on the day to tie Baker Steinkuhler for the second most tackles behind Will Compton's team-high 12 stops... produced a team-high five solo stops. UCLA: Tied P.J. Smith and Cameron Meredith for second on the team with eight total tackles... produced a career-high seven solo stops, bettering his previous high of six against Washington and Wisconsin in 2011... recovered a fumble that was forced by Jason Ankrah... accounted for two of the Huskers' eight pass breakups. Arkansas State: Went over 100 career tackles against the Red Wolves with seven total stops to grow his career total to 103... seven tackles ranked second on the team along with three other Huskers... added one pass breakup to help hold ASU to 138 yards through the air.



SEASON HIGHS

Tackles - None; Sacks - None; Tackles for Loss - None; QB Hurries - None; PBUs - None; Interceptions - None

CAREER STATISTICS						
Year	G/GS	TT	Sacks	TFL	PBU	
2012	1/0	1	0.0-0	0-0	0	
Totals	1/0	1	0.0-0	0-0	0	

2012 GAME BY GAME

Southern Miss: Did not play. UCLA: Did not play. Arkansas State: After missing the first two games of the season with

injury, Seisay made his Nebraska debut against the Red Wolves... totaled one tackle on the afternoon, while helping hold ASU to 138 yards through the air.



BRAYLON HEARD

I-Back Sophomore | 5-11 | 185 Youngstown, Ohio

SFASON HIGHS

Rushes - 10 vs. Arkansas State; Rushing Yards - 54 vs. Arkansas State; Long Rush - 20 vs. Southern Miss; Rushing TDs - 1 vs. Southern Miss

CARFER STATISTICS

er meen of randomeo					
Year	G/GS	Att.	Yards	TD	
2011	7/0	25	114	1	
2012	3/0	16	99	1	
Totals	10/0	41	123	2	

2012 GAME BY GAME

Southern Miss: Carried the ball three times for 34 yards, including a 20-yard run... picked up his second career TD in the third quarter on a 10-yard carry. UCLA: Carried the ball three times for 21 yards, with a long carry of nine yards. Arkansas State: Ran for a career-high 54 yards on a career-high 10 carries, as the Huskers rolled up a season-high 347 yards on the ground... previous highs in yards were 42 (at Minnesota, 2011) and carries were nine (at Wyoming, 2011)... added one catch on the afternoon for one yard.



SEASON HIGHS

Tackles - 7 vs. Arkansas State; Sacks - 1 vs. Southern Miss; Tackles for Loss - 1 vs. Southern Miss; QB Hurries - None; PBUs - None; Interceptions - None

CAREER STATISTICS

0,	01/11/01/00				
Year	G/GS	TT	Sacks	TFL	PBU
2010	Redshirt -	-			
2011	8/1	5	0.0-0	0-0	1
2012	3/3	8	1.0-1	1-1	0
Totals	11/4	13	1.0-1	1-1	1

2012 GAME BY GAME

Southern Miss: Started the season opener and collected his first career sack... part of a defensive backfield that held the Golden Eagles to just 75 yards through the air on 7-of-19 passing. UCLA: Started against the Bruins, but did not record any stats... was called upon to cover UCLA's 6-8 tight end Joseph Fauria. Arkansas State: Tied three other Huskers for second on the team in tackles with seven after producing just one total tackle through the first two games of the season... forced a fumble by David Oku in the first quarter, but it was recovered by Oku... helped hold ASU to 138 yards passing on the day.



COREY COOPER

Safety Sophomore | 6-1 | 210 Maywood, Ill.



SEASON HIGHS

Tackles - 4 at UCLA, vs. Arkansas State; Sacks - None; Tackles for Loss - 1 vs. Southern Miss; QB Hurries - None; PBUs - None; Interceptions - None

CADEED STATISTICS

CAREER STATISTICS						
Year	G/GS	TT	Sacks	TFL	PBU	
2010	Redshirt					
2011	11/1	9	0.0-0	0-0	0	
2012	3/0	8	0.0-0	1-7	0	
Totals	14/1	17	0.0-0	1-7	0	

2012 GAME BY GAME

Southern Miss: Made the most of his one tackle, as it was a seven-yard TFL... first TFL of his career. UCLA: Registered a career-high four total tackles on the day, including one solo stop. Arkansas State: Produced four tackles for the second straight game to tie his career high.



TAARIQ ALLEN

Wide Receiver R-Freshman | 6-3 | 200 Weston, Mass.

SEASON HIGHS

Catches - 1 vs. Arkansas State; Receiving Yards - 3 vs. Arkansas State: Receiving TDs - None

CAREER RECEIVING STATISTICS

Year	G/GS	No.	Yards	TD
2011	Redshi	rt		
2012	3/0	1	3	0
Totals	3/0	1	3	0

2012 GAME BY GAME

Southern Miss: Played against the Golden Eagles, but didn't register a catch. UCLA: Played against UCLA, but did not catch a pass. Arkansas State: Picked up his first career catch against the Red Wolves on a three-yard completion from Taylor Martinez



JOSEPH CARTER Defensive End

Senior	6-5	I	265
Jackson	, S.C.		

SFASON HIGHS

Tackles - 3 at UCLA; Sacks - None; Tackles for Loss - 1 vs. Southern Miss, at UCLA; QB Hurries - 1 vs. Southern Miss; PBUs - None: Interceptions - None

CAREER STATISTICS

Year	G/GS	TT	Sacks	TFL
2011	10/0	9	0.0-0	0-0
2012	3/0	6	0.0-0	2-1
Totals	13/0	15	0.0-0	2-1

2012 GAME BY GAME

Southern Miss: Produced two tackles against the Golden Eagles, one shy of his career high of three at Wyoming in 2011... registered both his first career TFL and quarterback hurry against USM. UCLA: Tied his career high in tackles with three, all solo stops... produced a TFL for the second straight game. Arkansas State: Registered one tackle on the day, helping the Blackshirts hold ASU under 300 yards of total offense at 286.



AMEER ABDULLAH

I-Back/Returns Sophomore | 5-9 | 185 Homewood, Ala.

8

SEASON HIGHS

Rushes - 30 vs. Arkansas State; Rushing Yards - 167 vs. Arkansas State; Long Run - 45 vs. Arkansas State; Rushing TDs - 2 at UCLA, vs. Arkansas State

Catches - 4 vs. Southern Miss; Receiving Yards - 39 vs. Southern Miss, vs. Arkansas State; Receiving TDs - 1 vs. Southern Miss: Long – 26 vs. Arkansas State

Punt Returns - 3 vs. Southern Miss, vs. Arkansas State; Punt Return Yards - 41 vs. Southern Miss; Long Punt Return - 21 vs. Southern Miss, vs. Arkansas State

Kickoff Return Yards - None; Longest Kickoff Return - None

CAREER RUSHING STATISTICS

Year	G/GS	Att.	Yards	TD
2011	13/0	42	150	3
2012	3/2	61	367	4
Totals	16/2	103	517	7

CAREER RECEIVING STATISTICS

Year	G/GS	No.	Yards	TD
2011	13/0	1	11	0
2012	3/2	6	78	1
Totals	16/2	7	89	1

CAREER RETURN STATISTICS

Year	G/GS	KR	Yards	TD	PR	Yards	TD
2011	13/0	26	763	1	15	107	0
2012	3/2	0	0	0	6	67	0
Totals	16/2	26	763	1	21	174	0

SCHOOL RECORD

Most Single-Game Kickoff Return Yards - 211 vs. Fresno State

2012 HONORS

Johnny "The Jet" Rodgers Award Watch List (1 of 34) Paul Hornung Award Watch List (1 of 49)

2012 GAME BY GAME

Southern Miss: Took over as NU's primary I-back following an early injury to senior Rex Burkhead ... rushed a team-high 15 times for 81 yards, both then-career highs... previous highs were 12 carries (Iowa) and 36 yards (at Wyoming) ... caught a career-high four passes, including his first career receiving touchdown, after hauling in just one ball in 2011... added three punt returns for 41 yards, including a 21-yard return. UCLA: Earned the first start of his career in place of the injured Rex Burkhead... responded with then-career highs in yards (119) yards, carries (16) and touchdowns (2)... got the ball out of Nebraska territory early in the fourth quarter with a 36-yard carry... led a rushing attack that totaled 260 yards on the ground. Arkansas State: Started his second straight game and delivered 167 yards and two touchdowns on 30 carries, all career highs... totaled 100 yards on the ground for the second straight game after going for 119 yards at UCLA the previous week... busted a career-long 45-yard run to open a Husker drive in the third quarter.

Ģ	Line Juni	IRE AN backer or 5-11 adelphia,	•	8
SEASON HIGHS Tackles – 3 vs. Arkansas State; Sacks – None; Tackles for Loss – None; QB Hurries – None; PBUs – None; Interceptions – None				
CAREER S Year	STATIST G/GS	ICS TT	Sacks	TFL

2012 0.0-0 0-0 3/1Totals 3/1 4 0.0-0 0-0

2012 GAME BY GAME

Southern Miss: Played in the season opener, but did not

record a tackle. UCLA: Recorded his first tackle as a Husker against the Bruins. Arkansas State: Started his first game as a Husker against the Red Wolves... produced a career-high three tackles, while helping hold ASU to 148 yards on the ground.



SEASON HIGHS

Tackles – 4 vs. Southern Miss. at UCLA: Sacks – 1 vs. Arkansas State; Tackles for Loss - 1 vs. Southern Miss, at UCLA, vs. Arkansas State; QB Hurries - None; PBUs - None; Interceptions – None

CAREE	CAREER STATISTICS			
Year	G/GS	TT	Sacks	TFL
2009	Redshir	t		
2010	10/0	2	0.0-0	0-0
2011	12/9	17	1.0-2	3-4
2012	3/2	11	1.0-3	3-7
Totals	25/11	30	2.0-5	6-11

2012 GAME BY GAME

Southern Miss: Started at defensive end for the Huskers and tallied four tackles, including two solo stops... added a TFL for a one-yard loss and a pass break-up in the 49-20 win over USM. UCLA: Came up with four tackles for the second straight game... forced a fumble that was recovered by Daimion Stafford... registered a TFL for a three-yard loss. Arkansas State: Produced his first sack of the season and second of his career... delivered at least one TFL for the third straight game... had three total tackles on the afternoon.



SEASON HIGHS

Catches – 3 at UCLA; Receiving Yards – 46 vs. Southern Miss; Receiving TDs - None; Long - 36 vs. Southern Miss

CAREER RECEIVING STATISTICS

Year	G/GS	No.	Yards	TD
2011	12/0	15	243	0
2012	3/1	5	65	0
Totals	15/1	20	308	0

2012 GAME BY GAME

Southern Miss: Hauled in two passes for 46 yards, including a 36-vard catch with less than two minutes left in the second quarter that was followed by a 29-yard TD pass to Steven Osborne... ranked third on the team in receiving yards on the day, as NU totaled 354 yards through the air...Turner also recorded one carry but lost three yards. UCLA: Started his first career game, as NU came out in a three-WR set... caught three passes for 19 yards, including one catch for 15 yards... carried the ball twice out of option formations for six yards. Arkansas State: Played against the Red Wolves, but did not record a catch.





ANDREW GREEN

Junior 6-0 195 San Antonio, Texas	Comern	ack		
San Antonio, Texas	Junior	6-0	195	
	San Anto	onio, T	exas	

11

12

13

SEASON HIGHS

Tackles - 7 at UCLA; Sacks - None; Sacks - 1 at UCLA; Tackles for Loss - 1 at UCLA; QB Hurries - None; PBUs - None; Interceptions - None

CAREER STATISTICS

C, III E E II	0.00000000				
Year	G/GS	TT	Sacks	TFL	PBU
2009	Redshirt -	-			
2010	1/0	1	0.0-0	0-0	0
2011	13/10	48	0.0-0	2-3	8
2012	3/3	13	1.0-9	1-9	0
Totals	17/13	62	1.0-9	3-12	8

2012 GAME BY GAME

Southern Miss: Started his seventh straight game after starting the final six games of the 2011 season ... produced four tackles and helped limit the Golden Eagles to just 75 yards passing. UCLA: Ranked fifth on the team with seven total tackles, including five solo stops... notched his first career sack with a nine-yard loss on starting QB Brett Hundley in the fourth quarter. Arkansas State: Helped the Huskers hold the Red Wolves to 138 yards passing on the day... added two tackles and one quarterback hurry.



RON KELLOGG III Quarterback Junior | 6-1 | 210

Omaha, Neb.

SEASON HIGHS

Passing Attempts - None; Completions - None; Passing Yards – None; Long Pass – None; Passing TDs – None

CAREER PASSING STATISTICS

Year	G/GS	CompAttInt.	Yards	TD
2009	Redshir	t		
2010	0/0	0-0-0	0	0
2011	0/0	0-0-0	0	0
2012	2/0	0-0-0	0	0
Totals	2/0	0-0-0	0	0

2012 GAME BY GAME

Southern Miss: Made his Husker debut, replacing Taylor Martinez for NU's final drive with 4:16 left in the game ... marched NU 53 yards on nine plays to run out the clock. UCLA: Did not play against the Bruins. Arkansas State: Came in for the Huskers' final offensive possession with 4:44 remaining in the fourth quarter... drove NU from their own 17-vard line to the ASU 7-yard line, before a Husker fumble ended the drive.

-	Р.Ј. Ѕмітн
125	Safety
	Senior 6-2
	River Ridge, La.

P.J. SMITH Safety Senior | 6-2 | 210

SEASON HIGHS

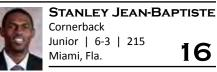
Tackles – 9 vs. Arkansas State; Sacks – 1 vs. Arkansas State; Tackles for Loss – 2 vs. Arkansas State; QB Hurries – None; PBUs -1 at UCLA; Interceptions -1 vs. Arkansas State

Year	G/GS	TT	Sacks	TFL	PBU	INT
2008	Redsł	Redshirt				
2009	14/0	15	0.0-0	0-0	1	0
2010	14/3	38	0.0-0	0-0	1	3
2011	11/1	33	0.0-0	0-0	0	1
2012	3/3	22	1.5-4	3-5	1	1
Totals	42/7	108	1.5-4	2-5	3	5

2012 GAME BY GAME

Southern Miss: Played in his 40th career game and made his fifth career start in NU's season opener... teamed with Baker

Steinkuhler to pick up his first career sack when the two Blackshirts took down Anthony Alford for a four-yard loss in the fourth quarter. UCLA: Tied Daimion Stafford and Cameron Meredith for second on the team in tackles with eight... all eight tackles were solo stops to set a new career high... topped his previous best of five at Oklahoma State in 2010... also registered his first pass breakup since playing the Cowboys in 2010. Arkansas State: Led the Blackshirts on the day with nine tackles, including four solo stops... Recorded NU's first interception of the year with a pick in the first quarter for his fifth career interception ... recorded one of NU's three sacks on the day for a two-yard loss... totaled two TFL's for three yards.



SEASON HIGHS

Tackles – 4 at UCLA; Sacks – None; Tackles for Loss – None; QB Hurries – None; PBUs – 1 at UCLA; Interceptions – None

CAREER STATISTICS

Year	G/GS	TT	Sacks	TFL	PBU	INT
2010	Redsl	nirt				
2011	9/1	9	0.0-0	0-0	1	1
2012	3/0	7	0.0-0	0-0	1	0
Totals	12/1	16	0.0-0	0-0	2	1

2012 GAME BY GAME

Southern Miss: Saw time against the Golden Eagles, but didn't register any stats... helped hold USM to 75 yards passing on the day. UCLA: Produced four tackles, all solo, against the Bruins and broke up one pass. Arkansas State: Had three total tackles, including one solo stop... helped hold the Red Wolves to 138 yards passing.

E	CIANTE EVENS Cornerback Junior 5-11 185 Arlington, Texas	17
SEASON HI		

Tackles - 7 vs. Arkansas State; Sacks - None; Tackles for Loss - None; QB Hurries - None; PBUs - 2 at UCLA; Interceptions - None

CAREER STATISTICS

CAREER STATISTICS					
Year	G/GS	TT	Sacks	TFL	PBU
2010	8/1	9	0.0-0	0-0	2
2011	13/7	33	0.0-0	1-3	3
2012	3/3	13	0.0-0	0-0	4
Totals	24/11	55	0.0-0	1-3	9

2012 GAME BY GAME

Southern Miss: Started as NU's nickleback and helped hold the Golden Eagles to 75 yards passing ... notched his ninth career pass break-up and produced one solo tackle. UCLA: Tied his career high with two pass break-ups (Missouri, 2009) and notched five tackles, all solo. Arkansas State: Recorded a career-high seven tackles to tie three other Huskers for second on the team... bettered his previous high of six tackles against both Fresno State and Washington in 2011... broke up his fourth pass of the season... has had at least one pass break-up in every game of the 2012 season.

QUINCY ENUNWA

Wide Receiver Junior | 6-2 | 215 Moreno Valley, Calif.

18

SEASON HIGHS

Catches - 6 vs. Southern Miss; Receiving Yards - 70 vs. Southern Miss; Receiving TDs - None; Long - 27 vs. Southern Miss

CAREER RECEIVING STATISTICS

Year	G/GS	No.	Yards	TD
2010	10/0	1	10	0
2011	13/7	21	293	2
2012	3/3	13	126	0
Totals	26/10	35	429	2

2012 GAME BY GAME

Southern Miss: Had a career day to open the season for the second straight year... hauled in a career-high six balls for a career-best 70 yards, topping his previous bests of five catches for 58 yards in 2011's season opener against Chattanooga... produced 63 of his team-high 70 yards in the first half ... was one of five Huskers to catch a pass of 25 yards or more on the day with a 27-yard grab. UCLA: Caught four passes for 22 yards. Arkansas State: Tied Kenny Bell for the team lead in receptions with three... totaled 35 yards on the day, including a 15-yard grab.

MIKE MARROW

Fullback

Junior | 6-2 | 250 Holland, Ohio



SEASON HIGHS

Rushes – 4 vs. Southern Miss; Rushing Yards – 15 vs. Southern Miss; Rushing TDs - None

CAREER STATISTICS					
Year	G/GS	Att.	Yards	TD	
2012	3/1	7	23	0	
Totals	3/1	7	23	0	

2012 GAME BY GAME

Southern Miss: Picked up the Huskers' first first down of the season on the third play of the game with a three-yard run on 3rd-and-1... carried the ball four times for 15 yards... four carries were most by a Husker fullback in a game since 2003. UCLA: Carried the ball twice for two yards... helped NU rush for 260 yards. Arkansas State: Carried the ball one time for six yards in his first start as a Husker... helped pave the way for NU to rush for a season-high 347 yards.



STEVEN OSBORNE Wide Receiver Senior | 6-4 | 205 Garland, Texas

SEASON HIGHS

Catches - 2 vs. Southern Miss; Receiving Yards - 36 vs. Southern Miss; Receiving TDs - 1 vs. Southern Miss; Long – 29 vs. Southern Miss

CAREER RECEIVING STATISTICS					
Year	G/GS	No.	Yards	TD	
2008	Redshi	rt			
2009	2/0	0	0	0	
2010	0/0	0	0	0	
2011	6/0	0	0	0	
2012	3/0	2	36	1	
Totals	11/0	2	36	1	

2012 GAME BY GAME

Southern Miss: After playing in eight games in his first three seasons, Osborne notched his first career catch and first career TD in the season opener... produced his first career reception with a seven-yard grab on 3rd-and-4 to extend a

drive that eventually resulted in a 26-yard TD reception by Kenny Bell... hauled in a 29-yard TD in double coverage with just over one minute left in the first half to put NU up 28-17 at halftime. UCLA: Played against UCLA, but did not record a catch. Arkansas State: Played against ASU, but did not record a catch.



REX BURKHEAD

I-Back Senior | 5-11 | 210 Plano, Texas

SEASON HIGHS

Attempts - 3 vs. Southern Miss; Rushing Yards - 68 vs. Southern Miss; Long Rush - 57 vs. Southern Miss; Touchdowns – 1 vs. Southern Miss

Receptions - None; Receiving Yards - None; Long Reception - None

CAREER RUSHING STATISTICS

Year	G/GS	Att.	Yards	TD
2009	9/0	81	346	3
2010	14/2	172	951	7
2011	13/13	284	1,357	15
2012	1/1	3	68	1
Totals	37/16	540	2,722	26

CAREER RECEIVING STATISTICS

CANELI	CAREER RECEIVING STATISTICS					
Year	G/GS	No.	Yards	TD		
2009	9/0	13	90	1		
2010	14/2	15	148	0		
2011	13/13	21	177	2		
2012	1/1	0	0	0		
Totals	37/16	49	415	3		

SCHOOL RECORD

Single-Game Carries - 38 vs. Iowa

2012 HONORS

Big Ten Conference Player to Watch (1 of 10) Walter Camp Award Watch List (1 of 50) Doak Walker Award Watch List (1 of 52) Maxwell Award Watch List (1 of 65) Preseason Second-Team All-American (SI, Athlon) Preseason First-Team All-Big Ten (Athlon, Phil Steele)

2012 GAME BY GAME

Southern Miss: Was limited to just three carries due to an injury early in the first quarter... still ranked second on the team in rushing on the day with 68 yards and one touchdown... 57 of his 68 yards came on a career-long TD run on NU's first possession of the game, topping a 52-yard run in 2011's season opener against Chattanooga... his score came just 1:18 into the game, the quickest score in a Nebraska opener since 1998 when NU scored in 48 seconds in a 56-27 win over Louisiana Tech... moved to 11th on the NU career rushing list with 2,722 yards, passing Derek Brown (2,699). UCLA: Did not play against the Bruins due to an injury he suffered in the season opener against Southern Miss. Arkansas State: Did not play in his second straight game due to an injury he suffered in the season opener against Southern Miss.



Year

2008

2009

2010

2011

2012

Totals

22

SEASON HIGHS

- 22 vs. Arkansas State

CAREER STATISTICS

G/GS

11/1

12/4

40/16

3/1

2012 GAME BY GAME

2012 HONORS

14/10

-- Redshirt --

John Mackey Award Watch List (1 of 33)

I-Back

KYLER REED

Catches – 5 vs. Southern Miss; Receiving Yards – 57 vs. Southern Miss; Receiving TDs - 1 vs. Southern Miss; Long

No.

6

22

15

8

51

Southern Miss: Was a focal point of the offense with a career-

high five catches, including his 10th career touchdown... his

57 receiving yards ranked second on the team to Quincy

Enunwa's team-high 70 yards... TD reception came on an 18-

yard pass from Taylor Martinez to put NU up 35-17 in the third

quarter. UCLA: Hauled in two balls for 28 yards, including a 16-

yard reception. Arkansas State: Caught one ball for a season-

IMANI CROSS

Gainesville, Ga.

Tight End Senior | 6-3 | 230 Shawnee, Kan.



TD

0

8

1

1

10

Yards

54

395

257

107

813

CAMERON MEREDITH

Defensive End Senior | 6-4 | 265 Santa Ana, Calif.

SFASON HIGHS

Tackles – 8 at UCLA; Sacks – 1 at UCLA; Tackles for Loss – 1 vs. Southern Miss, at UCLA; QB Hurries - None; PBUs - None; Interceptions - None

CAREER STATISTICS					
Year	G/GS	TT	Sacks	TFL	
2008*	1/0	0	0-0	0-0	
2009	14/0	21	1.5-12	5-18	
2010	14/14	64	2.0-5	8-12	
2011	13/13	58	5.0-34	6-36	
<u>2012</u>	3/3	16	1.0-1	2-2	
Totals	45/30	159	9.5-52	21-68	

*received medical redshirt

2012 HONORS

Ted Hendricks Award Watch List (1 of 40)

2012 GAME BY GAME

Southern Miss: Meredith started his 28th straight game dating back to the 2010 season opener... was fourth on the team with seven tackles, including two solo stops... produced one TFL on the day, his 20th career TFL at Nebraska. UCLA: Tied P.J. Smith and Daimion Stafford for second on the team with eight tackles... registered his first sack of the season against the Bruins, one of three on the day for the Huskers. Arkansas State: Helped hold the Red Wolves to 286 total yards on the day... produced one tackle.



41

SEASON HIGHS Catches – 3 vs. Southern Miss: Receiving Yards – 41 vs. Southern Miss; Receiving TDs - 1 vs. Southern Miss; Long - 24 vs. Southern Miss

CAREER STATISTICS

CANLLN	CARLER STATISTICS				
Year	G/GS	No.	Yards	TD	
2009	Redshirt				
2010	3/0	1	17	0	
2011	13/2	0	0	0	
2012	3/0	3	41	1	
Totals	19/2	4	58	1	

2012 GAMF BY GAMF

Southern Miss: After playing in 13 games in 2011 and not catching a pass, Long caught a career-high three balls in the 2012 season opener, including his first career TD... racked up 41 yards on three catches, including a 24-yard grab... TD catch came in the second quarter on a nine-yard pass from Taylor Martinez to put Nebraska back in front, 21-14. UCLA: Played against the Bruins, but did not record a catch. Arkansas State: Played against the ASU, but did not record a catch.

Freshman | 6-1 | 225 32

SEASON HIGHS

long catch of 22 yards.

Rushes - 11 vs. Southern Miss; Rushing Yards - 66 vs. Arkansas State; Long Run - 44 vs. Arkansas State; Rushing TDs – 1 vs. Arkansas State

CAREER STATISTICS

Year	G/GS	Att.	Yards	TD
2012	3/0	18	128	1
Totals	3/0	18	128	1

2012 GAME BY GAME

Southern Miss: Helped fill void left by senior I-back Rex Burkhead, who left the game after just three carries due to injury... was second on the team in carries with 11 and third on the team in yards with 62 in his freshman debut. UCLA: Played against the Bruins, but did not carry the ball. Arkansas State: Rushed for a career-high 66 yards and his first career touchdown... in addition to his two-yard touchdown run in the fourth quarter, Cross unleashed a career-long 44-yard run in the final quarter to help NU rush for a season-high 347 vards.



ALONZO WHALEY Linebacker

Senior | 6-1 | 230 Madisonville, Texas

SEASON HIGHS

Tackles - 6 vs. Southern Miss; Sacks - None; Tackles for Loss - 1 vs. Southern Miss; QB Hurries - None; PBUs - None; Interceptions - None

CARFER STATISTICS

CAREER STATISTICS					
Year	G/GS	TT	Sacks	TFL	
2008	Redshi	rt			
2009	Did Not	: Play			
2010	9/1	9	0.0-0	1-1	
2011	13/1	11	0.0-0	2-4	
2012	2/2	9	0.0-0	1-0	
Totals	24/4	29	0.0-0	4-5	

2012 GAME BY GAME

Southern Miss: Whaley had a solid showing in his third career start with a career-high six tackles, one TFL for a one-yard loss and a fumble recovery, the Huskers' first turnover of the 2012 season... six tackles topped his previous best of five tackles against Western Kentucky in 2010. UCLA: Started his second straight game and produced three tackles. Arkansas State: Did not play against the Red Wolves.



ERIC MARTIN **Defensive End** Senior | 6-2 | 260 Moreno Valley, Calif.

SEASON HIGHS

Tackles - 1 at UCLA, vs. Arkansas State; Sacks - 1 vs. Arkansas State; Tackles for Loss - 1 vs. Arkansas State; QB Hurries - 3 vs. Arkansas State; PBUs - None; Interceptions - None

CAREER STATISTICS

Totals	42/5	66	3.5-28	5-32	
2012	3/1	2	1.0-7	1-7	
2011	12/2	23	2.5-21	4-25	
2010	13/2	26	0.0-0	0-0	
2009	14/0	15	0.0-0	0-0	
Year	G/GS	TT	Sacks	TFL	

2012 GAME BY GAME

Southern Miss: Played in his 40th career game as a Husker in the season opener... didn't register any tackles, but did produce one of NU's two guarterback hurries... part of a pass-rush unit that helped limit USM to 75 yards passing. UCLA: Came into the game in pass-rushing situations and produced one tackle. Arkansas State: Moved into the starting lineup against the Red Wolves and caused their offensive line fits all day... sacked QB Rvan Aplin in the fourth guarter for a seven-yard loss that resulted in a fumble that Martin also recovered... added three QB hurries on the day.



- None

Year

2008

2009 2010

2011

2012

Totals

SEASON HIGHS

CAREER STATISTICS

G/GS

9/4

3/3

2012 GAME BY GAME

his third of the year.

SEASON HIGHS

CAREER STATISTICS

G/GS

12/0

6/0

3/1

2012 GAME BY GAME

TFL for a one-yard loss.

21/1

-- Redshirt --

– None

Year

2009

2010

2011

2012

Totals

13/11

39/26

-- Redshirt --14/8

45

46

WILL COMPTON

Tackles – 12 vs. Southern Miss, at UCLA; Sacks – 1 vs. Southern

Miss, at UCLA; Tackles for Loss - 1 vs. Southern Miss, at UCLA, vs.

Arkansas State; QB Hurries - None; PBUs - None; Interceptions

Sacks

0.5-2

1.0-2

0.5-8

2.0-15

4.0-27

TT

40

15

82

31

168

Southern Miss: Led the Blackshirts against USM with a team-

high 12 tackles, three shy of tying his career high... sacked

Chris Campbell for a 12-yard loss in the second-quarter

to force USM into 4th-and-23... marked the fourth time

in his career he has racked up double-digit tackles. UCLA:

Led Nebraska in tackles with 12 for second straight game ...

produced eight solo stops on the night... came through with

a sack for the second straight week, one of NU's three sacks

against UCLA. Arkansas State: After leading NU in tackles the

first two weeks, he finished tied for second with three other

Blackshirts with seven total stops... added one TFL on the day,

THAD RANDLE

Junior | 6-1 | 295

Galena Park, Texas

TT

7

8

9

24

Southern Miss: Saw significant time as a reserve defensive

tackle... totaled two tackles on the day. UCLA: Played in his

20th game at Nebraska against UCLA... registered four tackles.

all solo stops. Arkansas State: Earned his first career start

at defensive tackle after 20 games of action at Nebraska...

totaled three tackles on the day, all solo stops... produced one

Tackles - 4 at UCLA; Sacks - None; Tackles for Loss - 1 vs.

Arkansas State; QB Hurries - None; PBUs - None; Interceptions

Sacks

0.0-0

1.0-3

0.0-0

1.0-3

Defensive Tackle

Linebacker Senior | 6-2 | 230 Bonne Terre, Mo.



TEL

1-2

1-2

7-18

3-16

12-38

53

TEL

0-0

1-3

1-1

2-4

BAKER STEINKUHLER

Defensive Tackle Senior | 6-6 | 290 Lincoln, Neb.



SEASON HIGHS

Tackles - 8 vs. Southern Miss; Sacks - 1 vs. Southern Miss; Tackles for Loss – 2 vs. Southern Miss; QB Hurries – None; PBUs None; Interceptions – None

CAREER STATISTICS				
Year	G/GS	TT	Sacks	TFL
2008	Redshir	't		
2009	13/0	17	0.0-0	1-2
2010	13/13	46	3.5-30	4-30
2011	13/13	40	2.0-11	5-19
2012	3/3	12	0.5-2	2-5
Totals	42/29	115	6.0-43	12-56

2012 HONORS

Lott IMPACT Trophy Watch List (1 of 42) Outland Trophy Watch List (1 of 71) Lombardi Award Watch List

2012 GAME BY GAME

Southern Miss: Played in his 40th career game and made his 27th career start as a Husker... tied for second on the team in tackles with eight, his most since posting nine against Northwestern in 2011... led the team with two TFL's, including a sack with P.J. Smith. UCLA: Started against the Bruins at defensive tackle, but produced just one tackle. Arkansas State: Delivered three tackles on the day, all solo stops, as NU held ASU to 286 yards of total offense.



SPENCER LONG **Offensive Line** Junior | 6-4 | 305 Elkhorn, Neb.

61

CAREER Games Played: 16 (13 in 2011; 3 in 2012)

Games Started: 16 (13 in 2011; 3 in 2012)

2012 HONORS

Outland Trophy Watch List (1 of 71) Lombardi Award Watch List Preseason First-Team All-Big Ten (Phil Steele)

2012 GAME BY GAME

Southern Miss: Started his 14th straight game and helped the Huskers accumulate 632 yards of total offense, including 278 yards on the ground. UCLA: Helped pave the way for NU to rush for 260 yards on the night. Arkansas State: Helped pave the way for NU to rush for a season-high 347 yards on the ground.



JEREMIAH SIRLES

Offensive Line Junior | 6-6 | 310 Lakewood, Colo.



CARFER

Games Played: 29 (14 in 2010; 12 in 2011; 3 in 2012) Games Started: 17 (14 in 2010; 3 in 2012)

2012 GAME BY GAME

Southern Miss: Started at right tackle for NU, his first start since the 2010 season... helped protect Taylor Martinez, who threw for a career-high 354 yards and tied his career high with five TD's through the air. UCLA: Started his second straight game of the season at right tackle and helped NU rush for 260 yards. Arkansas State: Helped protect QB Taylor Martinez, who was 13-for-14 through the air for 180 yards.

51



CARFFR

Games Started: 3 (3 in 2012)

2012 GAME BY GAME

JUSTIN JACKSON

Games Played: 8 (2 in 2009; 1 in 2010; 2 in 2011; 3 in 2012)

Southern Miss: Was one of two Husker linemen to start their

first career game in the season opener, joining left tackle Brett Qvale ... replaced the departed Mike Caputo, who started the

last two years at center for NU... worked as a defensive tackle his first three years at NU. UCLA: Settled in at NU's starting center after starting his first career game in the season opener.

Arkansas State: Helped pave the way for Ameer Abdullah to

Center Senior | 6-3 | 280 Roca, Neb.



76

KENNY BELL

Wide Receiver Sophomore | 6-1 | 185 Boulder. Colo.



KEVIN WILLIAMS

Defensive Tackle R-Freshman | 6-2 | 265 Holland, Ohio

SEASON HIGHS

Tackles - 1 at UCLA, vs. Arkansas State; Sacks - None; Tackles for Loss - None; QB Hurries - None; PBUs - None; Interceptions – None

CADEED STATISTICS

CARLLI	CARLER STATISTICS				
Year	G/GS	TT	Sacks	TFL	
2011	Redshi	rt			
2012	2/0	2	0.0	0-0	
Totals	2/0	2	0.0	0-0	

2012 GAME BY GAME

Southern Miss: Did not play in the season opener. UCLA: Saw time as a reserve at defensive tackle and registered one tackle after not playing in the season opener. Arkansas State: Saw time at defensive tackle and produced one tackle.



BRETT QVALE Offensive Line Junior | 6-7 | 315

CARFFR Games Played: 29 (14 in 2010; 12 in 2011; 3 in 2012)

rush for a career-high 167 yards and two TD's.

Games Started: 3 (3 in 2012)

2012 GAME BY GAME

Southern Miss: Made his first career start after coming off the bench in his first 26 games at Nebraska... protected Taylor Martinez's backside as NU's left tackle... helped Martinez throw for a career-high 354 yards and a career-high tying five TD's. UCLA: Started at left tackle and helped NU rush for 260 yards. Arkansas State: Protected QB Taylor Martinez's backside, as he was 13-for-14 through the air for 180 yards.



SEUNG HOON CHOI Offensive Line Senior | 6-2 | 295 Lincoln, Neb.

CAREER

Games Played: 15 (1 in 2010; 11 in 2011; 3 in 2012) Games Started: 9 (6 in 2011: 3 in 2012)

2012 GAME BY GAME

Southern Miss: Choi started at left guard for NU, his seventh career start... helped pave the way for NU's ground game to total 278 yards on the day and two TD's. UCLA: Paved the way for sophomore Ameer Abdullah to rush for a career-high 119 yards in his first career start. Arkansas State: Helped the NU offense roll up 527 yards of total offense, including 347 yards on the ground.



SEASON HIGHS

Catches - 6 at UCLA; Receiving Yards - 108 at UCLA; Receiving TDs - 2 vs. Arkansas State; Long - 42 vs. Arkansas State

Kickoff Return Yards - 70 at UCLA; Longest Kickoff Return - 47 at UCLA

CAREER RECEIVING STATISTICS

Year	G/GS	No.	Yards	TD
2010	Redshir	t		
2011	13/11	32	461	3
2012	3/3	10	205	3
Totals	16/14	42	666	6

CAREER RETURN STATISTICS

Year	G/GS	KR	Yards	TD	PR	Yards	TD
2010	Reds	hirt					
2011	13/11	6	152	0	0	0	0
2012	3/3	6	178	0	0	0	0
Totals	16/14	12	330	0	0	0	0

2012 GAME BY GAME

Southern Miss: Had just one catch on the day, but made the most of it with a 26-yard TD catch for his fourth career TD... returned two kicks for 57 yards, including a 37-yard return to set up a drive that resulted in a TD...Bell also had one carry for seven yards. UCLA: Hauled in a career-high six balls for a career-high 108 yards, all in the first half... topped his previous high of five catches against both Iowa and Northwestern in 2011, while bettering his previous best of 93 yards in the 2011 regular-season finale against Iowa... was the first 100yard receiving day for an NU receiver since 2010, when Niles Paul racked up 131 vards against Oklahoma State... marked the 14th straight game that Bell has had at least one catch... added two kick returns for 70 yards, including a career-long 47-vard return. Arkansas State: Had three receptions for 71 yards and two TD's... produced a 42-yard TD catch in the first quarter and a 25-yard TD reception in the second guarter... has had at least one reception in 15 straight games with at least three receptions in eight of those games... returned two kicks for 51 yards, including a 28-yard return.

-	BEN COTTON
35	Tight End
1.5	Senior 6-6 2
	Ames, Iowa

SEASON HIGHS

Catches - 1 vs. Southern Miss, vs. Arkansas State; Receiving Yards - 6 vs. Arkansas State; Receiving TDs -None: Long – 6 vs. Arkansas State

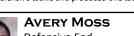
255

CAREER STATISTICS

er meen of randomeo				
G/GS	No.	Yards	TD	
Redshir	t			
14/1	5	43	1	
14/13	3	34	0	
11/11	14	189	0	
3/3	2	11	0	
42/28	24	277	1	
	Redshir 14/1 14/13 11/11 3/3	Redshirt 14/1 5 14/13 3 11/11 14 3/3 2	- Redshirt 14/1 5 43 14/13 3 34 11/11 14 189 3/3 2 11	Redshirt 14/1 5 43 1 14/13 3 34 0 11/11 14 189 0 3/3 2 11 0

2012 GAME BY GAME

Southern Miss: Was one of 10 receivers to catch a ball on the day, as he hauled in one catch for five yards. UCLA: Started against the Bruins, but did not record a catch. Arkansas State: Started against the ASU and caught one ball for six yards.



Defensive End Freshman | 6-2 | 260 Tempe, Ariz.

SEASON HIGHS

Tackles - 1 vs. Southern Miss, vs. Arkansas State; Sacks - None; Tackles for Loss - None; QB Hurries - None; PBUs - None; Interceptions - None

CAREER STATISTICS

Year	G/GS	π	Sacks	TFL
2012	2/0	2	0.0	0-0
Totals	2/0	2	0.0	0-0

2012 GAME BY GAME

Southern Miss: One of two true freshmen defensive linemen, along with Aaron Curry, to see time in the season opener ... tallied one tackle on the day. UCLA: Did not play against UCLA. Arkansas State: Saw time at defensive end and tallied one tackle

AARON CURRY



Defensive Tackle Freshman | 6-1 | 280 Keller, Texas

SEASON HIGHS

Tackles - 1 vs. Southern Miss; Sacks - None; Tackles for Loss -None; QB Hurries - None; PBUs - None; Interceptions - None

CAREER STATISTICS					
Year	G/GS	TT	Sacks	TFL	
2012	3/0	1	0.0	0-0	
Totals	3/0	1	0.0	0-0	

2012 GAME BY GAME

Southern Miss: One of two true freshmen defensive linemen. along with Avery Moss, to see time in the season opener... tallied one tackle on the day. UCLA: Played against the Bruins, but did not record a tackle. Arkansas State: Played in his third game as a true freshman, but did not record a tackle.



BRETT MAHER Place-Kicker/Punter

Senior | 6-0 | 185 Kearney, Neb.

SEASON HIGHS

Field Goals Made – 3 at UCLA; Long Field Goal – 54 at UCLA; PATs Made – 7 vs. Southern Miss; Consecutive FG Made – 2

Punts – 7 at UCLA; Punting Avg. – 39.3 at UCLA; Long Punt – 64 at UCLA; Inside 20 – 2 at UCLA

96

CAREER KICKING STATISTICS

Year	G/GS	PAT	FG	Long
2008	Redshir	t		-
2009	14/0	0-0	0-0	
2010	13/0	0-0	0-0	
2011	13/13	43-44	19-23	51
2012	3/3	16-16	3-6	54
Totals	43/16	59-60	22-29	54

CAREER PUNTING STATISTICS

Year	G/GS	Punts	Yards	Avg	120
2008	Redsh	irt			
2009	14/0	None			
2010	13/0	None			
2011	13/13	59	2,626	44.5	25
2012	3/3	10	401	40.1	3
Totals	43/16	69	3,027	43.9	28

2012 HONORS

Ray Guy Award Watch List (1 of 25) Lou Groza Award Watch List (1 of 30) Preseason All-American (ESPN.com) Preseason Second-Team All-American (Athlon) Preseason First-Team All-Big Ten Punter (Athlon, Phil Steele) Preseason First-Team All-Big Ten Kicker (Athlon, Phil Steele)

2012 GAME BY GAME

Southern Miss: Struggled in the season opener going 0-for-2 on field goals from 41 and 44 yards... was a perfect 7-for-7 on PAT's... was only called upon to punt once in the game. UCLA: Connected on a career-long 54-yard field goal at the end of the first half, bettering his 51 yarder at Michigan in 2011... was the longest field goal ever for Nebraska away from Memorial Stadium and tied for the fifth-longest in school history... also added a 43-yard and a 40-yard field goal on the night, marking the sixth game of his career with two or more field goals made... booted seven punts for 275 yards, including two that pinned UCLA inside its own 20-yard line... boomed a 64-yard punt in the fourth quarter, the second-longest of his career behind a 69-yarder at Michigan in 2011. Arkansas State: Was a perfect 6-for-6 on PAT's... booted two punts for 115 yards, with one pinning ASU inside it's own 20... surpassed 3,000 yards punting on his career.



2012 Nebraska Schedule and Results

DATE	OPPONENT	RESULT	SCORE	RECORD	CONFERENCE	TIME	ATTEND
Sept. 1	Southern Miss	W	49-20	1-0	0-0	3:13	85,425
Sept. 8	at UCLA	L	30-36	1-1	0-0	3:40	71,530
Sept. 15	Arkansas State	w	42-13	2-1	0-0	3:13	85,290

Team Statistics

TEAM STATISTICS	NU	OPP					
SCORING	121	69					
Points Per Game	40.3	23.0					
RST DOWNS	79 41	<u>63</u> 36					
Rushing							
Passing	34	24					
Penalty	4	3					
RUSHING YARDAGE	885	677					
Yards gained rushing	961	745					
Yards lost rushing	76	68					
Rushing Attempts	140	140					
Average Per Rush	6.3	4.8					
Average Per Game	295.0	225.7					
TDs Rushing	9	0					
PASSING YARDAGE	713	522					
Comp-Att-Int	56-79-1	45-89-1					
Average Per Pass	9.0	5.9					
Average Per Catch	12.7	11.6					
Average Per Game	237.7	174.0					
TDs Passing	7	5					
TOTAL OFFENSE	1,598	1,199					
Total Plays	219	229					
Average Per Play	7.3	5.2					
Average Per Game	532.7	399.7					
KICK RETURNS: #-Yards	9-217	8-255					
PUNT RETURNS: #-Yards	6-67	3-45					
NT RETURNS: #-Yards	1-0	1-24					
KICK RETURN AVERAGE	24.1	31.9					
PUNT RETURN AVERAGE	11.2	15.0					
NT RETURN AVERAGE	0.0	24.0					
FUMBLES-LOST	7-5	4-3					
PENALTIES-Yards	13-124	21-200					
Average Per Game	41.3	66.7					
PUNTS-Yards	10-411	16-648					
Average Per Punt	41.1	40.5					
Net punt average	36.6	36.3					
TIME OF POSSESSION/Game	29:31	30:29					
3RD-DOWN Conversions	23/39	22/50					
3rd-Down Pct	59%	44%					
TH-DOWN Conversions	0/0	0/3					
4th-Down Pct	0%	0%					
SACKS BY-Yards	9-42	5-49					
VISC YARDS	0	0					
TOUCHDOWNS SCORED	16	7					
FIELD GOALS-ATTEMPTS	3-6	6-8					
DN-SIDE KICKS	0-0	0-0					
RED-ZONE SCORES	(11-15) 73%	(7-12) 58%					
RED-ZONE TOUCHDOWNS	(10-15) 67%	(2-12) 17%					
PAT-ATTEMPTS	(10-15) 87%	(7-7) 100%					
ATTENDANCE	170,715	71,530					
Games/Avg Per Game	2/85,358	1/71,530					
Neutral Site Games		0/0					
SCORE BY QUARTERS	1ST	2ND	3RD	4TH	ОТ	TOTAL	
Vebraska	42	38	17	24	0,	121	
Opponents	14	30	13	12		69	

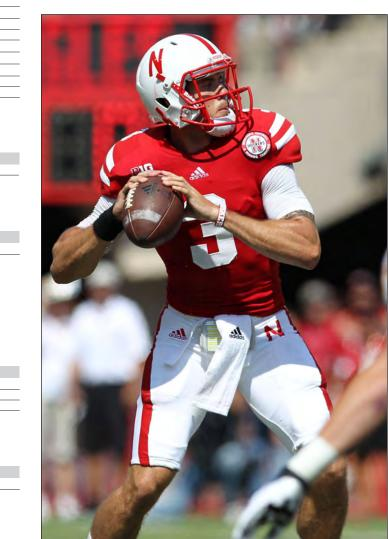
2012 Nebraska Individual Statistics

RUSHING	GP/GS	ATT	GAIN	LOSS	NET	AVG	TD	LONG	AVG/G
Abdullah, Ameer	3/2	61	373	6	367	6.0	4	45	122.3
Martinez, Taylor	3/3	30	240	64	176	5.9	2	92	58.7
Cross, Imani	3/0	18	128	0	128	7.1	1	44	42.7
Heard, Braylon	3/0	16	111	2	109	6.8	1	20	36.3
Burkhead, Rex	1/1	3	68	0	68	22.7	1	57	68.0
Marrow, Mike	3/1	7	24	1	23	3.3	0	7	7.7
Bell, Kenny	3/3	1	7	0	7	7.0	0	7	2.3
Zimmerer, C.J.	3/0	1	4	0	4	4.0	0	4	1.3
Turner, Jamal	3/1	3	6	3	3	1.0	0	6	1.0
Total	3	140	961	76	885	6.3	9	92	295.0
Opponents	3	140	745	68	677	4.8	0	54	225.7

FIELD GOALS	FGM-FGA	РСТ	01-19	20-29	30-39	40-49	50-99	LG	BLK
Maher, Brett	3-6	50.0	0-0	0-0	0-1	2-4	1-1	54	0
Total	3-6	50.0	0-0	0-0	0-1	2-4	1-1	54	0
Opponents	6-8	100.0	0-0	1-1	4-6	1-1	0-0	45	0
FG SEQUENCE	NEB	RASKA	C	PPONE	NTS				
Southern Miss	44,4	1	(-	45),(37)					
UCLA	(54),	(43),37,(4	40) 3	6,(35),(2	2),34				
Arkansas State	-		()	31),(32)					
Numbers in (pare	ntheses) indicat	e field go	al was m	ade.					

PASSING	G/S	EFFIC	CMP-ATT-INT	РСТ	YDS	TD	LNG	AVG/G
Martinez, Taylor	3/3	173.41	56-79-1	70.9	713	7	42	237.7
Total	3	173.41	56-79-1	70.9	713	7	42	237.7
Opponents	3	116.12	45-89-1	50.6	522	5	49	174.0

PUNTING	NO.	YDS	AVG	LONG	тв	FC	120	BLKD
Maher, Brett	10	411	41.1	64	0	2	3	0
Total	10	411	41.1	64	0	2	3	0
Opponents	16	648	40.5	51	0	2	8	0
KICKOFFS	NO.	YDS	AVG	ТВ	OB	RETN	NET	YDLN
Maher, Brett	22	1345	61.1	12	1			
Total	22	1345	61.1	12	1	255	38.6	26
Opponents	16	971	60.7	7	0	217	38.4	26



RECEIVING	G/GS	NO.	YDS	AVG	TD	LONG	AVG/G
Enunwa, Quincy	3/3	13	126	9.7	0	27	42.0
Bell, Kenny	3/3	10	205	20.5	3	42	68.3
Reed, Kyler	3/1	8	107	13.4	1	22	35.7
Abdullah, Ameer	3/2	6	78	13.0	1	26	26.0
Turner, Jamal	3/1	5	65	13.0	0	36	21.7
Long, Jake	3/0	4	45	11.2	1	24	15.0
Osborne, Steven	3/0	2	36	18.0	1	29	12.0
Wullenwaber, Tyler	2/0	2	13	6.5	0	8	6.5
Cotton, Ben	3/3	2	11	5.5	0	6	3.7
Heard, Braylon	3/0	2	-2	-1.0	0	1	-0.7
Evans, Tyler	2/0	1	26	26.0	0	26	13.0
Allen, Taariq	3/0	1	3	3.0	0	3	1.0
Total	3	56	713	12.7	7	42	237.7
Opponents	3	45	522	11.6	5	49	174.0

PUNT RETURNS	NO.	YDS	AVG	TD	LONG	
Abdullah, Ameer	6	67	11.2	0	21	
Total	6	67	11.2	0	21	
Opponents	3	45	15.0	0	22	

INTERCEPTIONS	NO.	YDS	AVG	TD	LONG	
Smith, P.J.	1	0	0.0	0	0	
Total	1	0	0.0	0	0	
Opponents	1	24	24.0	0	24	

KICK RETURNS	NO.	YDS	AVG	TD	LONG
Bell, Kenny	6	178	29.7	0	47
McDermott, Conor	2	9	4.5	0	11
Marlowe, Tim	1	30	30.0	0	30
Total	9	217	24.1	0	47
Opponents	8	255	31.9	1	100

FUMBLE RETU	RNS	NO.	YDS	AVG	TD	LONG	
None							
Total	0	(0 (0.0 0	0		
Opponents	2	:	34	17.0 1	33		

			P/	ATS					
SCORING	TD	FGS	KICK	RUSH	RCV	PASS	DXP	SAF	PTS
Abdullah, Ameer	5	0-0	0-0	0-0	0	0-0	0	0	30
Maher, Brett	0	3-6	16-16	0-0	0	0-0	0	0	25
Bell, Kenny	3	0-0	0-0	0-0	0	0-0	0	0	18
Martinez, Taylor	2	0-0	0-0	0-0	0	0-0	0	0	12
Heard, Braylon	1	0-0	0-0	0-0	0	0-0	0	0	6
Reed, Kyler	1	0-0	0-0	0-0	0	0-0	0	0	6
Cross, Imani	1	0-0	0-0	0-0	0	0-0	0	0	6
Burkhead, Rex	1	0-0	0-0	0-0	0	0-0	0	0	6
Osborne, Steven	1	0-0	0-0	0-0	0	0-0	0	0	6
Long, Jake	1	0-0	0-0	0-0	0	0-0	0	0	6
Total	16	3-6	16-16	0-0	0	0-0	0	0	121
Opponents	7	6-8	7-7	0-0	0	0-0	0	1	69

TOTAL OFFENSE	G	PLAYS	RUSH	PASS	TOTAL	AVG/G
Martinez, Taylor	3	109	176	713	889	296.3
Abdullah, Ameer	3	61	367	0	367	122.3
Cross, Imani	3	18	128	0	128	42.7
Heard, Braylon	3	16	109	0	109	36.3
Burkhead, Rex	1	3	68	0	68	68.0
Marrow, Mike	3	7	23	0	23	7.7
Bell, Kenny	3	1	7	0	7	2.3
Zimmerer, C.J.	3	1	4	0	4	1.3
Turner, Jamal	3	3	3	0	3	1.0
Total	3	219	885	713	1598	532.7
Opponents	3	229	677	522	1199	399.7

ALL PURPOSE	G	RUSH	REC	PR	KOR	IR	TOT	AVG/G
Abdullah, Ameer	3	367	78	67	0	0	512	170.7
Bell, Kenny	3	7	205	0	178	0	390	130.0
Martinez, Taylor	3	176	0	0	0	0	176	58.7
Cross, Imani	3	128	0	0	0	0	128	42.7
Enunwa, Quincy	3	0	126	0	0	0	126	42.0
Reed, Kyler	3	0	107	0	0	0	107	35.7
Heard, Braylon	3	109	-2	0	0	0	107	35.7
Burkhead, Rex	1	68	0	0	0	0	68	68.0
Turner, Jamal	3	3	65	0	0	0	68	22.7
Long, Jake	3	0	45	0	0	0	45	15.0
Osborne, Steven	3	0	36	0	0	0	36	12.0
Marlowe, Tim	1	0	0	0	30	0	30	30.0
Evans, Tyler	2	0	26	0	0	0	26	13.0
Marrow, Mike	3	23	0	0	0	0	23	7.7
Wullenwaber, Tyler	2	0	13	0	0	0	13	6.5
Cotton, Ben	3	0	11	0	0	0	11	3.7
McDermott, Conor	3	0	0	0	9	0	9	3.0
Zimmerer, C.J.	3	4	0	0	0	0	4	1.3
Allen, Taariq	3	0	3	0	0	0	3	1.0
Total	3	885	713	67	217	0	1882	627.3
Opponents	3	677	522	45	255	24	1523	507.7







Defensive Statistics

Defensive Sta		1	ACKLES			-SACKS-	PASS I	DEF		-FUM	BLES-	BLKD	
LEADERS	GP-GS	SOLO	AST	TOTAL	TFL-YDS	NO-YARDS	INT-YDS	BRUP	QBH	RCV-YI	DS FF	KICK	SAF
51 Compton, Will	3-3	13	18	31	3-16	2.0-15							
3 Stafford, Daimion	3-3	15	8	23				3		1-0			
13 Smith, P.J.	3-3	13	9	22	3-5	1.5-4	1-0	1					
34 Meredith, Cameron	3-3	8	8	16	2-2	1.0-1							
11 Green, Andrew	3-3	8	5	13	1-9	1.0-9			1				
17 Evans, Ciante	3-3	7	6	13				4					
55 Steinkuhler, Baker	3-3	7	5	12	2-5	0.5-2							
9 Ankrah, Jason	3-2	5	6	11	3-7	1.0-3		1	1		1		
5 Mitchell, Josh	3-3	8	2	10	1-1	1.0-1		2			1		
53 Randle, Thaddeus	3-1	8	1	9	1-1								
45 Whaley, Alonzo	2-2	4	5	9	1-0					1-0			
1 Jackson, Harvey	3-0	6	2	8									
6 Cooper, Corey	3-0	3	5	8	1-7								
6 Jean-Baptiste, Stanley	3-0	5	2	7				1					
' Carter, Joseph	3-0	3	3	6	2-1				1				
97 Rome, Chase	2-2	2	2	4	1-1								
12 Fisher, Sean	3-0	1	3	4									
8 Anderson, Zaire	3-1	1	3	4									
1 Santos, David	2-0		3	3									
92 Williams, Kevin	2-0		2	2									
94 Moss, Avery	2-0		2	2									
46 Martin, Eric	3-1	2		2	1-7	1.0-7			5	1-0	1		
4 Seisay, Mohammed	1-0		2	2									
31 Cotton, Ben	3-3	1		1									
51 Long, Spencer	3-3	1		1									
21 Osborne, Steven	3-0	1		1									
9 Richards, Wil	2-0		1	1									
B Jackson, Charles	2-0		1	1									
6 Curry, Aaron	3-0		1	1									
88 Stoddard, Graham	3-0	1		1									
35 Hyland, KC	2-0	1		1									
41 Long, Jake	3-0		1	1									
Total	3-0	126	106	232	24-67	9-42	1-0	12	8	3-0	3		
Opponents	3-0	-	-	-	-	5-49	1-24	11		5-34	5		1



SPECIAL TEAMS TACKLES	S-A/TOT	USM	UCLA	ARST	IDST	WIS	OSU	NW	MICH	MSU	PSU	MINN	IOWA	B1G	BOWL
Jean-Baptist, Stanley	2-1/3	-	1-0/1	1-1/2											
Jackson, Charles	1-1/2	1-0/1	-	0-1/1											
Anderson, Zaire	0-2/2	-	0-1/1	0-1/1											
Jackson, Harvey	1-0/1	-	1-0/1	-											
Marrow, Mike	0-1/1	-	0-1/1	-											
Stoddard, Graham	1-0/1	-	1-0/1	-											
Smith, P.J.	1-0/1	-	1-0/1	-											
Long, Jake	0-1/1	-	-	0-1/1											
Cotton, Ben	1-0/1	-	-	1-0/1											



Individual Game By Game

RUSHING	NO-YDS/TD	USM	UCLA	ARKST	IDST	WIS	OSU	NW	MICH	MSU	NW	MINN	IOWA	B1G	BOWL
Abdullah, Ameer RB	61-367/4	15-81/0	16-119/2	30-167/2											
Martinez, Taylor QB	30-176/2	6-10/0	13-112/1	11-54/1											
Cross, Imani RB	18-128/1	11-62/0	-	7-66/1											
Heard, Braylon RB	16-109/1	3-34/1	3-21/0	10-54/0											
Burkhead, Rex RB	3-68/1	3-68/1	DNP	DNP											
Marrow, Mike FB	7-23/0	4-15/0	2-2/0	1-6/0											
Bell, Kenny WR	1-7/0	1-7/0	-	-											
Zimmerer, C.J. FB	1-4/0	1-4/0	-	-											
Turner, Jamal WR	3-3/0	13/0	2-6/0	-											

RECEIVING	NO-YDS/TD	USM	UCLA	ARKST	IDST	WIS	OSU	NW	MICH	MSU	NW	MINN	IOWA	B1G	BOWL
Bell, Kenny WR	10-205/3	1-26/1	6-108/0	3-71/2											
Enunwa, Quincy WR	13-126/0	6-70/0	4-22/0	3-34/0											
Reed, Kyler TE	8-107/1	5-57/1	2-28/0	1-22/0											
Abdullah, Ameer RB	6-78/1	4-39/1	-	2-39/0											
Turner, Jamal WR	5-65/0	2-46/0	3-19/0	-											
Long, Jake TE	4-45/1	3-41/1	-	1-4/0											
Osborne, Steven WR	2-36/1	2-36/1	-	-											
Evans, Tyler WR	1-26/0	1-26/0	DNP	-											
Wullenwaber, Tyler WR	2-13/0	1-8/0	1-5/0	DNP											
Cotton, Ben TE	2-11/0	1-5/0	-	1-6/0											
Allen, Taariq WR	1-3/0	-	-	1-3/0											
Heard, Braylon RB	22/0	-	13/0	1-1/0											

PASSING											
#3 Martinez, Taylor	Att	Comp	Int	Pct	Yards	TD	Long	Sack	Yds	Effic	
Southern Miss	34	26	0	76.5	354	5	36	1	8	212.5	
UCLA	31	17	1	54.8	179	0	36	2	18	96.9	
Arkansas State	14	13	0	92.9	180	2	42	2	23	248.0	
TOTALS	79	56	1	70.9	713	7	42	5	49	173.4	

#12 Kellogg III, Ron	Att	Comp	Int	Pct	Yards	TD	Long	Sack	Yds	Effic	
Southern Miss	0	0	0	00.0	0	0	0	0	0	0	
UCLA	DNP										
Arkansas State	0	0	0	00.0	0	0	0	0	0	0	
TOTALS	0	0	0	00.0	0	0	0	0	0	0	

PUNT RETURNS	NO-YDS/TD	USM	UCLA	ARKST	IDST	WIS	OSU	NW	MICH	MSU	NW	MINN	IOWA	B1G	BOWL
Abdullah, Ameer	6-67	3-41	-	3-26											

KICK RETURNS	NO-YDS/TD	USM	UCLA	ARKST	IDST	WIS	OSU	NW	MICH	MSU	NW	MINN	IOWA	B1G	BOWL
Bell, Kenny	6-178	2-57	2-70	2-51											
Marlowe, Tim	1-30	1-30	DNP	DNP											
McDermott, Conor	2-9	1-11	-	12											



Defense Game By Game

TOTAL TACKLES	UA-A	тот	USM	UCLA	ARST	IDST	WIS	OSU	NW	MICH	MSU	PSU	MINN	IOWA	B1G	BOW
Compton, Will	13-18	31	4-8	8-4	1-6											
Stafford, Daimion	15-8	23	5-3	7-1	3-4											
Smith, P.J.	13-9	22	1-4	8-0	4-5											
Meredith, Cameron	8-8	16	2-5	6-2	0-1											
Green, Andrew	8-5	13	2-2	5-2	1-1											
Evans, Ciante	7-6	13	1-0	5-0	1-6											
Steinkuhler, Baker	7-5	12	3-5	1-0	3-0											
Ankrah, Jason	5-6	11	2-2	2-2	1-2											
Mitchell, Josh	8-2	10	1-0	2-0	5-2											
Randle, Thaddeus	8-1	9	1-1	4-0	3-0											
Whaley, Alonzo	4-5	9	1-5	3-0	DNP											
Jackson, Harvey	6-2	8	2-1	1-0	3-1											
Cooper, Corey	3-5	8	1-0	1-2	1-3											
lean-Baptiste, Stanley	5-2	7	-	4-0	1-2											
Carter, Joseph	3-3	6	0-2	3-0	0-1											
Rome, Chase	2-2	4	1-2	1-0	DNP											
Fisher, Sean	1-3	4	-	-	1-3											
Anderson, Zaire	1-3	4	-	0-1	1-2											
Santos, David	0-3	3	DNP	-	0-3											
Williams, Kevin	0-2	2	DNP	0-1	0-1											
Moss, Avery	0-2	2	0-1	DNP	0-1											
Martin, Eric	2-0	2	-	1-0	1-0											
Seisay, Mohammed	0-2	2	DNP	DNP	0-2											
Cotton, Ben	1-0	1	-	-	1-0											
.ong, Spencer	1-0	1	-	1-0	-											
Osborne, Steven	1-0	1	1-0	-	-											
Richards, Wil	0-1	1	-	0-1	DNP											
ackson, Charles	0-1	1	-	DNP	0-1											
Curry, Aaron	0-1	1	0-1	-	-											
Stoddard, Graham	1-0	1	-	1-0	-											
Hyland, KC	1-0	1	-	DNP	1-0											
Long, Jake	0-1	1	-	-	0-1											





Defense Game By Game

TACKLES FOR LOSS	UA-A	TOT	USM	UCLA	ARST	IDST	WIS	OSU	NW	MICH	MSU	PSU	MINN	IOWA	B1G	BOWL
Ankrah, Jason DE	3-0	3	1-1	1-3	1-3											
Smith, P.J. DB	2-1	3	1-2	-	2-3											
Compton, Will LB	3-0	3	1-12	1-3	1-1											
Carter, Joseph DE	1-1	2	1-0	1-1	-											
Steinkuhler, Baker DL	1-1	2	2-5	-	-											
Meredith, Cameron DE	1-1	2	1-1	1-1	-											
Whaley, Alonzo LB	0-1	1	1-0	-	DNP											
Martin, Eric DE	1-0	1	-	-	1-7											
Randle, Thaddeus DL	1-0	1	-	-	1-1											
Rome, Chase DL	0-1	1	1-1	-	DNP											
Cooper, Corey DB	1-0	1	1-7	-	-											
Mitchell, Josh CB	1-0	1	1-1	-	-											
Green, Andrew CB	1-0	1	-	1-9	-											

SACKS	UA-A	тот	USM	UCLA	ARST	IDST	WIS	OSU	NW	MICH	MSU	PSU	MINN	IOWA	B1G	BOWL
Compton, Will LB	2-0	2.0	1.0-12	1.0-3	-											
Smith, P.J. DB	1-1	1.5	0.5-2	-	1.0-2											
Mitchell, Josh CB	1-0	1.0	1.0-1	-	-											
Martin, Eric DE	1-0	1.0	-	-	1.0-7											
Meredith, Cameron DE	1-0	1.0	-	1.0-1	-											
Ankrah, Jason DE	1-0	1.0	-	-	1.0-3											
Green, Andrew CB	1-0	1.0	-	1.0-9	-											
Steinkuhler, Baker DL	0-1	0.5	0.5-2	-	-											

INT RETURNS	NO-YDS	USM	UCLA	ARST	IDST	WIS	OSU	NW	MICH	MSU	PSU	MINN	IOWA	B1G	BOWL
Smith, P.J.	1-0	03101	-	1-0	1031	WIS	030	IN VV	WIICH	IVISU	P30	IVITININ	IUWA	DIG	DOWL
amun, r.j.	1-0	-	-	1-0											
FUMBLES RECOVERED	NO-YDS	USM	UCLA	ARST	IDST	WIS	OSU	NW	MICH	MSU	PSU	MINN	IOWA	B1G	BOWL
Martin, Eric	1	-	-	1											
Whaley, Alonzo	1	1	-	DNP											
Stafford, Daimion	1	-	1	-											
	NO	USM	UCLA	ARST	IDST	WIS	OSU	NW	MICH	MSU	PSU	MINN	IOWA	54.0	BOWL
FORCED FUMBLES															
					1051	1015	000	1444	WIICH	11130	130		10114	B1G	BOWL
Mitchell, Josh	1	-	-	1	1251	0015	000	1400	WIICH	11150	150			BIG	BOWL
Mitchell, Josh Martin, Eric	1 1	-	-	1 1	1031		000		WICH		130			BIG	BOWL
Mitchell, Josh Martin, Eric	1	-	-	1	1001	WIS			WICH		130			816	BOWL
Mitchell, Josh Martin, Eric	1 1	-	-	1 1					WICH					BIG	BOWL
Mitchell, Josh Martin, Eric	1 1	-	-	1 1					WICH		130			816	BOWL
Mitchell, Josh	1 1	-	-	1 1	IDST	WIS	OSU	NW	MICH	MSU	PSU	MINN	IOWA	BIG	BOWL

Nebraska Team Game By Game

		RI	JSHING-			RE	CEIVING	ì1		PASSING-				KI	CK RET-	-1		P	UNT RE1	r1		TOTA
DATE	OPPONENT	NO.	YDS	TD	LG	NO.	YDS	TD	LG	CMP-ATT-INT	YDS	TD	LG	ŇO	YDS	TD	LG	ŇO	YDS	TD	LG	OFF.
ept. 1, 2012	SOUTHERN MISS	45	278	2	57	26	354	5	36	26-34-0	354	5	36	4	98	0	37	3	41	0	21	632
ept. 8, 2012	at UCLA	36	260	3	92	17	179	0	36	17-31-1	179	0	36	2	70	0	47	0	0	0	0	439
ept. 15, 2012	ARKANSAS STATE	59	347	4	45	13	180	2	42	13-14-0	180	2	42	3	49	0	28	3	26	0	21	527
	Totals	140	885	9	92	56	713	7	42	56-79-1	713	7	42	9	217	0	47	6	67	0	21	1598
	Opponent	140	677	0	54	45	522	5	49	45-89-1	522	5	49	8	255	1	100	3	45	0	22	1199

			ТАСК	LES		-SACKS-	-FU	MBLE-			PASS	BLKD	-KICKS	XPTS-			
DATE	OPPONENT	SOLO	AST	TOTAL	TFL-YDS	NO-YDS	FF	FR-YDS	INT-YDS	QBH	BRK	KICK	ATT-MAD	RUN	RCV	SAF	PTS
Sept. 1, 2012	SOUTHERN MISS	28	42	70	11-30	3.0-17	0	1-0	0-0	2	2	0	7-7	0	0	0	49
Sept. 8, 2012	at UCLA	66	16	82	7-22	3.0-13	1	1-0	0-0	0	8	0	3-3	0	0	0	30
Sept. 15, 2012	ARKANSAS STATE	32	48	80	6-15	3.0-12	2	1-0	1-0	4	2	0	6-6	0	0	0	42
	Totals	126	106	232	24-67	9.0-42	3	3-0	1-0	8	12	0	16-16	0	0	0	121
	Opponent	123	110	233	21-79	5.0-49	5	5-34	1-24	0	11	0	7-7	0	0	1	69

PPONENT										FIELD GOA	ALS		K	ICKOFFS			
	NO	YDS	AVG	LONG	BLKD	TB	FC	50+	120	ATT-MADE	LG	BLKD	NO	YDS	AVG	TB	OB
DUTHERN MISS	1	21	21.0	21	0	0	0	0	0	2-0	0	0	8	499	62.4	5	1
UCLA	7	275	39.3	64	0	0	1	2	2	4-3	54	0	7	391	55.9	3	0
RKANSAS STATE	2	115	57.5	58	0	0	1	2	1	0-0	0	0	7	455	65.0	4	0
	10	411	41.1	64	0	0	2	4	3	6-3	54	0	22	1345	61.1	12	1
pponent	16	648	40.5	51	0	0	2	2	8	8-6	45	0	16	971	60.7	7	0
P	RKANSAS STATE otals	RKANSAS STATE 2 otals 10	RKANSAS STATE 2 115 htals 10 411	RKANSAS STATE 2 115 57.5 stals 10 411 41.1	RKANSAS STATE 2 115 57.5 58 otals 10 411 41.1 64	RKANSAS STATE 2 115 57.5 58 0 otals 10 411 41.1 64 0	RKANSAS STATE 2 115 57.5 58 0 0 otals 10 411 41.1 64 0 0	RKANSAS STATE 2 115 57.5 58 0 0 1 otals 10 411 41.1 64 0 0 2	RKANSAS STATE 2 115 57.5 58 0 0 1 2 stals 10 411 41.1 64 0 0 2 4	RKANSAS STATE 2 115 57.5 58 0 0 1 2 1 ttals 10 411 41.1 64 0 0 2 4 3	RKANSAS STATE 2 115 57.5 58 0 1 2 1 0-0 trais 10 411 41.1 64 0 2 4 3 6-3	RKANSAS STATE 2 115 57.5 58 0 0 1 2 1 0-0 0 trais 10 411 41.1 64 0 0 2 4 3 6-3 54	RKANSAS STATE 2 115 57.5 58 0 1 2 1 0-0 0 0 trals 10 411 41.1 64 0 0 2 4 3 6-3 54 0	RKANSAS STATE 2 115 57.5 58 0 1 2 1 0-0 0 0 7 ttals 10 411 41.1 64 0 0 2 4 3 6-3 54 0 22	RKANSAS STATE 2 115 57.5 58 0 1 2 1 0-0 0 0 7 455 trals 10 411 41.1 64 0 0 2 4 3 6-3 54 0 22 1345	RKANSAS STATE 2 115 57.5 58 0 1 2 1 0-0 0 0 7 455 65.0 trals 10 411 41.1 64 0 0 2 4 3 6-3 54 0 22 1345 61.1	RKANSAS STATE 2 115 57.5 58 0 1 2 1 0-0 0 0 7 455 65.0 4 ttals 10 411 41.1 64 0 0 2 4 3 6-3 54 0 22 1345 61.1 12

Opponent Team Game By Game

		RU	JSHING	1		1	REO	CEIVING			PASSING				KI	CK RET	1		P	UNT RET	r1		TOTAL
DATE	OPPONENT	NO.	YDS	TD	LG	Ń	10.	YDS	TD	LG	CMP-ATT-INT	YDS	TD	LG	ŇО	YDS	TD	LG	ŇО	YDS	TD	LG	OFF
Sept. 1, 2012	SOUTHERN MISS	47	185	0	17	7		75	1	24	7-19-0	75	1	24	2	121	1	100	0	0	0	0	260
Sept. 8, 2012	at UCLA	56	344	0	54	2	2	309	4	49	22-38-0	309	4	49	3	57	0	20	2	23	0	14	653
Sept. 15, 2012	ARKANSAS STATE	37	148	0	15	1	6	138	0	22	16-32-1	138	0	22	3	77	0	27	1	22	0	22	286
	Opponent totals	140	677	0	54	4	5	522	5	49	45-89-1	522	5	49	8	255	1	100	3	45	0	22	1199
	Nebraska	140	885	9	92	5	6	713	7	42	56-79-1	713	7	42	9	217	0	47	6	67	0	21	1598

			-ТАСК	LES		-SACKS-	-FU	MBLE-			PASS	BLKD	-KICKS-	Х	PTS-			
DATE	OPPONENT	ŚOLO	AST	TOTAL	TFL-YDS	NO-YDS	FF	FR-YDS	INT-YDS	QBH	BRK	KICK	ATT-MA	D	RUN	RCV	SAF	PTS
Sept. 1, 2012	SOUTHERN MISS	36	56	92	5.0-16	1.0-8	0	0-0	0-0	0	3	0	2-2		0	0	0	20
Sept. 8, 2012	at UCLA	42	10	52	10-38	2.0-18	2	1-0	1-24	0	7	0	4-4		0	0	1	36
Sept. 15, 2012	ARKANSAS STATE	45	44	89	4-25	2.0-23	3	4-34	0-0	0	1	0	1-1	0	0	0	13	
	Opponent totals	123	110	233	21-79	5.0-49	5	5-34	1-24	0	11	0	7-7	0	0	1	69	
	Nebraska	126	106	232	24-67	9.0-42	3	3-0	1-0	8	12	0	16-16	0	0	0	121	

				PUN	TING						FIELD GO	ALS			KICKOFFS	5		
DATE	OPPONENT	ŇO	YDS	AVG	LONG	BLKD	TB	FC	50+	120	ATT-MADE	LG	BLKD	NO	YDS	AVG	TB	OB
Sept. 1, 2012	SOUTHERN MISS	5	208	41.6	48	0	0	0	0	2	2-2	45	0	5	295	59.0	1	0
Sept. 8, 2012	at UCLA	6	242	40.3	50	0	0	2	1	4	4-2	35	0	7	453	64.7	5	0
Sept. 15, 2012	ARKANSAS STATE	5	198	39.6	51	0	0	0	1	2	2-2	32	0	4	223	55.8	1	0
	Opponent totals	16	648	40.5	51	0	0	2	2	8	8-6	45	0	16	971	60.7	7	0
	Nebraska	10	411	41.1	64	0	0	2	4	3	6-3	54	0	22	1345	61.1	12	1



Team Comparison

OPPONENT	SCORE	1ST DNS (RUN/PASS/PEN.)	RUSHING	PASSING	PASS YDS	TOTAL OFFENSE	RET YDS	т/о
SOUTHERN MISS	49-20	33/20 (15/15, 17/4, 1/1)	45-278/47-185	26-34-0/7-19-0	354/75	79-632/66-260	139/121	0/1
UCLA	30-36	20/26 (10/12, 8/13, 2/1	36-260/56-344	17-31-1/22-38-0	179/309	67-439/94-653	70/104	2/1
ARKANSAS STATE	42-13	26/17 (16/9, 9/7, 1/1)	59-347/37-148	13-14-0/16-32-1	180/138	73-527/69-286	75/133	4/2
Totals	121-69	79/63 (41/36, 34/24, 4/3	140-885/140-677	56-79-1/45-89-1	713/522	219-1598/229-1199	284/358	6/4
Note: Game totals are display	ved in the format TEA	M/OPPONENT for each category						
	,	and or Forten for each category						
	,	any of role and role call addigory						
· ·								
· · ·								
		ngori onchi oi cuaruagorj						
		ng or ronch no custourgery						
		ng o'r o'nen'r o'r caer oacgor y						

OPPONENT	3RD DOWN	4TH DOWN	TIME POSS	MARGIN	YDS/RUSH	YDS/PASS	YDS/PLAY	PUNTING	PENALTIES
SOUTHERN MISS	12-15/7-14	0-0/0-0	31:38/28:22	3:16	6.2/3.9	10.4/3.9	8.0/3.9	1-21.0/5-41.6	2-30/4-35
UCLA	1-11/9-20	0-0/0-1	22:20/37:40	-15:20	7.2/6.1	5.8/8.1	6.6/6.9	7-39.3/6-40.3	7-60/11-126
ARKANSAS STATE	10-13/6-16	0-0/0-2	34:36/25:24	9:12	5.9/4.0	12.9/4.3	7.2/4.1	2-57.5/5-39.6	4-34/6-39
Totals	23-39/22-50	0-0/0-3	88:34/91:26	-2:52	6.3/4.8	9.0/5.9	7.3/5.2	10-41.1/16-40.5	124/200

Nebraska	Red	Zone	Chart

• GAME	HALF					FGS	L RUSH PASS FGS FAILED TO SCORE INSIDE RZ	TOTAL RUSH PASS FGS		TIMES	TIMES				
0		FUMB	INT	DOWNS	FGA	MADE	TDS	TDS	TDS	PTS	SCORED	IN RZ	SCORE	OPPONENT	DATE
U	0	0	0	0	1	0	3	1	4	28	4	5	W 49-20	SOUTHERN MISS	Sept. 1
0	0	0	0	0	1	1	0	2	2	17	3	4	L 30-36	at UCLA	Sept. 8
0	0	2	0	0	0	0	0	4	4	28	4	6	W 42-13	Arkansas State	Sept. 15
0	0	2	0	0	2	1	3	7	10	73	11	15		Totals	
														11 of 15 (73.3%)	
_															

OPPONENT INSIDE NEBRASKA RED-ZONE

			TIMES	TIMES		TOTAL	RUSH	PASS	FGS	F	AILED TO	SCOF	RE INSIDI	E RZ	
ATE	OPPONENT	SCORE	IN RZ	SCORED	PTS	TDS	TDS	TDS	MADE	FGA	DOWNS	INT	FUMB	HALF	GAME
ept. 1	SOUTHERN MISS	W 49-20	1	1	3	0	0	0	1	0	0	0	0	0	0
ept. 8	at UCLA	L 30-36	8	4	20	2	0	2	2	2	1	0	0	1	0
ept. 15	Arkansas State	W 42-13	3	2	6	0	0	0	2	0	1	0	0	0	0
	Totals		12	7	29	2	0	2	5	2	2	0	0	1	0
	7 of 12 (58.3%)														

Miscellaneous Numbers

HUSKER LONG PLAYS OPPONENT LONG PLAYS										
	RUSH	PASS	RET.	TOTAL	RUSH	PASS	RET.	TOTAL		
Southern Miss	2	6	4	12	0	1	2	3		
UCLA	3	1	1	5	4	7	3	14		
Arkansas State	4	4	3	11	0	1	4	5		
-										

	Nebraska	Opponent
Most Yards (Result)	96 vs. UCLA (TD)	80 UCLA (TD)
Most Plays (Result)	12 vs. Arkansas State (TD)	12 2x vs. UCLA (Miss FG, FG)
Most Time (Result)	6:22 vs. Arkansas State (TD)	5:00 UCLA (Miss FG)

NEBRASKA LONG PLAYS (28; 9 RUNS; 11 PASSES; 8 RETURNS)

YARDSOPPONENTPLAYRESULT92UCLARun (Martinez)Touchdown57Southern MissRun (Burkhead)Touchdown47UCLAKOR (Bell)1st-1045Arkansas StateRun (Abdullah)1st-1044Arkansas StatePass (Martinez-Bell)1st-1037Southern MissKOR (Bell)1st-1036UCLAPass (Martinez-Bell)1st-1036UCLAPass (Martinez-Bell)1st-1036UCLARun (Abdullah)1st-1036UCLARun (Abdullah)1st-1036Southern MissPass (Martinez-Bell)1st-1037Southern MissPass (Martinez-Turner)1st-1038Southern MissPass (Martinez-Turner)1st-1039Southern MissPass (Martinez-Osborne)Touchdown28Arkansas StateRun (Martinez)1st-1027Southern MissPass (Martinez-Funwa)1st-1026Southern MissPass (Martinez-Evans)1st-1026Southern MissPass (Martinez-Abdullah)1st-1026Arkansas StateRun (Abdullah)1st-1027Guthern MissPass (Martinez-Abdullah)1st-1026Arkansas StatePass (Martinez-Leng)1st-1026Arkansas StatePass (Martinez-Leng)1st-1026Arkansas StatePass (Martinez-Leng)1st-1027Arkansas StatePass (Martinez-Leng)1st-1	NEDRA	SKA LONG PLATS (2)	o; 9 KUNS; II PASSES; 0 KETUKNS)	
57 Southern Miss Run (Burkhead) Touchdown 47 UCLA KOR (Bell) 1st-10 45 Arkansas State Run (Abdullah) 1st-10 44 Arkansas State Run (Cross) 1st-10 44 Arkansas State Run (Cross) 1st-10 42 Arkansas State Pass (Martinez-Bell) 1st-10 37 Southern Miss KOR (Bell) 1st-10 36 UCLA Pass (Martinez-Bell) 1st-10 36 UCLA Run (Abdullah) 1st-10 36 Southern Miss Pass (Martinez-Turner) 1st-10 37 Southern Miss Pass (Martinez-Osborne) Touchdown 38 Arkansas State KOR (Bell) 1st-10 39 Southern Miss Pass (Martinez-Suborne) Touchdown 28 Arkansas State KOR (Bell) 1st-10 27 Arkansas State Run (Martinez) 1st-10 26 Southern Miss Pass (Martinez-Enurwa) 1st-10 26 Southern Miss Pass (Martinez-Enurwa) 1st-10 26 Arkansas State Run (Abdullah) 1st-10 26 Arkansas State Pass (Martinez-Bell) 1st-10	YARDS	OPPONENT	PLAY	RESULT
47 UCLA KOR (Bell) 1st-10 45 Arkansas State Run (Abdullah) 1st-10 44 Arkansas State Run (Cross) 1st-10 42 Arkansas State Run (Cross) 1st-10 42 Arkansas State Pass (Martinez-Bell) 1st-10 37 Southern Miss KOR (Bell) 1st-10 36 UCLA Pass (Martinez-Turner) 1st-10 36 UCLA Run (Abdullah) 1st-10 36 Southern Miss Pass (Martinez-Turner) 1st-10 36 Southern Miss Pass (Martinez-Turner) 1st-10 30 Southern Miss Pass (Martinez-Coborne) Touchdown 27 Arkansas State KOR (Bell) 1st-10 27 Arkansas State Pass (Martinez-Eunwa) 1st-10 26 Southern Miss Pass (Martinez-Eunwa) 1st-10 26 Southern Miss Pass (Martinez-Maullah) 1st-10 26 Arkansas State Pass (Martinez-Evans) 1st-10	92	UCLA	Run (Martinez)	Touchdown
45 Arkansas State Run (Abdullah) 1st-10 44 Arkansas State Run (Cross) 1st-10 42 Arkansas State Pass (Martinez-Bell) 1st-10 37 Southern Miss KOR (Bell) 1st-10 36 UCLA Pass (Martinez-Bell) 1st-10 36 UCLA Run (Abdullah) 1st-10 36 Southern Miss Pass (Martinez-Bell) 1st-10 36 Southern Miss Pass (Martinez-Osborne) 1st-10 37 Southern Miss Pass (Martinez-Osborne) Touchdown 28 Arkansas State Run (Martinez) 1st-10 27 Arkansas State Run (Martinez-Eeunwa) 1st-10 26 Southern Miss Pass (Martinez-Eeul) Touchdown 26 Southern Miss Pass (Martinez-Eeul) Touchdown 26 Southern Miss Pass (Martinez-Eeul) Touchdown 26 Southern Miss Pass (Martinez-Abdullah) 1st-10 26 Arkansas State Pass (Martinez-Abd		Southern Miss	Run (Burkhead)	Touchdown
44 Arkansas State Run (Cross) 1st-10 42 Arkansas State Pass (Martinez-Bell) 1st-10 37 Southern Miss KOR (Bell) 1st-10 36 UCLA Pass (Martinez-Bell) 1st-10 36 UCLA Run (Abdullah) 1st-10 36 Southern Miss Pass (Martinez-Turner) 1st-10 37 Southern Miss Pass (Martinez-Turner) 1st-10 30 Southern Miss Pass (Martinez-Osborne) Touchdown 28 Arkansas State KOR (Bell) 1st-10 27 Southern Miss Pass (Martinez-Caborne) Touchdown 28 Arkansas State KOR (Bell) 1st-10 27 Southern Miss Pass (Martinez-Enunwa) 1st-10 27 Southern Miss Pass (Martinez-Enunwa) 1st-10 26 Southern Miss Pass (Martinez-Enunwa) 1st-10 26 Arkansas State Pass (Martinez-Abdullah) 1st-10 26 Arkansas State Pass (Martinez-Abdullah) 1st-10 26 Arkansas State Pass (Martinez-Abdullah) 1st-10 26 Arkansas State Pass (Martinez-Long) 1st-10 27 UCLA	47	UCLA	KOR (Bell)	1st-10
42 Arkansas State Pass (Martinez-Bell) 1st-10 37 Southern Miss KOR (Bell) 1st-10 36 UCLA Pass (Martinez-Bell) 1st-10 36 UCLA Run (Abdullah) 1st-10 36 UCLA Run (Abdullah) 1st-10 36 UCLA Run (Abdullah) 1st-10 36 Southern Miss Pass (Martinez-Turner) 1st-10 30 Southern Miss KOR (Marlowe) 1st-10 29 Southern Miss Pass (Martinez-Osborne) Touchdown 28 Arkansas State Run (Martinez-Enunwa) 1st-10 27 Arkansas State Run (Martinez-Bell) Touchdown 26 Southern Miss Pass (Martinez-Eunuwa) 1st-10 26 Southern Miss Pass (Martinez-Abell) Touchdown 26 Arkansas State Pass (Martinez-Eulu) Touchdown 26 Arkansas State Pass (Martinez-Abell) 1st-10 26 Arkansas State Pass (Martinez-Long) 1st-10 26 Arkansas State Pass (Martinez-Long) 1st-10 27 Jarkansas State Pass (Martinez-Long) 1st-10 28 Arkansas State Pass (Mart		Arkansas State	Run (Abdullah)	1st-10
37 Southern Miss KOR (Bell) 1st-10 36 UCLA Pass (Martinez-Bell) 1st-10 36 UCLA Run (Abdullah) 1st-10 36 Southern Miss Pass (Martinez-Bell) 1st-10 36 Southern Miss Pass (Martinez-Turner) 1st-10 30 Southern Miss Pass (Martinez-Osborne) Touchdown 29 Southern Miss Pass (Martinez-Osborne) Touchdown 28 Arkansas State KOR (Bell) 1st-10 27 Arkansas State Run (Martinez) 1st-10 26 Southern Miss Pass (Martinez-Enurwa) 1st-10 26 Southern Miss Pass (Martinez-Enurwa) 1st-10 26 Southern Miss Pass (Martinez-Enurwa) 1st-10 26 Arkansas State Run (Abdullah) 1st-10 26 Arkansas State Pass (Martinez-Bell) To 26 Arkansas State Pass (Martinez-Modullah) 1st-10 26 Arkansas State Pass (Martinez-Long) </td <td>44</td> <td>Arkansas State</td> <td>Run (Cross)</td> <td>1st-10</td>	44	Arkansas State	Run (Cross)	1st-10
36 UCLA Pass (Martinez-Bell) 1st-10 36 UCLA Run (Abdullah) 1st-10 36 Southern Miss Pass (Martinez-Turner) 1st-10 36 Southern Miss Pass (Martinez-Turner) 1st-10 30 Southern Miss Pass (Martinez-Turner) 1st-10 30 Southern Miss Pass (Martinez-Osborne) Touchdown 28 Arkansas State KOR (Bell) 1st-10 27 Arkansas State KOR (Bell) 1st-10 27 Southern Miss Pass (Martinez-Enunwa) 1st-10 26 Southern Miss Pass (Martinez-Eell) Touchdown 26 Southern Miss Pass (Martinez-Evans) 1st-10 26 Arkansas State Pass (Martinez-Abdullah) 1st-10 26 Arkansas State Pass (Martinez-Dell) TD 27 UCLA Run (Abdullah) 1st-10 26 Arkansas State Pass (Martinez-Dell) TD 27 UCLA Run (Abdullah) 1st-10 <td>42</td> <td>Arkansas State</td> <td>Pass (Martinez-Bell)</td> <td>1st-10</td>	42	Arkansas State	Pass (Martinez-Bell)	1st-10
36 UCLA Run (Abdullah) 1st-10 36 Southern Miss Pass (Martinez-Turner) 1st-10 30 Southern Miss KOR (Marlowe) 1st-10 29 Southern Miss Pass (Martinez-Osborne) Touchdown 28 Arkansas State Run (Martinez) 1st-10 27 Arkansas State Run (Martinez) 1st-10 27 Southern Miss Pass (Martinez-Enunwa) 1st-10 26 Southern Miss Pass (Martinez-Ekell) Touchdown 26 Southern Miss Pass (Martinez-Ekell) Touchdown 26 Southern Miss Pass (Martinez-Ekell) Touchdown 26 Arkansas State Pass (Martinez-Abdullah) 1st-10 27 UCLA Run (Abdullah) 1st-10 28 Arkansas State Pass (Martinez-Abdullah) 1st-10 29 VICLA Run (Abdullah) 1st-10 21 Southern Miss PAS (Martinez-Reed) 1st-10 22 Arkansas Sta	37	Southern Miss	KOR (Bell)	1st-10
36 Southern Miss Pass (Martinez-Turner) 1st-10 30 Southern Miss KOR (Marlowe) Touchdown 38 Arkansas State KOR (Marlowe) Touchdown 28 Arkansas State KOR (Bell) Touchdown 27 Arkansas State KOR (Bell) 1st-10 27 Southern Miss Pass (Martinez-Csborne) 1st-10 27 Southern Miss Pass (Martinez) 1st-10 26 Southern Miss Pass (Martinez-Eunwa) 1st-10 26 Southern Miss Pass (Martinez-Evans) 1st-10 26 Arkansas State Pass (Martinez-Abdullah) 1st-10 26 Arkansas State Pass (Martinez-Abdullah) 1st-10 26 Arkansas State Pass (Martinez-Bell) TD 26 Arkansas State Pass (Martinez-Abdullah) 1st-10 26 Arkansas State Pass (Martinez-Long) 1st-10 23 Arkansas State Pass (Martinez-Long) 1st-10 24 Southern Miss Pass (Martinez-Reed) 1st-10 25 UCLA Run (Abdullah) 1st-10 26 Arkansas State Pass (Martinez-Reed) 1st-10 21 Southern Miss <td></td> <td>UCLA</td> <td>Pass (Martinez-Bell)</td> <td>1st-10</td>		UCLA	Pass (Martinez-Bell)	1st-10
30 Southern Miss KOR (Marlowe) 1st-10 29 Southern Miss Pass (Martinez-Osborne) Touchdown 28 Arkansas State KOR (Bell) 1st-10 27 Arkansas State Run (Martinez) 1st-10 27 Southern Miss Pass (Martinez-Enunwa) 1st-10 26 Southern Miss Pass (Martinez-Eell) Touchdown 26 Southern Miss Pass (Martinez-Evans) 1st-10 26 Arkansas State Run (Abdullah) 1st-10 26 Arkansas State Pass (Martinez-Abdullah) 1st-10 26 Arkansas State Pass (Martinez-Abdullah) 1st-10 26 Arkansas State Pass (Martinez-Abdullah) 1st-10 26 Arkansas State Pass (Martinez-Long) 1st-10 27 UCLA Run (Abdullah) 1st-10 28 Arkansas State KOR (Bell) 1st-10 29 Arkansas State Pass (Martinez-Reed) 1st-10 21 Arkansas State Pass (Martin	36	UCLA	Run (Abdullah)	1st-10
29 Southern Miss Pass (Martinez-Osborne) Touchdown 28 Arkansas State KOR (Bell) 1st-10 27 Arkansas State Run (Martinez) 1st-10 27 Arkansas State Run (Martinez) 1st-10 27 Southern Miss Pass (Martinez-Enurwa) 1st-10 26 Southern Miss Pass (Martinez-Eell) Touchdown 26 Southern Miss Pass (Martinez-Eell) Touchdown 26 Arkansas State Pass (Martinez-Abdullah) 1st-10 26 Arkansas State Pass (Martinez-Abdullah) 1st-10 26 Arkansas State Pass (Martinez-Abdullah) 1st-10 26 Arkansas State Pass (Martinez-Long) 1st-10 26 Arkansas State Pass (Martinez-Long) 1st-10 27 UCLA Run (Abdullah) 1st-10 28 Arkansas State KOR (Bell) 1st-10 29 Arkansas State Pass (Martinez-Reed) 1st-10 21 Southern Miss Pas	36	Southern Miss	Pass (Martinez-Turner)	1st-10
28 Arkansas State KOR (Bell) 1st-10 27 Arkansas State Run (Martinez) 1st-10 27 Southern Miss Pass (Martinez-Enunwa) 1st-10 26 Southern Miss Pass (Martinez-Bell) Touchdown 26 Southern Miss Pass (Martinez-Bell) Touchdown 26 Southern Miss Pass (Martinez-Venas) 1st-10 26 Arkansas State Run (Abdullah) 1st-10 26 Arkansas State Pass (Martinez-Abdullah) 1st-10 26 Arkansas State Pass (Martinez-Bell) TD 26 Arkansas State Pass (Martinez-Dell) TD 27 UCLA Run (Abdullah) 1st-10 26 Arkansas State Pass (Martinez-Long) 1st-10 23 Arkansas State Pass (Martinez-Long) 1st-10 24 Southern Miss PG (Abdullah) 1st-10 22 Arkansas State PR (Abdullah) 1st-10 23 Arkansas State PR (Abdullah) <		Southern Miss	KOR (Marlowe)	1st-10
27 Arkansas State Run (Martinez) 1st-10 27 Southern Miss Pass (Martinez-Eunuwa) 1st-10 26 Southern Miss Pass (Martinez-Bell) Touchdown 26 Southern Miss Pass (Martinez-Evans) 1st-10 26 Arkansas State Pass (Martinez-Evans) 1st-10 26 Arkansas State Pass (Martinez-Abullah) 1st-10 26 Arkansas State Pass (Martinez-Abullah) 1st-10 26 Arkansas State Pass (Martinez-Bell) TD 25 UCLA Run (Abdullah) 1st-10 24 Southern Miss Pass (Martinez-Long) 1st-10 23 Arkansas State KOR (Bell) 1st-10 24 Southern Miss Pass (Martinez-Reed) 1st-10 25 UCLA Run (Abdullah) 1st-10 24 Southern Miss PAS (Martinez-Reed) 1st-10 21 Arkansas State Pass (Martinez-Reed) 1st-10 22 Arkansas State Pas (Martinez-Reed) 1st-10 21 Arkansas State Pas (Martinez-Reed) 1st-10 20 Southern Miss KOR (Bell) 1st-10		Southern Miss	Pass (Martinez-Osborne)	Touchdown
27 Southern Miss Pass (Martinez-Enunwa) 1st-10 26 Southern Miss Pass (Martinez-Evans) 1st-10 26 Southern Miss Pass (Martinez-Evans) 1st-10 26 Arkansas State Run (Abdullah) 1st-10 26 Arkansas State Pass (Martinez-Bell) TD 26 Arkansas State Pass (Martinez-Bell) TD 26 Arkansas State Pass (Martinez-Bell) TD 27 UCLA Run (Abdullah) 1st-10 28 Arkansas State Pass (Martinez-Long) 1st-10 29 Arkansas State KOR (Bell) 1st-10 21 Southern Miss Pass (Martinez-Reed) 1st-10 22 Arkansas State Pass (Martinez-Reed) 1st-10 21 Arkansas State Pass (Martinez-Reed) 1st-10 22 Arkansas State Pass (Martinez-Reed) 1st-10 21 Arkansas State PR (Abdullah) 1st-10 22 Arkansas State PR (Martinez-Reed) 1st-10 23 Arkansas State PR (Abdullah) 1st-10 24 Southern Miss KOR (Bell) 1st-10		Arkansas State	KOR (Bell)	1st-10
26 Southern Miss Pass (Martinez-Bell) Touchdown 26 Southern Miss Pass (Martinez-Evans) 1st-10 26 Arkansas State Run (Abdullah) 1st-10 26 Arkansas State Pass (Martinez-Abdullah) 1st-10 26 Arkansas State Pass (Martinez-Long) 1st-10 27 UCLA Run (Abdullah) 1st-10 28 Arkansas State KOR (Bell) 1st-10 29 Arkansas State Pass (Martinez-Reed) 1st-10 20 Arkansas State Pass (Martinez-Reed) 1st-10 21 Arkansas State Pass (Martinez-Reed) 1st-10 20 Southern Miss KOR (Bell) 1st-10	27	Arkansas State	Run (Martinez)	1st-10
26 Southern Miss Pass (Martinez-Evans) 1st-10 26 Arkansas State Run (Abdullah) 1st-10 26 Arkansas State Pass (Martinez-Abdullah) 1st-10 25 UCLA Run (Abdullah) 1st-10 24 Southern Miss Pass (Martinez-Long) 1st-10 23 Arkansas State KOR (Bell) 1st-10 24 Southern Miss Pass (Martinez-Reed) 1st-10 21 Southern Miss Pass (Martinez-Reed) 1st-10 22 Arkansas State Pass (Martinez-Reed) 1st-10 21 Arkansas State PR (Abdullah) 1st-10 22 Arkansas State PR (Mathenz-Reed) 1st-10 20 Southern Miss KOR (Bell) 1st-10		Southern Miss	Pass (Martinez-Enunwa)	1st-10
26 Arkansas State Run (Abdullah) 1st-10 26 Arkansas State Pass (Martinez-Abdullah) 1st-10 26 Arkansas State Pass (Martinez-Abdullah) TD 26 Arkansas State Pass (Martinez-Bell) TD 25 UCLA Run (Abdullah) 1st-10 24 Southern Miss Pass (Martinez-Long) 1st-10 23 Arkansas State KOR (Bell) 1st-10 21 Southern Miss PR (Abdullah) 1st-10 22 Arkansas State Pass (Martinez-Reed) 1st-10 21 Arkansas State Pass (Martinez-Reed) 1st-10 21 Arkansas State PR (Abdullah) 1st-10 20 Southern Miss KOR (Bell) 1st-10		Southern Miss	Pass (Martinez-Bell)	Touchdown
26 Arkansas State Pass (Martinez-Abdullah) 1st-10 26 Arkansas State Pass (Martinez-Abdullah) TD 25 UCLA Run (Abdullah) 1st-10 24 Southern Miss Pass (Martinez-Long) 1st-10 23 Arkansas State KOR (Bell) 1st-10 21 Southern Miss P Rs (Martinez-Reed) 1st-10 22 Arkansas State Pass (Martinez-Reed) 1st-10 21 Arkansas State P Rs (Martinez-Reed) 1st-10 21 Arkansas State P Rs (Martinez-Reed) 1st-10 21 Arkansas State P R (Abdullah) 1st-10 20 Southern Miss KOR (Bell) 1st-10		Southern Miss	Pass (Martinez-Evans)	1st-10
26 Arkansas State Pass (Martinez-Bell) TD 25 UCLA Run (Abdullah) 1st-10 24 Southern Miss Pass (Martinez-Long) 1st-10 23 Arkansas State KOR (Bell) 1st-10 21 Southern Miss PR (Abdullah) 1st-10 22 Arkansas State Pass (Martinez-Reed) 1st-10 21 Arkansas State PR (Abdullah) 1st-10 21 Southern Miss KOR (Bell) 1st-10		Arkansas State	Run (Abdullah)	1st-10
25 UCLA Run (Abdullah) 1st-10 24 Southern Miss Pass (Martinez-Long) 1st-10 23 Arkansas State KOR (Bell) 1st-10 21 Southern Miss PR (Abdullah) 1st-10 22 Arkansas State Pass (Martinez-Reed) 1st-10 21 Arkansas State Pass (Martinez-Reed) 1st-10 21 Arkansas State PR (Abdullah) 1st-10 20 Southern Miss KOR (Bell) 1st-10				
24 Southern Miss Pass (Martinez-Long) 1st-10 23 Arkansas State KOR (Bell) 1st-10 21 Southern Miss PR (Abdullah) 1st-10 22 Arkansas State Pass (Martinez-Reed) 1st-10 21 Arkansas State Pass (Martinez-Reed) 1st-10 21 Arkansas State PR (Abdullah) 1st-10 20 Southern Miss KOR (Bell) 1st-10		Arkansas State	Pass (Martinez-Bell)	TD
23 Arkansas State KOR (Bell) 1st-10 21 Southern Miss PR (Abdullah) 1st-10 22 Arkansas State Pass (Martinez-Reed) 1st-10 21 Arkansas State PR (Abdullah) 1st-10 21 Arkansas State PR (Abdullah) 1st-10 20 Southern Miss KOR (Bell) 1st-10	25	UCLA		1st-10
21 Southern Miss PR (Åbdullah) 1st-10 22 Arkansas State Pass (Martinez-Reed) 1st-10 21 Arkansas State PR (Åbdullah) 1st-10 20 Southern Miss KOR (Bell) 1st-10		Southern Miss	Pass (Martinez-Long)	1st-10
22 Arkansas State Pass (Martinez-Reed) 1st-10 21 Arkansas State PR (Abdullah) 1st-10 20 Southern Miss KOR (Bell) 1st-10		Arkansas State		1st-10
21 Arkansas State PR (Abdullah) 1st-10 20 Southern Miss KOR (Bell) 1st-10		Southern Miss	PR (Abdullah)	1st-10
20 Southern Miss KOR (Bell) 1st-10		Arkansas State		1st-10
20 Southern Miss Run (Heard) 1st-10				1st-10
	20	Southern Miss	Run (Heard)	1st-10



YARDS	OPPONENT	PLAY	RESULT
100	Southern Miss	KOR (Lampley)	Touchdow
54	UCLA	Run (Franklin)	1st-10
49	UCLA	Pass (Hundley-Manfro)	Touchdow
36	UCLA	Run (Franklin)	1st-10
33	UCLA	Pass (Hundley-Lucien)	1st-10
31	UCLA	Pass (Hundley-Franklin)	1st-10
27	UCLA	Pass (Hundley-Fauria)	Touchdow
27	Arkansas State	KOR (Jackson)	1st- 10
26	Arkansas State	KOR (Jackson)	1st- 10
24	UCLA	Run (Franklin)	1st-10
24	UCLA	Pass (Hundley-Thigpen)	1st-10
24	UCLA	Pass (Hundley-Lucien)	1st-10
24	UCLA	IR (Abbott)	1st-10
24	Southern Miss	Pass (Campbell-Sullivan)	Touchdov
24	Arkansas State	KOR (Hayes)	1st-10
23	UCLA	Pass (Hundley-Thigpen)	1st-10
22	Arkansas State	Pass (Aplin-McCants)	1st-10
22	Arkansas State	PR (Hayes)	1st-10
21	Southern Miss	KOR (Sims)	1st-10
20	UCLA	KOR (Thigpen)	1st-10
20	UCLA	Run (Hundley)	1st-10
20	UCLA	KOR (James)	1st-10

GA.	ME-O	DENI	ING	DRIVES	

	[Nebraska	-]	[(Opponent]
Opponent	Pts.	1st Dwn	Yds	Pts.	1st Dwn	Yds
Southern Miss	7	1	69	0	2	36
UCLA	0	0	-6	0	3	62
Arkansas State	7	3	51	0	2	27

SECOND HALF-OPENING DRIVES

	[Nebraska	-]	[0	Opponent]
Opponent	Pts.	1st Dwn	Yds	Pts.	1st Dwn	Yds
Southern Miss	0	0	8	0	3	34
UCLA	0	0	8	3	2	24
Arkansas State	0	1	19	0	0	7



SCORING DRIVES

	Scoring	[Time	e]	[Play	s]		
Game	Drives	Total	Avg.	Total	Avg.	5 or less	1 or 0
Southern Miss	7	18:30	2:38	53	7.57	2	0
UCLA	6	9:19	1:33	34	5.67	3	0
Arkansas State	6	21:12	3:32	46	7.67	2	1
Idaho St.							
Wisconsin							
Ohio State							
Northwestern							
Michigan							
Michigan State							
Penn State							
Minnesota							
lowa							
B1G							
Totals	19	47:43	3:46	133	7.00	7	0
Opponents	11	25:36	2:44	80	7.27	4	3

NEBRASKA SCORING DRIVES

	[Dri	ive	-1			
Opponent	Plays	Yds	Time	Score	Qtr./Time	Play
Southern Miss	4	69	1:18	7-0	1st/13:42	Burkhead 57 yd. run
Southern Miss	10	85	3:06	14-0	1st/7:07	Bell 26 yd pass from Martinez
Southern Miss	11	59	3:52	21-14	2nd/9:16	J. Long 9 yd pass from Martinez
Southern Miss	5	77	0:34	28-17	2nd/1:03	S. Osborne 29 yd pass from Martinez
Southern Miss	7	77	2:35	35-17	3rd/7:36	Reed 18 yd pass from Martinez
Southern Miss	6	63	2:34	42-17	3rd/2:44	Heard 10 yd run
Southern Miss	10	75	5:16	49-20	4th/7:47	Abdullah 11 yd pass from Martinez
UCLA	6	75	2:08	7-7	1st/7:00	Abdullah 6 yd. run
UCLA	2	96	0:44	14-7	1st/2:24	Martinez 92 yd. run
UCLA	7	87	2:48	21-17	2nd/5:07	Abdullah 17 yd. run
UCLA	5	25	0:40	24-24	2nd/0:00	Maher 54 yd. FG
UCLA	9	36	2:33	27-27	3rd/7:45	Maher 43 yd. FG
UCLA	5	13	0:26	30-36	4th/1:38	Maher 40 yd. FG
Arkansas State	9	51	2:52	7-0	1st/9:55	Abdullah 1 yd. run
Arkansas State	5	67	2:06	14-0	1st/0:30	Bell 42 yd. pass from Martinez
Arkansas State	6	72	3:24	21-3	2nd/9:29	Bell 25 yd. pass from Martinez
Arkansas State	10	75	5:00	28-3	2nd/0:35	Abdullah 2 yd. run
Arkansas State	12	57	6:22	35-13	4th/12:50	Cross 2 yd. run
Arkansas State	4	43	1:28	42-13	4th/9:01	Martinez 18 vd. run

rkansas State rkansas State rkansas State	10 12 4	75 57 43	5:00 6:22 1:28	28-3 35-13 42-13	2nd/0:35 4th/12:50 4th/9:01	Abdullah 2 yd. run Cross 2 yd. run Martinez 18 yd. run	
				N			2
							1
						Y	3
				4			

OPPONENT SCORING DRIVES

5

[Dri	ve]				
Plays	Yds	Time	Score	Qtr./Time	Play
0	0	0:00	7-14	1st/6:54	Lampley 100 yd. kickoff return
11	73	4:41	14-14	2nd/13:09	Sullivan 24 yd. pass from Campbell
11	49	3:10	17-21	2nd/1:44	Acosta 45 yd. field goal
10	55	4:41	20-42	4th/13:134	Acosta 37 yd. field goal
1	27	0:06	7-0	1st/9:08	Fauria 27 yd. pass from Hundley
12	58	4:53	10-14	2nd/12:31	Fairbairn 35 yd. field goal
6	58	2:53	17-14	2nd/7:55	Fauria 4 yd. pass from Hundley
4	80	1:12	24-21	2nd/3:49	Manfro 49 yd. pass from Hundley
9	24	3:06	27-24	3rd/11:50	Fairbairn 22 yd field goal
0	0	0:00	29-27	4th/8:44	Jones safety
3	16	0:54	36-27	4th/2:13	Franklin 9 yd. pass from Hundley
9	59	2:24	3-21	2nd/13:00	Davis 31 yd. FG
0	1	0:00	10-28	3rd/13:01	Lee 1 yd. fumble recovery
4	0	0:53	13-28	4rd/4:19	Davis 32 yd. FG
	Plays 0 11 10 1 12 6 4 9 0 3 9 0 3 9 0	$\begin{array}{cccccccccccccccccccccccccccccccccccc$	Plays Yds Time 0 0 0:000 11 73 4:41 11 49 3:10 10 55 4:41 1 27 0:06 12 58 4:53 6 58 2:53 4 80 1:12 9 24 3:06 0 0 0:00 3 16 0:54 9 59 2:24 0 1 0:00	Plays Yds Time Score 0 0 0:00 7-14 11 73 4:41 14-14 11 49 3:10 17-21 10 55 4:41 20:42 1 27 0:06 7-0 12 58 4:53 10-14 6 58 2:53 17-14 4 80 1:12 24-21 9 24 3:06 27-24 0 0 0:02 29-27 3 16 0:54 36-27 9 59 2:24 3-21 0 1 0:00 10-28	Plays Yds Time Score Qtr./Time 0 0 0:00 7:14 1st/6:54 11 73 4:41 14:14 2nd/13:09 11 49 3:10 17-21 2nd/14:44 10 55 4:41 20:42 4th/13:134 1 27 0:06 7:0 1st/9:08 12 58 4:53 10:14 2nd/12:31 6 58 2:53 17:14 2nd/17:31 6 58 2:53 17:14 2nd/17:31 6 58 3:06 27:24 3rd/17:50 0 0 0:00 29:27 4th/8:11:50 0 0 0:00 29:27 4th/2:13 9 59 2:24 3:21 2nd/13:00 0 1 0:00 10:28 3rd/13:01

NEBRASKA POINTS OFF TURNOVERS

Game	TOs Gained	TDs	FG-FGA	Pts.	(NU Fumbles/Lost, INT)
Southern Miss	1 (1/1, 0 INT)	0	0-0	0	0 (0/0, 0 INT)
UCLA	1 (1/1, 0 INT)	0	0-0	0	2 (2/1, 1 INT)
Arkansas State	2 (2/1, 1 INT)	1	0-0	7	4 (5/4, 0 INT)
Totals	4 (4/3 F/L, 1 INT)	1	0-0	7	6 (7/5 F/L, 1 INT)
Opponents	6 (7/5 F/L, 1 INT)	2	2-2	20	4(4/3 F/L, 1 INT)

STARTING FIEI	D POSITION*		
	NU Avg. Start	Opp. Avg. Start	NU lead
	(yards/drives/in 20/past 50)	(yards/drives/in 20/past 50)	
Southern Miss	30.5 (336/11/2/0)	32.9 (362/11/0/1)	-2.4
UCLA	22.1 (375/17/7/1)	37.5 (638/17/2/4)	-15.4
Arkansas State	28.3 (311/11/4/1)	30.6 (367/12/1/2)	2.3
Totals	26.2 (1022/39/13/2)	34. 2 (1367/40/3/7	-8.0
*does not include drives	with time of 0:00 (ie, defensive and specia	I teams touchdowns, end of half turnovers, o	vertime, etc.)
PENALTY NUN	IBERS		
	NU PenYds.	Opp. PenYds	
Southern Miss	2-30	4-35	
UCLA	7-60	11-126	
Arkansas State	4-34	6-39	

UCLA	7-60	11-126	
Arkansas State	4-34	6-39	
Idaho State			
Wisconsin			
Ohio State			
Northwestern			
Michigan			
Michigan State			
Penn State			
Minnesota			
lowa			
Totals (Avg/Penalty)	13-124 (9.5)	21-200 (9.5)	
Avg/G	4.3-41.3	7.0-66.7	



Individual Career/Season Superlatives

None

None

354 vs. Southern Miss

SEASON AND CAREER, MOST PASSING YARDS 2012

Player
Taylor Martinez
Brion Carnes
Rex Burkhead
* Indicator touchdown pace

-Indicates touchdown pass

Ameer Abdullah

Stanley Jean-Baptiste

Taariq Allen

Kenny Bell

Ben Cotton

Tyler Evans

Jake Long

Quincy Enunwa

Braylon Heard

Tim Marlowe

Kyler Reed

Jamal Turner

Steven Osborne

Tyler Wullenwaber

dicates touchdown scored

Rex Burkhead

Player

SEASON AND CAREER, MOST RECEIVING YARDS

2012 39 vs. Southern Miss; vs. Arkansas St. 3 vs. Arkansas State None 108 at UCLA None 6 vs. Arkansas State 26 vs. Southern Miss 70 vs. Southern Miss -3 at UCLA 41 vs. Southern Miss None 36 vs. Southern Miss 57 vs. Southern Miss 46 vs. Southern Miss 8 vs. Southern Miss

167 vs. Arkansas State

7 vs. Southern Miss

68 vs. Southern Miss

66 vs. Arkansas State

56 vs. Arkansas State

15 vs. Southern Miss

4 vs. Southern Miss

Career

same

None

None

None

112 at UCLA

6 at UCLA

SEASON AND CAREER, MOST RUSHING YARDS 2012

Player Ameer Abdullah Kenny Bell Rex Burkhead Imani Cross Brion Carnes Braylon Heard Tim Marlowe Mike Marrow Taylor Martinez Kyler Reed Jamal Turner C.J. Zimmerer

*Indicates touchdown scored Player

Zaire Anderson Jason Ankrah Justin Blatchford Joseph Carter . Will Compton Corey Cooper Aaron Curry Jase Dean Ciante Evans Sean Fisher Andrew Green Charles Jackson Harvey Jackson Justin Jackson Stanley Jean-Baptiste Eric Martin Cameron Meredith Josh Mitchell Avery Moss . Courtney Osborne Thaddeus Randle Chase Rome Trevor Roach David Santos Mohammed Seisay P.J. Smith Daimion Stafford Baker Steinkuhler Graham Stoddard Alonzo Whaley Kevin Williams

None 3 at UCLA 12 vs. USM; at UCLA 4 vs. Arkansas State 1 vs. Southern Miss same None 7 vs. Arkansas State 4 vs. Arkansas State 7 at UCLA 1 vs. So. Miss; vs. Arkansas St. same 4 vs. Arkansas State None 4 at UCLA 1 vs. Arkansas State 8 at UCLA 7 vs. Arkansas State 1 vs. So. Miss; vs. Arkansas St same None 4 at UCLA 3 vs. Southern Miss None 3 vs. Arkansas State same 2 vs. Arkansas State same 9 vs. Arkansas State 8 vs. Southern Miss; at UCLA 8 vs. Southern Miss None 6 vs. Southern Miss

Tackles (2012)

3 vs. Arkansas State

4 vs. Southern Miss; at UCLA 5 vs. Iowa 3 3x., last vs. Fresno State, 2011 3 at Wyoming, 2011; at UCLA 15 vs. Fresno State, 2011 same 3 vs. Florida Atlantic, 2009 same 9 vs. Iowa State, 2009 10 vs. Penn State, 2011 4 at Minnesota, 2011; vs. Arkansas State 1 vs. Florida Atlantic, 2009; vs NW, 2011 same 6 at Washington, 2010 10 at Iowa State, 2010 same 7 at Iowa State, 2010 5 at Wyoming, 2011 2 at Wisconsin, 2011: at Michigan, 2011 7 vs. Chattanooga, 2011 11 vs. Texas, 2010 11 vs. Fresno State, 2011 9 vs. Northwestern, 2011 3; 3x, last vs. Fresno State, 2011 same 1 at UCLA; vs. Arkansas State same

Career same 82 at Minnesota, 2011 170 at Wyoming, 2011 same -6 vs. Chattanooga, 2011 same 39 vs. Michigan State, 2011 same 241 at Kansas State, 2010 5 vs. Penn State, 2011 same same

Career

19 vs. Chattanooga, 2011

30 vs. Colorado, 2010

7 vs. Chattanooga, 2011

59 vs. Ohio State, 2011

1 vs. Chattanooga, 2011

44 vs. Northwestern, 2011

79 at Kansas State, 2010

84 at Wisconsin, 2011

36 vs. Northwestern, 2011

93 vs. Iowa, 2011

Same

Career

same

same

same

same

same

same

same

SEASON AND CAREER, LONGEST PASS

2012	
42* vs. Arkansas State (Bell)	
None	
None	

Career 79* at Kansas State, 2010 (Reed) 19 vs. Chattanooga, 2011 (Turner) 26* vs. Colorado, 2010 (Kinnie)

Career

SEASON AND CAREER, LONGEST CATCH

2012
26 vs. Arkansas State (Martinez)
3 vs. Arkansas State (Martinez)
None
42* vs. Arkansas State (Martinez)
None
6 vs. Arkansas State (Martinez)
vs. Southern Miss (Martinez)
27 vs. Southern Miss (Martinez)
-3 at UCLA (Martinez)
24 vs. Southern Miss (Martinez)
None
29* vs. Southern Miss (Martinez)
22 vs. Arkansas State (Martinez)
36 vs. Southern Miss (Martinez)
8 vs. Southern Miss (Martinez)

same same 7 vs. Chattanooga, 2011 (Martinez) 50 vs. Washington, 2011 (Martinez) 31 vs. Western Kentucky, 2010 (Martinez) 28 at Wisconsin, 2011 (Martinez) same 36* vs. Ohio State, 2011 (Martinez) 1 vs. Chattanooga, 2011 (Martinez) same 15* three time same 79* at Kansas State, 2010 (Martinez) 43 vs. Fresno State, 2011 (Martinez) same

SEASON AND CAREER, LONGEST RUN

2012 45 vs. Arkansas State 7 vs. Southern Miss 57* vs. Southern Miss 44 vs. Arkansas State None 20 vs. Southern Miss None 7 vs. Southern Miss 92* at UCLA None 6 at UCLA 4 vs. Southern Miss

Career same 82* at Minnesota, 2011 same same -6 vs. Chattanooga, 2011 25 vs. Washington, 2011 39 vs. Michigan State, 2011 same same 5 vs. Penn State, 2011 same same

TFL (2012)	Career	Sacks (2012)	Career
None	same	None	same
1 vs. Southern Miss; at UCLA	1 5x, last at UCLA	1.0 vs. Southern Miss; at UCLA	1.0 vs. 3x last at UCLA
None	same	None	same
1 vs. Southern Miss; at UCLA	same	1.0 at UCLA	same
1 vs. USM; at UCLA; vs. Ark. St.	1, 12 times, last vs. Arkansas State	1.0 at UCLA	1.0 vs. Kansas, 2010; at UCLA
1 vs. Southern Miss	same	None	same
None	same	None	same
None	same	None	same
None	1 vs. Iowa, 2011	None	same
None	1 5x, last vs. Ohio State, 2011	None	1.0 at Baylor, 2009
1 at UCLA	2 vs. Michigan State, 2011	1 at UCLA	1.0 at UCLA
None	same	None	same
None	same	None	same
None	same	None	same
None	same	None	same
1 vs. Arkansas State	2 vs. Michigan State, 2011	1.0 vs. Arkansas State	2.0 vs. Michigan State, 2011
1 vs. Southern Miss; at UCLA	2 4x, last at UTC, 2011	1.0 at UCLA	2.0 vs. Chattanooga, 2011
1 vs. Southern Miss	same	1 vs. Southern Miss	same
None	same	None	same
None	2 at Iowa State, 2010	None	1.0 vs. Missouri, 2010
1 vs. Arkansas State	1 at Wyoming, 2011; vs. Arkansas State	None	1.0 at Wyoming, 2011
1 vs. Southern Miss	1 vs. Ohio State, 2011; vs. USM, 2012	None	1.0 vs. Ohio State, 2011
None	2 vs. Chattanooga, 2011	None	same
None	same	None	same
None	same	None	same
2 vs. Arkansas State	same	1.0 vs. Arkansas State	same
None	2 at Michigan, 2011	None	0.5 at Michigan, 2011
2 vs. Southern Miss	2 3x, last vs. USM, 2012	0.5 vs. Southern Miss	1.5 vs. Idaho, 2010
None	same	None	same
1 vs. Southern Miss	2 at Michigan, 2011	None	same
None	same	None	same

Nebraska Statistical Highs and Lows



	Highs and Lows	
NEBRASKA TOTALS	HIGHS	LOWS
Points Scored	49 (Southern Miss)	30 (UCLA)
First Downs	33 (Southern Miss)	20 (UCLA)
Rushing Attempts	59 (Arkansas State) 347 (Arkansas State)	36 (UCLA)
Rushing Yards Passes Attempted	34 (Southern Miss)	260 (UCLA) 14 (Arkansas State)
Passes Completed	26 (Southern Miss)	13 (Arkansas State)
Had Intercepted	1 (UCLA)	0 (Southern Miss, Arkansas State)
Passing Yards	354 (Southern Miss)	179 (UCLA)
Total Plays	79 (Southern Miss)	67 (UCLA)
Total Yards Possession Time	632 (Southern Miss) 34:36 (Arkansas State)	439 (UCLA) 22:20 (UCLA)
Fumbles	5 (Arkansas State)	0 (Southern Miss)
Fumbles Lost	4 (Arkansas State)	0 (Southern Miss)
Turnovers	4 (Arkansas State)	0 (Southern Miss)
Turnover Margin	+1 (Southern Miss)	-2 (Arkansas State)
Penalties	7 (UCLA)	2 (Southern Miss)
Yards Penalized Sacks By-Yards Lost	60 (UCLA) 3-17 (Southern Miss); 3-13 (UCLA); 3-12 (Arkansas State)	30 (Southern Miss) 3-17 (Southern Miss); 3-13 (UCLA); 3-12 (Arkansas State)
Team Tackles for Loss-Yards	11-30 (Southern Miss), 5-13 (OCLA), 5-12 (Arkansas State)	6-15 (Arkansas State)
OPPONENT TOTALS	HIGHS	LOWS
Points Scored	36 (UCLA)	13 (Arkansas State)
First Downs	26 (UCLA)	17 (Arkansas State)
Rushing Attempts	56 (UCLA)	37 (Arkansas State)
Rushing Yards	344 (UCLA)	148 (Arkansas State)
Passes Attempted	38 (UCLA)	19 (Southern Miss)
Passes Completed Had Intercepted	22 (UCLA)	7 (Southern Miss) 0 (Southern Miss, UCLA)
Passing Yards	1 (Arkansas State) 309 (UCLA)	75 (Southern Miss)
Total Plays	94 (UCLA)	66 (Southern Miss)
Total Yards	653 (UCLA)	260 (Southern Miss)
Possession Time	37:40 (UCLA)	25:24 (Arkansas State)
Fumbles Fumbles Lost	2 (Arkansas State) 1 (Southern Miss, UCLA, Arkansas State)	1 (Southern Miss, UCLA)
Turnovers	2 (Arkansas State)	1 (Southern Miss, UCLA) 1 (Southern Miss, UCLA)
Turnover Margin	+2 (Arkansas State)	-1 (Southern Miss)
Penalties	11 (UCLA)	4 (Southern Miss)
Yards Penalized	126 (UCLA)	35 (Southern Miss)
Sacks By-Yards Lost	2-18 (UCLA); 2-32 (Arkansas State)	1-8 (Southern Miss)
Team Tackles for Loss-Yards Lost	9-38 (UCLA)	4-25 (Arkansas State)
NEBRASKA INDIVIDUAL HIGHS	20. Among Abdullah un Adungan Chata	
Most Rushing Attempts Most Net Rushing Yards		
Longest TD Run		
Longest Dup, No TD		
Most Pass Attempts		
Most Pass Attempts Most Completed Passes		
Most Pass Attempts Most Completed Passes Most Passing Yards		
Most Pass Attempts Most Completed Passes . Most Passing Yards Longest TD Pass Longest Pass, No TD		inez to Bell at UCLA
Most Pass Attempts Most Completed Passes Most Passing Yards Longest TD Pass Longest Pass, No TD Most Pass Receptions		inez to Bell at UCLA
Most Pass Attempts Most Completed Passes Most Passing Yards Longest TD Pass Longest Pass, No TD Most Pass Receptions Most Receiving Yards		inez to Bell at UCLA
Most Pass Attempts Most Completed Passes Most Passing Yards Longest TD Pass Longest Pass, No TD Most Pass Receptions Most Receiving Yards Most TD Receptions		inez to Bell at UCLA
Most Pass Attempts Most Completed Passes Most Passing Yards Longest TD Pass Longest Pass, No TD Most Pass Receptions Most Receiving Yards Most TD Receptions Most Total Offense Attempts	 	
Most Pass Attempts Most Completed Passes Most Passing Yards Longest TD Pass Longest Pass, No TD Most Pass Receptions Most Receiving Yards Most TD Receptions Most Total Offense Attempts		
Most Pass Attempts Most Completed Passes Longest TD Pass Longest TD Pass Most Pass Receptions Most Receiving Yards Most TD Receptions Most TD Receptions Most Total Offense Attempts Most Total Offense Yards		
Most Pass Attempts Most Completed Passes Most Passing Yards Longest TD Pass Longest Pass, No TD Most Pass Receptions Most Receiving Yards Most TD Receptions Most Total Offense Attempts Most Total Offense Yards Most All-Purpose Yards Most All-Purpose Yards Most Touchdowns Scored	 	sing)
Most Pass Attempts Most Completed Passes Most Passing Yards Longest TD Pass Longest Pass, No TD Most Pass Receptions Most Total Offense Yards Most Total Offense Yards Most Total Offense Yards Most All-Purpose Attempts Most All-Purpose Yards Most Touchdowns Scored Most Field Goals Attempted	 	sing)
Most Pass Attempts	 	sing)
Most Pass Attempts Most Completed Passes	 	sing)
Most Pass Attempts Most Completed Passes Longest TD Pass Longest TD Pass Most Pass Receptions Most Receiving Yards Most TD Receptions Most Total Offense Attempts Most Total Offense Yards Most All-Purpose Attempts Most All-Purpose Attempts Most Touchdowns Scored Most Field Goals Made	 	sing)
Most Pass Attempts	 	sing)
Most Pass Attempts	 	sing)
Most Pass Attempts Most Completed Passes Most Completed Passes Longest TD Pass Longest Pass, No TD Most Pass Receptions Most TD Receptions Most TOtal Offense Attempts Most Total Offense Attempts Most All-Purpose Attempts Most All-Purpose Attempts Most All-Purpose Yards Most Field Goals Attempted Most Field Goals Made Longest Field Goal Made Longest Interception TD Return Longest Interception TD Return Longest Fumble TD Return	 34; Taylor Martinez vs. Southern Miss 26; Taylor Martinez vs. Southern Miss 354; Taylor Martinez vs. Southern Miss 42; Taylor Martinez to Kenny Bell vs. Arkansas State 36; Taylor Martinez to Jamal Turner vs. Southern Miss; Marti 6; Quincy Enunwa vs. Southern Miss; Kenny Bell at UCLA 108; Kenny Bell at UCLA 2; Kenny Bell vs. Arkansas State 44; Taylor Martinez at UCLA 364; Taylor Martinez vs. Southern Miss (10 rushing, 354 pass 35; Ameer Abdullah vs. Arkansas State 23; Ameer Abdullah vs. Arkansas State 23; Ameer Abdullah at UCLA, vs. Arkansas State 36; Brett Maher at UCLA 36; Brett Maher at UCLA 54; Brett Maher at UCLA 54; Brett Maher at UCLA (17, J. Smith vs. Arkansas State (17, J. Smith vs. Arkansas State (17, J. Smith vs. Arkansas State 	sing)
Most Pass Attempts	 34; Taylor Martinez vs. Southern Miss 26; Taylor Martinez vs. Southern Miss 354; Taylor Martinez vs. Southern Miss 42; Taylor Martinez to Kenny Bell vs. Arkansas State 36; Taylor Martinez to Jamal Turner vs. Southern Miss; Martii 6; Quincy Enunwa vs. Southern Miss; Kenny Bell at UCLA 108; Kenny Bell at UCLA 2; Kenny Bell vs. Arkansas State 44; Taylor Martinez at UCLA 364; Taylor Martinez at UCLA 364; Taylor Martinez vs. Southern Miss (10 rushing, 354 pass 35; Ameer Abdullah vs. Arkansas State 2; Ameer Abdullah vs. Arkansas State 2; Ameer Abdullah vs. Arkansas State 2; Ameer Abdullah at UCLA, vs. Arkansas State 3; Brett Maher at UCLA 3; Brett Maher at UCLA 54; Brett Maher at UCLA 	sing)
Most Pass Attempts	 34; Taylor Martinez vs. Southern Miss 26; Taylor Martinez vs. Southern Miss 354; Taylor Martinez to Kenny Bell vs. Arkansas State 36; Taylor Martinez to Jamal Turner vs. Southern Miss; Marti 42; Taylor Martinez to Jamal Turner vs. Southern Miss; Marti 6; Quincy Enunwa vs. Southern Miss; Kenny Bell at UCLA 108; Kenny Bell vs. Arkansas State 44; Taylor Martinez at UCLA 364; Taylor Martinez vs. Southern Miss (10 rushing, 354 pass 35; Ameer Abdullah vs. Arkansas State 2; Kenny Bell vs. Arkansas State 36; Taylor Martinez vs. Southern Miss (10 rushing, 354 pass 35; Ameer Abdullah vs. Arkansas State 2; Ameer Abdullah vs. Arkansas State 3; Brett Maher at UCLA 3; Brett Maher at UCLA 54; Brett Maher at UCLA 54; Brett Maher at UCLA 1; PJ. Smith vs. Arkansas State None None 	sing)
Most Pass Attempts	 34; Taylor Martinez vs. Southern Miss 26; Taylor Martinez vs. Southern Miss 354; Taylor Martinez vs. Southern Miss 42; Taylor Martinez to Kenny Bell vs. Arkansas State 36; Taylor Martinez to Jamal Turner vs. Southern Miss; Martii 6; Quincy Enunwa vs. Southern Miss; Kenny Bell at UCLA 108; Kenny Bell at UCLA 2; Kenny Bell vs. Arkansas State 44; Taylor Martinez at UCLA 364; Taylor Martinez at UCLA 364; Taylor Martinez vs. Southern Miss (10 rushing, 354 pass 35; Ameer Abdullah vs. Arkansas State 2; Ameer Abdullah vs. Arkansas State 2; Ameer Abdullah vs. Arkansas State 2; Ameer Abdullah at UCLA, vs. Arkansas State 3; Brett Maher at UCLA 3; Brett Maher at UCLA 54; Brett Maher at UCLA 	sing)
Most Pass Attempts	 34; Taylor Martinez vs. Southern Miss 26; Taylor Martinez vs. Southern Miss 354; Taylor Martinez vs. Southern Miss 42; Taylor Martinez to Kenny Bell vs. Arkansas State 36; Taylor Martinez to Jamal Turner vs. Southern Miss; Marti 6; Quincy Enunwa vs. Southern Miss; Kenny Bell at UCLA 108; Kenny Bell at UCLA 2; Kenny Bell vs. Arkansas State 44; Taylor Martinez at UCLA 364; Taylor Martinez vs. Southern Miss (10 rushing, 354 pass 35; Ameer Abdullah vs. Arkansas State 23; Ameer Abdullah vs. Arkansas State 23; Ameer Abdullah vs. Arkansas State 35; Ameer Abdullah vs. Arkansas State 364; Taylor Martinez vs. Southern Miss (10 rushing, 354 pass 35; Ameer Abdullah vs. Arkansas State 23; Ameer Abdullah vs. Arkansas State 24; Brett Maher at UCLA 36; Brett Maher at UCLA 54; Brett Maher at UCLA 1; P.J. Smith vs. Arkansas State None None None None None 	sing)
Most Pass Attempts	 34; Taylor Martinez vs. Southern Miss 26; Taylor Martinez vs. Southern Miss 354; Taylor Martinez to Southern Miss 42; Taylor Martinez to Jamal Turner vs. Southern Miss; Marti 6; Quincy Enunwa vs. Southern Miss; Kenny Bell at UCLA 108; Kenny Bell vs. Arkansas State 44; Taylor Martinez at UCLA 364; Taylor Martinez vs. Southern Miss (10 rushing, 354 pass 35; Ameer Abdullah vs. Arkansas State 2; Kenny Bell vs. Arkansas State 364; Taylor Martinez vs. Southern Miss (10 rushing, 354 pass 35; Ameer Abdullah vs. Arkansas State 2; Ameer Abdullah vs. Arkansas State 3; Brett Maher at UCLA 3; Brett Maher at UCLA 54; Brett Maher at UCLA 54; Brett Maher at UCLA 1; P.J. Smith vs. Arkansas State None None 21; Ameer Abdullah vs. Southern Miss, vs. Arkansas State 	sing)
Most Pass Attempts	 34; Taylor Martinez vs. Southern Miss 26; Taylor Martinez vs. Southern Miss 354; Taylor Martinez to Kenny Bell vs. Arkansas State 36; Taylor Martinez to Jamal Turner vs. Southern Miss; Marti 42; Taylor Martinez to Jamal Turner vs. Southern Miss; Kenny Bell at UCLA 108; Kenny Bell vs. Arkansas State 44; Taylor Martinez at UCLA 364; Taylor Martinez vs. Southern Miss (10 rushing, 354 pass 35; Ameer Abdullah vs. Arkansas State 2; Kenny Bell vs. Arkansas State 44; Taylor Martinez vs. Southern Miss (10 rushing, 354 pass 35; Ameer Abdullah vs. Arkansas State 2; Ameer Abdullah vs. Arkansas State 3; Brett Maher at UCLA 3; Brett Maher at UCLA 54; Brett Maher at UCLA 54; Brett Maher at UCLA 54; Brett Maher at UCLA 1; PJ. Smith vs. Arkansas State None None None None Anne 41; Kenny Bell at UCLA 41; Kenny Bell at UCLA 41; Kenny Bell at UCLA 	sing)
Most Pass Attempts	 34; Taylor Martinez vs. Southern Miss 26; Taylor Martinez vs. Southern Miss 354; Taylor Martinez to Seuthern Miss 42; Taylor Martinez to Jamal Turner vs. Southern Miss; Marti 6; Quincy Enunwa vs. Southern Miss; Kenny Bell at UCLA 108; Kenny Bell vs. Arkansas State 44; Taylor Martinez at UCLA 364; Taylor Martinez vs. Southern Miss (10 rushing, 354 pass 35; Ameer Abdullah vs. Arkansas State 23; Ameer Abdullah vs. Arkansas State 2; Kenny Bell vs. Arkansas State 364; Taylor Martinez vs. Southern Miss (10 rushing, 354 pass 35; Ameer Abdullah vs. Arkansas State 23; Ameer Abdullah vs. Arkansas State 24; Brett Maher at UCLA 54; Brett Maher at UCLA 55; Ameer Abdullah vs. Southern Miss, vs. Arkansas State None None Alt; Kenny Bell at UCLA (2 returns) 70; Kenny Bell at UCLA (39.3 avg.) 	sing)
Most Pass Attempts	 34; Taylor Martinez vs. Southern Miss 26; Taylor Martinez vs. Southern Miss 354; Taylor Martinez to Seuthern Miss 42; Taylor Martinez to Kenny Bell vs. Arkansas State 36; Taylor Martinez to Jamal Turner vs. Southern Miss; Kenny Bell at UCLA 108; Kenny Bell at UCLA 2; Kenny Bell vs. Arkansas State 44; Taylor Martinez at UCLA 364; Taylor Martinez vs. Southern Miss (10 rushing, 354 pass 35; Ameer Abdullah vs. Arkansas State 23; Ameer Abdullah vs. Arkansas State 23; Ameer Abdullah at UCLA, vs. Arkansas State 2; Ameer Abdullah at UCLA 3, Brett Maher at UCLA 54; Brett Maher at UCLA 21; Ameer Abdullah vs. Arkansas State 22] Ameer Abdullah vs. Arkansas State 23; Ameer Abdullah tuCLA, vs. Arkansas State 24; Brett Maher at UCLA 54; Brett Maher at UCLA 55 56 57 57	sing)

Nebraska Statistical Highs and Lows

EBRASKA INDIVIDUAL HIGHS(CONTINUED) ost Total Tackles
ost Solo Tackles 8; Will Compton, P.J. Smith at UCLA ost Tackles for Loss 2; Baker Steinkuhler vs. Southern Miss (5 yards); P.J. Smith vs. Arkansas State (3 yards) ost Yards Lost 12; Will Compton vs. Southern Miss (1 TFL) ost Quarterback Sacks 10; Five Players ost Yards Lost 12; Will Compton vs. Southern Miss (1.0 sacks) ost Pass Breakups 2; Daimion Stafford, Josh Mitchell, Ciante Evans at UCLA ost Blocked Punts None ost Blocked PAT None ost Yards Rushing 217; Johnathan Franklin (UCLA) ost Yards Rushing 217; Johnathan Franklin (UCLA) ost Yards Rushing 26; Johnathan Franklin (UCLA) ost Yards Rushing 33; Brett Hundley (UCLA) ost Passing Attempts 33; Brett Hundley (UCLA) ost Pass Completions 21; Brett Hundley (UCLA) ost Yards Rushing 21; Brett Hundley (UCLA) ost Yards Rushing 33; Brett Hundley (UCLA) ost Pass Receiving 37; J.D. McKissic (Arkansas State) ost Yards Paster 73; J.D. McKissic (Arkansas State)
ost Tackles for Loss 2; Baker Steinkuhler vs. Southern Miss (5 yards); PJ. Smith vs. Arkansas State (3 yards) ost Yards Lost 12; Will Compton vs. Southern Miss (1 TFL) ost Quarterback Sacks 1.0; Five Players ost Pass Breakups 2; Daimion Stafford, Josh Mitchell, Ciante Evans at UCLA ost Blocked Field Goals None ost Blocked PAT None ost Yards Rushing 217; Johnathan Franklin (UCLA) ost Rasing Attempts 26; Johnathan Franklin (UCLA) ost Passing Attempts 305; Brett Hundley (UCLA) ost Pass Completions 31; Brett Hundley (UCLA) ost Pass Completions 21; Brett Hundley (UCLA) ost Pass Receiptions 8; J.D. McKissic (Arkansas State) ost Pass Receiptions 73; J.D. McKissic (Arkansas State)
ost Yards Lost 12; Will Compton vs. Southern Miss (1 TFL) ost Quarterback Sacks 1.0; Five Players ost Yards Lost 12; Will Compton vs. Southern Miss (1.0 sacks) ost Pass Breakups 2; Daimion Stafford, Josh Mitchell, Ciante Evans at UCLA ost Blocked Field Goals None ost Blocked Punts None ost Blocked PAT None ost Roked PAT None ost Yards Rushing 217; Johnathan Franklin (UCLA) ost Rashing Attempts 26; Johnathan Franklin (UCLA) ost Passing 305; Brett Hundley (UCLA) ost Pass Completions 21; Brett Hundley (UCLA) ost Pass Receptions 21; Brett Hundley (UCLA) ost Pass Receptions 21; John Kissic (Arkansas State) ost Pass Receiving 73; J.D. McKissic (Arkansas State) ost Yards Receiving 73; J.D. McKissic (Arkansas State)
ost Quarterback Sacks
ost Yards Lost 12; Will Compton vs. Southern Miss (1.0 sacks) ost Pass Breakups 2; Daimion Stafford, Josh Mitchell, Ciante Evans at UCLA ost Blocked Field Goals None ost Blocked Punts None ost Blocked Part None ost Blocked PAT None PPONENT INDIVIDUAL HIGHS 217; Johnathan Franklin (UCLA) ost Rushing 217; Johnathan Franklin (UCLA) ost Yards Passing 305; Brett Hundley (UCLA) ost Pass Completions 21; Brett Hundley (UCLA) ost Pass Receptions 21; D. McKissic (Arkansas State) ost Yards Receiving 73; J.D. McKissic (Arkansas State) PPONENT INDIVIDUAL LONGEST PLAYS 24
2; Daimion Stafford, Josh Mitchell, Ciante Evans at UCLA ost Blocked Field Goals
ost Blocked Field Goals
ost Blocked Punts
ost Blocked PAT
PPONENT INDIVIDUAL HIGHS ost Yards Rushing 217; Johnathan Franklin (UCLA) ost Rushing Attempts 26; Johnathan Franklin (UCLA) ost Yards Passing 305; Brett Hundley (UCLA) ost Pass Gompletions 33; Brett Hundley (UCLA) ost Pass Receptions 21; Brett Hundley (UCLA) ost Pass Receptions 8; J.D. McKissic (Arkansas State) ost Yards Receiving 73; J.D. McKissic (Arkansas State) PPONENT INDIVIDUAL LONGEST PLAYS 1000000000000000000000000000000000000
ost Yards Rushing 217; Johnathan Franklin (UCLA) ost Rushing Attempts 26; Johnathan Franklin (UCLA) ost Yards Passing 305; Brett Hundley (UCLA) ost Passing Attempts 33; Brett Hundley (UCLA) ost Pass Completions 21; Brett Hundley (UCLA) ost Pass Completions 21; D. McKissic (Arkansas State) ost Yards Receiving 73; J.D. McKissic (Arkansas State) PPONENT INDIVIDUAL LONGEST PLAYS 33
ost Rushing Attempts
ost Yards Passing
ost Passing Attempts
ost Pass Completions
ost Pass Receptions
ost Yards Receiving
PPONENT INDIVIDUAL LONGEST PLAYS
sh
ss
eld Goal
nt Return
ckoff Return
mble Return
terception Return
int
Touchdown

Nebraska Starting Lineups

Opponent	WR	WR	TE	LT	LG	С	RG	RT	QB	IB	FB	PK
Southern Miss	Bell	Enunwa	Cotton	Qvale	Choi	Jackson	Long	Sirles	Martinez	Burkhead	Reed^	Maher
UCLA	Bell	Enunwa	Cotton	Qvale	Choi	Jackson	Long	Sirles	Martinez	Abdullah	Turner#	Maher
Arkansas State	Bell	Enunwa	Cotton	Qvale	Choi	Jackson	Long	Sirles	Martinez	Abdullah	Marrow	Maher

Opponent	DE	DT	DT	DE	BUCK	MIKE	WILL	LCB	FS	SS	RCB	Р
Southern Miss	Ankrah	Rome	Steinkuhler	Meredith	Evans*	Compton	Whaley	Green	Smith	Stafford	Mitchell	Maher
UCLA	Ankrah	Rome	Steinkuhler	Meredith	Evans*	Compton	Whaley	Green	Smith	Stafford	Mitchell	Maheral
UCLA	Martin	Randle	Steinkuhler	Meredith	Evans*	Compton	Anderson	Green	Smith	Stafford	Mitchell	Maher

Overall Participation

PLAYER (GAMES):

Abdullah, Ameer (3/2); Allen, Taariq (3/-); Anderson, Zaire (3/1); Ankrah, Jason (3/2); Bell, Antonio (1/-); Bell, Kenny (3/3); Blatchford, Justin (3/-); Burkhead, Rex (1/1); Burtch, Sam (1/-); Carter, Joseph (3/-); Choi, Seung Hoon (3/3); Compton, Will (3/3); Cooper, Corey (3/-); Cotton, Ben (3/3); Cotton, Jake (2/-); Cross, Imani (3/-); Curry, Aaron (3/-); Davie, Daniel (3/-); Dean, Jase (3/-); Dixon, Taylor (2/-); Enunwa, Quincy (3/3); Evans, Ciante (3/3); Evans, Tyler (2/-); Fisher, Sean (3/-); Green, Andrew (3/3); Heard, Braylon (3/-); Hyland, KC (2/-); Jackson, Charles (2/-); Jackson, Justin (3/-); Daxon, Justin (3/3); Jean-Baptiste, Stanley (3/-); Kellogg III, Ron (2/-); Long, Jake (3/-); Long, Spencer (3/3); Maher, Brett (3/-); Mangieri, P.J. (3/-); Marlowe, Tim (1/-); Marrow, Mike (3/1); Martine, Triol (3/1); Martinez, Taylor (3/3); McDermott, Conor (3/-); Merdith, Cameron (3/3); Mitchell, Josh (3/3); Moss, Avery (2/-); Moudy, Mike (1/-); Nickens, Brodrick (2/-); Okuyemi, Tobi (1/-); Osborne, Courtney (2/-); Osborne, Steven (3/-); Peat Jr., Todd (1/-); Pelini, Mark (2/-); Pensick, Cole (3/-); Price, Givens (2/-); Quale, Brent (3/3); Rande, Thaddeus (3/1); Reeves, Ryne (2/-); Richards, Wil (2/-); Roadriguez, Andrew (3/-); Rome, Chase (2/2); Santos, David (2/-); Steisay, Mohammed (1/-); Sirles, Jeremiah (3/3); Smith, P.J. (3/3); Stafford, Daimion (3/3); Steinkuhler, Baker(3/3); Sterup, Zach (2/-); Stoddard, Graham (3/-); Sutton, David (1/-); Thompson, Brandon (2/-); Turner, Jamal (3/1); Whaley, Alonzo (2/2); Williams, Kevin (2/-); Williams, Kevin (2/-); Zimmerer, C.J. (3/-); Sterup, Zach (2/-); Sutton, David (1/-); Thompson, Brandon (2/-); Turner, Jamal (3/1); Whaley, Alonzo (2/2); Williams, Kevin (2/-); Williams, Kevin (2/-); Zimmerer, C.J. (3/-); Sterup, C.J. (3/-); Sutton, David (1/-); Thompson, Brandon (2/-); Turner, Jamal (3/1); Whaley, Alonzo (2/2); Williams, Kevin (2/-); Williams, Kevin (2/-); Zimmerer, C.J. (3/-); Simmerer, C.J. (3/-); Sutton, David (1/-); Thompson, Brandon (2/-); Turner, Jamal (

Game 1 | Nebraska 49, Southern Miss 20

SCORE BY QUARTERS	1	2	3	4	FINAL	
Southern Miss	7	10	0	3	20	
No. 17 Nebraska	14	14	14	7	49	

Lincoln (Sept. 1) --- Taylor Martinez threw for a career-high 354 yards and five touchdowns to propel No. 17 Nebraska to a 49-20 victory over defending Conference USA champion Southern Miss in the season opener for both teams.

Nebraska notched its nation-leading 27th consecutive season-opening victory, as Martinez, a junior from Corona, Calif., tied his career best with five touchdown passes. His 354 passing yards marked the ninth-best single-game passing total in Nebraska history.

With Martinez confidently at the controls, the Huskers rolled to 632 yards of total offense, including 278 rushing yards on 45 carries. The total offense mark was the highest by a Husker attack in Bo Pelini's five seasons.

Nebraska's huge total offense day came without the services of senior I-back Rex Burkhead for a majority of the game. Burkhead had three carries for 68 yards and a touchdown in NU's first three offensive series in the first quarter, before leaving the game with an injury. Sophomore I-back Ameer Abdullah enjoyed a banner day in place of Burkhead, rushing for a team-best 81 yards on 15 carries, while hauling in four receptions for 39 yards.

With the score tied at 14 early in the second quarter, Nebraska broke open the game, as Martinez threw a touchdown pass to Jake Long before his toss to Steven Osborne with 1:03 left in the half gave NU a 28-17 halftime advantage. In the third quarter, Martinez fired his fourth scoring pass of the day, an 18-yarder to Kyler Reed, before Braylon Heard's 10-yard scoring jaunt put the Huskers ahead 42-17 at the end of the third quarter.

Nebraska's defense limited Southern Miss to 260 total yards, including just 75 passing yards. USM did manage 185 yards on 47 rushes, but three Golden Eagle quarterbacks combined to go just 7-of-19 through the air, as Nebraska held USM to just three points in the second half.

SCORING S	SUMMARY		
1st	13:42	NEB	Burkhead 57 yd run (Maher kick)
1st	07:07	NEB	Bell 26 yd pass from Martinez (Maher kick)
1st	06:54	USM	Lampley 100 yd kickoff return (Acosta kick)
2nd	13:09	USM	Sullivan 24 yd pass from Campbell (Acosta kick)
2nd	09:16	NEB	J. Long. 9 yd pass from Martinez (Maher kick)
2nd	01:44	USM	Acosta 45 yd field goal
2nd	01:03	NEB	S. Osborne 29 yd pass from Martinez (Maher kick)
3rd	07:36	NEB	Reed 18 yd pass from Martinez (Maher kick)
3rd	02:44	NEB	Heard 10 yd run (Maher kick)
4th	13:03	USM	Acosta 37 yd field goal
4th	07:47	NEB	Abdullah 11 yd pass from Martinez (Maher kick)

TEAM STATISTICS	USM	NEB
FIRST DOWNS	20	33
RUSHES-YARDS (NET)	47-185	45-278
PASSING YDS (NET)	75	354
Passes Att-Comp-Int	19-7-0	34-26-0
TOTAL OFFENSE PLAYS-YARDS	66-260	79-632
Fumble Returns-Yards	0-0	0-0
Punt Returns-Yards	0-0	3-41
Kickoff Returns-Yards	2-121	4-98
Interception Returns-Yards	0-0	0-0
Punts (Number-Avg)	5-41.6	1-21.0
Fumbles-Lost	1-1	0-0
Penalties-Yards	4-35	2-30
Possession Time	28:22	31:38
Third-Down Conversions	7 of 14	12 of 15
Fourth-Down Conversions	0 of 0	0 of 0
Red-Zone Scores-Chances	1-1	4-5
Sacks By: Number-Yards	3-17	3-24

RUSHING: USM- Alford, Anthony 15-84; Johnson, Desmond 8-50; Hester, Jeremy 8-28; Richard, Jalen 4-14; Lloyd, Ricky 4-5; Bracken, Tyre 2-2; Sims, Justin 1-2 Campbell, Chris 5-0. Nebraska-Abdullah, Ameer 15-81; Burkhead, Rex 3-68; Cross, Imani 11-62; Heard, Braylon 3-34; Marrow, Mike 4-15; Martinez, Taylor

6-10; Bell, Kenny 1-7; Zimmerer, C.J. 1-4; Turner, Jamal 1-minus-3. PASSING: USM-Campbell, Chris 6-12-0-69; Alford, Anthony 1-5-0-6; Lloyd, Ricky 0-2-0-0. Nebraska-

Martinez, 26-34-0-354

RECEIVING: USM-Lampley, Tracy 2-27; Hester, Jeremy 2-14; Johnson, Desmond 2-10; Sullivan, Dominique 1-24. Nebraska-Enunwa, Quincy 6-70; Reed, Kyler 5-57; Abdullah, Ameer 4-39; Long, Jake 3-41; Turner, Jamal 2-46; Osborne, Steven 2-36; Bell, Kenny 1-26; Evans, Tyler 1-26; Wullenwaber, Tyler 1-8; Cotton, Ben 1-5.

INTERCEPTIONS: USM-none. Nebraska-none

FUMBLES: USM-Hester, Jeremy 1-1. Nebraska-none

SACKS (Sacks-Yds): USM - Collins, Jamie 1-8. Nebraska- Compton, Will 1-12, Mitchell, Josh 1-1; Smith, P.J. 0.5-2; Steinkuhler, Baker 0.5-2

TACKLE LEADER (UA-A): USM-Collins, Jamie, 7-6, Wilson, Deron 7-6. Nebraska-Compton, Will 4-8



Game 2 | UCLA 36, Nebraska 30

	-					
SCORE BY QUARTERS	1	2	3	4	FINAL	
No. 16 Nebraska	14	10	3	3	30	
UCLA	7	17	3	9	36	

Los Angeles (Sept. 8) --- In a game of big plays, missed chances and momentum swings, UCLA capitalized in the fourth quarter at home in the Rose Bowl for a 36-30 win over No. 16 Nebraska.

The Huskers fought hard for four quarters, but came up short for the first time to slip to 1-1 on the season with a loss in their road opener. UCLA improved to 2-0 under first-year head coach Jim Mora.

Nebraska produced 439 yards of total offense, including 260 rushing yards led by sophomore I-back Ameer Abdullah's 119 yards and two touchdowns on 16 carries. Junior quarterback Taylor Martinez added 112 yards and a score on 13 carries, while contributing 179 yards passing (17-31-1) to finish with 291 yards of total offense.

Martinez's night was highlighted by a career-long 92-yard touchdown run in the second quarter that put Nebraska ahead 14-7. It was the longest run by a Nebraska player since Heisman Trophy winner Eric Crouch sprinted an NU

quarterback-record 95 yards at Missouri in 2001. Martinez's run also tied for the fifth-longest run in school history.

While Martinez and Abdullah produced solid numbers for the Huskers, Bruin quarterback Brett Hundley and running back Johnathan Franklin packed an impressive one-two punch for UCLA. Hundley completed 21-of-33 passes for 305 passing yards and four touchdowns. He added 53 yards on 12 rushes to account for 358 yards of total offense.

Hundley's final touchdown pass, a nine-yard connection to Franklin with 2:13 left in the game, provided the winning margin. It was Franklin's third reception on the night for a total of 59 yards, but receiving was a minor part of the talented back's production.

Franklin rushed 26 times for 217 yards - the sixth-highest total ever by an opposing back against the Huskers - to help the Bruins amass 653 yards of total offense. Franklin's big numbers led a Bruin ground game that accounted for 344 yards on 56 carries. Overall, UCLA produced 94 snaps and produced 37:40 time of possession.

On a night where both teams moved the ball effectively, it was a defensive play that turned the tide, as Datone Jones sacked Martinez in the end zone for a safety with 8:44 remaining to put the Bruins up 29-27.

	SCORING S	UMMARY				
	1st	09:08	UCLA	Fauria 27 yd j	oass from Hundley (Fairbairn kick	
	1st	07:00	NEB	Abdullah 6 yd run (Maher kick)		
	1st	02:24	NEB	Martinez 92	/d run (Maher kick)	
	2nd	12:31	UCLA	Fairbairn, 35	/d field goal	
	2nd	07:55	UCLA	Fauria 4 yd pa	ass from Hundley (Fairbairn kick)	
	2nd	05:07	NEB	Abdullah, Am	eer 17 yd run Maher, Brett kick	
	2nd	03:49	UCLA	Manfro 49 yd	l pass from Hundley (Fairbairn kic	
	2nd	00:00	NEB	Maher 54 yd	field goal	
	3rd	11:50	UCLA	Fairbairn, 2 y	d field goal	
	3rd	07:45	NEB	Maher 43 yd	field goal	
	4th	08:44	UCLA	Jones safety		
	4th	02:13	UCLA	Franklin 9 yd pass from Hundley (Fairbai		
	4th	01:38	NEB	Maher 40 yd field goal		
	TEAM STATISTICS			NEB	UCLA	
	FIRST DOWNS	5		20	26	
	RUSHES-YARD	S (NET)		36-260	56-344	
	PASSING YDS	(NET)		179	309	
	Passes Att-Co	mp-Int		31-17-1	38-22-0	
	TOTAL OFFEN	SE PLAYS-YARD	DS	67-439	94-653	
	Fumble Retur	ns-Yards		0-0	0-0	
	Punt Returns-	Yards		0-0	2-23	
	Kickoff Return	ns-Yards		2-70	3-57	
	Interception F	Returns-Yards		0-0	1-24	
	Punts (Number-Avg)			7-39.3	6-40.3	
	Fumbles-Lost			2-1	1-1	
	Penalties-Yards		7-60	11-126		
	Possession Time		22:20	37:40		
Third-Down Conversions		1 of 11	9 of 20			
Fourth-Down Conversions				0 of 0	0 of 1	
Red-Zone Scores-Chances				3-4	4-8	
	Sacks By: Number-Yards			3-13	2-18	

RUSHING: UCLA-Franklin, Johnathan 26-217; Hundley, Brett 12-53; Thigpen, Damien 7-37; James, Jordon 6-27; Manfro, Steven 2-12; Evans, Shaquelle 1-3; TEAM 2-minus-5 Nebraska-Abdullah, Ameer 16-119; Martinez, Taylor 13-112; Heard, Braylon 3-21; Turner, Jamal 2-6; Marrow, Mike 2-2.

PASSING: UCLA-Hundley, Brett 21-33-0-305-4; Brehaut, Richard 1-5-0-4-0 Nebraska-Martinez, Taylor 17-31-1-179-0.

RECEIVING: UCLA-Manfro, Steven 4-64; Fauria, Joseph 4-42; Lucien, Devin 3-70; Franklin, Johnathan 3-59; Thigpen, Damien 2-47; Evans, Shaquelle 2-15; Johnson, Jerry 2-10; James, Jordon 2-2. Nebraska Bell, Kenny 6-108; Enunwa, Quincy 4-22; Turner, Jamal 3-19; Reed, Kyler 2-28; Wullenwaber, Tyler 1-5; Heard, Braylon 1-minus-3.

INTERCEPTIONS: UCLA-Smith, Derron 1-13; Jones, L.J. 1-0. Nebraska-None.

FUMBLES: UCLA--James, Jordon 1-1. Nebraska-Martinez, Taylor 1-0; Abdullah, Ameer 1-1 SACKS (Sacks-Yds): UCLA-Zumwalt, Jordan 1-2, Barr, Anthony 1-16. Nebraska-Compton, Will 1-3; Meredith, Cameron 1-1; Green, Andrew 1-9.

TACKLE LEADER (UA-A): UCLA-Goforth, Randall (6-3). Nebraska- Compton, Will (8-4).



ck)

Game 3 | Nebraska 42, Arkansas State 13

SCORE BY QUARTERS	1	2	3	4	FINAL	
Arkansas State	0	3	10	0	13	
Nebraska	14	14	0	14	42	

Lincoln (Sept. 15)---Ameer Abdullah rolled to a career rushing day and Taylor Martinez was nearly perfect through the air as Nebraska notched a 42-13 win over Arkansas State.

Abdullah established career bests in both yards (167) and carries (30) while also scoring a pair of touchdowns in place of injured preseason All-America I-back Rex Burkhead. While Abdullah carried the load for a Husker rushing attack that rolled up 347 yards on the ground, Martinez completed 13-of-14 passes for 180 yards and two more scores. His 92.9 completion percentage was a school record for passing with a minimum of 10 attempts. The junior quarterback from Corona, Calif., added 54 rushing yards and a touchdown, as the Huskers rolled up 527 yards of total offense.

Martinez connected three times with wide receiver Kenny Bell, including twice for touchdowns to pace the NU air attack. Both of Bell's touchdown grabs came in the first half, as did both of Abdullah's short scoring runs as the Huskers took a 28-3 lead to the locker room.

The Blackshirts held an Arkansas State offense to just half of the 574.5 yards it averaged entering the contest. The Red Wolves finished with 286 total yards , including 148 rushing and 138 passing. ASU completed just 16-of-32 attempts with one interception on the day. Nebraska's defense kept the Red Wolves (1-2) out of the end zone on the afternoon.

Although the Huskers took a comfortable lead to the locker room, halftime and the third quarter provided some anxious moments for Husker fans and players alike.

Nebraska Head Coach Bo Pelini was taken to a Lincoln hospital for precautionary tests and did not return to Memorial Stadium. Nebraska's offense also took a jolt midway through the third quarter, when Martinez was sacked and fumbled inside the NU 15. The ball was recovered in the end zone by ASU's Qushaun Lee for a score to cut the Husker lead to 28-10 with 10:01 left in the quarter.

The offense responded by marching into scoring position on the next drive, only to suffer another Martinez fumble. The Blackshirts held on the ensuing ASU drive, but it was ruled that the subsequent punt hit Abdullah in the foot and was recovered by the Red Wolves at the NU 15. But the Blackshirts didn't give an inch and ASU kicker Brian Davis kicked a 32-yard field goal to cut the lead to 28-13.

The fourth quarter was all Huskers, as running back Imani Cross scored his first career touchdown on a two-yard blast with 12:50 left. Cross closed the day with seven carries for 66 yards. Martinez capped the day with an 18-yard touchdown run with 9:01 left to make the 42-13 margin.

SCORING S	SUMMARY		
1st	09:55	NEB	Abdullah 1 yd run (Maher kick)
1st	00:30	NEB	Bell 42 yd pass from Martinez (Maher kick)
2nd	13:00	ASU	Davis 31 yd field goal
2nd	09:29	NEB	Bell 25 yd pass from Martinez (Maher kick)
2nd	00:35	NEB	Abdullah 2 yd run (Maher kick)
3rd	10:01	ASU	Lee 1 yd fumble recovery (Davis kick)
3rd	04:19	ASU	Davis 32 yd field goal
4th	12:50	NEB	Cross 2 yd run (Maher kick)
4th	09:01	NEB	Martinez 18 yd run (Maher kick)

TEAM STATISTICS	ASU	NEB
FIRST DOWNS	17	26
RUSHES-YARDS (NET)	37-148	59-347
PASSING YDS (NET)	138	180
Passes Att-Comp-Int	32-16-1	14-13-0
TOTAL OFFENSE PLAYS-YARDS	69-286	73-527
Fumble Returns-Yards	2-34	0-0
Punt Returns-Yards	1-22	3-26
Kickoff Returns-Yards	3-77	3-49
Interception Returns-Yards	0-0	1-0
Punts (Number-Avg)	5-39.6	2-57.5
Fumbles-Lost	2-1	5-4
Penalties-Yards	6-39	4-34
Possession Time	25:24	34:36
Third-Down Conversions	6 of 16	10 of 13
Fourth-Down Conversions	0 of 2	0 of 0
Red-Zone Scores-Chances	2-3	4-6
Sacks By: Number-Yards	2-23	3-12

RUSHING: Arkansas State-Hayes, Rocky 6-47; Oku, David 11-44; Jackson, Frankie 8-32; Aplin, Ryan 11-18; Knighten, Fredi 1-7. Nebraska- Abdullah, Ameer 30-167; Cross, Imani 7-66; Heard, Braylon 10-54; Martinez, Taylor 11-54; Marrow, Mike 1-6.

PASSING: Arkansas State--Aplin, Ryan 16-30-0-138-0; Knighten, Fredi 0-2-1-0-0. Nebraska-Martinez, Taylor 13-14-0-180-2

RECEIVING: Arkansas State-McKissic, J.D. 8-73; McCants, Carlos 2-26; Oku, David 2-11; Fleming, R.J. 1-12; Jones, Julian 1-8; Jarboe, Josh 1-7; Jackson, Frankie 1-1. Nebraska-Bell, Kenny 3-71; Enunwa, Quincy 3-34; Abdullah, Ameer 2-39; Reed, Kyler 1-22; Cotton, Ben 1-6; Long, Jake 1-4; Allen, Taariq 1-3; Heard. Bravlon 1-1

INTERCEPTIONS: Arkansas State-None. Nebraska-Smith, P.J. 1-0

FUMBLES: Arkansas State-Oku, David 1-0; Aplin, Ryan 1-1. Nebraska-Martinez, Taylor 2-2; McDermott, Conor 1-0; Abdullah, Ameer 1-1; Marrow, Mike 1-1.

SACKS (Sacks-Yds): Arkansas State-Herrold, Nathan 1-9; Jackson Shervarius 1-14. Nebraska-Smith, P.J. 1-2; Ankrah, Jason 1-3; Martin, Eric 1-7.

TACKLE LEADER (UA-A): Arkansas State-Lee, Qushaun 9-6. Nebraska-Smith, P.J. 4-5

