

The Annual Rocky Mountain Haunter's Gathering for 2012 is coming June 6th, 7th, and 8th, at The Stringtown facilities in Lindon Utah.

As in years past—NO drinking, smoking, or cussin' on the property please...

Activities going on during the weekend

- Make-n-Take builds: This year we are please to be able to offer the following builds LED Lights, Simple Prop Controller, Milk Jug Skulls, Pouring Liquid, Haunted Bookcase, Flying Crank Ghost, One-Armed Grave Grabber, Swaying Zombie. It's a lot of classes, so no one should be bored.
- Demos and Classes: Demo's and/or haunt related Classes for this year include Soldering 101, DMX Controllers, Fog Machines, and Projections (house, pumpkin, etc).
- Silent Auction: We are NOT going to hold a silent auction this year. Instead we will have a 'donation' box with a suggestioned donation (per person), to help cover the costs of the annual gathering.
- **Prop-Swap:** We do want to continue the tradition of the prop-swap. Members who have items they want to sell or trade, are encouraged to bring them to the Annual Gathering, where a special area will be set up for you to display your items.
- **Back Stage Tour:** The tour everyone looks forward to each year, this year we scheduled to do a lights-on back-stage tour at the new Castle of Chaos Orem.
- Show-n-Tell: Don't forget to bring items you have been working on this year, that you want the whole group to see. We've got time allotted to allow everyone to show off their haunt skills! It is always great to see what other members of the group are doing. And a great opportunity to get some great ideas from others in the group.
- Food and Socializing: We are keeping with the 'simple' the food again this year, so the only meals we are offering is the Bar-B-Queue dinner on Friday and the Pizza dinner on Saturday. The other meals will be on your own. Since we are at Stringtown, there is also the use of the pool, and rides on the train. So bring a towel and suit, and don't miss a ride on the train! The pool hours will be posted, so check the pool gate for times.



The Annual Rocky Mountain Haunter's Gathering for 2012 is coming June 6th, 7th, and 8th, at The Stringtown facilities in Lindon Utah.

As in years past—NO drinking, smoking, or cussin' on the property please...

Thursday, June 6th

Time	Activity	Lead(s)	Tools/Info
5-6:00 p.m.	Setup/Drop Off		At the Stringtown location.
7:00 p.m.	Tour the Castle of Chaos in Orem	James Bernard	168 E University Parkway, Orem UT

Castle of Chaos Orem (from Stringtown)

Head West on 200 N.

Turn left onto 400 E, and head south (1 mile) Turnright on 1600 N in Orem (stop light), and get into the left turn lane.

Turn left on State, and head south (5 miles) Turn right onto University Parkway, and head west.

Turn left on 200 E, and head south.

Turn into the parking lot of the strip mall on your right.

The Castle of Chaos is the second store from the end on your right (you should see the sign).



Castle of Chaos......168 E University Parkway, Orem UT



Friday, June 7th

Time	Activity	Lead(s)	Tools/Info
9:00 a.m.	Soldering 101	Hugh, Steve	Soldering iron, rosin core solder, helping hands
9:30 a.m.	LED Lights	Blaine Young	Drill with 1/8" bit. 50 Watt soldering iron, and rosin core solder. 9 – 15v dc power supply (2 amp +/- if limited flashlights needed). 1 pair of needle nose pliers. Some 20 gage hookup wire and electrical tape.
10:30 a.m.	Simple Prop Controller	Steve Koci	Soldering iron, rosin core solder. Helping hand soldering station.
12:30 p.m.	Lunch		Offsite - see page 6 for locations of fast food places
1:30 p.m.	Milk Jug Skulls	Caleb Buswell, Denice Smith	Heat gun, Bucky Skull on a stand, aluminum foil, scissors, milk jugs
3:00 p.m.	DMX Controllers	Robert Wolf	Come ready to listen and learn
4:00 p.m.	Pouring Liquid	Gary Hanks	Cordless drill w/#2 phillips head, adjustable wrenches.
6:00 p.m.	Bar-B-Queue Dinner	TBD	Hamburgers, Hotdogs, Idaho Fries, Chips Drinks, etc.
7:00 p.m.	Drawings, Show and Tell & Haunted Train Ride	Everyone	Make sure to bring anything you want to show to the group.





Saturday, June 16th

Time Activity		Lead(s)	Tools/Info
9:00 a.m.	Haunted Bookcase	Ken & Patrick Shortt, Karen Christensen	Cordless drill w/#2 phillips head, 1/8" drill bit, #1 flat blade screw driver, measuring tape, and speed square. 3 feet of books
11:00 a.m.	Fog Machines, Chillers, Juice	Douglas Holladay	Demostration on cleaning fog machines, building chillers, and which juice is the best juice?
12:00 noon	Flying Crank Ghost	Greg Shoop, Del Coombs, Dave & Keri J.	Cordless drill w/#2 phillips head, adjustable wrench.
1:00 p.m.	Lunch		Offsite - see page 6 for locations of fast food places
2:00 p.m.	Flying Crank Ghost (cont)	Greg Shoop, Del Coombs, Dave & Keri J.	Cordless drill w/#2 phillips head, adjustable wrench.
3:00 p.m.	Projections (house, pumpkins, etc.)	Matt Champneys	Come ready to learn.
4:00 p.m.	One Armed Grave Grabber	Denice Smith, Steve Koci	Cordless drill w/#2 phillips head, adjustable wrench.
6:00 p.m.	Pizza Dinner	TBD	We are just going to order a number of large Costco pizzas
6:30 p.m.	Swaying Zombie	Harold Weir	Cordless Drill w/#2 phillips head, measuring tape, pencil, adjustable wrench, and a pair of pliers, retractable razor knife. *Mask, hands and coveralls for the Zombie.
8:00 p.m.	Cleanup	Everyone	



Directions To Stringtown from the North

From Salt Lake, and points north, travel South on I-15 to Lindon in Utah County

Take exit 275 and turn left on Pleasant Grove Blvd

Take the first right (700 North Lindon)

Continue to the second light (State Street) and turn right.

Drive south to the second light (400 North Lindon), and turn left.

Drive up the hill to the second stop sign (400 East), and turn right.

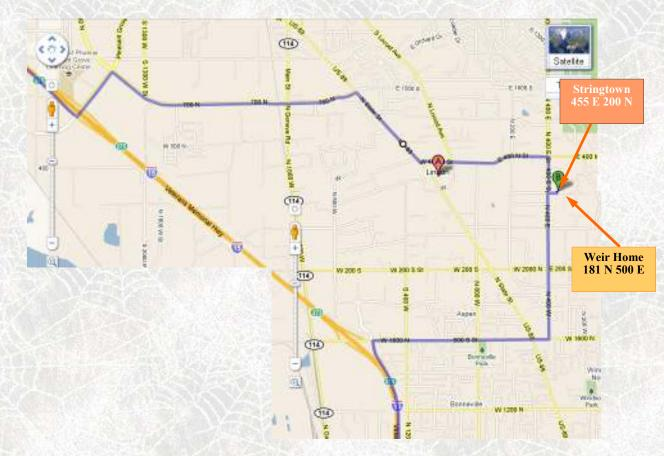
Take the second left (200 North), and you will see the home at 455 E (Stringtown) on your left.

Directions To Stringtown From the South

From Orem/Provo, and points south, travel North on I-15 to Lindon, in Utah County, Take exit 273 and turn right on 1600 North Orem,

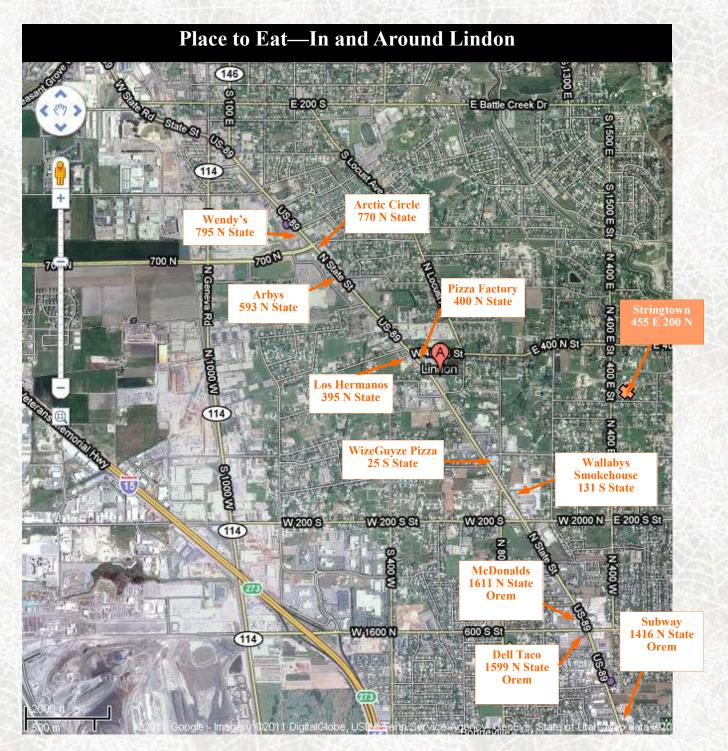
Travel up to the fifth light (400 West) and turn left (400 West is the first light past State Street), Continue North on 400 West Orem, to 200 North Lindon. (the road changes from 400 West in Orem, to 400 East in Lindon as you cross the first stop sign, the second stop sign is Center Street in Lindon).

Turn right on 200 North, and you will see the home at 455 East (Stringtown) on your left.



Stringtown......455 E 200 N, Lindon UT

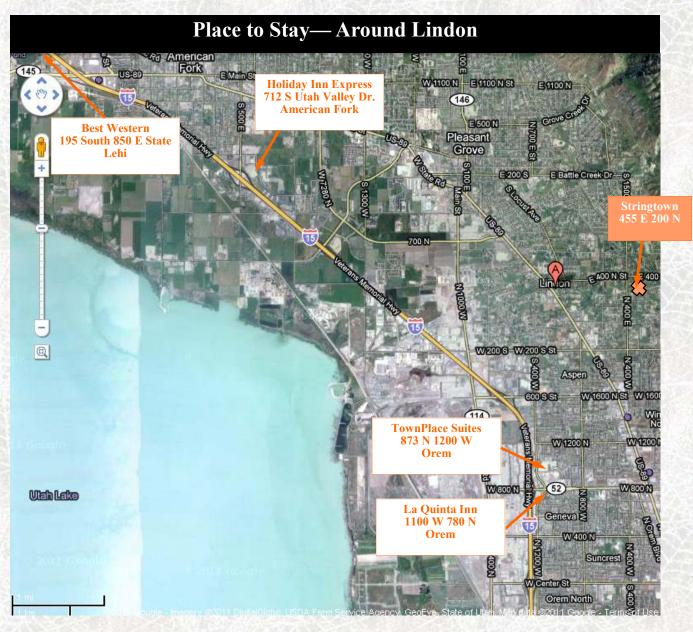




Stringtown......455 E 200 N, Lindon UT

Page 8





Stringtown......455 E 200 N, Lindon UT



Special Thanks to Our Sponsors!



