

Internet Crime Complaint Center, IC3

The mission of the FBI is to protect the American People and uphold the Constitution of the United States.

The mission of the Internet Crime Complaint Center (IC3) is to provide the public with a reliable and convenient reporting mechanism to submit information to the FBI concerning suspected Internet-facilitated criminal activity, and to develop effective alliances with industry partners. Information is processed for investigative and intelligence purposes for law enforcement and public awareness.

In an effort to promote public awareness, the IC3 produces this annual report to aggregate and highlight the data provided by the general public. The quality of the data is directly attributable to the information ingested via the public interface www.ic3.gov. The IC3 attempts to standardize the data by categorizing each complaint based on the information provided. The IC3 staff analyzes the data, striving to identify trends relating to Internet-facilitated crimes and what those trends may represent in the coming year.

The crime types are described in Appendix I. Additional considerations relating to the crime types are provided in Appendix III.

Table of Contents

Introduction	3
History of the IC3	4
The IC3's Role in Combating Cyber Crime	4
IC3 Database Remote Access	7
Operation Wellspring Initiative	8
Hot Topics for 2015: Business Email Compromise (BEC)	10
Hot Topics for 2015 continued: Email Account Compromise (EAC)	10
Hot Topics for 2015 continued: Ransomware	11
2015 Overall Statistics	12
2015 Complainant Demographics	13
2015 Top 10 States by Victim Complaints	14
2015 Top 5 Countries by Victim Complaints	14
2015 Crime Types	15
2015 Overall State Statistics	17
2015 State by State Statistics	21
Appendix I: Crime Type Descriptions	226
Appendix II: Public Service Announcements	231
Appendix III: Additional Information about IC3 Data	232

Introduction

Dear Reader,

As cyber criminals become more sophisticated in their efforts to target cyber victims, we must also grow our capabilities to successfully combat and defeat them. The evolving nature of Internet crime presents a unique set of challenges, as crimes often overlap jurisdictional boundaries and perpetrators can attack from anywhere on the globe. A crucial element to our mission of identifying, pursuing, and defeating cyber threats against our nation is the FBI's Internet Crime Complaint Center (IC3), which aids citizens by bringing pervasive cyber crimes and scams to the attention of law enforcement.



The 2015 Internet Crime Report highlights the IC3's efforts over the past year, specifically focusing on their efforts regarding Business Email Compromise (BEC) and Email Account Compromise (EAC) scams and the Operation Wellspring Initiative (OWS).

The IC3 first began tracking complaints describing BEC scams in 2010, with the scams evolving to include EAC scams in 2015. In 2015, IC3 received over 8,000 complaints related to these threats with a combined reported loss of nearly \$275 million. OWS launched in August 2013 and is currently active in eight FBI field offices around the country, with the goal of building the cyber investigative capability and capacity of the state and local law enforcement community. In 2015, the IC3 provided 165 referrals to Cyber Task Forces (CTFs), which resulted in 39 OWS cases.

We hope the information presented in this report will be of value to you as we work together to protect our nation and combat these threats.

Randall C. Coleman

Executive Assistant Director

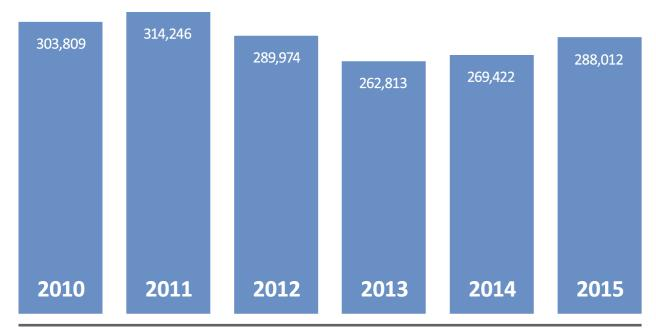
Criminal, Cyber, Response and Services Branch

ll C. Coliman

Federal Bureau of Investigation

History of the IC3

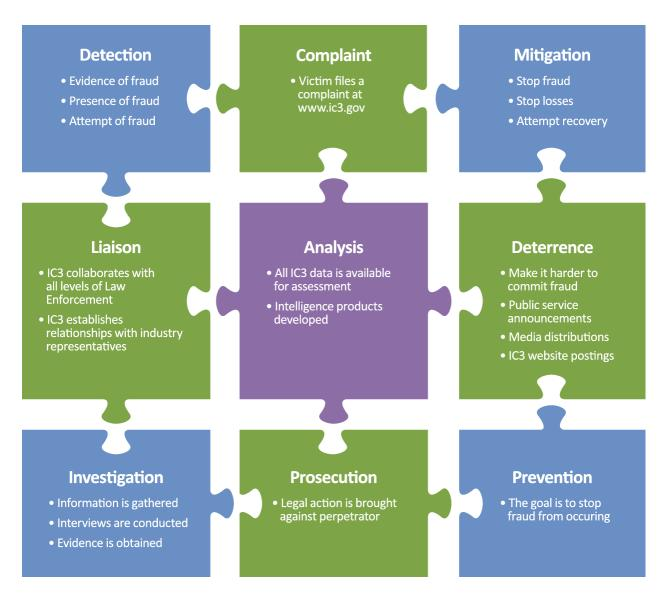
In May 2000, the IC3 was established as a center to receive complaints of Internet crime. The IC3 received its one millionth complaint seven years later, in June 2007, two millionth in November 2010, and three millionth in 2014. There have been 3,463,620 complaints reported to the IC3 since its inception. Over the last five years, the IC3 received an average of nearly 300,000 complaints per year. The complaints address a wide array of Internet scams affecting victims across the globe.



Complaints Reported to the IC3 since Inception: 3,463,620 Total

The IC3's Role in Combating Cyber Crime

In an interconnected world, the IC3 plays a critical role in our nation's effort to reduce the amount of economic loss by Internet crime. One can view the IC3's role in combating Internet crime as a part of an intricate puzzle. A short description of each piece is provided to explain how all pieces must work together to effectively address this global issue.



Millions of people in the United States are victims of Internet crimes each year. Only an estimated 15 percent of the nation's fraud victims report their crimes to law enforcement.¹ This is just a subset of the victims worldwide. Detection is the first piece of the puzzle and is the cornerstone of the larger Internet crime picture.

Victims are encouraged and often directed by law enforcement to file a complaint online at www.ic3.gov. Complainants are asked to document accurate and complete information related to the Internet crime, as well as any other relevant information necessary to support the complaint.

¹ http://www.justice.gov/usao-wdwa/victim-witness/victim-info/financial-fraud

In addition to reporting the crime via www.ic3.gov, complainants should take steps to mitigate further loss. Victims can take actions such as contacting banks, credit card companies, and/or credit bureaus to block accounts, freeze accounts, dispute charges, or attempt recovery of lost funds. Victims should be diligent in reviewing credit reports to dispute any unauthorized transactions and consider credit monitoring services.

The IC3 is well positioned to be the central point for Internet crime victims to report and to alert the appropriate agencies of suspected criminal Internet activity. The IC3 reviews and analyzes data submitted through its website, and produces intelligence products to highlight emerging threats and new trends. Public service announcements (PSAs), scam alerts, and other publications outlining specific scams are posted to the www.ic3.gov website. As more people become aware of Internet crimes and the methods utilized to carry them out, potential victims are equipped with a broader understanding of the dangers associated with Internet activity and are in a better position to avoid falling prey to schemes online.

One of the largest pieces of the puzzle falls into place when the IC3 aggregates related complaints to build referrals, which are forwarded to local, state, federal, and international law enforcement agencies for potential investigation. If law enforcement conducts an investigation and determines a crime has been committed, legal action may be brought against the perpetrator. Each and every piece of this puzzle is necessary to assist law enforcement in stopping Internet crime.

IC3 Database Remote Access

A remote search capability of the IC3 database is available to all sworn law enforcement through the FBI's Law Enforcement Enterprise Portal (LEEP).

LEEP is a gateway providing law enforcement agencies, intelligence groups, and criminal justice entities access to beneficial resources. These resources strengthen case development for investigators, enhance information sharing between agencies, and are accessible in one centralized location.

This web-based access provides users the ability to aggregate victims and losses to substantiate criminal activity with the office's area of jurisdiction, and to enhance the development of cases.

The IC3 recently expanded the remote search capabilities of the IC3 database by allowing users the ability to gather IC3 complaint statistics. A new tab allows users the ability to run city, state, county, and country reports and sort by crime type, age, and gender. The user can also run overall crime type reports and sort by city, state, and country. The report results can be returned as a PDF or exported to Excel. This new search capability allows users to better understand the scope of cyber crime in their area of jurisdiction and enhance case development.

Operation Wellspring Initiative

The Operation Wellspring (OWS) Initiative launched in August 2013 with the Salt Lake City FBI Cyber Task Force (CTF), in partnership with the Utah Department of Public Safety. In 2014, OWS expanded to Dallas, TX, and San Diego, CA. Currently, Operation Wellspring offices are active in eight FBI field offices, which include the addition of the New York, NY; Buffalo, NY; Oklahoma City, OK; Knoxville, TN; and Kansas City, MO, field offices.

OWS key components are:

- Develop a national platform to receive, develop, and refer Internet-facilitated fraud complaints
- Coordinate with FBI Cyber and Criminal Units
- Market Internet-fraud statistical reporting through CTFs
- Address Internet-facilitated criminal cases, which do not meet most federal investigative thresholds, by utilizing CTF state and local officers

OWS builds the cyber investigative capability and capacity of the state and local law enforcement community. The partnership addresses Internet-based fraud schemes which were not being investigated by state and local law enforcement.

OWS overall objectives are:

- Create cyber intelligence-sharing environments with the FBI CTF as the single point of contact to state, local, and tribal law enforcement
- Support coordinated investigations and prosecutions of computer intrusion and cyber crime cases under both state and federal laws
- Develop the cyber expertise and technical capabilities of the state and local officers through on-the-job, online, and formal training and mentoring
- Develop best practices
- Increase victim reporting to the IC3 through CTF outreach

The IC3 receives, on average, 800 complaints per day, and OWS offers CTFs a consistent resource to identifying Internet fraud subjects and victims located throughout the world.

Operation Wellspring Initiative continued

In 2015, the IC3 provided 165 referrals to eight CTFs. The CTFs opened 39 OWS investigations in 2015. Approximately 3,650 individual complaints were provided within the 165 referrals and the total victim loss associated with these complaints was approximately \$55 million².



² Loss is based on adjusted loss.

Hot Topics for 2015

Business Email Compromise (BEC)

BEC is defined as a sophisticated scam targeting businesses working with foreign suppliers and/or businesses that regularly perform wire transfer payments. The scam is carried out by compromising legitimate business email accounts through social engineering or computer intrusion techniques to conduct unauthorized transfers of funds.

The IC3 began receiving complaints describing BEC scams in 2010. Victims at the time identified themselves as United States—based businesses which had long-term working relationships with Asian suppliers. Victims were instructed through spoofed emails, intercepted facsimiles, or telephone communications to redirect invoice remittance payments. Fraudulent transfers have gone through accounts in many countries, with a large majority traveling through Asia. The scam began to evolve in 2013 when victims indicated the email accounts of Chief Executive Officers or Chief Financial Officers of targeted businesses were hacked or spoofed, and wire payments were requested to be sent to fraudulent locations. BEC continued to evolve, and in 2014, victim businesses reported having personal emails compromised and multiple fraudulent requests for payment sent to vendors identified from their contact list. In 2015, victims reported being contacted by subjects posing as lawyers or law firms instructing them to make secret or time sensitive wire transfers.

BEC is linked to other types of criminal activity including romance, lottery, employment, and check scams. Victims of these scams may be used to unknowingly transfer fraudulent funds on behalf of the perpetrators. In 2015, the IC3 received 7,838 BEC complaints with losses of over \$263 million³.

Email Account Compromise (EAC)

EAC is a sister scam to BEC. EAC differs from BEC in that it targets individuals or individual professionals instead of businesses.

EAC is defined as a sophisticated scam that targets the general public and professionals associated with, but not limited to, financial and lending institutions, real estate companies, and law firms. As in BEC, subjects use compromised emails to request payments to fraudulent locations. The EAC scenario has been reported by victims over a long period of time; however, specific tracking of victims began in July 2015 as BEC subjects began to overlap. Some EAC complaints were originally categorized as BEC, but have since further been identified as being

_

³ Loss is based on adjusted loss.

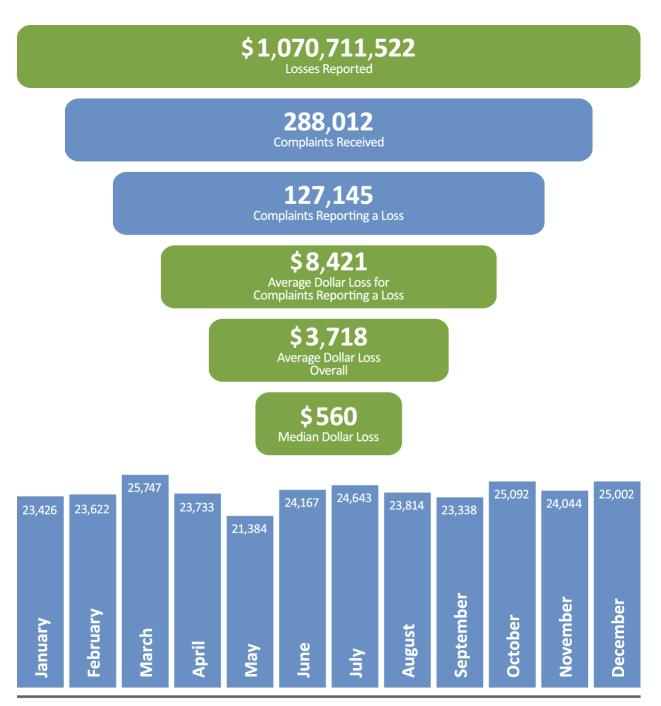
EAC. In 2015, the IC3 received 281 complaints identified as EAC with losses of over \$11 million⁴.

Ransomware

Ransomware is a form of malware that targets both human and technical weaknesses in organizations and individual networks in an effort to deny the availability of critical data and/or systems. Ransomware is frequently delivered through spear phishing emails to end users, resulting in the rapid encryption of sensitive files on a corporate network. When the victim organization determines they are no longer able to access their data, the cyber actor demands the payment of a ransom, typically in virtual currency such as BitCoin, at which time the actor will purportedly provide an avenue to the victim to regain access to their data. Recent iterations target enterprise end users, making awareness and training a critical preventative measure. In 2015, the IC3 received 2,453 complaints identified as Ransomware with losses of over \$1.6 million⁴.

⁴ Loss is based on adjusted loss.

2015 Overall Statistics



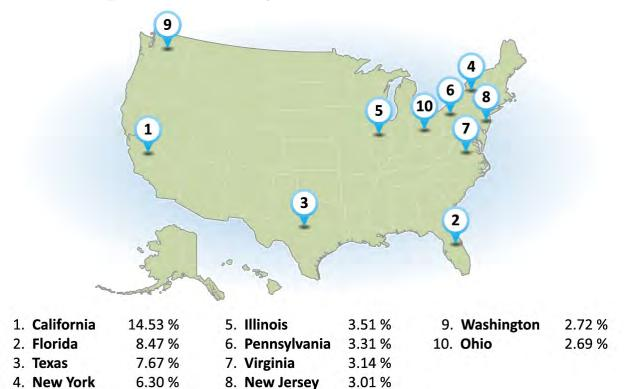
2015 Complaints Reported to IC3 by Month

64,480,846 hits to www.ic3.gov

2015 Complainant Demographics

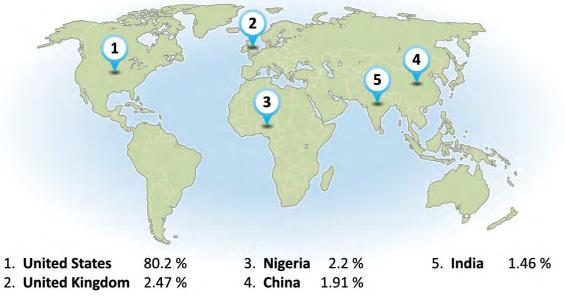
			Victims			
Age Range	Male Count	Male Loss	Female Count	Female Loss	Total Count	Total Loss
Under 20	6,086	\$ 5,535,268	4,349	\$ 2,543,810	10,435 3.62%	\$ 8,079,077
20 - 29	26,539	\$ 45,744,076	24,763	\$ 25,222,975	51,302 17.81%	\$ 70,967,050
30 - 39	30,153	\$ 102,334,135	26,866	\$ 54,706,343	57,019 19.80%	\$ 157,040,478
40 - 49	28,694	\$ 158,386,367	29,559	\$ 105,668,109	58,253 20.23%	\$ 264,054,476
50 - 59	31,473	\$ 171,954,578	27,655	\$ 115,646,653	59,128 20.53%	\$ 287,601,231
Over 60	29,453	\$ 153,157,867	22,422	\$ 129,811,342	51,875 18.01%	\$ 282,969,208
Totals	152,398 52.91%	\$ 637,112,290	135,614 47.09%	\$ 433,599,232	288,012	\$ 1,070,711,522
		Victi	ims Reporting	g Loss		
Age Range	Male Count	Male Loss	Female Count	Female Loss	Total Count	Total Loss
Under 20	3,692	\$ 5,535,268	2,538	\$ 2,543,810	6,230	\$ 8,079,077
20 - 29	15,211	\$ 45,744,676	13,232	\$ 25,225,939	28,443	\$ 70,970,615
30 - 39	15,081	\$ 102,335,066	12,113	\$ 54,706,343	27,194	\$ 157,041,409
40 - 49	12,523	\$ 158,386,367	11,636	\$ 105,668,109	24,159	\$ 264,054,476
50 - 59	11,357	\$ 171,954,578	10,501	\$ 115,646,653	21,858	\$ 287,601,231
Over 60	10,904	\$ 153,157,867	8,357	\$ 129,811,342	19,261	\$ 282,969,209
Totals	68,768	\$ 637,113,821	58,377	\$ 433,602,196	127,145	\$ 1,070,716,018
		Victims Reporti	ing Loss More	e Than \$ 100,000)	
Age Range	Male Count	Male Loss	Female Count	Female Loss	Total Count	Total Loss
Under 20	3	\$ 2,121,439	0	\$ -	3	\$ 2,121,439
20 - 29	45	\$ 18,735,565	14	\$ 4,783,682	59	\$ 23,519,247
30 - 39	140	\$ 55,442,081	80	\$ 23,745,780	220	\$ 79,187,861
40 - 49	226	\$ 102,500,408	158	\$ 57,444,806	384	\$ 159,945,214
50 - 59	223	\$ 113,188,059	227	\$ 58,234,927	450	\$ 171,422,986
Over 60	289	\$ 90,310,476	243	\$ 78,926,060	532	\$ 169,236,536
Totals	926	\$ 382,298,028	722	\$ 223,135,256	1648	\$ 605,433,284

2015 Top 10 States by Victim Location



Note: Percent of complaints reported to the IC3 when the location was provided.

2015 Top 5 Countries by Victim Location



Note: Percent of complaints reported to the IC3 when the location was provided.

2015 Crime Types

Virtual Currency

By Victim Count							
Crime Type	Victim Count	Crime Type	Victim Count				
Non-Payment/Non-Delivery	67,375	Lottery/Sweepstakes	5,324				
419/Overpayment	30,855	Malware/Scareware	3,294				
Identity Theft	21,949	Corporate Data Breach	2,499				
Auction	21,510	Ransomware	2,453				
Other	19,963	IPR/Copyright and Counterfeit	1,931				
Personal Data Breach	19,632	Investment	1,806				
Employment	18,758	Crimes Against Children	1,348				
Extortion	17,804	Civil Matter	1,148				
Credit Card Fraud	17,172	Re-shipping	1,073				
Phishing/Vishing/Smishing/Pharming	16,594	Denial of Service	1,020				
Advanced Fee	16,445	Virus	971				
Harassment/Threats of Violence	14,812	Health Care Related	465				
Confidence Fraud/Romance	12,509	Charity	411				
No Lead Value	12,187	Terrorism	361				
Government Impersonation	11,832	Hacktivist	211				
Real Estate/Rental	11,562	Gambling	131				
Business Email Compromise	7,837	Criminal Forums	62				
Misrepresentation	5,458						
Descriptors*							
Social Media	19,967	*These descriptors are used by the IC3					
Virtual Currency	1 920	only and are only available after anot	ner crime type has				

1,920

been selected.

2015 Crime Types continued

By Victim Loss						
Crime Type	Loss Amount	Crime Type	Loss Amount			
Business Email Compromise	\$ 246,226,016	Government Impersonation	\$ 12,090,159			
Confidence Fraud/Romance	\$ 203,390,531	Civil Matter	\$ 9,946,345			
Non-Payment/Non-Delivery	\$ 121,329,122	Phishing/Vishing/Smishing/Pharming	\$ 8,174,316			
Investment	\$ 119,177,899	IPR/Copyright and Counterfeit	\$ 7,230,803			
Identity Theft	\$ 57,294,589	Re-shipping	\$ 3,831,957			
Other	\$ 56,153,977	Malware/Scareware	\$ 2,912,628			
Advanced Fee	\$ 50,721,226	Denial of Service	\$ 2,770,978			
419/Overpayment	\$ 49,217,119	Ransomware	\$ 1,620,814			
Personal Data Breach	\$ 43,477,526	Charity	\$ 1,328,153			
Credit Card Fraud	\$ 41,503,502	Virus	\$ 1,230,812			
Real Estate/Rental	\$ 41,417,647	Gambling	\$ 955,360			
Corporate Data Breach	\$ 38,800,430	Health Care Related	\$ 906,343			
Employment	\$ 33,890,824	Hacktivist	\$ 171,601			
Lottery/Sweepstakes	\$ 19,365,223	Crimes Against Children	\$ 97,584			
Auction	\$ 18,906,416	Terrorism	\$ 65,789			
Misrepresentation	\$ 17,974,014	Criminal Forums	\$ 55,996			
Extortion	\$ 14,799,705	No Lead Value	\$0			
Harassment/Threats of Violence	\$ 13,126,123					
Descriptors*						
Social Media	\$ 98,652,510	*These descriptors are used by the IC3 fo	r tracking purposes			

^{\$ 8,951,910} Virtual Currency

only and are only available after another crime type has been selected.

2015 Overall State Statistics

		C	ount by Vic	tim Sta	te*		
Rank	State	Count	Percent	Rank	State	Count	Percent
1	California	34,842	14.53%	27	Louisiana	2,639	1.10%
2	Florida	20,306	8.47%	28	Connecticut	2,533	1.06%
3	Texas	18,392	7.67%	29	Kentucky	2,529	1.05%
4	New York	15,116	6.30%	30	Oklahoma	2,402	1.00%
5	Illinois	8,413	3.51%	31	Utah	1,947	0.81%
6	Pennsylvania	7,927	3.31%	32	Arkansas	1,915	0.80%
7	Virginia	7,534	3.14%	33	Kansas	1,799	0.75%
8	New Jersey	7,215	3.01%	34	lowa	1,593	0.66%
9	Washington	6,518	2.72%	35	New Mexico	1,443	0.60%
10	Ohio	6,458	2.69%	36	Alaska	1,379	0.58%
11	Georgia	6,374	2.66%	37	Mississippi	1,353	0.56%
12	Michigan	6,265	2.61%	38	West Virginia	1,083	0.45%
13	North Carolina	6,112	2.55%	39	Nebraska	1,079	0.45%
14	Maryland	5,944	2.48%	40	Hawaii	1,074	0.45%
15	Arizona	5,770	2.41%	41	Idaho	1,068	0.45%
16	Indiana	5,716	2.38%	42	New Hampshire	945	0.39%
17	Colorado	5,270	2.20%	43	District of Columbia	890	0.37%
18	Tennessee	4,571	1.91%	44	Maine	782	0.33%
19	Massachusetts	4,372	1.82%	45	Delaware	761	0.32%
20	Missouri	4,210	1.76%	46	Montana	733	0.31%
21	Nevada	3,660	1.53%	47	Rhode Island	638	0.27%
22	Alabama	3,507	1.46%	48	Wyoming	475	0.20%
23	Wisconsin	3,427	1.43%	49	South Dakota	386	0.16%
24	Minnesota	3,303	1.38%	50	Vermont	382	0.16%
25	Oregon	3,294	1.37%	51	North Dakota	368	0.15%
26	South Carolina	3,099	1.29%				

^{*}Note: This information is based on the total number of complaints from each state and the District of Columbia when the complainant provided state information.

2015 Overall State Statistics continued

		Los	s by Victi	m State	*		
Rank	State	Loss	Percent	Rank	State	Loss	Percent
1	California	\$ 195,490,403	21.75%	27	Oregon	\$ 9,630,730	1.07%
2	Florida	\$ 94,526,977	10.52%	28	Minnesota	\$ 9,310,006	1.04%
3	Texas	\$ 62,976,459	7.01%	29	Louisiana	\$ 8,255,605	0.92%
4	New York	\$ 58,083,855	6.46%	30	Oklahoma	\$ 8,027,851	0.89%
5	Illinois	\$ 33,259,081	3.70%	31	Utah	\$ 6,500,856	0.72%
6	Washington	\$ 27,642,344	3.08%	32	Alaska	\$ 6,217,134	0.69%
7	Pennsylvania	\$ 26,204,814	2.92%	33	Kentucky	\$ 6,127,717	0.68%
8	West Virginia	\$ 23,346,881	2.60%	34	Arkansas	\$ 4,817,249	0.54%
9	New Jersey	\$ 21,332,409	2.37%	35	lowa	\$ 4,239,477	0.47%
10	Michigan	\$ 20,591,750	2.29%	36	Kansas	\$ 3,879,576	0.43%
11	Virginia	\$ 20,098,497	2.24%	37	Hawaii	\$ 3,395,581	0.38%
12	North Carolina	\$ 18,901,866	2.10%	38	Mississippi	\$ 3,099,537	0.34%
13	Arizona	\$ 18,087,735	2.01%	39	New Hampshire	\$ 3,048,031	0.34%
14	Georgia	\$ 17,950,722	2.00%	40	Nebraska	\$ 2,998,359	0.33%
15	Massachusetts	\$ 16,827,318	1.87%	41	New Mexico	\$ 2,872,694	0.32%
16	Maryland	\$ 16,071,212	1.79%	42	District of Columbia	\$ 2,729,582	0.30%
17	Colorado	\$ 15,411,608	1.71%	43	Idaho	\$ 2,493,999	0.28%
18	Ohio	\$ 15,280,845	1.70%	44	Rhode Island	\$ 1,816,091	0.20%
19	Missouri	\$ 14,530,794	1.62%	45	South Dakota	\$ 1,733,244	0.19%
20	South Carolina	\$ 14,176,493	1.58%	46	Montana	\$ 1,633,263	0.18%
21	Nevada	\$ 13,192,963	1.47%	47	Delaware	\$ 1,581,291	0.18%
22	Indiana	\$ 12,275,440	1.37%	48	Wyoming	\$ 1,507,488	0.17%
23	Alabama	\$ 11,996,901	1.33%	49	Maine	\$ 1,018,078	0.11%
24	Tennessee	\$ 11,208,885	1.25%	50	North Dakota	\$ 998,022	0.11%
25	Connecticut	\$ 10,499,866	1.17%	51	Vermont	\$ 656,631	0.07%
26	Wisconsin	\$ 10,101,998	1.12%				

^{*}Note: This information is based on the total number of complaints from each state and the District of Columbia when the complainant provided state information.

2015 Overall State Statistics continued

		Co	ount by Sub	ject Sta	ate*		
Rank	State	Count	Percent	Rank	State	Count	Percent
1	California	16,430	15.76%	27	Utah	1,174	1.13%
2	Florida	9,187	8.81%	28	Oregon	1,128	1.08%
3	Texas	8,836	8.47%	29	Minnesota	1,075	1.03%
4	New York	8,324	7.98%	30	Oklahoma	981	0.94%
5	Illinois	4,088	3.92%	31	Wisconsin	905	0.87%
6	Georgia	3,707	3.56%	32	Connecticut	853	0.82%
7	Washington	3,162	3.03%	33	Kansas	833	0.80%
8	Maryland	2,606	2.50%	34	Louisiana	829	0.80%
9	Pennsylvania	2,554	2.45%	35	Kentucky	778	0.75%
10	New Jersey	2,533	2.43%	36	Mississippi	776	0.74%
11	Virginia	2,456	2.36%	37	Arkansas	733	0.70%
12	Michigan	2,450	2.35%	38	Montana	501	0.48%
13	Ohio	2,370	2.27%	39	lowa	481	0.46%
14	North Carolina	2,179	2.09%	40	New Mexico	388	0.37%
15	Arizona	2,119	2.03%	41	Hawaii	382	0.37%
16	Nevada	2,022	1.94%	42	Idaho	365	0.35%
17	Colorado	1,712	1.64%	43	Maine	336	0.32%
18	District of Columbia	1,704	1.63%	44	New Hampshire	331	0.32%
19	Missouri	1,616	1.55%	45	West Virginia	313	0.30%
20	Tennessee	1,530	1.47%	46	Alaska	273	0.26%
21	Nebraska	1,467	1.41%	47	North Dakota	239	0.23%
22	Massachusetts	1,451	1.39%	48	Vermont	214	0.21%
23	Indiana	1,377	1.32%	49	Rhode Island	212	0.20%
24	Alabama	1,344	1.29%	50	Wyoming	180	0.17%
25	Delaware	1,331	1.28%	51	South Dakota	156	0.15%
26	South Carolina	1,283	1.23%				

^{*}Note: This information is based on the total number of complaints from each state and the District of Columbia when the complainant provided state information.

2015 Overall State Statistics continued

		Lo	ss by Subj	ect Sta	te*		
Rank	State	Loss	Percent	Rank	State	Loss	Percent
1	California	\$ 98,564,264	21.26%	27	Tennessee	\$ 3,947,915	0.85%
2	Florida	\$ 58,020,800	12.52%	28	Wisconsin	\$ 3,721,315	0.80%
3	Texas	\$ 38,155,169	8.23%	29	District of Columbia	\$ 3,338,214	0.72%
4	New York	\$ 37,515,748	8.09%	30	Kentucky	\$ 3,261,528	0.70%
5	Washington	\$ 28,664,202	6.18%	31	Louisiana	\$ 3,144,587	0.68%
6	Georgia	\$ 17,470,562	3.77%	32	Oklahoma	\$ 2,950,839	0.64%
7	Illinois	\$ 12,634,514	2.73%	33	Nebraska	\$ 2,916,607	0.63%
8	New Jersey	\$ 10,327,703	2.23%	34	Connecticut	\$ 2,833,694	0.61%
9	Arizona	\$ 8,931,248	1.93%	35	Kansas	\$ 2,568,634	0.55%
10	New Hampshire	\$ 8,711,996	1.88%	36	Arkansas	\$ 2,382,740	0.51%
11	Virginia	\$ 8,078,016	1.74%	37	Delaware	\$ 2,077,604	0.45%
12	Pennsylvania	\$ 7,554,567	1.63%	38	Mississippi	\$ 1,962,877	0.42%
13	Maryland	\$ 7,451,385	1.61%	39	New Mexico	\$ 1,314,789	0.28%
14	Massachusetts	\$ 7,315,222	1.58%	40	Wyoming	\$ 1,264,721	0.27%
15	Nevada	\$ 7,204,030	1.55%	41	Montana	\$ 1,246,283	0.27%
16	North Carolina	\$ 6,603,010	1.42%	42	Iowa	\$ 1,198,516	0.26%
17	Ohio	\$ 6,580,670	1.42%	43	Hawaii	\$ 1,175,443	0.25%
18	Colorado	\$ 6,517,518	1.41%	44	Maine	\$ 1,106,347	0.24%
19	Michigan	\$ 6,128,788	1.32%	45	Idaho	\$ 1,037,583	0.22%
20	Missouri	\$ 5,315,025	1.15%	46	Rhode Island	\$ 926,141	0.20%
21	Minnesota	\$ 5,254,848	1.13%	47	Alaska	\$ 781,146	0.17%
22	Utah	\$ 5,214,516	1.12%	48	West Virginia	\$ 652,806	0.14%
23	South Carolina	\$ 4,805,653	1.04%	49	Vermont	\$ 639,755	0.14%
24	Indiana	\$ 4,789,556	1.03%	50	North Dakota	\$ 626,699	0.14%
25	Alabama	\$ 4,168,804	0.90%	51	South Dakota	\$ 417,723	0.09%
26	Oregon	\$ 4,058,626	0.88%				

^{*}Note: This information is based on the total number of complaints from each state and the District of Columbia when the complainant provided state information.

2015 State by State Statistics

In an effort to better equip law enforcement with data specific to their jurisdictions, the IC3 implemented an enhanced reporting program in 2015. Using the new program, the IC3 developed numerous ad hoc reports that can be generated for cities, states, or countries and crime types. These improvements permit personnel to generate a report on a specific area of responsibility (AOR), which can be used by the law enforcement agencies to develop a better understanding of the types of computer-enabled crimes in their jurisdictions.

This section details the types of complaints received by the IC3 for each of the 50 states and the District of Columbia utilizing the new reporting capabilities. It is based on the total number of complaints and loss amounts from each state and the District of Columbia when the complainant provided state information.



Victim Demographics							
Age Range	Male Count	Male Loss	Female Count	Female Loss	Total Count	Total Loss	
Under 20	67	\$ 32,246	65	\$ 18,419	132	\$ 50,665	
20 - 29	254	\$ 221,802	359	\$ 341,278	613	\$ 563,080	
30 - 39	301	\$ 231,722	388	\$ 290,212	689	\$ 521,934	
40 - 49	276	\$ 935,547	376	\$ 550,994	652	\$ 1,486,542	
50 - 59	303	\$ 905,213	413	\$ 3,025,804	716	\$ 3,931,017	
Over 60	387	\$ 3,107,362	318	\$ 2,336,301	705	\$ 5,443,663	
Totals	1,588	\$ 5,433,892	1,919	\$ 6,563,009	3,507	\$ 11,996,901	

Crime Type by Victim Count							
Crime Type	Victim Count	Crime Type	Victim Count				
Non-Payment/Non-Delivery	730	Misrepresentation	45				
Credit Card Fraud	532	Ransomware	34				
419/Overpayment	351	Malware/Scareware	26				
Identity Theft	260	Corporate Data Breach	20				
Extortion	248	Civil Matter	19				
Personal Data Breach	248	Investment	18				
Advanced Fee	241	Re-shipping	14				
Other	227	IPR/Copyright and Counterfeit	11				
Employment	216	Crimes Against Children	10				
Harassment/Threats of Violence	183	Virus	10				
Auction	169	Terrorism	7				
Phishing/Vishing/Smishing/Pharming	163	Denial of Service	5				
Government Impersonation	162	Hacktivist	5				
Confidence Fraud/Romance	151	Health Care Related	4				
Lottery/Sweepstakes	113	Charity	3				
Real Estate/Rental	73	Gambling	1				
Business Email Compromise	64	Criminal Forums	0				
No Lead Value	61						

Descriptors*		
Social Media	295	*
Virtual Currency	12	

^{*}These descriptors are used by the IC3 for tracking purposes only and are only available after another crime type has been selected.



Crime Type by Loss (Victim Location)				
Crime Type	Loss Amount	Crime Type	Loss Amount	
Confidence Fraud/Romance	\$ 3,298,380	Phishing/Vishing/Smishing/Pharming	\$ 33,759	
Extortion	\$ 2,152,823	Harassment/Threats of Violence	\$ 18,396	
Business Email Compromise	\$ 1,584,151	Re-shipping	\$ 8,981	
Non-Payment/Non-Delivery	\$ 1,163,099	Civil Matter	\$ 5,947	
Real Estate/Rental	\$ 1,022,740	IPR/Copyright and Counterfeit	\$ 5,810	
419/Overpayment	\$ 921,943	Virus	\$ 2,730	
Advanced Fee	\$ 763,833	Ransomware	\$ 2,553	
Lottery/Sweepstakes	\$ 504,423	Crimes Against Children	\$ 2,000	
Credit Card Fraud	\$ 430,802	Gambling	\$ 1,400	
Identity Theft	\$ 398,174	Denial of Service	\$ 1,296	
Employment	\$ 354,790	Health Care Related	\$ 1,227	
Misrepresentation	\$ 162,420	Malware/Scareware	\$ 1,049	
Investment	\$ 152,120	Hacktivist	\$ 1,000	
Other	\$ 149,836	Charity	\$ 10	
Corporate Data Breach	\$ 149,792	No Lead Value	\$ -	
Auction	\$ 138,014	Terrorism	\$ -	
Personal Data Breach	\$ 106,546	Criminal Forums	\$ -	
Government Impersonation	\$ 63,257			

Descriptors*	
Social Media	\$ 722,779
Virtual Currency	\$ 23,235

^{*}These descriptors are used by the IC3 for tracking purposes only and are only available after another crime type has been selected.



Crime Type by Subject Count				
Crime Type	Subject Count	Crime Type	Subject Count	
Non-Payment/Non-Delivery	494	Misrepresentation	24	
419/Overpayment	140	Civil Matter	8	
Auction	98	Corporate Data Breach	6	
Identity Theft	83	Denial of Service	6	
Harassment/Threats of Violence	79	Crimes Against Children	4	
Extortion	74	IPR/Copyright and Counterfeit	4	
Credit Card Fraud	73	Investment	4	
Personal Data Breach	72	Re-shipping	4	
Advanced Fee	71	Malware/Scareware	3	
Other	67	Hacktivist	2	
Employment	61	Ransomware	2	
Confidence Fraud/Romance	55	Charity	1	
Real Estate/Rental	49	Health Care Related	1	
Business Email Compromise	39	Terrorism	1	
No Lead Value	36	Virus	1	
Phishing/Vishing/Smishing/Pharming	29	Criminal Forums	0	
Lottery/Sweepstakes	25	Gambling	0	
Government Impersonation	24			

Descriptors*		
Social Media	96	*The
Virtual Currency	4	only bee

ese descriptors are used by the IC3 for tracking purposes ly and are only available after another crime type has en selected.



Crime Type by Loss (Subject Location)				
Crime Type	Loss Amount	Crime Type	Loss Amount	
Investment	\$ 1,600,000	Denial of Service	\$ 6,200	
Non-Payment/Non-Delivery	\$ 790,656	Government Impersonation	\$ 2,862	
Confidence Fraud/Romance	\$ 531,028	Crimes Against Children	\$ 2,000	
Business Email Compromise	\$ 233,680	Hacktivist	\$ 1,000	
Other	\$ 224,911	Harassment/Threats of Violence	\$ 655	
Real Estate/Rental	\$ 169,226	Malware/Scareware	\$ 602	
Identity Theft	\$ 163,578	Civil Matter	\$ 389	
Auction	\$ 159,234	Charity	\$ 93	
419/Overpayment	\$ 132,221	Re-shipping	\$ 1	
IPR/Copyright and Counterfeit	\$ 101,351	Corporate Data Breach	\$ -	
Credit Card Fraud	\$ 95,182	Health Care Related	\$ -	
Personal Data Breach	\$ 94,605	No Lead Value	\$ -	
Advanced Fee	\$ 92,769	Ransomware	\$ -	
Employment	\$ 75,102	Terrorism	\$ -	
Misrepresentation	\$ 43,249	Virus	\$ -	
Phishing/Vishing/Smishing/Pharming	\$ 34,100	Criminal Forums	\$ -	
Lottery/Sweepstakes	\$ 28,006	Gambling	\$ -	
Extortion	\$ 16,903			

Descriptors*	
Social Media	\$ 114,644
Virtual Currency	\$ -

^{*}These descriptors are used by the IC3 for tracking purposes only and are only available after another crime type has been selected.



Victim Demographics						
Age Range	Male Count	Male Loss	Female Count	Female Loss	Total Count	Total Loss
Under 20	22	\$ 15,112	13	\$ 3,974	35	\$ 19,086
20 – 29	73	\$ 70,803	54	\$ 46,135	127	\$ 116,938
30 – 39	80	\$ 142,974	54	\$ 69,815	134	\$ 212,789
40 – 49	71	\$ 200,313	84	\$ 50,978	155	\$ 251,292
50 – 59	613	\$ 5,082,542	116	\$ 284,959	729	\$ 5,367,501
Above 60	109	\$ 128,131	90	\$ 121,398	199	\$ 249,529
Totals	968	\$ 5,639,875	411	\$ 577,260	1,379	\$ 6,217,134

Crime Type by Victim Count					
Crime Type	Victim Count	Crime Type	Victim Count		
No Lead Value	274	Misrepresentation	12		
Other	257	Malware/Scareware	11		
Non-Payment/Non-Delivery	126	Ransomware	9		
Phishing/Vishing/Smishing/Pharming	115	Corporate Data Breach	7		
419/Overpayment	103	Investment	7		
Extortion	81	Crimes Against Children	6		
Advanced Fee	74	IPR/Copyright and Counterfeit	6		
Identity Theft	69	Civil Matter	2		
Personal Data Breach	69	Charity	1		
Lottery/Sweepstakes	55	Hacktivist	1		
Real Estate/Rental	52	Virus	1		
Confidence Fraud/Romance	50	Criminal Forums	0		
Harassment/Threats of Violence	50	Denial of Service	0		
Credit Card Fraud	48	Gambling	0		
Government Impersonation	48	Health Care Related	0		
Employment	41	Re-shipping	0		
Auction	22	Terrorism	0		
Business Email Compromise	21				

Descriptors*	
Social Media	69
Virtual Currency	4

^{*}These descriptors are used by the IC3 for tracking purposes only and are only available after another crime type has been selected.



	Crime Type by Lo	ss (Victim Location)	
Crime Type	Loss Amount	Crime Type	Loss Amount
Misrepresentation	\$ 4,737,191	Phishing/Vishing/Smishing/Pharming	\$ 5,995
Confidence Fraud/Romance	\$ 799,420	Crimes Against Children	\$ 2,659
Non-Payment/Non-Delivery	\$ 175,046	Corporate Data Breach	\$ 2,030
Identity Theft	\$ 117,672	IPR/Copyright and Counterfeit	\$ 1,700
419/Overpayment	\$ 103,997	Civil Matter	\$ 486
Credit Card Fraud	\$ 64,708	Virus	\$ 100
Investment	\$ 62,600	Business Email Compromise	\$ -
Real Estate/Rental	\$ 50,951	Charity	\$ -
Harassment/Threats of Violence	\$ 48,000	Hacktivist	\$ -
Employment	\$ 43,227	No Lead Value	\$ -
Advanced Fee	\$ 41,088	Ransomware	\$ -
Other	\$ 41,057	Criminal Forums	\$ -
Extortion	\$ 30,175	Denial of Service	\$ -
Lottery/Sweepstakes	\$ 28,504	Gambling	\$ -
Personal Data Breach	\$ 22,985	Health Care Related	\$ -
Auction	\$ 15,858	Re-shipping	\$ -
Malware/Scareware	\$ 9,910	Terrorism	\$ -
Government Impersonation	\$ 8,965		

Descriptors*	
Social Media	\$ 5,392,823
Virtual Currency	\$ -

^{*}These descriptors are used by the IC3 for tracking purposes only and are only available after another crime type has been selected.



Crime Type by Subject Count					
Crime Type	Subject Count	Crime Type	Subject Count		
Non-Payment/Non-Delivery	113	Government Impersonation	2		
419/Overpayment	23	Investment	2		
Other	20	Corporate Data Breach	1		
Real Estate/Rental	20	Crimes Against Children	1		
Harassment/Threats of Violence	17	Denial of Service	1		
Employment	15	Hacktivist	1		
No Lead Value	15	Health Care Related	1		
Personal Data Breach	14	IPR/Copyright and Counterfeit	1		
Advanced Fee	13	Malware/Scareware	1		
Identity Theft	13	Ransomware	1		
Auction	11	Charity	0		
Confidence Fraud/Romance	11	Civil Matter	0		
Credit Card Fraud	9	Criminal Forums	0		
Extortion	7	Gambling	0		
Phishing/Vishing/Smishing/Pharming	7	Re-shipping	0		
Lottery/Sweepstakes	5	Terrorism	0		
Misrepresentation	4	Virus	0		
Business Email Compromise	2				

Descriptors*	
Social Media	18
Virtual Currency	1

^{*}These descriptors are used by the IC3 for tracking purposes only and are only available after another crime type has been selected.



	Crime Type by Los	s (Subject Location)	
Crime Type	Loss Amount	Crime Type	Loss Amount
Confidence Fraud/Romance	\$ 351,315	Investment	\$ 1,500
Non-Payment/Non-Delivery	\$ 283,370	Phishing/Vishing/Smishing/Pharming	\$ 180
Advanced Fee	\$ 62,840	Business Email Compromise	\$ -
Employment	\$ 60,000	Crimes Against Children	\$ -
Credit Card Fraud	\$ 21,808	Denial of Service	\$ -
Other	\$ 17,937	Hacktivist	\$ -
Real Estate/Rental	\$ 10,406	Health Care Related	\$ -
Auction	\$ 10,370	Malware/Scareware	\$ -
Identity Theft	\$ 9,874	No Lead Value	\$ -
419/Overpayment	\$ 9,815	Ransomware	\$ -
Personal Data Breach	\$ 9,165	Charity	\$ -
Harassment/Threats of Violence	\$ 4,200	Civil Matter	\$ -
Government Impersonation	\$ 3,520	Criminal Forums	\$ -
IPR/Copyright and Counterfeit	\$ 3,240	Gambling	\$ -
Lottery/Sweepstakes	\$ 2,800	Re-shipping	\$ -
Extortion	\$ 2,582	Terrorism	\$ -
Corporate Data Breach	\$ 2,000	Virus	\$ -
Misrepresentation	\$ 1,524		

Descriptors*	
Social Media	\$ 44,906
Virtual Currency	\$ -

^{*}These descriptors are used by the IC3 for tracking purposes only and are only available after another crime type has been selected.

Arizona

Victim Demographics						
Age Range	Male Count	Male Loss	Female Count	Female Loss	Total Count	Total Loss
Under 20	111	\$ 54,363	90	\$ 58,705	201	\$ 113,068
20 - 29	427	\$ 429,037	447	\$ 352,720	874	\$ 781,757
30 - 39	496	\$ 1,621,952	479	\$ 1,003,438	975	\$ 2,625,390
40 - 49	584	\$ 1,801,561	564	\$ 1,236,456	1,148	\$ 3,038,017
50 - 59	576	\$ 2,012,374	634	\$ 2,367,852	1,210	\$ 4,380,226
Above 60	765	\$ 3,171,507	597	\$ 3,961,237	1,362	\$ 7,132,744
Totals	2,959	\$ 9,090,793	2,811	\$ 8,980,409	5,770	\$ 18,071,202

Crime Type by Victim Count			
Crime Type	Victim Count	Crime Type	Victim Count
Non-Payment/Non-Delivery	1194	Misrepresentation	99
419/Overpayment	871	Malware/Scareware	70
Employment	524	Corporate Data Breach	46
Personal Data Breach	470	Ransomware	42
Identity Theft	428	Crimes Against Children	38
Harassment/Threats of Violence	402	Re-shipping	36
Advanced Fee	388	Investment	28
Extortion	339	Civil Matter	26
Phishing/Vishing/Smishing/Pharming	333	IPR/Copyright and Counterfeit	23
Auction	323	Virus	21
Real Estate/Rental	301	Denial of Service	20
Confidence Fraud/Romance	300	Terrorism	12
Government Impersonation	295	Charity	8
Credit Card Fraud	294	Hacktivist	6
Other	285	Health Care Related	5
Lottery/Sweepstakes	132	Gambling	2
Business Email Compromise	130	Criminal Forums	0
No Lead Value	118		

Descriptors*		
Social Media	503	*These
Virtual Currency	37	only ar been s

descriptors are used by the IC3 for tracking purposes and are only available after another crime type has selected.



Crime Type by Loss (Victim Location)				
Crime Type	Loss Amount	Crime Type	Loss Amount	
Confidence Fraud/Romance	\$ 4,455,945	Misrepresentation	\$ 167,936	
Business Email Compromise	\$ 2,452,072	Phishing/Vishing/Smishing/Pharming	\$ 138,503	
Non-Payment/Non-Delivery	\$ 2,366,651	Extortion	\$ 133,342	
Real Estate/Rental	\$ 2,109,483	Civil Matter	\$ 127,832	
Advanced Fee	\$ 1,274,095	Re-shipping	\$ 41,674	
Investment	\$ 1,213,768	Malware/Scareware	\$ 39,733	
Credit Card Fraud	\$ 798,207	Charity	\$ 25,994	
419/Overpayment	\$ 796,362	Ransomware	\$ 14,712	
Identity Theft	\$ 736,905	Virus	\$ 5,695	
Lottery/Sweepstakes	\$ 666,752	Gambling	\$ 4,000	
Other	\$ 559,664	Denial of Service	\$ 1,530	
Employment	\$ 488,812	Terrorism	\$ 1,191	
Personal Data Breach	\$ 473,833	Crimes Against Children	\$ 391	
IPR/Copyright and Counterfeit	\$ 410,735	Hacktivist	\$ -	
Corporate Data Breach	\$ 403,029	Health Care Related	\$ -	
Auction	\$ 393,793	No Lead Value	\$ -	
Harassment/Threats of Violence	\$ 361,563	Criminal Forums	\$ -	
Government Impersonation	\$ 271,989			

Descriptors*	
Social Media	\$ 1,881,724
Virtual Currency	\$ 40,036

^{*}These descriptors are used by the IC3 for tracking purposes only and are only available after another crime type has been selected.

Arizona continued

Crime Type by Subject Count			
Crime Type	Subject Count	Crime Type	Subject Count
Non-Payment/Non-Delivery	657	Civil Matter	21
419/Overpayment	184	Lottery/Sweepstakes	19
Harassment/Threats of Violence	183	Corporate Data Breach	15
Auction	153	Government Impersonation	12
Personal Data Breach	146	Malware/Scareware	12
Other	136	IPR/Copyright and Counterfeit	11
Employment	129	Crimes Against Children	8
Identity Theft	126	Denial of Service	6
Credit Card Fraud	120	Virus	6
Advanced Fee	98	Health Care Related	5
Confidence Fraud/Romance	93	Re-shipping	5
Real Estate/Rental	93	Charity	4
No Lead Value	77	Ransomware	2
Misrepresentation	67	Terrorism	2
Phishing/Vishing/Smishing/Pharming	59	Criminal Forums	1
Business Email Compromise	53	Gambling	1
Extortion	52	Hacktivist	1
Investment	46		

Descriptors*	
Social Media	165
Virtual Currency	0

^{*}These descriptors are used by the IC3 for tracking purposes only and are only available after another crime type has been selected.



Crime Type by Loss (Subject Location)			
Crime Type	Loss Amount	Crime Type	Loss Amount
Investment	\$ 2,401,908	Civil Matter	\$ 65,368
Non-Payment/Non-Delivery	\$ 2,029,790	Gambling	\$ 40,000
Confidence Fraud/Romance	\$ 905,729	Phishing/Vishing/Smishing/Pharming	\$ 24,672
Business Email Compromise	\$ 772,423	Charity	\$ 21,253
Other	\$ 623,805	IPR/Copyright and Counterfeit	\$ 18,537
Real Estate/Rental	\$ 514,134	Virus	\$ 8,000
Employment	\$ 381,132	Health Care Related	\$ 3,263
Credit Card Fraud	\$ 331,242	Terrorism	\$ 2,500
Corporate Data Breach	\$ 325,093	Re-shipping	\$ 2,190
Advanced Fee	\$ 298,802	Government Impersonation	\$ 2,144
Identity Theft	\$ 275,463	Malware/Scareware	\$ 1,749
Auction	\$ 210,799	Ransomware	\$ 707
Misrepresentation	\$ 198,676	Denial of Service	\$ 520
Personal Data Breach	\$ 198,506	Crimes Against Children	\$ -
419/Overpayment	\$ 162,943	Criminal Forums	\$ -
Harassment/Threats of Violence	\$ 108,792	Hacktivist	\$ -
Lottery/Sweepstakes	\$ 106,604	No Lead Value	\$ -
Extortion	\$ 100,865		

Descriptors*	
Social Media	\$ 496,927
Virtual Currency	\$ -

^{*}These descriptors are used by the IC3 for tracking purposes only and are only available after another crime type has been selected.

Arkansas

Victim Demographics								
Age Range	Male Count	Male Loss	Female Count	Female Loss	Total Count	Total Loss		
Under 20	35	\$ 18,648	32	\$ 8,122	67	\$ 26,770		
20 - 29	100	\$ 149,957	135	\$ 101,229	235	\$ 251,186		
30 - 39	168	\$ 496,622	191	\$ 754,728	359	\$ 1,251,350		
40 - 49	129	\$ 133,020	351	\$ 600,027	480	\$ 733,047		
50 - 59	156	\$ 198,063	179	\$ 231,872	335	\$ 429,935		
Above 60	243	\$ 1,678,068	196	\$ 446,892	439	\$ 2,124,960		
Totals	831	\$ 2,674,378	1,084	\$ 2,142,871	1,915	\$ 4,817,249		

Crime Type	Victim Count		
		Crime Type	Victim Count
Non-Payment/Non-Delivery	380	Misrepresentation	28
419/Overpayment	208	Ransomware	22
Personal Data Breach	195	Malware/Scareware	21
Other	162	Corporate Data Breach	14
Harassment/Threats of Violence	143	Crimes Against Children	14
Advanced Fee	130	Investment	11
Identity Theft	125	IPR/Copyright and Counterfeit	10
Confidence Fraud/Romance	109	Re-shipping	7
Extortion	105	Denial of Service	6
Employment	103	Civil Matter	5
Lottery/Sweepstakes	102	Virus	3
Auction	97	Charity	2
Government Impersonation	93	Health Care Related	2
Phishing/Vishing/Smishing/Pharming	92	Criminal Forums	0
Credit Card Fraud	74	Gambling	0
No Lead Value	65	Hacktivist	0
Real Estate/Rental	55	Terrorism	0
Business Email Compromise	35		

Descriptors*	
Social Media	188
Virtual Currency	9

^{*}These descriptors are used by the IC3 for tracking purposes only and are only available after another crime type has been selected.

Arkansas continued

Crime Type by Loss (Victim Location)				
Crime Type	Loss Amount	Crime Type	Loss Amount	
Confidence Fraud/Romance	\$ 903,732	Government Impersonation	\$ 30,488	
Investment	\$ 864,074	Extortion	\$ 28,486	
Personal Data Breach	\$ 712,456	Misrepresentation	\$ 26,819	
Non-Payment/Non-Delivery	\$ 631,163	Phishing/Vishing/Smishing/Pharming	\$ 8,468	
Credit Card Fraud	\$ 469,872	Health Care Related	\$ 5,800	
Business Email Compromise	\$ 374,458	IPR/Copyright and Counterfeit	\$ 4,929	
Lottery/Sweepstakes	\$ 260,573	Re-shipping	\$ 4,465	
419/Overpayment	\$ 180,098	Charity	\$ 1,293	
Employment	\$ 150,560	Malware/Scareware	\$ 1,099	
Advanced Fee	\$ 131,577	Denial of Service	\$ 50	
Other	\$ 120,795	Crimes Against Children	\$ -	
Identity Theft	\$ 116,743	No Lead Value	\$ -	
Harassment/Threats of Violence	\$ 97,776	Virus	\$ -	
Auction	\$ 87,724	Criminal Forums	\$ -	
Real Estate/Rental	\$ 80,350	Gambling	\$ -	
Corporate Data Breach	\$ 64,500	Hacktivist	\$ -	
Ransomware	\$ 46,705	Terrorism	\$ -	
Civil Matter	\$ 41,254			

Descriptors*	
Social Media	\$ 545,277
Virtual Currency	\$ 7,892

^{*}These descriptors are used by the IC3 for tracking purposes only and are only available after another crime type has been selected.

Arkansas continued

Crime Type by Subject Count					
Crime Type	Subject Count	Crime Type	Subject Count		
Non-Payment/Non-Delivery	208	Civil Matter	6		
419/Overpayment	117	IPR/Copyright and Counterfeit	6		
Personal Data Breach	87	Malware/Scareware	6		
Employment	69	Crimes Against Children	5		
Harassment/Threats of Violence	67	Government Impersonation	4		
Auction	64	Investment	4		
Real Estate/Rental	49	Corporate Data Breach	3		
Advanced Fee	48	Charity	2		
Other	46	Denial of Service	2		
No Lead Value	41	Re-shipping	1		
Identity Theft	33	Virus	1		
Credit Card Fraud	27	Criminal Forums	0		
Confidence Fraud/Romance	16	Gambling	0		
Lottery/Sweepstakes	16	Hacktivist	0		
Phishing/Vishing/Smishing/Pharming	12	Health Care Related	0		
Business Email Compromise	9	Ransomware	0		
Extortion	8	Terrorism	0		
Misrepresentation	8				

Descriptors*	
Social Media	47
Virtual Currency	1

^{*}These descriptors are used by the IC3 for tracking purposes only and are only available after another crime type has been selected.

Arkansas continued

Crime Type by Loss (Subject Location)				
Crime Type	Loss Amount	Crime Type	Loss Amount	
Investment	\$ 804,500	Corporate Data Breach	\$ 9,361	
Confidence Fraud/Romance	\$ 367,959	IPR/Copyright and Counterfeit	\$ 5,279	
Non-Payment/Non-Delivery	\$ 340,670	Denial of Service	\$ 5,000	
Credit Card Fraud	\$ 269,438	Phishing/Vishing/Smishing/Pharming	\$ 2,898	
Identity Theft	\$ 244,897	Extortion	\$ 2,202	
Personal Data Breach	\$ 186,612	Government Impersonation	\$ 1,323	
Auction	\$ 131,756	Crimes Against Children	\$ -	
Other	\$ 93,014	Malware/Scareware	\$ -	
Civil Matter	\$ 86,192	No Lead Value	\$ -	
419/Overpayment	\$ 85,319	Re-shipping	\$ -	
Advanced Fee	\$ 74,898	Virus	\$ -	
Harassment/Threats of Violence	\$ 71,641	Criminal Forums	\$ -	
Business Email Compromise	\$ 71,450	Gambling	\$ -	
Employment	\$ 59,688	Hacktivist	\$ -	
Real Estate/Rental	\$ 53,486	Health Care Related	\$ -	
Charity	\$ 35,590	Ransomware	\$ -	
Misrepresentation	\$ 26,554	Terrorism	\$ -	
Lottery/Sweepstakes	\$ 10,942			

Descriptors*	
Social Media	\$ 160,319
Virtual Currency	\$ 2,202

^{*}These descriptors are used by the IC3 for tracking purposes only and are only available after another crime type has been selected.



Victim Demographics						
Age Range	Male Count	Male Loss	Female Count	Female Loss	Total Count	Total Loss
Under 20	707	\$ 495,369	553	\$ 386,599	1,260	\$ 881,969
20 - 29	3,449	\$ 4,999,666	2,921	\$ 4,802,967	6,370	\$ 9,802,632
30 - 39	3,719	\$ 11,078,715	3,059	\$ 7,108,033	6,778	\$ 18,186,748
40 - 49	3,931	\$ 18,431,245	3,326	\$ 27,894,841	7,257	\$ 46,326,086
50 - 59	3,361	\$ 57,942,971	3,326	\$ 18,610,720	6,687	\$ 76,553,691
Above 60	3,665	\$ 25,945,345	2,825	\$ 17,793,931	6,490	\$ 43,739,277
Totals	18,832	\$ 118,893,311	16,010	\$ 76,597,092	34,842	\$ 195,490,403

Crime Type by Victim Count					
Crime Type	Victim Count	Crime Type	Victim Count		
Non-Payment/Non-Delivery	8,368	Malware/Scareware	419		
419/Overpayment	3,292	Lottery/Sweepstakes	411		
Auction	3,025	Corporate Data Breach	377		
Identity Theft	2,943	IPR/Copyright and Counterfeit	277		
Personal Data Breach	2,757	Ransomware	271		
Employment	2,335	Investment	184		
Extortion	2,283	Crimes Against Children	181		
Other	2,227	Civil Matter	151		
Harassment/Threats of Violence	2,025	Denial of Service	140		
Credit Card Fraud	1,984	Virus	130		
Advanced Fee	1,851	Re-shipping	128		
Real Estate/Rental	1,844	Health Care Related	49		
Phishing/Vishing/Smishing/Pharming	1,654	Charity	48		
Government Impersonation	1,375	Terrorism	41		
Confidence Fraud/Romance	1,337	Hacktivist	32		
Business Email Compromise	1,335	Gambling	14		
No Lead Value	1,210	Criminal Forums	6		
Misrepresentation	733				

Descriptors*		
Social Media	2,159	*These descrip
Virtual Currency	296	only and are been selected

iptors are used by the IC3 for tracking purposes only available after another crime type has ed.



Crime Type by Loss (Victim Location)					
Crime Type	Loss Amount	Crime Type	Loss Amount		
Business Email Compromise	\$ 64,591,815	Lottery/Sweepstakes	\$ 1,717,833		
Investment	\$ 33,154,141	IPR/Copyright and Counterfeit	\$ 1,685,536		
Confidence Fraud/Romance	\$ 30,187,640	Extortion	\$ 1,517,635		
Non-Payment/Non-Delivery	\$ 16,558,599	Phishing/Vishing/Smishing/Pharming	\$ 1,376,106		
Identity Theft	\$ 14,382,353	Denial of Service	\$ 1,037,383		
Personal Data Breach	\$ 9,571,641	Re-shipping	\$ 287,716		
Real Estate/Rental	\$ 7,883,580	Ransomware	\$ 265,542		
Credit Card Fraud	\$ 6,850,507	Malware/Scareware	\$ 253,097		
Advanced Fee	\$ 6,210,318	Virus	\$ 174,681		
419/Overpayment	\$ 5,979,876	Charity	\$ 161,385		
Corporate Data Breach	\$ 5,755,044	Gambling	\$ 88,530		
Other	\$ 5,354,064	Criminal Forums	\$ 50,000		
Employment	\$ 4,434,224	Hacktivist	\$ 47,210		
Auction	\$ 2,349,942	Crimes Against Children	\$ 44,633		
Civil Matter	\$ 2,172,339	Health Care Related	\$ 25,524		
Misrepresentation	\$ 1,993,941	No Lead Value	\$ -		
Government Impersonation	\$ 1,887,753	Terrorism	\$ -		
Harassment/Threats of Violence	\$ 1,781,105				

Descriptors*	
Social Media	\$ 15,996,712
Virtual Currency	\$ 381,825

^{*}These descriptors are used by the IC3 for tracking purposes only and are only available after another crime type has been selected.

California continued

Crime Type by Subject Count					
Crime Type	Subject Count	Crime Type	Subject Count		
Non-Payment/Non-Delivery	4,260	Government Impersonation	272		
419/Overpayment	1,586	IPR/Copyright and Counterfeit	162		
Auction	1,558	Investment	154		
Advanced Fee	1,228	Malware/Scareware	151		
Personal Data Breach	1,176	Civil Matter	144		
Harassment/Threats of Violence	1,149	Corporate Data Breach	103		
Identity Theft	1,100	Crimes Against Children	56		
Credit Card Fraud	1,095	Re-shipping	48		
Employment	1,002	Denial of Service	47		
Extortion	933	Virus	40		
Real Estate/Rental	928	Ransomware	32		
Other	917	Charity	29		
Confidence Fraud/Romance	747	Health Care Related	27		
Phishing/Vishing/Smishing/Pharming	621	Terrorism	10		
No Lead Value	607	Gambling	9		
Misrepresentation	569	Hacktivist	3		
Lottery/Sweepstakes	431	Criminal Forums	0		
Business Email Compromise	277				

Descriptors*	
Social Media	1,429
Virtual Currency	51

^{*}These descriptors are used by the IC3 for tracking purposes only and are only available after another crime type has been selected.

California continued

	Crime Type by Los	ss (Subject Location)	
Crime Type	Loss Amount	Crime Type	Loss Amount
Investment	\$ 37,644,226	Government Impersonation	\$ 832,429
Confidence Fraud/Romance	\$ 18,707,064	Extortion	\$ 639,309
Non-Payment/Non-Delivery	\$ 11,250,538	Denial of Service	\$ 514,030
Identity Theft	\$ 6,400,659	Lottery/Sweepstakes	\$ 489,131
Business Email Compromise	\$ 5,544,909	Phishing/Vishing/Smishing/Pharming	\$ 241,427
Real Estate/Rental	\$ 5,459,444	Malware/Scareware	\$ 196,592
Other	\$ 3,889,374	Re-shipping	\$ 152,783
Personal Data Breach	\$ 3,589,663	Health Care Related	\$ 91,961
Credit Card Fraud	\$ 3,059,964	Charity	\$ 72,843
Misrepresentation	\$ 2,711,520	Gambling	\$ 57,020
Advanced Fee	\$ 2,576,353	Ransomware	\$ 42,918
419/Overpayment	\$ 2,146,323	Crimes Against Children	\$ 20,551
Employment	\$ 1,969,903	Virus	\$ 9,591
Auction	\$ 1,771,682	Hacktivist	\$ -
Harassment/Threats of Violence	\$ 1,722,688	No Lead Value	\$ -
Corporate Data Breach	\$ 1,591,851	Terrorism	\$ -
Civil Matter	\$ 1,306,002	Criminal Forums	\$ -
IPR/Copyright and Counterfeit	\$ 1,153,005		

Descriptors*	
Social Media	\$ 8,378,278
Virtual Currency	\$ 49,371

^{*}These descriptors are used by the IC3 for tracking purposes only and are only available after another crime type has been selected.

Colorado

Victim Demographics						
Age Range	Male Count	Male Loss	Female Count	Female Loss	Total Count	Total Loss
Under 20	88	\$ 56,778	80	\$ 27,398	168	\$ 84,176
20 - 29	406	\$ 428,419	401	\$ 906,195	807	\$ 1,334,614
30 - 39	540	\$ 1,019,440	532	\$ 823,471	1,072	\$ 1,842,912
40 - 49	458	\$ 2,221,805	489	\$ 1,346,111	947	\$ 3,567,916
50 - 59	560	\$ 1,727,503	578	\$ 1,993,077	1,138	\$ 3,720,579
Above 60	601	\$ 2,534,824	537	\$ 2,326,587	1,138	\$ 4,861,412
Totals	2,653	\$ 7,988,770	2,617	\$ 7,422,838	5,270	\$ 15,411,608

	Crime Type b	y Victim Count	
Crime Type	Victim Count	Crime Type	Victim Count
Non-Payment/Non-Delivery	1,017	Misrepresentation	85
419/Overpayment	738	Malware/Scareware	63
Extortion	448	Corporate Data Breach	44
Employment	417	Ransomware	36
Real Estate/Rental	398	Investment	28
Personal Data Breach	378	IPR/Copyright and Counterfeit	26
Identity Theft	374	Civil Matter	24
Advanced Fee	360	Re-shipping	15
Phishing/Vishing/Smishing/Pharming	321	Crimes Against Children	14
Other	315	Virus	14
Government Impersonation	307	Charity	8
Confidence Fraud/Romance	255	Denial of Service	7
Credit Card Fraud	243	Health Care Related	5
Auction	230	Terrorism	4
Harassment/Threats of Violence	219	Gambling	2
Business Email Compromise	163	Criminal Forums	1
No Lead Value	162	Hacktivist	1
Lottery/Sweepstakes	101		

Descriptors*		
Social Media	305	*These descriptors are used by the IC3 for tracking purposes only and are only available after another crime type has
Virtual Currency	27	been selected.

Colorado continued

	Crime Type by Los	s (Victim Location)	
Crime Type	Loss Amount	Crime Type	Loss Amount
Confidence Fraud/Romance	\$ 4,062,956	Ransomware	\$ 124,234
Business Email Compromise	\$ 2,945,742	Misrepresentation	\$ 108,255
Non-Payment/Non-Delivery	\$ 2,287,808	Civil Matter	\$ 93,518
Real Estate/Rental	\$ 1,268,832	Phishing/Vishing/Smishing/Pharming	\$ 59,130
419/Overpayment	\$ 1,024,342	IPR/Copyright and Counterfeit	\$ 32,512
Investment	\$ 1,017,428	Malware/Scareware	\$ 20,057
Advanced Fee	\$ 585,479	Denial of Service	\$ 6,500
Employment	\$ 557,123	Re-shipping	\$ 5,165
Government Impersonation	\$ 504,061	Charity	\$ 2,666
Other	\$ 487,672	Virus	\$ 1,400
Personal Data Breach	\$ 441,509	Gambling	\$ 720
Credit Card Fraud	\$ 421,580	Health Care Related	\$ 658
Corporate Data Breach	\$ 407,498	Crimes Against Children	\$ -
Identity Theft	\$ 402,751	Criminal Forums	\$ -
Harassment/Threats of Violence	\$ 262,818	Hacktivist	\$ -
Auction	\$ 236,088	No Lead Value	\$ -
Extortion	\$ 213,468	Terrorism	\$ -
Lottery/Sweepstakes	\$ 165,317		

Descriptors*	
Social Media	\$ 1,647,098
Virtual Currency	\$ 103,433

^{*}These descriptors are used by the IC3 for tracking purposes only and are only available after another crime type has been selected.

Colorado continued

	Crime Type b	y Subject Count	
Crime Type	Subject Count	Crime Type	Subject Count
Non-Payment/Non-Delivery	489	Government Impersonation	15
419/Overpayment	252	Civil Matter	14
Real Estate/Rental	198	Corporate Data Breach	10
Employment	127	IPR/Copyright and Counterfeit	10
Advanced Fee	123	Lottery/Sweepstakes	10
Auction	120	Malware/Scareware	8
Harassment/Threats of Violence	104	Re-shipping	8
Confidence Fraud/Romance	94	Virus	6
Identity Theft	85	Charity	5
Other	79	Crimes Against Children	5
Personal Data Breach	75	Denial of Service	5
Credit Card Fraud	67	Ransomware	5
Extortion	57	Gambling	2
No Lead Value	54	Health Care Related	2
Phishing/Vishing/Smishing/Pharming	53	Hacktivist	1
Misrepresentation	41	Criminal Forums	0
Business Email Compromise	37	Terrorism	0
Investment	19		

Descriptors*		
Social Media	112	
Virtual Currency	3	

^{*}These descriptors are used by the IC3 for tracking purposes only and are only available after another crime type has been selected.

Colorado continued

Crime Type by Los	s (Subject Location)	
Loss Amount	Crime Type	Loss Amount
\$ 1,597,762	Lottery/Sweepstakes	\$ 30,360
\$ 1,542,429	IPR/Copyright and Counterfeit	\$ 28,149
\$ 1,359,572	Government Impersonation	\$ 16,188
\$ 519,922	Ransomware	\$ 15,628
\$ 429,320	Phishing/Vishing/Smishing/Pharming	\$ 13,137
\$ 386,415	Virus	\$ 1,100
\$ 232,182	Charity	\$ 1,036
\$ 224,962	Re-shipping	\$ 637
\$ 210,226	Malware/Scareware	\$ 100
\$ 178,968	Health Care Related	\$ 68
\$ 176,730	Crimes Against Children	\$ -
\$ 175,597	Denial of Service	\$ -
\$ 139,820	Gambling	\$ -
\$ 129,310	Hacktivist	\$ -
\$ 98,274	No Lead Value	\$ -
\$ 85,121	Criminal Forums	\$ -
\$ 81,708	Terrorism	\$ -
\$ 43,000		
	\$ 1,597,762 \$ 1,597,762 \$ 1,542,429 \$ 1,359,572 \$ 519,922 \$ 429,320 \$ 386,415 \$ 232,182 \$ 224,962 \$ 210,226 \$ 178,968 \$ 176,730 \$ 175,597 \$ 139,820 \$ 129,310 \$ 98,274 \$ 85,121 \$ 81,708	\$ 1,597,762 Lottery/Sweepstakes \$ 1,542,429 IPR/Copyright and Counterfeit \$ 1,359,572 Government Impersonation \$ 519,922 Ransomware \$ 429,320 Phishing/Vishing/Smishing/Pharming \$ 386,415 Virus \$ 232,182 Charity \$ 224,962 Re-shipping \$ 210,226 Malware/Scareware \$ 178,968 Health Care Related \$ 176,730 Crimes Against Children \$ 175,597 Denial of Service \$ 139,820 Gambling \$ 129,310 Hacktivist \$ 98,274 No Lead Value \$ 85,121 Criminal Forums \$ 81,708 Terrorism

Descriptors*	
Social Media	\$ 1,046,191
Virtual Currency	\$ 146,097

^{*}These descriptors are used by the IC3 for tracking purposes only and are only available after another crime type has been selected.

Connecticut

Victim Demographics						
Age Range	Male Count	Male Loss	Female Count	Female Loss	Total Count	Total Loss
Under 20	56	\$ 34,573	38	\$ 19,474	94	\$ 54,046
20 - 29	210	\$ 293,709	169	\$ 198,244	379	\$ 491,953
30 - 39	191	\$ 1,075,345	245	\$ 657,425	436	\$ 1,732,770
40 - 49	263	\$ 1,548,766	241	\$ 689,775	504	\$ 2,238,540
50 - 59	322	\$ 2,150,503	301	\$ 1,225,590	623	\$ 3,376,094
Above 60	278	\$ 1,553,670	219	\$ 1,052,794	497	\$ 2,606,464
Totals	1,320	\$ 6,656,564	1,213	\$ 3,843,302	2,533	\$ 10,499,866

	Crime Type by	y Victim Count	
Crime Type	Victim Count	Crime Type	Victim Count
Non-Payment/Non-Delivery	573	Corporate Data Breach	39
Identity Theft	280	Lottery/Sweepstakes	38
419/Overpayment	263	Malware/Scareware	38
Auction	201	Ransomware	20
Personal Data Breach	174	IPR/Copyright and Counterfeit	18
Employment	164	Re-shipping	18
Other	154	Crimes Against Children	12
Extortion	151	Denial of Service	12
Advanced Fee	141	Investment	12
Phishing/Vishing/Smishing/Pharming	138	Virus	8
Harassment/Threats of Violence	118	Charity	7
Confidence Fraud/Romance	116	Civil Matter	6
Credit Card Fraud	114	Terrorism	6
Government Impersonation	109	Hacktivist	2
Real Estate/Rental	105	Gambling	1
Business Email Compromise	99	Health Care Related	1
Misrepresentation	54	Criminal Forums	0
No Lead Value	54		

Descriptors*	
Social Media	156
Virtual Currency	14

^{*}These descriptors are used by the IC3 for tracking purposes only and are only available after another crime type has been selected.

Connecticut continued

	Crime Type by Los	ss (Victim Location)	
Crime Type	Loss Amount	Crime Type	Loss Amount
Confidence Fraud/Romance	\$ 2,761,471	Civil Matter	\$ 90,589
Business Email Compromise	\$ 2,486,511	Re-shipping	\$ 63,371
Advanced Fee	\$ 1,929,684	Misrepresentation	\$ 59,621
Non-Payment/Non-Delivery	\$ 623,532	Extortion	\$ 24,064
Investment	\$ 622,051	Phishing/Vishing/Smishing/Pharming	\$ 14,407
Malware/Scareware	\$ 448,833	Government Impersonation	\$ 9,102
Identity Theft	\$ 438,361	Ransomware	\$ 8,102
Real Estate/Rental	\$ 288,734	Denial of Service	\$ 2,200
Employment	\$ 221,881	Charity	\$ 1,340
Corporate Data Breach	\$ 221,514	Hacktivist	\$ 1,300
Credit Card Fraud	\$ 211,756	Virus	\$ 1,292
419/Overpayment	\$ 191,811	Gambling	\$ 800
Other	\$ 153,098	Crimes Against Children	\$ -
Lottery/Sweepstakes	\$ 134,918	Health Care Related	\$ -
Personal Data Breach	\$ 128,528	No Lead Value	\$ -
Auction	\$ 127,020	Terrorism	\$ -
Harassment/Threats of Violence	\$ 105,349	Criminal Forums	\$ -
IPR/Copyright and Counterfeit	\$ 100,890		

Descriptors*	
Social Media	\$ 1,165,263
Virtual Currency	\$ 20,202

^{*}These descriptors are used by the IC3 for tracking purposes only and are only available after another crime type has been selected.

Connecticut continued

	Crime Type by	y Subject Count	
Crime Type	Subject Count	Crime Type	Subject Count
Non-Payment/Non-Delivery	263	Malware/Scareware	9
419/Overpayment	106	Government Impersonation	6
Employment	102	IPR/Copyright and Counterfeit	6
Auction	81	Re-shipping	6
Personal Data Breach	75	Civil Matter	5
Other	58	Charity	4
Identity Theft	56	Corporate Data Breach	4
Credit Card Fraud	50	Investment	4
Real Estate/Rental	41	Denial of Service	3
Advanced Fee	36	Health Care Related	3
Confidence Fraud/Romance	35	Crimes Against Children	2
Harassment/Threats of Violence	34	Hacktivist	1
No Lead Value	29	Ransomware	1
Phishing/Vishing/Smishing/Pharming	26	Virus	1
Business Email Compromise	19	Criminal Forums	0
Extortion	17	Gambling	0
Lottery/Sweepstakes	13	Terrorism	0
Misrepresentation	11		

Descriptors*		
Social Media	42	*These descri
Virtual Currency	2	only and are been selecte

riptors are used by the IC3 for tracking purposes e only available after another crime type has

Connecticut continued

	Crime Type by Loss	(Subject Location)	
Crime Type	Loss Amount	Crime Type	Loss Amount
Confidence Fraud/Romance	\$ 906,289	Extortion	\$ 11,036
Business Email Compromise	\$ 612,114	Corporate Data Breach	\$ 10,000
Non-Payment/Non-Delivery	\$ 345,058	Government Impersonation	\$ 5,194
Investment	\$ 224,296	Health Care Related	\$ 3,810
Lottery/Sweepstakes	\$ 136,861	Phishing/Vishing/Smishing/Pharming	\$ 2,249
Employment	\$ 126,661	Denial of Service	\$ 1,400
419/Overpayment	\$ 122,008	IPR/Copyright and Counterfeit	\$ 600
Advanced Fee	\$ 121,489	Malware/Scareware	\$ 460
Auction	\$ 105,535	Ransomware	\$ 299
Credit Card Fraud	\$ 105,156	Charity	\$ -
Real Estate/Rental	\$ 90,875	Crimes Against Children	\$ -
Civil Matter	\$ 90,605	Hacktivist	\$ -
Other	\$ 88,027	No Lead Value	\$ -
Identity Theft	\$ 72,778	Virus	\$ -
Personal Data Breach	\$ 53,624	Criminal Forums	\$ -
Misrepresentation	\$ 37,623	Gambling	\$ -
Re-shipping	\$ 30,995	Terrorism	\$ -
Harassment/Threats of Violence	\$ 15,361		

Descriptors*	
Social Media	\$ 682,369
Virtual Currency	\$ 672

^{*}These descriptors are used by the IC3 for tracking purposes only and are only available after another crime type has been selected.

Delaware

Victim Demographics						
Age Range	Male Count	Male Loss	Female Count	Female Loss	Total Count	Total Loss
Under 20	16	\$ 2,733	11	\$ 5,120	27	\$ 7,853
20 - 29	66	\$ 34,930	48	\$ 112,037	114	\$ 146,967
30 - 39	78	\$ 105,666	75	\$ 35,033	153	\$ 140,698
40 - 49	57	\$ 58,875	67	\$ 62,689	124	\$ 121,564
50 - 59	79	\$ 417,286	67	\$ 209,731	146	\$ 627,017
Above 60	89	\$ 476,040	108	\$ 61,152	197	\$ 537,192
Totals	385	\$ 1,095,529	376	\$ 485,762	761	\$ 1,581,291

	Crime Type b	y Victim Count	
Crime Type	Victim Count	Crime Type	Victim Count
Non-Payment/Non-Delivery	183	Misrepresentation	8
419/Overpayment	104	Malware/Scareware	7
Auction	67	Ransomware	6
Identity Theft	64	Civil Matter	4
Phishing/Vishing/Smishing/Pharming	60	Re-shipping	4
Extortion	58	Virus	4
Advanced Fee	55	Crimes Against Children	3
Government Impersonation	54	Corporate Data Breach	2
Employment	51	Denial of Service	2
Other	50	Gambling	2
Personal Data Breach	44	Health Care Related	2
Credit Card Fraud	41	Charity	1
Confidence Fraud/Romance	35	Criminal Forums	1
Harassment/Threats of Violence	32	IPR/Copyright and Counterfeit	1
Real Estate/Rental	29	Investment	1
No Lead Value	15	Terrorism	1
Business Email Compromise	13	Hacktivist	0
Lottery/Sweepstakes	9		

Descriptors*		
Social Media	41	*These descriptors are used by the IC3 for tracking purposes only and are only available after another crime type has
Virtual Currency	2	been selected.

Delaware continued

Crime Type by Loss (Victim Location)					
Crime Type	Loss Amount	Crime Type	Loss Amount		
Confidence Fraud/Romance	\$ 489,610	Lottery/Sweepstakes	\$ 10,558		
Non-Payment/Non-Delivery	\$ 458,290	Harassment/Threats of Violence	\$ 6,250		
Employment	\$ 276,221	Corporate Data Breach	\$ 5,883		
Business Email Compromise	\$ 174,816	Civil Matter	\$ 3,565		
419/Overpayment	\$ 109,758	Misrepresentation	\$ 3,415		
Phishing/Vishing/Smishing/Pharming	\$ 95,758	Ransomware	\$ 2,550		
Credit Card Fraud	\$ 84,554	Terrorism	\$ 2,500		
Identity Theft	\$ 71,916	Gambling	\$ 1,002		
Other	\$ 65,899	Charity	\$ 300		
Auction	\$ 59,718	Health Care Related	\$ 134		
Advanced Fee	\$ 40,846	Crimes Against Children	\$ -		
Personal Data Breach	\$ 37,525	Criminal Forums	\$ -		
Real Estate/Rental	\$ 32,297	IPR/Copyright and Counterfeit	\$ -		
Denial of Service	\$ 25,000	Malware/Scareware	\$ -		
Virus	\$ 25,000	No Lead Value	\$ -		
Investment	\$ 20,000	Re-shipping	\$ -		
Extortion	\$ 17,246	Hacktivist	\$ -		
Government Impersonation	\$ 13,097				

Descriptors*	
Social Media	\$ 116,099
Virtual Currency	\$ -

^{*}These descriptors are used by the IC3 for tracking purposes only and are only available after another crime type has been selected.

Delaware continued

Crime Type by Subject Count					
Crime Type	Subject Count	Crime Type	Subject Count		
Non-Payment/Non-Delivery	752	Business Email Compromise	13		
Auction	455	No Lead Value	10		
Employment	108	Civil Matter	6		
Personal Data Breach	101	Investment	6		
Credit Card Fraud	79	Lottery/Sweepstakes	5		
419/Overpayment	63	Health Care Related	4		
Identity Theft	46	Virus	4		
Re-shipping	45	Denial of Service	3		
Advanced Fee	35	IPR/Copyright and Counterfeit	3		
Other	32	Ransomware	3		
Extortion	31	Corporate Data Breach	1		
Phishing/Vishing/Smishing/Pharming	29	Crimes Against Children	1		
Malware/Scareware	22	Terrorism	1		
Confidence Fraud/Romance	21	Charity	0		
Harassment/Threats of Violence	20	Criminal Forums	0		
Misrepresentation	18	Gambling	0		
Real Estate/Rental	18	Hacktivist	0		
Government Impersonation	15				

Descriptors*	
Social Media	26
Virtual Currency	1

^{*}These descriptors are used by the IC3 for tracking purposes only and are only available after another crime type has been selected.

Delaware continued

Crime Type by Loss (Subject Location)				
Crime Type	Loss Amount	Crime Type	Loss Amount	
Non-Payment/Non-Delivery	\$ 692,924	Harassment/Threats of Violence	\$ 14,048	
Business Email Compromise	\$ 427,243	Extortion	\$ 9,112	
Auction	\$ 260,602	Lottery/Sweepstakes	\$ 5,618	
Employment	\$ 202,782	Malware/Scareware	\$ 3,766	
Confidence Fraud/Romance	\$ 151,046	Phishing/Vishing/Smishing/Pharming	\$ 3,343	
Personal Data Breach	\$ 127,254	Government Impersonation	\$ 2,495	
Advanced Fee	\$ 111,052	IPR/Copyright and Counterfeit	\$ 1,336	
419/Overpayment	\$ 110,033	Ransomware	\$ 450	
Other	\$ 88,533	Terrorism	\$ 435	
Credit Card Fraud	\$ 72,665	Health Care Related	\$ 297	
Civil Matter	\$ 70,520	Corporate Data Breach	\$ -	
Re-shipping	\$ 43,150	Crimes Against Children	\$ -	
Identity Theft	\$ 39,496	No Lead Value	\$ -	
Misrepresentation	\$ 26,620	Charity	\$ -	
Virus	\$ 25,299	Criminal Forums	\$ -	
Denial of Service	\$ 25,000	Gambling	\$ -	
Investment	\$ 19,599	Hacktivist	\$ -	
Real Estate/Rental	\$ 17,278			

Descriptors*	
Social Media	\$ 83,951
Virtual Currency	\$ 3,100

^{*}These descriptors are used by the IC3 for tracking purposes only and are only available after another crime type has been selected.

District of Columbia

	Victim Demographics					
Age Range	Male Count	Male Loss	Female Count	Female Loss	Total Count	Total Loss
Under 20	15	\$ 5,543	12	\$ 9,305	27	\$ 14,848
20 - 29	74	\$ 167,957	142	\$ 130,438	216	\$ 298,395
30 - 39	142	\$ 727,767	107	\$ 87,910	249	\$ 815,677
40 - 49	77	\$ 142,377	84	\$ 115,279	161	\$ 257,656
50 - 59	73	\$ 865,995	64	\$ 78,794	137	\$ 944,789
Above 60	63	\$ 240,659	37	\$ 157,559	100	\$ 398,218
Totals	444	\$ 2,150,297	446	\$ 579,285	890	\$ 2,729,582

Crime Type by Victim Count					
Victim Count	Crime Type	Victim Count			
177	Misrepresentation	13			
86	Ransomware	13			
81	Investment	10			
79	Lottery/Sweepstakes	10			
70	IPR/Copyright and Counterfeit	9			
67	Malware/Scareware	9			
66	Charity	6			
61	Civil Matter	6			
60	Denial of Service	2			
58	Re-shipping	2			
49	Hacktivist	1			
47	Virus	1			
44	Crimes Against Children	0			
42	Criminal Forums	0			
31	Gambling	0			
19	Health Care Related	0			
18	Terrorism	0			
17					
	Victim Count 177 86 81 79 70 67 66 61 60 58 49 47 44 42 31 19 18	Victim Count 177 Misrepresentation 86 Ransomware 81 Investment 79 Lottery/Sweepstakes 70 IPR/Copyright and Counterfeit 67 Malware/Scareware 66 Charity 61 Civil Matter 60 Denial of Service 58 Re-shipping 49 Hacktivist 47 Virus 44 Crimes Against Children 42 Criminal Forums 31 Gambling 19 Health Care Related 18 Terrorism			

Descriptors*		
Social Media	42	*These descriptors are used by the IC3 for tracking purposes only and are only available after another crime type has
Virtual Currency	12	been selected.

District of Columbia continued

Crime Type by Loss (Victim Location)					
Crime Type	Loss Amount	Crime Type	Loss Amount		
Business Email Compromise	\$ 870,497	Other	\$ 7,065		
Identity Theft	\$ 631,898	Government Impersonation	\$ 5,944		
Non-Payment/Non-Delivery	\$ 425,877	IPR/Copyright and Counterfeit	\$ 5,000		
Investment	\$ 384,483	Charity	\$ 3,430		
Confidence Fraud/Romance	\$ 156,451	Lottery/Sweepstakes	\$ 2,764		
Credit Card Fraud	\$ 129,050	Malware/Scareware	\$ 1,236		
Real Estate/Rental	\$ 125,824	Corporate Data Breach	\$ 40		
419/Overpayment	\$ 102,853	Denial of Service	\$ -		
Advanced Fee	\$ 79,381	Hacktivist	\$ -		
Personal Data Breach	\$ 68,166	No Lead Value	\$ -		
Employment	\$ 57,671	Re-shipping	\$ -		
Civil Matter	\$ 52,053	Virus	\$ -		
Harassment/Threats of Violence	\$ 38,645	Crimes Against Children	\$ -		
Auction	\$ 29,791	Criminal Forums	\$ -		
Extortion	\$ 20,042	Gambling	\$ -		
Misrepresentation	\$ 13,835	Health Care Related	\$ -		
Ransomware	\$ 11,500	Terrorism	\$ -		
Phishing/Vishing/Smishing/Pharming	\$ 8,514				

Descriptors*	
Social Media	\$ 148,848
Virtual Currency	\$ 14,750

^{*}These descriptors are used by the IC3 for tracking purposes only and are only available after another crime type has been selected.

District of Columbia continued

Crime Type by Subject Count					
Crime Type	Subject Count	Crime Type	Subject Count		
Government Impersonation	1,025	Business Email Compromise	7		
419/Overpayment	495	Ransomware	7		
Advanced Fee	418	Charity	6		
Phishing/Vishing/Smishing/Pharming	262	Corporate Data Breach	5		
Extortion	254	IPR/Copyright and Counterfeit	4		
Lottery/Sweepstakes	121	Investment	4		
Non-Payment/Non-Delivery	70	Civil Matter	3		
No Lead Value	64	Crimes Against Children	2		
Harassment/Threats of Violence	50	Malware/Scareware	2		
Employment	47	Denial of Service	1		
Real Estate/Rental	43	Re-shipping	1		
Other	39	Terrorism	1		
Identity Theft	38	Criminal Forums	0		
Confidence Fraud/Romance	25	Gambling	0		
Personal Data Breach	24	Hacktivist	0		
Credit Card Fraud	21	Health Care Related	0		
Auction	19	Virus	0		
Misrepresentation	12				

Descriptors*	
Social Media	58
Virtual Currency	1

^{*}These descriptors are used by the IC3 for tracking purposes only and are only available after another crime type has been selected.

District of Columbia continued

C	rime Type by Los	s (Subject Location)	
Crime Type	Loss Amount	Crime Type	Loss Amount
Confidence Fraud/Romance	\$ 1,627,065	Corporate Data Breach	\$ 4,015
Advanced Fee	\$ 488,996	Charity	\$ 2,475
Government Impersonation	\$ 372,816	Investment	\$ 2,450
Business Email Compromise	\$ 351,095	Misrepresentation	\$ 2,245
Lottery/Sweepstakes	\$ 327,564	IPR/Copyright and Counterfeit	\$ 385
Real Estate/Rental	\$ 180,933	Ransomware	\$ 335
Non-Payment/Non-Delivery	\$ 158,759	Civil Matter	\$ 53
419/Overpayment	\$ 152,580	Crimes Against Children	\$ -
Harassment/Threats of Violence	\$ 108,792	Denial of Service	\$ -
Extortion	\$ 97,921	Malware/Scareware	\$ -
Phishing/Vishing/Smishing/Pharming	\$ 96,825	No Lead Value	\$ -
Employment	\$ 72,490	Terrorism	\$ -
Credit Card Fraud	\$ 54,055	Criminal Forums	\$ -
Identity Theft	\$ 48,207	Gambling	\$ -
Personal Data Breach	\$ 40,757	Hacktivist	\$ -
Re-shipping	\$ 10,802	Health Care Related	\$ -
Other	\$ 6,612	Virus	\$ -
Auction	\$ 5,606		

Descriptors*	
Social Media	\$ 1,733,713
Virtual Currency	\$ 2,025

^{*}These descriptors are used by the IC3 for tracking purposes only and are only available after another crime type has been selected.



Victim Demographics						
Age Range	Male Count	Male Loss	Female Count	Female Loss	Total Count	Total Loss
Under 20	311	\$ 146,837	294	\$ 143,381	605	\$ 290,217
20 - 29	1,385	\$ 1,217,387	1,458	\$ 1,468,830	2,843	\$ 2,686,216
30 - 39	1,772	\$ 6,222,100	1,750	\$ 4,187,626	3,522	\$ 10,409,726
40 - 49	2,077	\$ 20,974,404	2,367	\$ 5,635,659	4,444	\$ 26,610,063
50 - 59	1,940	\$ 7,682,084	2,159	\$ 9,401,536	4,099	\$ 17,083,620
Above 60	2,660	\$ 13,437,149	2,133	\$ 24,009,985	4,793	\$ 37,447,134
Totals	10,145	\$ 49,679,961	10,161	\$ 44,847,016	20,306	\$ 94,526,977

	Crime Type b	y Victim Count	
Crime Type	Victim Count	Crime Type	Victim Count
Non-Payment/Non-Delivery	4,503	Lottery/Sweepstakes	326
419/Overpayment	2,223	Malware/Scareware	225
Identity Theft	2,088	Corporate Data Breach	191
Employment	1,601	Ransomware	163
Personal Data Breach	1,571	IPR/Copyright and Counterfeit	141
Credit Card Fraud	1,548	Investment	108
Auction	1,484	Re-shipping	92
Extortion	1,259	Civil Matter	77
Other	1,208	Crimes Against Children	70
Phishing/Vishing/Smishing/Pharming	1,129	Virus	69
Harassment/Threats of Violence	1,065	Denial of Service	64
Advanced Fee	1,055	Health Care Related	34
Government Impersonation	849	Charity	27
Confidence Fraud/Romance	832	Hacktivist	14
Real Estate/Rental	810	Terrorism	14
No Lead Value	710	Criminal Forums	2
Business Email Compromise	441	Gambling	2
Misrepresentation	361		

Descriptors*		
Social Media	1,333	*These descriptors are used by the IC3 for tracking purposes only and are only available after another crime type has
Virtual Currency	125	been selected.



	Crime Type by Lo	ss (Victim Location)	
Crime Type	Loss Amount	Crime Type	Loss Amount
Business Email Compromise	\$ 19,603,537	Civil Matter	\$ 678,661
Other	\$ 13,750,463	Extortion	\$ 637,453
Confidence Fraud/Romance	\$ 13,649,746	Harassment/Threats of Violence	\$ 635,755
Corporate Data Breach	\$ 9,217,215	Phishing/Vishing/Smishing/Pharming	\$ 517,653
Non-Payment/Non-Delivery	\$ 8,401,160	Health Care Related	\$ 298,774
Investment	\$ 7,042,841	Virus	\$ 204,380
Personal Data Breach	\$ 5,632,605	Re-shipping	\$ 141,149
Advanced Fee	\$ 4,980,595	Denial of Service	\$ 123,884
Identity Theft	\$ 4,934,885	Malware/Scareware	\$ 97,529
Credit Card Fraud	\$ 4,407,242	Gambling	\$ 85,000
Real Estate/Rental	\$ 3,444,342	Ransomware	\$ 44,175
419/Overpayment	\$ 3,324,738	Charity	\$ 36,960
Employment	\$ 2,681,460	Crimes Against Children	\$ 500
Lottery/Sweepstakes	\$ 1,831,004	Terrorism	\$ 1
Government Impersonation	\$ 1,630,863	Criminal Forums	\$ -
Auction	\$ 1,143,720	Hacktivist	\$ -
IPR/Copyright and Counterfeit	\$ 1,120,181	No Lead Value	\$ -
Misrepresentation	\$ 942,416		

Descriptors*	
Social Media	\$ 6,055,081
Virtual Currency	\$ 5,942,496

^{*}These descriptors are used by the IC3 for tracking purposes only and are only available after another crime type has been selected.



Crime Type by Subject Count			
Crime Type	Subject Count	Crime Type	Subject Count
Non-Payment/Non-Delivery	2,607	Lottery/Sweepstakes	103
419/Overpayment	934	Investment	92
Auction	925	Malware/Scareware	80
Credit Card Fraud	767	IPR/Copyright and Counterfeit	73
Identity Theft	724	Corporate Data Breach	67
Advanced Fee	708	Civil Matter	64
Personal Data Breach	635	Re-shipping	48
Employment	611	Crimes Against Children	27
Harassment/Threats of Violence	531	Virus	25
Real Estate/Rental	512	Ransomware	24
Confidence Fraud/Romance	440	Charity	23
Other	432	Health Care Related	23
Extortion	351	Denial of Service	22
Phishing/Vishing/Smishing/Pharming	321	Terrorism	5
Misrepresentation	291	Hacktivist	3
No Lead Value	253	Gambling	1
Business Email Compromise	209	Criminal Forums	0
Government Impersonation	135		

Descriptors*	
Social Media	679
Virtual Currency	19

^{*}These descriptors are used by the IC3 for tracking purposes only and are only available after another crime type has been selected.



	Crime Type by Los	s (Subject Location)	
Crime Type	Loss Amount	Crime Type	Loss Amount
Other	\$ 13,166,452	Phishing/Vishing/Smishing/Pharming	\$ 944,153
Non-Payment/Non-Delivery	\$ 9,930,518	Civil Matter	\$ 804,262
Confidence Fraud/Romance	\$ 7,985,583	Lottery/Sweepstakes	\$ 765,616
Business Email Compromise	\$ 6,310,963	Re-shipping	\$ 366,802
Investment	\$ 4,205,155	Government Impersonation	\$ 326,296
Credit Card Fraud	\$ 3,486,621	Health Care Related	\$ 242,558
Real Estate/Rental	\$ 2,816,735	Charity	\$ 100,378
Extortion	\$ 2,478,425	Gambling	\$ 75,000
Advanced Fee	\$ 2,290,760	Malware/Scareware	\$ 64,092
Identity Theft	\$ 2,224,822	Virus	\$ 51,809
Corporate Data Breach	\$ 2,184,031	Ransomware	\$ 15,898
Personal Data Breach	\$ 2,154,256	Denial of Service	\$ 7,457
Auction	\$ 2,104,288	Crimes Against Children	\$ 3,659
Employment	\$ 1,269,920	Hacktivist	\$ -
Harassment/Threats of Violence	\$ 1,148,608	No Lead Value	\$ -
IPR/Copyright and Counterfeit	\$ 1,119,792	Terrorism	\$ -
Misrepresentation	\$ 1,056,544	Criminal Forums	\$ -
419/Overpayment	\$ 1,024,529		

Descriptors*	
Social Media	\$ 4,192,913
Virtual Currency	\$ 86,967

^{*}These descriptors are used by the IC3 for tracking purposes only and are only available after another crime type has been selected.



Victim Demographics						
Age Range	Male Count	Male Loss	Female Count	Female Loss	Total Count	Total Loss
Under 20	147	\$ 67,905	124	\$ 82,402	271	\$ 150,307
20 - 29	516	\$ 521,331	615	\$ 460,851	1,131	\$ 982,182
30 - 39	717	\$ 3,111,803	644	\$ 1,352,181	1,361	\$ 4,463,985
40 - 49	651	\$ 1,709,738	724	\$ 1,528,593	1,375	\$ 3,238,331
50 - 59	545	\$ 2,627,232	601	\$ 1,709,437	1,146	\$ 4,336,670
Above 60	599	\$ 3,613,367	491	\$ 1,165,880	1,090	\$ 4,779,247
Totals	3,175	\$ 11,651,377	3,199	\$ 6,299,345	6,374	\$ 17,950,722

	Crime Type by	y Victim Count	Crime Type by Victim Count						
Crime Type	Victim Count	Crime Type	Victim Count						
Non-Payment/Non-Delivery	1,632	No Lead Value	125						
419/Overpayment	662	Malware/Scareware	65						
Employment	606	Corporate Data Breach	62						
Identity Theft	521	Ransomware	54						
Auction	512	IPR/Copyright and Counterfeit	43						
Other	477	Re-shipping	43						
Personal Data Breach	423	Investment	31						
Credit Card Fraud	393	Civil Matter	28						
Advanced Fee	372	Crimes Against Children	26						
Phishing/Vishing/Smishing/Pharming	344	Denial of Service	24						
Extortion	343	Virus	15						
Harassment/Threats of Violence	317	Health Care Related	10						
Government Impersonation	256	Charity	6						
Confidence Fraud/Romance	255	Terrorism	6						
Real Estate/Rental	222	Gambling	2						
Business Email Compromise	162	Criminal Forums	1						
Lottery/Sweepstakes	145	Hacktivist	1						
Misrepresentation	140								

Descriptors*		
Social Media	467	*These o
Virtual Currency	38	been se

descriptors are used by the IC3 for tracking purposes nd are only available after another crime type has selected.



Crime Type by Loss (Victim Location)					
Crime Type	Loss Amount	Crime Type	Loss Amount		
Business Email Compromise	\$ 4,645,302	Harassment/Threats of Violence	\$ 133,597		
Confidence Fraud/Romance	\$ 3,076,325	Phishing/Vishing/Smishing/Pharming	\$ 119,707		
Non-Payment/Non-Delivery	\$ 2,654,781	Extortion	\$ 73,773		
Investment	\$ 1,680,766	IPR/Copyright and Counterfeit	\$ 70,628		
Real Estate/Rental	\$ 1,244,128	Malware/Scareware	\$ 42,599		
Advanced Fee	\$ 1,047,453	Re-shipping	\$ 41,321		
Personal Data Breach	\$ 988,942	Ransomware	\$ 37,877		
Credit Card Fraud	\$ 728,780	Virus	\$ 34,004		
Identity Theft	\$ 714,125	Denial of Service	\$ 4,008		
Employment	\$ 705,452	Gambling	\$ 2,400		
Other	\$ 609,442	Health Care Related	\$ 1,386		
419/Overpayment	\$ 577,589	Charity	\$ 300		
Corporate Data Breach	\$ 493,796	Crimes Against Children	\$ 20		
Lottery/Sweepstakes	\$ 453,224	Criminal Forums	\$ -		
Auction	\$ 347,050	Hacktivist	\$ -		
Misrepresentation	\$ 243,312	No Lead Value	\$ -		
Civil Matter	\$ 179,262	Terrorism	\$ -		
Government Impersonation	\$ 135,514				

Descriptors*	
Social Media	\$ 1,311,969
Virtual Currency	\$ 13,462

^{*}These descriptors are used by the IC3 for tracking purposes only and are only available after another crime type has been selected.



Crime Type by Subject Count				
Crime Type	Subject Count	Crime Type	Subject Count	
Non-Payment/Non-Delivery	1,284	Lottery/Sweepstakes	47	
419/Overpayment	441	Investment	33	
Auction	309	Civil Matter	25	
Employment	270	IPR/Copyright and Counterfeit	23	
Identity Theft	270	Corporate Data Breach	18	
Advanced Fee	259	Re-shipping	11	
Credit Card Fraud	207	Malware/Scareware	9	
Personal Data Breach	187	Health Care Related	7	
Confidence Fraud/Romance	179	Denial of Service	6	
Harassment/Threats of Violence	168	Charity	5	
Other	159	Crimes Against Children	5	
Real Estate/Rental	152	Ransomware	5	
Extortion	136	Virus	5	
Government Impersonation	134	Gambling	1	
Business Email Compromise	120	Terrorism	1	
Phishing/Vishing/Smishing/Pharming	107	Criminal Forums	0	
No Lead Value	90	Hacktivist	0	
Misrepresentation	70			

Descriptors*	
Social Media	280
Virtual Currency	2

^{*}These descriptors are used by the IC3 for tracking purposes only and are only available after another crime type has been selected.



Crime Type by Loss (Subject Location)				
Crime Type	Loss Amount	Crime Type	Loss Amount	
Confidence Fraud/Romance	\$ 5,043,495	Phishing/Vishing/Smishing/Pharming	\$ 122,875	
Non-Payment/Non-Delivery	\$ 3,189,335	Extortion	\$ 118,106	
419/Overpayment	\$ 2,185,322	Misrepresentation	\$ 98,953	
Employment	\$ 2,141,937	IPR/Copyright and Counterfeit	\$ 92,499	
Business Email Compromise	\$ 1,931,594	Charity	\$ 21,665	
Investment	\$ 1,223,832	Re-shipping	\$ 8,686	
Real Estate/Rental	\$ 858,319	Virus	\$ 8,272	
Advanced Fee	\$ 765,964	Malware/Scareware	\$ 5,624	
Lottery/Sweepstakes	\$ 588,425	Gambling	\$ 5,000	
Other	\$ 542,798	Denial of Service	\$ 1,500	
Auction	\$ 517,309	Health Care Related	\$ 1,209	
Credit Card Fraud	\$ 490,973	Ransomware	\$ 1,008	
Identity Theft	\$ 410,203	Crimes Against Children	\$ -	
Corporate Data Breach	\$ 316,566	No Lead Value	\$ -	
Personal Data Breach	\$ 281,809	Terrorism	\$ -	
Harassment/Threats of Violence	\$ 223,538	Criminal Forums	\$ -	
Civil Matter	\$ 173,370	Hacktivist	\$ -	
Government Impersonation	\$ 137,685			

Descriptors*	
Social Media	\$ 1,652,805
Virtual Currency	\$ 4,090

^{*}These descriptors are used by the IC3 for tracking purposes only and are only available after another crime type has been selected.



Victim Demographics						
Age Range	Male Count	Male Loss	Female Count	Female Loss	Total Count	Total Loss
Under 20	19	\$ 6,022	14	\$ 5,997	33	\$ 12,019
20 - 29	58	\$ 41,001	66	\$ 81,264	124	\$ 122,265
30 - 39	92	\$ 535,503	80	\$ 539,611	172	\$ 1,075,114
40 - 49	127	\$ 520,463	92	\$ 95,901	219	\$ 616,365
50 - 59	204	\$ 414,662	86	\$ 332,642	290	\$ 747,303
Above 60	113	\$ 254,953	123	\$ 567,563	236	\$ 822,516
Totals	613	\$ 1,772,603	461	\$ 1,622,977	1,074	\$ 3,395,581

Crime Type by Victim Count					
Crime Type	Victim Count	Crime Type	Victim Count		
Non-Payment/Non-Delivery	171	Lottery/Sweepstakes	24		
419/Overpayment	127	Malware/Scareware	16		
Other	116	Investment	10		
Phishing/Vishing/Smishing/Pharming	105	IPR/Copyright and Counterfeit	8		
Personal Data Breach	82	Civil Matter	6		
Real Estate/Rental	79	Corporate Data Breach	6		
Advanced Fee	68	Ransomware	6		
Extortion	68	Re-shipping	5		
Identity Theft	68	Health Care Related	4		
Harassment/Threats of Violence	59	Terrorism	4		
Government Impersonation	48	Virus	3		
Credit Card Fraud	43	Crimes Against Children	2		
Auction	41	Denial of Service	2		
Business Email Compromise	41	Charity	0		
Employment	37	Criminal Forums	0		
Confidence Fraud/Romance	32	Gambling	0		
No Lead Value	32	Hacktivist	0		
Misrepresentation	30				

Descriptors*		
Social Media	76	*These descriptors are used by the IC3 for tracking purposes only and are only available after another crime type has
Virtual Currency	9	been selected.



Crime Type by Loss (Victim Location)				
Crime Type	Loss Amount	Crime Type	Loss Amount	
Other	\$ 703,737	IPR/Copyright and Counterfeit	\$ 14,337	
Confidence Fraud/Romance	\$ 640,903	Re-shipping	\$ 8,520	
Real Estate/Rental	\$ 517,742	Government Impersonation	\$ 7,218	
Non-Payment/Non-Delivery	\$ 383,201	Malware/Scareware	\$ 5,809	
Personal Data Breach	\$ 370,460	Phishing/Vishing/Smishing/Pharming	\$ 2,042	
Investment	\$ 293,829	Civil Matter	\$ 1,445	
Advanced Fee	\$ 260,917	Ransomware	\$ 320	
Business Email Compromise	\$ 150,926	Corporate Data Breach	\$ -	
419/Overpayment	\$ 102,757	Crimes Against Children	\$ -	
Credit Card Fraud	\$ 65,986	Denial of Service	\$ -	
Misrepresentation	\$ 53,677	No Lead Value	\$ -	
Employment	\$ 53,239	Terrorism	\$ -	
Health Care Related	\$ 43,194	Virus	\$ -	
Auction	\$ 38,968	Charity	\$ -	
Extortion	\$ 38,672	Criminal Forums	\$ -	
Harassment/Threats of Violence	\$ 34,883	Gambling	\$ -	
Lottery/Sweepstakes	\$ 32,835	Hacktivist	\$ -	
Identity Theft	\$ 32,117			

Descriptors*	
Social Media	\$ 168,214
Virtual Currency	\$ 258

^{*}These descriptors are used by the IC3 for tracking purposes only and are only available after another crime type has been selected.



Crime Type by Subject Count				
Crime Type	Subject Count	Crime Type	Subject Count	
Non-Payment/Non-Delivery	131	Lottery/Sweepstakes	4	
Real Estate/Rental	58	Civil Matter	3	
Other	33	Investment	3	
Personal Data Breach	31	Ransomware	3	
419/Overpayment	28	Re-shipping	3	
Advanced Fee	24	Government Impersonation	2	
Auction	24	Malware/Scareware	2	
Harassment/Threats of Violence	23	Corporate Data Breach	1	
Identity Theft	20	Terrorism	1	
Credit Card Fraud	18	Charity	0	
Phishing/Vishing/Smishing/Pharming	15	Crimes Against Children	0	
No Lead Value	14	Criminal Forums	0	
Employment	10	Denial of Service	0	
Confidence Fraud/Romance	9	Gambling	0	
Extortion	7	Hacktivist	0	
Misrepresentation	7	Health Care Related	0	
Business Email Compromise	4	Virus	0	
IPR/Copyright and Counterfeit	4			

Descriptors*	
Social Media	26
Virtual Currency	0

^{*}These descriptors are used by the IC3 for tracking purposes only and are only available after another crime type has been selected.



Crime Type by Loss (Subject Location)				
Crime Type	Loss Amount	Crime Type	Loss Amount	
Non-Payment/Non-Delivery	\$ 365,619	Re-shipping	\$ 2,500	
Confidence Fraud/Romance	\$ 239,408	Phishing/Vishing/Smishing/Pharming	\$ 865	
Other	\$ 239,400	Malware/Scareware	\$ 307	
Credit Card Fraud	\$ 132,667	Civil Matter	\$ 125	
Investment	\$ 98,000	Corporate Data Breach	\$ -	
Real Estate/Rental	\$ 68,792	Government Impersonation	\$ -	
Business Email Compromise	\$ 63,760	No Lead Value	\$ -	
Advanced Fee	\$ 39,114	Ransomware	\$ -	
Auction	\$ 36,150	Terrorism	\$ -	
419/Overpayment	\$ 28,942	Charity	\$ -	
Personal Data Breach	\$ 9,834	Crimes Against Children	\$ -	
Identity Theft	\$ 9,113	Criminal Forums	\$ -	
Misrepresentation	\$ 7,437	Denial of Service	\$ -	
Lottery/Sweepstakes	\$ 6,670	Gambling	\$ -	
Employment	\$ 5,460	Hacktivist	\$ -	
IPR/Copyright and Counterfeit	\$ 4,120	Health Care Related	\$ -	
Extortion	\$ 4,030	Virus	\$ -	
Harassment/Threats of Violence	\$ 2,500			

Descriptors*	
Social Media	\$ 4,508
Virtual Currency	\$ -

^{*}These descriptors are used by the IC3 for tracking purposes only and are only available after another crime type has been selected.



Victim Demographics						
Age Range	Male Count	Male Loss	Female Count	Female Loss	Total Count	Total Loss
Under 20	18	\$ 7,859	16	\$ 12,603	34	\$ 20,462
20 - 29	77	\$ 62,695	73	\$ 88,089	150	\$ 150,784
30 - 39	94	\$ 66,595	105	\$ 336,217	199	\$ 402,812
40 - 49	99	\$ 192,413	121	\$ 211,356	220	\$ 403,770
50 - 59	114	\$ 138,327	110	\$ 139,047	224	\$ 277,374
Above 60	144	\$ 759,658	97	\$ 479,139	241	\$ 1,238,797
Totals	546	\$ 1,227,547	522	\$ 1,266,452	1,068	\$ 2,493,999

Crime Type by Victim Count				
Crime Type	Victim Count	Crime Type	Victim Count	
Non-Payment/Non-Delivery	213	No Lead Value	14	
419/Overpayment	181	Malware/Scareware	12	
Employment	89	Corporate Data Breach	10	
Extortion	89	Civil Matter	8	
Advanced Fee	80	Ransomware	7	
Personal Data Breach	79	IPR/Copyright and Counterfeit	6	
Identity Theft	76	Investment	6	
Confidence Fraud/Romance	59	Crimes Against Children	3	
Real Estate/Rental	57	Re-shipping	3	
Phishing/Vishing/Smishing/Pharming	56	Virus	3	
Government Impersonation	55	Charity	2	
Other	48	Denial of Service	2	
Credit Card Fraud	47	Criminal Forums	0	
Auction	43	Gambling	0	
Harassment/Threats of Violence	42	Hacktivist	0	
Business Email Compromise	33	Health Care Related	0	
Lottery/Sweepstakes	33	Terrorism	0	
Misrepresentation	22			

Descriptors*		
Social Media	85	*These descriptors are used by the IC3 for tracking purposes only and are only available after another crime type has
Virtual Currency	11	been selected.



Crime Type by Loss (Victim Location)					
Crime Type	Loss Amount	Crime Type	Loss Amount		
Real Estate/Rental	\$ 497,690	Harassment/Threats of Violence	\$ 8,225		
Personal Data Breach	\$ 381,350	Government Impersonation	\$ 8,014		
Confidence Fraud/Romance	\$ 342,568	Denial of Service	\$ 6,900		
Non-Payment/Non-Delivery	\$ 290,460	Misrepresentation	\$ 5,236		
Business Email Compromise	\$ 278,476	Malware/Scareware	\$ 1,399		
Corporate Data Breach	\$ 200,505	IPR/Copyright and Counterfeit	\$ 577		
Advanced Fee	\$ 165,919	Virus	\$ 99		
Investment	\$ 151,187	Charity	\$ -		
419/Overpayment	\$ 79,893	Crimes Against Children	\$ -		
Other	\$ 69,504	No Lead Value	\$ -		
Extortion	\$ 64,328	Ransomware	\$ -		
Employment	\$ 58,197	Re-shipping	\$ -		
Identity Theft	\$ 57,691	Criminal Forums	\$ -		
Credit Card Fraud	\$ 42,971	Gambling	\$ -		
Lottery/Sweepstakes	\$ 35,658	Hacktivist	\$ -		
Phishing/Vishing/Smishing/Pharming	\$ 30,489	Health Care Related	\$ -		
Civil Matter	\$ 25,750	Terrorism	\$ -		
Auction	\$ 20,391				

Descriptors*	
Social Media	\$ 387,068
Virtual Currency	\$ 17,905

^{*}These descriptors are used by the IC3 for tracking purposes only and are only available after another crime type has been selected.



Crime Type by Subject Count					
Crime Type	Subject Count	Crime Type	Subject Count		
Non-Payment/Non-Delivery	177	IPR/Copyright and Counterfeit	3		
419/Overpayment	47	Investment	3		
Employment	28	Civil Matter	2		
Auction	24	Lottery/Sweepstakes	2		
Advanced Fee	22	Charity	1		
Credit Card Fraud	17	Corporate Data Breach	1		
Other	16	Malware/Scareware	1		
Real Estate/Rental	15	Re-shipping	1		
Harassment/Threats of Violence	14	Crimes Against Children	0		
Personal Data Breach	14	Criminal Forums	0		
Identity Theft	12	Denial of Service	0		
Confidence Fraud/Romance	10	Gambling	0		
Misrepresentation	7	Hacktivist	0		
Business Email Compromise	6	Health Care Related	0		
Extortion	6	Ransomware	0		
Phishing/Vishing/Smishing/Pharming	6	Terrorism	0		
Government Impersonation	5	Virus	0		
No Lead Value	4				

Descriptors*	
Social Media	16
Virtual Currency	0

^{*}These descriptors are used by the IC3 for tracking purposes only and are only available after another crime type has been selected.



	Crime Type by Loss (Subject Location)				
Crime Type	Loss Amount	Crime Type	Loss Amount		
Non-Payment/Non-Delivery	\$ 333,145	Investment	\$ 3,000		
Corporate Data Breach	\$ 200,000	Lottery/Sweepstakes	\$ 1,400		
Identity Theft	\$ 162,445	Extortion	\$ 150		
Civil Matter	\$ 140,180	Charity	\$ -		
Misrepresentation	\$ 77,530	Malware/Scareware	\$ -		
Harassment/Threats of Violence	\$ 57,000	No Lead Value	\$ -		
Government Impersonation	\$ 47,000	Phishing/Vishing/Smishing/Pharming	\$ -		
Credit Card Fraud	\$ 44,763	Re-shipping	\$ -		
Other	\$ 32,182	Crimes Against Children	\$ -		
Employment	\$ 31,982	Criminal Forums	\$ -		
Auction	\$ 31,916	Denial of Service	\$ -		
419/Overpayment	\$ 31,222	Gambling	\$ -		
Advanced Fee	\$ 24,788	Hacktivist	\$ -		
Business Email Compromise	\$ 22,611	Health Care Related	\$ -		
Confidence Fraud/Romance	\$ 13,777	Ransomware	\$ -		
Personal Data Breach	\$ 9,570	Terrorism	\$ -		
IPR/Copyright and Counterfeit	\$ 8,150	Virus	\$ -		
Real Estate/Rental	\$ 7,630				

Descriptors*	
Social Media	\$ 8,207
Virtual Currency	\$ -

^{*}These descriptors are used by the IC3 for tracking purposes only and are only available after another crime type has been selected.



Victim Demographics						
Age Range	Male Count	Male Loss	Female Count	Female Loss	Total Count	Total Loss
Under 20	178	\$ 106,857	122	\$ 87,417	300	\$ 194,274
20 - 29	729	\$ 1,290,532	701	\$ 660,035	1,430	\$ 1,950,567
30 - 39	1,131	\$ 3,983,357	740	\$ 2,038,241	1,871	\$ 6,021,597
40 - 49	913	\$ 3,246,709	813	\$ 2,665,842	1,726	\$ 5,912,551
50 - 59	767	\$ 6,868,770	861	\$ 2,809,336	1,628	\$ 9,678,106
Above 60	789	\$ 5,683,310	669	\$ 3,818,676	1,458	\$ 9,501,985
Totals	4,507	\$ 21,179,534	3,906	\$ 12,079,547	8,413	\$ 33,259,081

Crime Type by Victim Count						
Crime Type	Victim Count	Crime Type	Victim Count			
Non-Payment/Non-Delivery	2,091	Malware/Scareware	109			
419/Overpayment	842	Lottery/Sweepstakes	106			
Auction	733	IPR/Copyright and Counterfeit	103			
Other	686	Ransomware	99			
Identity Theft	662	Corporate Data Breach	79			
Personal Data Breach	571	Crimes Against Children	56			
Employment	520	Investment	44			
Harassment/Threats of Violence	472	Civil Matter	40			
Extortion	467	Virus	39			
Phishing/Vishing/Smishing/Pharming	448	Re-shipping	36			
Advanced Fee	446	Denial of Service	30			
Credit Card Fraud	424	Charity	24			
Confidence Fraud/Romance	332	Terrorism	14			
Real Estate/Rental	317	Health Care Related	12			
Government Impersonation	272	Hacktivist	8			
Business Email Compromise	269	Gambling	3			
Misrepresentation	178	Criminal Forums	2			
No Lead Value	172					

Descriptors*	
Social Media	555
Virtual Currency	54

^{*}These descriptors are used by the IC3 for tracking purposes only and are only available after another crime type has been selected.



Crime Type by Loss (Victim Location)				
Crime Type	Loss Amount	Crime Type	Loss Amount	
Business Email Compromise	\$ 7,938,034	Extortion	\$ 322,792	
Corporate Data Breach	\$ 4,985,349	Misrepresentation	\$ 158,300	
Confidence Fraud/Romance	\$ 4,617,796	Phishing/Vishing/Smishing/Pharming	\$ 138,303	
Non-Payment/Non-Delivery	\$ 4,261,990	Harassment/Threats of Violence	\$ 110,693	
Identity Theft	\$ 3,115,305	Re-shipping	\$ 62,294	
Investment	\$ 2,753,430	Malware/Scareware	\$ 42,856	
Real Estate/Rental	\$ 1,324,608	Ransomware	\$ 39,663	
419/Overpayment	\$ 1,228,078	Charity	\$ 12,813	
Credit Card Fraud	\$ 1,046,839	Denial of Service	\$ 9,500	
Advanced Fee	\$ 991,318	Hacktivist	\$ 7,500	
Personal Data Breach	\$ 848,591	Virus	\$ 7,226	
Employment	\$ 821,521	Gambling	\$ 4,137	
Civil Matter	\$ 551,952	Criminal Forums	\$ 2,000	
Other	\$ 525,822	Health Care Related	\$ 1,912	
Auction	\$ 519,513	Crimes Against Children	\$ -	
IPR/Copyright and Counterfeit	\$ 483,408	No Lead Value	\$ -	
Lottery/Sweepstakes	\$ 437,450	Terrorism	\$ -	
Government Impersonation	\$ 411,141			

Descriptors*	
Social Media	\$ 1,957,431
Virtual Currency	\$ 259,234

^{*}These descriptors are used by the IC3 for tracking purposes only and are only available after another crime type has been selected.



Crime Type by Subject Count					
Crime Type	Subject Count	Crime Type	Subject Count		
Non-Payment/Non-Delivery	1,347	Government Impersonation	40		
419/Overpayment	477	IPR/Copyright and Counterfeit	39		
Auction	472	Lottery/Sweepstakes	35		
Advanced Fee	346	Malware/Scareware	27		
Employment	305	Civil Matter	21		
Harassment/Threats of Violence	288	Corporate Data Breach	16		
Identity Theft	229	Charity	13		
Real Estate/Rental	219	Re-shipping	11		
Credit Card Fraud	197	Health Care Related	7		
Other	195	Crimes Against Children	6		
Extortion	180	Virus	6		
Confidence Fraud/Romance	165	Denial of Service	5		
Personal Data Breach	149	Ransomware	4		
Phishing/Vishing/Smishing/Pharming	133	Terrorism	3		
No Lead Value	118	Criminal Forums	2		
Misrepresentation	97	Gambling	1		
Business Email Compromise	70	Hacktivist	0		
Investment	43				

Descriptors*	
Social Media	386
Virtual Currency	4

^{*}These descriptors are used by the IC3 for tracking purposes only and are only available after another crime type has been selected.



Crime Type by Loss (Subject Location)				
Loss Amount	Crime Type	Loss Amount		
\$ 2,371,198	Lottery/Sweepstakes	\$ 134,309		
\$ 2,282,452	Government Impersonation	\$ 125,657		
\$ 1,852,832	IPR/Copyright and Counterfeit	\$ 88,428		
\$ 1,605,525	Charity	\$ 66,614		
\$ 998,427	Re-shipping	\$ 62,528		
\$ 986,986	Corporate Data Breach	\$ 57,989		
\$ 889,040	Malware/Scareware	\$ 30,614		
\$ 857,566	Virus	\$ 2,810		
\$ 763,268	Health Care Related	\$ 370		
\$ 663,526	Ransomware	\$ 199		
\$ 563,353	Crimes Against Children	\$ -		
\$ 556,814	Criminal Forums	\$ -		
\$ 532,002	Denial of Service	\$ -		
\$ 228,987	Gambling	\$ -		
\$ 180,033	No Lead Value	\$ -		
\$ 176,376	Terrorism	\$ -		
\$ 174,732	Hacktivist	\$ -		
\$ 168,691				
	\$ 2,371,198 \$ 2,371,198 \$ 2,282,452 \$ 1,852,832 \$ 1,605,525 \$ 998,427 \$ 986,986 \$ 889,040 \$ 857,566 \$ 763,268 \$ 663,526 \$ 563,353 \$ 556,814 \$ 532,002 \$ 228,987 \$ 180,033 \$ 176,376 \$ 174,732	\$ 2,371,198 Lottery/Sweepstakes \$ 2,282,452 Government Impersonation \$ 1,852,832 IPR/Copyright and Counterfeit \$ 1,605,525 Charity \$ 998,427 Re-shipping \$ 986,986 Corporate Data Breach \$ 889,040 Malware/Scareware \$ 857,566 Virus \$ 763,268 Health Care Related \$ 663,526 Ransomware \$ 563,353 Crimes Against Children \$ 556,814 Criminal Forums \$ 532,002 Denial of Service \$ 228,987 Gambling \$ 180,033 No Lead Value \$ 176,376 Terrorism \$ 174,732 Hacktivist		

Descriptors*	
Social Media	\$ 916,928
Virtual Currency	\$ 1,010

^{*}These descriptors are used by the IC3 for tracking purposes only and are only available after another crime type has been selected.



Victim Demographics						
Age Range	Male Count	Male Loss	Female Count	Female Loss	Total Count	Total Loss
Under 20	90	\$ 85,876	55	\$ 25,746	145	\$ 111,622
20 - 29	391	\$ 532,103	379	\$ 261,476	770	\$ 793,579
30 - 39	444	\$ 577,562	354	\$ 519,413	798	\$ 1,096,975
40 - 49	390	\$ 1,671,551	1,975	\$ 1,151,937	2,365	\$ 2,823,487
50 - 59	415	\$ 3,446,571	443	\$ 1,392,998	858	\$ 4,839,569
Above 60	390	\$ 1,438,286	390	\$ 1,171,920	780	\$ 2,610,206
Totals	2,120	\$ 7,751,950	3,596	\$ 4,523,490	5,716	\$ 12,275,440

Crime Type by Victim Count				
Crime Type	Victim Count	Crime Type	Victim Count	
No Lead Value	1,433	Misrepresentation	72	
Non-Payment/Non-Delivery	937	Corporate Data Breach	58	
419/Overpayment	469	Malware/Scareware	54	
Other	404	Ransomware	50	
Extortion	296	Re-shipping	23	
Employment	286	IPR/Copyright and Counterfeit	22	
Advanced Fee	285	Denial of Service	17	
Credit Card Fraud	284	Crimes Against Children	15	
Identity Theft	282	Investment	15	
Personal Data Breach	280	Virus	15	
Auction	253	Civil Matter	10	
Harassment/Threats of Violence	242	Terrorism	8	
Phishing/Vishing/Smishing/Pharming	236	Hacktivist	7	
Confidence Fraud/Romance	202	Charity	6	
Real Estate/Rental	177	Criminal Forums	1	
Government Impersonation	171	Gambling	0	
Lottery/Sweepstakes	139	Health Care Related	0	
Business Email Compromise	119			

Descriptors*		
Social Media	363	*These descriptors a only and are only a
Virtual Currency	23	been selected.

are used by the IC3 for tracking purposes available after another crime type has



Crime Type by Loss (Victim Location)			
Crime Type	Loss Amount	Crime Type	Loss Amount
Business Email Compromise	\$ 4,083,039	Extortion	\$ 138,442
Confidence Fraud/Romance	\$ 2,345,947	Hacktivist	\$ 55,000
Non-Payment/Non-Delivery	\$ 1,629,983	Virus	\$ 50,352
Credit Card Fraud	\$ 940,982	Government Impersonation	\$ 44,040
Identity Theft	\$ 812,133	Malware/Scareware	\$ 39,281
Corporate Data Breach	\$ 701,609	Charity	\$ 30,278
Real Estate/Rental	\$ 562,374	Denial of Service	\$ 19,512
Advanced Fee	\$ 553,221	IPR/Copyright and Counterfeit	\$ 18,436
Other	\$ 526,177	Re-shipping	\$ 14,515
419/Overpayment	\$ 445,958	Civil Matter	\$ 13,836
Personal Data Breach	\$ 442,840	Ransomware	\$ 6,484
Investment	\$ 371,500	Crimes Against Children	\$ -
Employment	\$ 296,171	Criminal Forums	\$ -
Auction	\$ 245,743	No Lead Value	\$ -
Harassment/Threats of Violence	\$ 190,270	Terrorism	\$ -
Lottery/Sweepstakes	\$ 176,107	Gambling	\$ -
Misrepresentation	\$ 158,857	Health Care Related	\$ -
Phishing/Vishing/Smishing/Pharming	\$ 143,207		

Descriptors*	
Social Media	\$ 1,002,586
Virtual Currency	\$ 53,650

^{*}These descriptors are used by the IC3 for tracking purposes only and are only available after another crime type has been selected.



Crime Type by Subject Count			
Crime Type	Subject Count	Crime Type	Subject Count
Non-Payment/Non-Delivery	423	Corporate Data Breach	14
419/Overpayment	185	IPR/Copyright and Counterfeit	9
Identity Theft	122	Civil Matter	8
Auction	113	Government Impersonation	8
Credit Card Fraud	110	Re-shipping	5
Employment	92	Charity	4
Harassment/Threats of Violence	86	Crimes Against Children	3
No Lead Value	79	Denial of Service	3
Advanced Fee	76	Investment	3
Personal Data Breach	73	Malware/Scareware	2
Other	67	Health Care Related	1
Confidence Fraud/Romance	60	Criminal Forums	0
Phishing/Vishing/Smishing/Pharming	42	Gambling	0
Misrepresentation	41	Hacktivist	0
Extortion	37	Ransomware	0
Real Estate/Rental	33	Terrorism	0
Business Email Compromise	28	Virus	0
Lottery/Sweepstakes	16		

Descriptors*	
Social Media	112
Virtual Currency	1

^{*}These descriptors are used by the IC3 for tracking purposes only and are only available after another crime type has been selected.



Crime Type by Loss (Subject Location)				
Crime Type	Loss Amount	Crime Type	Loss Amount	
Confidence Fraud/Romance	\$ 2,279,945	Charity	\$ 20,338	
Non-Payment/Non-Delivery	\$ 990,390	Phishing/Vishing/Smishing/Pharming	\$ 17,066	
419/Overpayment	\$ 323,668	Civil Matter	\$ 10,202	
Credit Card Fraud	\$ 233,848	IPR/Copyright and Counterfeit	\$ 7,790	
Identity Theft	\$ 230,393	Re-shipping	\$ 5,000	
Advanced Fee	\$ 182,873	Malware/Scareware	\$ 700	
Business Email Compromise	\$ 181,970	Health Care Related	\$ 470	
Harassment/Threats of Violence	\$ 170,581	Crimes Against Children	\$ -	
Auction	\$ 133,500	Denial of Service	\$ -	
Misrepresentation	\$ 129,640	Government Impersonation	\$ -	
Investment	\$ 108,524	No Lead Value	\$ -	
Real Estate/Rental	\$ 99,595	Criminal Forums	\$ -	
Other	\$ 90,768	Gambling	\$ -	
Employment	\$ 79,042	Hacktivist	\$ -	
Corporate Data Breach	\$ 76,270	Ransomware	\$ -	
Lottery/Sweepstakes	\$ 57,202	Terrorism	\$ -	
Personal Data Breach	\$ 54,934	Virus	\$ -	
Extortion	\$ 38,834			

Descriptors*	
Social Media	\$ 356,980
Virtual Currency	\$ 50,000

^{*}These descriptors are used by the IC3 for tracking purposes only and are only available after another crime type has been selected.



Victim Demographics						
Age Range	Male Count	Male Loss	Female Count	Female Loss	Total Count	Total Loss
Under 20	30	\$ 23,394	25	\$ 11,347	55	\$ 34,741
20 - 29	141	\$ 123,162	120	\$ 87,708	261	\$ 210,870
30 - 39	137	\$ 507,301	154	\$ 172,543	291	\$ 679,843
40 - 49	142	\$ 1,073,754	163	\$ 613,708	305	\$ 1,687,462
50 - 59	209	\$ 207,580	173	\$ 456,008	382	\$ 663,589
Above 60	161	\$ 585,594	138	\$ 377,379	299	\$ 962,972
Totals	820	\$ 2,520,784	773	\$ 1,718,692	1,593	\$ 4,239,477

Crime Type by Victim Count					
Crime Type	Victim Count	Crime Type	Victim Count		
Non-Payment/Non-Delivery	335	Misrepresentation	26		
Extortion	181	Malware/Scareware	21		
419/Overpayment	174	Ransomware	14		
Personal Data Breach	122	Investment	7		
Identity Theft	109	Civil Matter	6		
Advanced Fee	96	IPR/Copyright and Counterfeit	6		
Auction	89	Corporate Data Breach	5		
Other	87	Crimes Against Children	4		
Government Impersonation	83	Re-shipping	4		
Phishing/Vishing/Smishing/Pharming	83	Charity	3		
Confidence Fraud/Romance	82	Denial of Service	3		
No Lead Value	81	Virus	3		
Harassment/Threats of Violence	75	Health Care Related	2		
Credit Card Fraud	74	Terrorism	2		
Real Estate/Rental	65	Hacktivist	1		
Employment	62	Criminal Forums	0		
Business Email Compromise	48	Gambling	0		
Lottery/Sweepstakes	42				

Descriptors*		
Social Media	109	*These descrip
Virtual Currency	10	been selected

iptors are used by the IC3 for tracking purposes only available after another crime type has ed.



Crime Type by Loss (Victim Location)				
Crime Type	Loss Amount	Crime Type	Loss Amount	
Confidence Fraud/Romance	\$ 1,384,354	Lottery/Sweepstakes	\$ 19,867	
Business Email Compromise	\$ 1,137,766	Re-shipping	\$ 15,040	
Non-Payment/Non-Delivery	\$ 516,278	Ransomware	\$ 11,906	
Other	\$ 240,135	Civil Matter	\$ 11,549	
Employment	\$ 203,036	IPR/Copyright and Counterfeit	\$ 10,200	
419/Overpayment	\$ 162,466	Malware/Scareware	\$ 4,631	
Identity Theft	\$ 146,495	Virus	\$ 650	
Credit Card Fraud	\$ 130,329	Charity	\$ 10	
Personal Data Breach	\$ 126,429	Corporate Data Breach	\$ -	
Advanced Fee	\$ 125,380	Crimes Against Children	\$ -	
Auction	\$ 117,334	Denial of Service	\$ -	
Investment	\$ 66,102	Hacktivist	\$ -	
Real Estate/Rental	\$ 60,824	Health Care Related	\$ -	
Phishing/Vishing/Smishing/Pharming	\$ 35,995	No Lead Value	\$ -	
Misrepresentation	\$ 32,013	Terrorism	\$ -	
Extortion	\$ 28,869	Criminal Forums	\$ -	
Harassment/Threats of Violence	\$ 26,154	Gambling	\$ -	
Government Impersonation	\$ 23,187			

Descriptors*	
Social Media	\$ 634,682
Virtual Currency	\$ 3,938

^{*}These descriptors are used by the IC3 for tracking purposes only and are only available after another crime type has been selected.



Crime Type by Subject Count				
Crime Type	Subject Count	Crime Type	Subject Count	
Non-Payment/Non-Delivery	144	IPR/Copyright and Counterfeit	5	
419/Overpayment	95	Malware/Scareware	5	
Employment	55	Civil Matter	4	
Auction	42	Corporate Data Breach	4	
Personal Data Breach	37	Investment	4	
Advanced Fee	29	Virus	3	
Real Estate/Rental	28	Government Impersonation	2	
No Lead Value	24	Crimes Against Children	1	
Credit Card Fraud	22	Denial of Service	1	
Identity Theft	22	Health Care Related	1	
Confidence Fraud/Romance	20	Ransomware	1	
Other	19	Re-shipping	1	
Harassment/Threats of Violence	15	Charity	0	
Phishing/Vishing/Smishing/Pharming	14	Criminal Forums	0	
Business Email Compromise	13	Gambling	0	
Extortion	13	Hacktivist	0	
Lottery/Sweepstakes	10	Terrorism	0	
Misrepresentation	9			

Descriptors*	
Social Media	38
Virtual Currency	0

^{*}These descriptors are used by the IC3 for tracking purposes only and are only available after another crime type has been selected.



Crime Type by Loss (Subject Location)				
Crime Type	Loss Amount	Crime Type	Loss Amount	
Non-Payment/Non-Delivery	\$ 318,411	Civil Matter	\$ 2,947	
419/Overpayment	\$ 233,865	Corporate Data Breach	\$ 2,086	
Advanced Fee	\$ 196,665	Phishing/Vishing/Smishing/Pharming	\$ 1,565	
Confidence Fraud/Romance	\$ 180,314	Malware/Scareware	\$ 545	
Business Email Compromise	\$ 134,342	Ransomware	\$ 520	
Misrepresentation	\$ 98,485	Virus	\$ 432	
Other	\$ 87,817	Denial of Service	\$ 300	
Credit Card Fraud	\$ 75,085	IPR/Copyright and Counterfeit	\$ 260	
Government Impersonation	\$ 60,000	Crimes Against Children	\$ -	
Auction	\$ 43,062	Health Care Related	\$ -	
Personal Data Breach	\$ 37,853	No Lead Value	\$ -	
Employment	\$ 35,132	Re-shipping	\$ -	
Real Estate/Rental	\$ 29,124	Charity	\$ -	
Harassment/Threats of Violence	\$ 24,525	Criminal Forums	\$ -	
Lottery/Sweepstakes	\$ 12,841	Gambling	\$ -	
Identity Theft	\$ 10,767	Hacktivist	\$ -	
Investment	\$ 10,039	Terrorism	\$ -	
Extortion	\$ 5,872			

Descriptors*	
Social Media	\$ 179,777
Virtual Currency	\$ -

^{*}These descriptors are used by the IC3 for tracking purposes only and are only available after another crime type has been selected.

Kansas

Victim Demographics						
Age Range	Male Count	Male Loss	Female Count	Female Loss	Total Count	Total Loss
Under 20	38	\$ 19,137	30	\$ 20,104	68	\$ 39,241
20 - 29	165	\$ 335,917	160	\$ 95,678	325	\$ 431,595
30 - 39	157	\$ 303,153	153	\$ 148,972	310	\$ 452,125
40 - 49	167	\$ 438,782	153	\$ 235,170	320	\$ 673,952
50 - 59	183	\$ 506,373	203	\$ 541,380	386	\$ 1,047,753
Above 60	220	\$ 540,064	170	\$ 694,847	390	\$ 1,234,911
Totals	930	\$ 2,143,424	869	\$ 1,736,152	1,799	\$ 3,879,576

	Crime Type by	Victim Count	
Crime Type	Victim Count	Crime Type	Victim Count
Non-Payment/Non-Delivery	391	Misrepresentation	29
419/Overpayment	246	Malware/Scareware	20
Other	146	Corporate Data Breach	15
Personal Data Breach	145	Ransomware	10
Identity Theft	138	Civil Matter	7
Employment	116	Crimes Against Children	7
Advanced Fee	113	Investment	7
Extortion	112	Re-shipping	7
Auction	104	IPR/Copyright and Counterfeit	6
Phishing/Vishing/Smishing/Pharming	100	Virus	5
Credit Card Fraud	96	Denial of Service	4
Confidence Fraud/Romance	90	Charity	2
Harassment/Threats of Violence	86	Health Care Related	2
Government Impersonation	72	Terrorism	1
Real Estate/Rental	55	Criminal Forums	0
Business Email Compromise	48	Gambling	0
Lottery/Sweepstakes	44	Hacktivist	0
No Lead Value	31		

Descriptors*		
Social Media	137	*These descriptors are used by the IC3 for tracking purposes
Virtual Currency	10	only and are only available after another crime type has been selected.

Kansas continued

Crime Type by Loss (Victim Location)				
Crime Type	Loss Amount	Crime Type	Loss Amount	
Confidence Fraud/Romance	\$ 1,005,545	Civil Matter	\$ 34,086	
Business Email Compromise	\$ 705,188	Investment	\$ 33,981	
Non-Payment/Non-Delivery	\$ 467,128	Government Impersonation	\$ 19,955	
Identity Theft	\$ 369,057	Phishing/Vishing/Smishing/Pharming	\$ 14,385	
Advanced Fee	\$ 290,188	Malware/Scareware	\$ 9,009	
Corporate Data Breach	\$ 289,005	Ransomware	\$ 5,513	
Other	\$ 280,488	Terrorism	\$ 1,810	
Personal Data Breach	\$ 224,292	IPR/Copyright and Counterfeit	\$ 199	
Credit Card Fraud	\$ 160,543	Virus	\$ 177	
419/Overpayment	\$ 160,348	Health Care Related	\$ 100	
Real Estate/Rental	\$ 155,292	Charity	\$ -	
Harassment/Threats of Violence	\$ 147,820	Crimes Against Children	\$ -	
Auction	\$ 107,642	No Lead Value	\$ -	
Employment	\$ 89,870	Re-shipping	\$ -	
Extortion	\$ 74,906	Criminal Forums	\$ -	
Lottery/Sweepstakes	\$ 73,433	Gambling	\$ -	
Denial of Service	\$ 51,000	Hacktivist	\$ -	
Misrepresentation	\$ 44,884			

Descriptors*	
Social Media	\$ 466,077
Virtual Currency	\$ 778

^{*}These descriptors are used by the IC3 for tracking purposes only and are only available after another crime type has been selected.

Kansas continued

Crime Type by Subject Count				
Crime Type	Subject Count	Crime Type	Subject Count	
Non-Payment/Non-Delivery	364	Government Impersonation	7	
Advanced Fee	76	Civil Matter	5	
419/Overpayment	69	Investment	4	
Auction	59	Corporate Data Breach	3	
Identity Theft	50	IPR/Copyright and Counterfeit	3	
Real Estate/Rental	50	Denial of Service	2	
Extortion	49	Health Care Related	2	
Employment	40	Crimes Against Children	1	
Harassment/Threats of Violence	35	Malware/Scareware	1	
Credit Card Fraud	33	Re-shipping	1	
Personal Data Breach	32	Virus	1	
Confidence Fraud/Romance	31	Charity	0	
Other	31	Criminal Forums	0	
Lottery/Sweepstakes	20	Gambling	0	
Phishing/Vishing/Smishing/Pharming	20	Hacktivist	0	
No Lead Value	14	Ransomware	0	
Misrepresentation	13	Terrorism	0	
Business Email Compromise	9			

Descriptors*	
Social Media	43
Virtual Currency	1

^{*}These descriptors are used by the IC3 for tracking purposes only and are only available after another crime type has been selected.

Kansas continued

Crime Type by Loss (Subject Location)				
Crime Type	Loss Amount	Crime Type	Loss Amount	
Non-Payment/Non-Delivery	\$ 912,862	Civil Matter	\$ 11,400	
Real Estate/Rental	\$ 742,827	Harassment/Threats of Violence	\$ 7,990	
Advanced Fee	\$ 668,870	Phishing/Vishing/Smishing/Pharming	\$ 3,990	
Business Email Compromise	\$ 204,486	Health Care Related	\$ 375	
Confidence Fraud/Romance	\$ 171,052	Crimes Against Children	\$ 200	
Identity Theft	\$ 114,433	Denial of Service	\$ -	
419/Overpayment	\$ 96,051	IPR/Copyright and Counterfeit	\$ -	
Auction	\$ 73,769	Malware/Scareware	\$ -	
Employment	\$ 71,503	No Lead Value	\$ -	
Investment	\$ 68,500	Re-shipping	\$ -	
Other	\$ 59,613	Virus	\$ -	
Lottery/Sweepstakes	\$ 46,542	Charity	\$ -	
Credit Card Fraud	\$ 46,528	Criminal Forums	\$ -	
Personal Data Breach	\$ 37,282	Gambling	\$ -	
Government Impersonation	\$ 31,702	Hacktivist	\$ -	
Corporate Data Breach	\$ 25,000	Ransomware	\$ -	
Misrepresentation	\$ 24,279	Terrorism	\$ -	
Extortion	\$ 14,211			

Descriptors*	
Social Media	\$ 24,482
Virtual Currency	\$ 1,000

^{*}These descriptors are used by the IC3 for tracking purposes only and are only available after another crime type has been selected.



Victim Demographics						
Age Range	Male Count	Male Loss	Female Count	Female Loss	Total Count	Total Loss
Under 20	60	\$ 39,017	37	\$ 29,458	97	\$ 68,475
20 - 29	196	\$ 202,616	222	\$ 116,586	418	\$ 319,203
30 - 39	259	\$ 963,704	252	\$ 190,159	511	\$ 1,153,863
40 - 49	228	\$ 429,085	272	\$ 530,280	500	\$ 959,365
50 - 59	206	\$ 340,699	288	\$ 1,156,145	494	\$ 1,496,844
Above 60	269	\$ 1,310,438	240	\$ 819,529	509	\$ 2,129,967
Totals	1,218	\$ 3,285,560	1,311	\$ 2,842,157	2,529	\$ 6,127,717

Crime Type by Victim Count					
Crime Type	Victim Count	Crime Type	Victim Count		
Non-Payment/Non-Delivery	593	Misrepresentation	39		
419/Overpayment	317	Malware/Scareware	36		
Advanced Fee	212	Ransomware	31		
Identity Theft	188	Corporate Data Breach	30		
Extortion	182	Denial of Service	9		
Credit Card Fraud	179	Investment	9		
Auction	170	Crimes Against Children	8		
Personal Data Breach	156	IPR/Copyright and Counterfeit	8		
Harassment/Threats of Violence	155	Re-shipping	7		
Employment	151	Charity	5		
Other	149	Civil Matter	5		
Phishing/Vishing/Smishing/Pharming	135	Virus	4		
Government Impersonation	127	Hacktivist	3		
Confidence Fraud/Romance	124	Terrorism	2		
Real Estate/Rental	95	Gambling	1		
Lottery/Sweepstakes	80	Health Care Related	1		
Business Email Compromise	51	Criminal Forums	0		
No Lead Value	45				

Descriptors*		
Social Media	216	*TI
Virtual Currency	15	oi be

These descriptors are used by the IC3 for tracking purposes only and are only available after another crime type has peen selected.



Crime Type by Loss (Victim Location)				
Crime Type	Loss Amount	Crime Type	Loss Amount	
Non-Payment/Non-Delivery	\$ 999,392	Personal Data Breach	\$ 57,874	
Confidence Fraud/Romance	\$ 967,447	Extortion	\$ 54,028	
Advanced Fee	\$ 882,413	Ransomware	\$ 46,750	
Business Email Compromise	\$ 815,950	Misrepresentation	\$ 43,244	
Other	\$ 684,665	Malware/Scareware	\$ 23,935	
419/Overpayment	\$ 454,193	Virus	\$ 20,356	
Auction	\$ 382,365	Civil Matter	\$ 9,064	
Identity Theft	\$ 355,129	Denial of Service	\$ 5,000	
Investment	\$ 346,470	Re-shipping	\$ 1,770	
Employment	\$ 311,772	IPR/Copyright and Counterfeit	\$ 1,095	
Lottery/Sweepstakes	\$ 276,949	Gambling	\$ 700	
Charity	\$ 275,074	Crimes Against Children	\$ -	
Harassment/Threats of Violence	\$ 252,188	Hacktivist	\$ -	
Real Estate/Rental	\$ 203,308	Health Care Related	\$ -	
Credit Card Fraud	\$ 185,382	No Lead Value	\$ -	
Phishing/Vishing/Smishing/Pharming	\$ 140,971	Terrorism	\$ -	
Government Impersonation	\$ 113,176	Criminal Forums	\$ -	
Corporate Data Breach	\$ 68,049			

Descriptors*	
Social Media	\$ 377,329
Virtual Currency	\$ 40,000

^{*}These descriptors are used by the IC3 for tracking purposes only and are only available after another crime type has been selected.



Crime Type by Subject Count				
Crime Type	Subject Count	Crime Type	Subject Count	
Non-Payment/Non-Delivery	264	Investment	7	
Auction	99	Corporate Data Breach	6	
419/Overpayment	88	Government Impersonation	6	
Harassment/Threats of Violence	58	IPR/Copyright and Counterfeit	6	
Identity Theft	51	Civil Matter	5	
Advanced Fee	49	Denial of Service	5	
Credit Card Fraud	48	Malware/Scareware	5	
Employment	48	Crimes Against Children	3	
Personal Data Breach	48	Re-shipping	2	
Confidence Fraud/Romance	39	Health Care Related	1	
Real Estate/Rental	37	Charity	0	
Other	33	Criminal Forums	0	
No Lead Value	24	Gambling	0	
Phishing/Vishing/Smishing/Pharming	19	Hacktivist	0	
Business Email Compromise	18	Ransomware	0	
Misrepresentation	17	Terrorism	0	
Extortion	14	Virus	0	
Lottery/Sweepstakes	14			

Descriptors*	
Social Media	82
Virtual Currency	2

^{*}These descriptors are used by the IC3 for tracking purposes only and are only available after another crime type has been selected.



Crime Type by Loss (Subject Location)				
Crime Type	Loss Amount	Crime Type	Loss Amount	
Confidence Fraud/Romance	\$ 804,104	Lottery/Sweepstakes	\$ 7,937	
Non-Payment/Non-Delivery	\$ 636,090	Government Impersonation	\$ 5,463	
Other	\$ 586,678	Malware/Scareware	\$ 5,108	
Identity Theft	\$ 363,393	Extortion	\$ 3,650	
Auction	\$ 299,917	Re-shipping	\$ 527	
Harassment/Threats of Violence	\$ 250,425	IPR/Copyright and Counterfeit	\$ 457	
419/Overpayment	\$ 150,531	Crimes Against Children	\$ -	
Advanced Fee	\$ 150,177	Denial of Service	\$ -	
Business Email Compromise	\$ 133,515	Health Care Related	\$ -	
Employment	\$ 126,703	No Lead Value	\$ -	
Credit Card Fraud	\$ 115,416	Charity	\$ -	
Real Estate/Rental	\$ 78,076	Criminal Forums	\$ -	
Investment	\$ 38,994	Gambling	\$ -	
Corporate Data Breach	\$ 38,320	Hacktivist	\$ -	
Civil Matter	\$ 30,143	Ransomware	\$ -	
Personal Data Breach	\$ 26,457	Terrorism	\$ -	
Misrepresentation	\$ 23,282	Virus	\$ -	
Phishing/Vishing/Smishing/Pharming	\$ 21,885			

Descriptors*	
Social Media	\$ 171,742
Virtual Currency	\$ -

^{*}These descriptors are used by the IC3 for tracking purposes only and are only available after another crime type has been selected.



Victim Demographics						
Age Range	Male Count	Male Loss	Female Count	Female Loss	Total Count	Total Loss
Under 20	43	\$ 49,627	36	\$ 25,819	79	\$ 75,446
20 - 29	192	\$ 207,612	251	\$ 199,645	443	\$ 407,258
30 - 39	255	\$ 452,682	284	\$ 733,449	539	\$ 1,186,131
40 - 49	239	\$ 757,748	309	\$ 712,492	548	\$ 1,470,239
50 - 59	254	\$ 1,014,043	237	\$ 1,115,067	491	\$ 2,129,109
Above 60	297	\$ 2,148,123	242	\$ 839,298	539	\$ 2,987,421
Totals	1,280	\$ 4,629,835	1,359	\$ 3,625,769	2,639	\$ 8,255,605

	Crime Type by	Victim Count	
Crime Type	Victim Count	Crime Type	Victim Count
Non-Payment/Non-Delivery	676	Misrepresentation	38
419/Overpayment	315	Malware/Scareware	36
Employment	209	Ransomware	28
Personal Data Breach	179	Corporate Data Breach	20
Other	177	Investment	14
Advanced Fee	174	Re-shipping	12
Extortion	172	Denial of Service	10
Identity Theft	168	Virus	10
Auction	165	Crimes Against Children	9
Harassment/Threats of Violence	147	Civil Matter	7
Phishing/Vishing/Smishing/Pharming	142	Terrorism	6
Confidence Fraud/Romance	131	Health Care Related	4
Credit Card Fraud	104	IPR/Copyright and Counterfeit	4
Government Impersonation	95	Hacktivist	2
Real Estate/Rental	93	Charity	1
Business Email Compromise	72	Criminal Forums	1
No Lead Value	71	Gambling	1
Lottery/Sweepstakes	58		

Descriptors*	
Social Media	207
Virtual Currency	11

^{*}These descriptors are used by the IC3 for tracking purposes only and are only available after another crime type has been selected.



Crime Type by Loss (Victim Location)				
Crime Type	Loss Amount	Crime Type	Loss Amount	
Business Email Compromise	\$ 2,730,011	Misrepresentation	\$ 55,946	
Confidence Fraud/Romance	\$ 1,860,874	Health Care Related	\$ 45,401	
Non-Payment/Non-Delivery	\$ 1,192,260	Phishing/Vishing/Smishing/Pharming	\$ 28,155	
Extortion	\$ 484,699	Re-shipping	\$ 8,281	
419/Overpayment	\$ 422,059	Malware/Scareware	\$ 7,062	
Investment	\$ 417,447	Denial of Service	\$ 5,504	
Corporate Data Breach	\$ 380,783	Ransomware	\$ 4,475	
Lottery/Sweepstakes	\$ 355,125	Civil Matter	\$ 3,388	
Real Estate/Rental	\$ 330,196	Gambling	\$ 1,865	
Employment	\$ 302,917	Virus	\$ 1,009	
Credit Card Fraud	\$ 300,459	Charity	\$ 93	
Identity Theft	\$ 281,233	IPR/Copyright and Counterfeit	\$ 13	
Advanced Fee	\$ 264,675	Crimes Against Children	\$ -	
Auction	\$ 174,347	Criminal Forums	\$ -	
Other	\$ 145,789	Hacktivist	\$ -	
Personal Data Breach	\$ 132,299	No Lead Value	\$ -	
Harassment/Threats of Violence	\$ 81,693	Terrorism	\$ -	
Government Impersonation	\$ 65,942			

Descriptors*	
Social Media	\$ 678,330
Virtual Currency	\$ 750

^{*}These descriptors are used by the IC3 for tracking purposes only and are only available after another crime type has been selected.



Crime Type by Subject Count				
Crime Type	Subject Count	Crime Type	Subject Count	
Non-Payment/Non-Delivery	283	Malware/Scareware	11	
Auction	86	Government Impersonation	10	
419/Overpayment	81	Investment	7	
Harassment/Threats of Violence	70	Civil Matter	4	
Personal Data Breach	64	IPR/Copyright and Counterfeit	4	
Advanced Fee	52	Crimes Against Children	3	
Real Estate/Rental	51	Corporate Data Breach	2	
Identity Theft	49	Denial of Service	2	
Employment	45	Virus	2	
Confidence Fraud/Romance	41	Health Care Related	1	
Other	40	Ransomware	1	
No Lead Value	39	Re-shipping	1	
Credit Card Fraud	35	Terrorism	1	
Phishing/Vishing/Smishing/Pharming	23	Charity	0	
Business Email Compromise	22	Criminal Forums	0	
Extortion	19	Gambling	0	
Misrepresentation	15	Hacktivist	0	
Lottery/Sweepstakes	11			

Descriptors*	
Social Media	76
Virtual Currency	1

^{*}These descriptors are used by the IC3 for tracking purposes only and are only available after another crime type has been selected.



Crime Type by Loss (Subject Location)				
Crime Type	Loss Amount	Crime Type	Loss Amount	
Confidence Fraud/Romance	\$ 1,117,048	Civil Matter	\$ 18,814	
Non-Payment/Non-Delivery	\$ 602,646	Malware/Scareware	\$ 10,700	
Business Email Compromise	\$ 441,330	IPR/Copyright and Counterfeit	\$ 9,997	
Investment	\$ 295,800	Re-shipping	\$ 1,713	
Advanced Fee	\$ 280,893	Government Impersonation	\$ 1,162	
419/Overpayment	\$ 134,821	Ransomware	\$ 800	
Identity Theft	\$ 130,795	Virus	\$ 25	
Credit Card Fraud	\$ 101,082	Corporate Data Breach	\$ -	
Personal Data Breach	\$ 87,478	Crimes Against Children	\$ -	
Other	\$ 81,771	Denial of Service	\$ -	
Real Estate/Rental	\$ 75,339	Health Care Related	\$ -	
Harassment/Threats of Violence	\$ 60,925	No Lead Value	\$ -	
Extortion	\$ 50,005	Terrorism	\$ -	
Auction	\$ 45,561	Charity	\$ -	
Misrepresentation	\$ 45,348	Criminal Forums	\$ -	
Employment	\$ 40,349	Gambling	\$ -	
Lottery/Sweepstakes	\$ 28,766	Hacktivist	\$ -	
Phishing/Vishing/Smishing/Pharming	\$ 21,754			

Descriptors*	
Social Media	\$ 472,377
Virtual Currency	\$ -

^{*}These descriptors are used by the IC3 for tracking purposes only and are only available after another crime type has been selected.



Victim Demographics						
Age Range	Male Count	Male Loss	Female Count	Female Loss	Total Count	Total Loss
Under 20	19	\$ 10,780	12	\$ 4,781	31	\$ 15,561
20 - 29	56	\$ 16,553	50	\$ 18,707	106	\$ 35,260
30 - 39	67	\$ 50,493	61	\$ 72,584	128	\$ 123,077
40 - 49	72	\$ 44,014	68	\$ 132,303	140	\$ 176,317
50 - 59	89	\$ 139,283	92	\$ 58,919	181	\$ 198,202
Above 60	103	\$ 100,295	93	\$ 369,365	196	\$ 469,661
Totals	406	\$ 361,419	376	\$ 656,659	782	\$ 1,018,078

	Crime Type by	Victim Count	
Crime Type	Victim Count	Crime Type	Victim Count
Non-Payment/Non-Delivery	162	Misrepresentation	13
419/Overpayment	131	No Lead Value	13
Identity Theft	60	Ransomware	9
Government Impersonation	55	Corporate Data Breach	6
Auction	54	Civil Matter	5
Advanced Fee	50	Crimes Against Children	4
Other	48	Denial of Service	3
Personal Data Breach	48	Virus	3
Phishing/Vishing/Smishing/Pharming	45	IPR/Copyright and Counterfeit	2
Employment	44	Terrorism	2
Real Estate/Rental	42	Gambling	1
Credit Card Fraud	40	Hacktivist	1
Extortion	36	Health Care Related	1
Harassment/Threats of Violence	36	Investment	1
Confidence Fraud/Romance	32	Re-shipping	1
Lottery/Sweepstakes	25	Charity	0
Business Email Compromise	21	Criminal Forums	0
Malware/Scareware	13		

Descriptors*		
Social Media	68	*These descri
Virtual Currency	7	only and are been selecte

riptors are used by the IC3 for tracking purposes re only available after another crime type has ted.



Crime Type by Loss (Victim Location)					
Crime Type	Loss Amount	Crime Type	Loss Amount		
Confidence Fraud/Romance	\$ 398,360	Civil Matter	\$ 2,856		
Non-Payment/Non-Delivery	\$ 154,203	Gambling	\$ 1,200		
Business Email Compromise	\$ 141,270	Ransomware	\$ 1,200		
Real Estate/Rental	\$ 75,141	Corporate Data Breach	\$ 1,079		
Credit Card Fraud	\$ 66,085	Health Care Related	\$ 697		
Identity Theft	\$ 64,726	Virus	\$ 650		
419/Overpayment	\$ 55,335	Investment	\$ 600		
Advanced Fee	\$ 46,726	Malware/Scareware	\$ 220		
Auction	\$ 38,109	IPR/Copyright and Counterfeit	\$ 20		
Lottery/Sweepstakes	\$ 31,501	Denial of Service	\$ 19		
Employment	\$ 16,321	Crimes Against Children	\$ -		
Misrepresentation	\$ 12,840	Hacktivist	\$ -		
Other	\$ 7,526	No Lead Value	\$ -		
Personal Data Breach	\$ 6,902	Re-shipping	\$ -		
Extortion	\$ 6,205	Terrorism	\$ -		
Phishing/Vishing/Smishing/Pharming	\$ 5,648	Charity	\$ -		
Government Impersonation	\$ 5,200	Criminal Forums	\$ -		
Harassment/Threats of Violence	\$ 3,410				

Descriptors*	
Social Media	\$ 286,641
Virtual Currency	\$ 1,800

^{*}These descriptors are used by the IC3 for tracking purposes only and are only available after another crime type has been selected.



Crime Type by Subject Count					
Crime Type	Subject Count	Crime Type	Subject Count		
Non-Payment/Non-Delivery	135	Government Impersonation	4		
Auction	40	IPR/Copyright and Counterfeit	3		
Other	29	Phishing/Vishing/Smishing/Pharming	3		
419/Overpayment	23	Crimes Against Children	2		
Advanced Fee	22	Corporate Data Breach	1		
Real Estate/Rental	21	Hacktivist	1		
Misrepresentation	18	Health Care Related	1		
Harassment/Threats of Violence	17	Malware/Scareware	1		
Employment	16	Ransomware	1		
Lottery/Sweepstakes	13	Terrorism	1		
Business Email Compromise	11	Charity	0		
Confidence Fraud/Romance	11	Criminal Forums	0		
Credit Card Fraud	10	Denial of Service	0		
Identity Theft	10	Gambling	0		
Personal Data Breach	10	Investment	0		
No Lead Value	8	Re-shipping	0		
Civil Matter	6	Virus	0		
Extortion	5				

Descriptors*	
Social Media	31
Virtual Currency	0

^{*}These descriptors are used by the IC3 for tracking purposes only and are only available after another crime type has been selected.



Crime Type by Loss (Subject Location)					
Crime Type	Loss Amount	Crime Type	Loss Amount		
Confidence Fraud/Romance	\$ 307,255	Credit Card Fraud	\$ 880		
Corporate Data Breach	\$ 300,000	Civil Matter	\$ 875		
Non-Payment/Non-Delivery	\$ 232,553	Malware/Scareware	\$ 299		
Business Email Compromise	\$ 146,084	IPR/Copyright and Counterfeit	\$ 35		
Auction	\$ 61,762	Crimes Against Children	\$ -		
Advanced Fee	\$ 49,093	Extortion	\$ -		
Personal Data Breach	\$ 26,250	Hacktivist	\$ -		
Real Estate/Rental	\$ 26,139	Health Care Related	\$ -		
419/Overpayment	\$ 18,107	No Lead Value	\$ -		
Harassment/Threats of Violence	\$ 11,385	Terrorism	\$ -		
Employment	\$ 11,232	Charity	\$ -		
Other	\$ 7,404	Criminal Forums	\$ -		
Misrepresentation	\$ 7,033	Denial of Service	\$ -		
Lottery/Sweepstakes	\$ 6,589	Gambling	\$ -		
Identity Theft	\$ 2,400	Investment	\$ -		
Government Impersonation	\$ 1,600	Re-shipping	\$ -		
Phishing/Vishing/Smishing/Pharming	\$ 1,049	Virus	\$ -		
Ransomware	\$ 1,000				

Descriptors*	
Social Media	\$ 188,636
Virtual Currency	\$ -

^{*}These descriptors are used by the IC3 for tracking purposes only and are only available after another crime type has been selected.



Victim Demographics						
Age Range	Male Count	Male Loss	Female Count	Female Loss	Total Count	Total Loss
Under 20	93	\$ 54,221	89	\$ 45,275	182	\$ 99,496
20 - 29	426	\$ 361,549	463	\$ 487,816	889	\$ 849,365
30 - 39	492	\$ 766,905	466	\$ 461,269	958	\$ 1,228,174
40 - 49	698	\$ 1,603,596	576	\$ 1,116,146	1,274	\$ 2,719,743
50 - 59	974	\$ 2,419,469	578	\$ 2,949,741	1,552	\$ 5,369,210
Above 60	595	\$ 3,187,981	494	\$ 2,617,244	1,089	\$ 5,805,224
Totals	3,278	\$ 8,393,721	2,666	\$ 7,677,491	5,944	\$ 16,071,212

Crime Type by Victim Count					
Crime Type	Victim Count	Crime Type	Victim Count		
Non-Payment/Non-Delivery	1,223	Misrepresentation	79		
419/Overpayment	652	Ransomware	59		
Credit Card Fraud	566	Malware/Scareware	57		
Identity Theft	522	Corporate Data Breach	51		
Phishing/Vishing/Smishing/Pharming	422	Investment	32		
Auction	418	IPR/Copyright and Counterfeit	29		
Employment	417	Crimes Against Children	22		
Personal Data Breach	401	Virus	21		
Extortion	388	Re-shipping	20		
Other	348	Civil Matter	18		
No Lead Value	325	Denial of Service	13		
Advanced Fee	302	Charity	6		
Harassment/Threats of Violence	232	Health Care Related	6		
Confidence Fraud/Romance	229	Hacktivist	5		
Real Estate/Rental	222	Terrorism	3		
Government Impersonation	220	Criminal Forums	1		
Business Email Compromise	151	Gambling	1		
Lottery/Sweepstakes	93				

Descriptors*	
Social Media	314
Virtual Currency	37

^{*}These descriptors are used by the IC3 for tracking purposes only and are only available after another crime type has been selected.



Crime Type by Loss (Victim Location)				
Crime Type	Loss Amount	Crime Type	Loss Amount	
Confidence Fraud/Romance	\$ 4,836,884	Corporate Data Breach	\$ 104,553	
Non-Payment/Non-Delivery	\$ 2,020,076	Misrepresentation	\$ 84,251	
Business Email Compromise	\$ 1,822,118	Malware/Scareware	\$ 72,666	
Other	\$ 1,312,253	Ransomware	\$ 68,839	
Personal Data Breach	\$ 1,170,907	Government Impersonation	\$ 65,239	
419/Overpayment	\$ 1,066,996	Denial of Service	\$ 61,220	
Investment	\$ 1,017,299	Civil Matter	\$ 14,999	
Identity Theft	\$ 773,931	Hacktivist	\$ 11,575	
Phishing/Vishing/Smishing/Pharming	\$ 659,009	Re-shipping	\$ 4,420	
Real Estate/Rental	\$ 657,500	Health Care Related	\$ 2,378	
Credit Card Fraud	\$ 627,409	Virus	\$ 1,324	
Employment	\$ 517,584	Charity	\$ 835	
Lottery/Sweepstakes	\$ 482,604	Gambling	\$ 250	
Advanced Fee	\$ 463,739	Crimes Against Children	\$ -	
Harassment/Threats of Violence	\$ 416,925	Criminal Forums	\$ -	
Auction	\$ 242,729	No Lead Value	\$ -	
Extortion	\$ 189,938	Terrorism	\$ -	
IPR/Copyright and Counterfeit	\$ 123,247			

Descriptors*	
Social Media	\$ 1,872,917
Virtual Currency	\$ 19,408

^{*}These descriptors are used by the IC3 for tracking purposes only and are only available after another crime type has been selected.



Crime Type by Subject Count				
Crime Type	Subject Count	Crime Type	Subject Count	
Non-Payment/Non-Delivery	1,187	Lottery/Sweepstakes	18	
419/Overpayment	274	Civil Matter	13	
Advanced Fee	184	Re-shipping	12	
Credit Card Fraud	174	Corporate Data Breach	11	
Auction	170	IPR/Copyright and Counterfeit	11	
Employment	158	Malware/Scareware	11	
Extortion	130	Investment	6	
Identity Theft	127	Charity	5	
Personal Data Breach	105	Crimes Against Children	2	
Harassment/Threats of Violence	96	Denial of Service	2	
Real Estate/Rental	91	Health Care Related	2	
Confidence Fraud/Romance	85	Ransomware	2	
Other	80	Hacktivist	1	
Government Impersonation	76	Criminal Forums	0	
Phishing/Vishing/Smishing/Pharming	71	Gambling	0	
Misrepresentation	62	Terrorism	0	
Business Email Compromise	53	Virus	0	
No Lead Value	42			

Descriptors*	
Social Media	122
Virtual Currency	5

^{*}These descriptors are used by the IC3 for tracking purposes only and are only available after another crime type has been selected.



Crime Type by Loss (Subject Location)				
Crime Type	Loss Amount	Crime Type	Loss Amount	
Non-Payment/Non-Delivery	\$ 2,441,996	Civil Matter	\$ 75,451	
Confidence Fraud/Romance	\$ 1,717,682	Lottery/Sweepstakes	\$ 30,188	
Real Estate/Rental	\$ 888,336	Phishing/Vishing/Smishing/Pharming	\$ 28,424	
Business Email Compromise	\$ 713,614	Harassment/Threats of Violence	\$ 16,561	
Personal Data Breach	\$ 696,972	Ransomware	\$ 5,275	
Identity Theft	\$ 405,240	Charity	\$ 2,500	
Credit Card Fraud	\$ 287,032	Malware/Scareware	\$ 1,546	
Advanced Fee	\$ 214,574	Re-shipping	\$ 850	
419/Overpayment	\$ 189,843	Health Care Related	\$ 430	
Employment	\$ 187,382	Crimes Against Children	\$ -	
Extortion	\$ 187,337	Denial of Service	\$ -	
Auction	\$ 182,967	Hacktivist	\$ -	
Misrepresentation	\$ 133,271	No Lead Value	\$ -	
Other	\$ 123,014	Criminal Forums	\$ -	
Corporate Data Breach	\$ 117,812	Gambling	\$ -	
Investment	\$ 117,300	Terrorism	\$ -	
Government Impersonation	\$ 114,078	Virus	\$ -	
IPR/Copyright and Counterfeit	\$ 87,251			

Descriptors*	
Social Media	\$ 790,196
Virtual Currency	\$ 14,138

^{*}These descriptors are used by the IC3 for tracking purposes only and are only available after another crime type has been selected.



Victim Demographics						
Age Range	Male Count	Male Loss	Female Count	Female Loss	Total Count	Total Loss
Under 20	108	\$ 37,086	65	\$ 53,491	173	\$ 90,577
20 - 29	399	\$ 447,696	399	\$ 1,308,628	798	\$ 1,756,324
30 - 39	419	\$ 1,187,442	336	\$ 1,038,048	755	\$ 2,225,490
40 - 49	428	\$ 1,047,091	394	\$ 1,310,910	822	\$ 2,358,001
50 - 59	466	\$ 1,660,501	456	\$ 2,871,069	922	\$ 4,531,570
Above 60	576	\$ 2,242,494	326	\$ 3,622,861	902	\$ 5,865,355
Totals	2,396	\$ 6,622,311	1,976	\$ 10,205,006	4,372	\$ 16,827,317

Crime Type by Victim Count				
Crime Type	Victim Count	Crime Type	Victim Count	
Non-Payment/Non-Delivery	1,129	No Lead Value	61	
419/Overpayment	551	Malware/Scareware	58	
Auction	413	Ransomware	58	
Identity Theft	338	Corporate Data Breach	44	
Personal Data Breach	323	IPR/Copyright and Counterfeit	28	
Phishing/Vishing/Smishing/Pharming	259	Virus	21	
Other	257	Civil Matter	17	
Advanced Fee	249	Crimes Against Children	11	
Real Estate/Rental	249	Denial of Service	10	
Extortion	241	Re-shipping	8	
Business Email Compromise	236	Charity	7	
Employment	229	Investment	6	
Credit Card Fraud	212	Hacktivist	5	
Government Impersonation	162	Health Care Related	4	
Harassment/Threats of Violence	162	Gambling	2	
Confidence Fraud/Romance	150	Criminal Forums	1	
Misrepresentation	105	Terrorism	1	
Lottery/Sweepstakes	67			

Descriptors*		
Social Media	230	*These descriptors are used by the IC3 for tracking purposes only and are only available after another crime type has
Virtual Currency	28	been selected.



Crime Type by Loss (Victim Location)				
Crime Type	Loss Amount	Crime Type	Loss Amount	
Business Email Compromise	\$ 6,151,086	Government Impersonation	\$ 54,836	
Confidence Fraud/Romance	\$ 4,035,883	Investment	\$ 46,380	
Identity Theft	\$ 1,833,222	Virus	\$ 24,343	
Personal Data Breach	\$ 1,756,652	Harassment/Threats of Violence	\$ 23,447	
Non-Payment/Non-Delivery	\$ 1,454,306	Malware/Scareware	\$ 20,211	
Corporate Data Breach	\$ 1,345,920	Civil Matter	\$ 18,759	
Other	\$ 771,490	Ransomware	\$ 17,181	
Advanced Fee	\$ 725,427	IPR/Copyright and Counterfeit	\$ 12,765	
Real Estate/Rental	\$ 716,207	Charity	\$ 3,935	
419/Overpayment	\$ 376,262	Re-shipping	\$ 2,400	
Auction	\$ 366,548	Gambling	\$ 243	
Employment	\$ 302,691	Health Care Related	\$ 8	
Credit Card Fraud	\$ 277,976	Crimes Against Children	\$ -	
Misrepresentation	\$ 163,369	Criminal Forums	\$ -	
Extortion	\$ 116,942	Hacktivist	\$ -	
Lottery/Sweepstakes	\$ 115,606	No Lead Value	\$ -	
Denial of Service	\$ 90,163	Terrorism	\$ -	
Phishing/Vishing/Smishing/Pharming	\$ 58,039			

Descriptors*	
Social Media	\$ 1,753,751
Virtual Currency	\$ 4,893

^{*}These descriptors are used by the IC3 for tracking purposes only and are only available after another crime type has been selected.



Crime Type by Subject Count				
Crime Type	Subject Count	Crime Type	Subject Count	
Non-Payment/Non-Delivery	507	Government Impersonation	13	
419/Overpayment	177	IPR/Copyright and Counterfeit	13	
Auction	167	Corporate Data Breach	11	
Employment	113	Lottery/Sweepstakes	11	
Real Estate/Rental	89	Ransomware	11	
Personal Data Breach	86	Re-shipping	9	
Identity Theft	76	Denial of Service	8	
Advanced Fee	73	Civil Matter	7	
Harassment/Threats of Violence	71	Investment	7	
Other	67	Virus	7	
Confidence Fraud/Romance	62	Crimes Against Children	5	
Credit Card Fraud	57	Health Care Related	2	
Business Email Compromise	53	Charity	1	
Misrepresentation	47	Gambling	1	
Phishing/Vishing/Smishing/Pharming	41	Criminal Forums	0	
Extortion	40	Hacktivist	0	
No Lead Value	30	Terrorism	0	
Malware/Scareware	17			

Descriptors*		
Social Media	93	
Virtual Currency	1	

^{*}These descriptors are used by the IC3 for tracking purposes only and are only available after another crime type has been selected.



Crime Type by Loss (Subject Location)				
Loss Amount	Crime Type	Loss Amount		
\$ 1,961,666	Virus	\$ 23,650		
\$ 1,252,611	IPR/Copyright and Counterfeit	\$ 21,277		
\$ 1,113,477	Extortion	\$ 15,606		
\$ 861,548	Phishing/Vishing/Smishing/Pharming	\$ 12,516		
\$ 419,783	Government Impersonation	\$ 11,804		
\$ 413,346	Ransomware	\$ 9,485		
\$ 347,452	Re-shipping	\$ 3,283		
\$ 334,759	Malware/Scareware	\$ 2,485		
\$ 301,610	Denial of Service	\$ 850		
\$ 275,422	Charity	\$ 70		
\$ 248,740	Crimes Against Children	\$ -		
\$ 241,517	Gambling	\$ -		
\$ 236,381	Health Care Related	\$ -		
\$ 191,513	No Lead Value	\$ -		
\$ 177,147	Criminal Forums	\$ -		
\$ 114,131	Hacktivist	\$ -		
\$ 57,487	Terrorism	\$ -		
\$ 33,216				
	Loss Amount \$ 1,961,666 \$ 1,252,611 \$ 1,113,477 \$ 861,548 \$ 419,783 \$ 413,346 \$ 347,452 \$ 334,759 \$ 301,610 \$ 275,422 \$ 248,740 \$ 241,517 \$ 236,381 \$ 191,513 \$ 177,147 \$ 114,131 \$ 57,487	\$ 1,961,666 Virus \$ 1,252,611 IPR/Copyright and Counterfeit \$ 1,113,477 Extortion \$ 861,548 Phishing/Vishing/Smishing/Pharming \$ 419,783 Government Impersonation \$ 413,346 Ransomware \$ 347,452 Re-shipping \$ 334,759 Malware/Scareware \$ 301,610 Denial of Service \$ 275,422 Charity \$ 248,740 Crimes Against Children \$ 241,517 Gambling \$ 236,381 Health Care Related \$ 191,513 No Lead Value \$ 177,147 Criminal Forums \$ 114,131 Hacktivist \$ 57,487 Terrorism		

Descriptors*	
Social Media	\$ 267,449
Virtual Currency	\$ -

^{*}These descriptors are used by the IC3 for tracking purposes only and are only available after another crime type has been selected.



Victim Demographics						
Age Range	Male Count	Male Loss	Female Count	Female Loss	Total Count	Total Loss
Under 20	139	\$ 59,402	88	\$ 40,903	227	\$ 100,305
20 - 29	487	\$ 304,243	454	\$ 404,105	941	\$ 708,348
30 - 39	550	\$ 769,036	505	\$ 1,493,135	1,055	\$ 2,262,171
40 - 49	638	\$ 2,313,002	662	\$ 5,643,011	1,300	\$ 7,956,013
50 - 59	673	\$ 3,020,321	670	\$ 1,882,275	1,343	\$ 4,902,597
Above 60	762	\$ 2,663,569	637	\$ 1,998,748	1,399	\$ 4,662,317
Totals	3,249	\$ 9,129,573	3,016	\$ 11,462,177	6,265	\$ 20,591,750

Crime Type by Victim Count					
Crime Type	Victim Count	Crime Type	Victim Count		
Non-Payment/Non-Delivery	1,390	No Lead Value	107		
419/Overpayment	737	Malware/Scareware	66		
Extortion	577	Ransomware	58		
Identity Theft	501	Corporate Data Breach	53		
Personal Data Breach	457	IPR/Copyright and Counterfeit	42		
Employment	435	Crimes Against Children	36		
Government Impersonation	397	Investment	34		
Auction	391	Virus	22		
Other	373	Re-shipping	21		
Advanced Fee	372	Denial of Service	18		
Phishing/Vishing/Smishing/Pharming	368	Civil Matter	15		
Harassment/Threats of Violence	346	Hacktivist	9		
Credit Card Fraud	330	Health Care Related	9		
Confidence Fraud/Romance	268	Terrorism	8		
Real Estate/Rental	233	Charity	7		
Lottery/Sweepstakes	152	Criminal Forums	2		
Business Email Compromise	150	Gambling	2		
Misrepresentation	126				

Descriptors*		
Social Media	467	*These descriptors are used by the IC3 for tracking purposes
Virtual Currency	25	only and are only available after another crime type has been selected.



	Crime Type by Los	s (Victim Location)	
Crime Type	Loss Amount	Crime Type	Loss Amount
Business Email Compromise	\$ 8,760,475	Harassment/Threats of Violence	\$ 117,397
Confidence Fraud/Romance	\$ 3,052,586	Ransomware	\$ 80,965
Non-Payment/Non-Delivery	\$ 2,411,059	Civil Matter	\$ 74,488
Investment	\$ 1,464,172	Re-shipping	\$ 71,498
Advanced Fee	\$ 1,050,322	IPR/Copyright and Counterfeit	\$ 68,526
Real Estate/Rental	\$ 1,025,243	Phishing/Vishing/Smishing/Pharming	\$ 57,146
Identity Theft	\$ 917,340	Denial of Service	\$ 32,400
419/Overpayment	\$ 737,261	Malware/Scareware	\$ 20,472
Credit Card Fraud	\$ 731,806	Charity	\$ 3,670
Lottery/Sweepstakes	\$ 528,679	Virus	\$ 2,426
Personal Data Breach	\$ 485,582	Gambling	\$ 1,341
Employment	\$ 475,767	Health Care Related	\$ 957
Auction	\$ 383,884	Hacktivist	\$ 800
Other	\$ 369,473	Crimes Against Children	\$ -
Corporate Data Breach	\$ 274,035	Criminal Forums	\$ -
Government Impersonation	\$ 270,669	No Lead Value	\$ -
Misrepresentation	\$ 235,235	Terrorism	\$ -
Extortion	\$ 179,058		

Descriptors*	
Social Media	\$ 1,991,944
Virtual Currency	\$ 82,273

^{*}These descriptors are used by the IC3 for tracking purposes only and are only available after another crime type has been selected.



Crime Type by Subject Count				
Crime Type	Subject Count	Crime Type	Subject Count	
Non-Payment/Non-Delivery	1,068	Lottery/Sweepstakes	34	
419/Overpayment	259	Government Impersonation	17	
Advanced Fee	190	Civil Matter	15	
Auction	189	IPR/Copyright and Counterfeit	15	
Harassment/Threats of Violence	148	Malware/Scareware	15	
Employment	140	Charity	6	
Credit Card Fraud	123	Crimes Against Children	6	
Identity Theft	121	Denial of Service	6	
Personal Data Breach	110	Corporate Data Breach	4	
Other	98	Health Care Related	4	
Confidence Fraud/Romance	86	Re-shipping	4	
Real Estate/Rental	79	Virus	3	
No Lead Value	63	Criminal Forums	1	
Misrepresentation	54	Hacktivist	1	
Phishing/Vishing/Smishing/Pharming	48	Gambling	0	
Extortion	38	Ransomware	0	
Business Email Compromise	37	Terrorism	0	
Investment	35			

Descriptors*	
Social Media	337
Virtual Currency	0

^{*}These descriptors are used by the IC3 for tracking purposes only and are only available after another crime type has been selected.



Crime Type by Loss (Subject Location)			
Crime Type	Loss Amount	Crime Type	Loss Amount
Confidence Fraud/Romance	\$ 2,002,726	Corporate Data Breach	\$ 38,943
Non-Payment/Non-Delivery	\$ 1,176,497	Extortion	\$ 31,263
419/Overpayment	\$ 560,928	Phishing/Vishing/Smishing/Pharming	\$ 22,711
Identity Theft	\$ 559,102	Denial of Service	\$ 20,150
Business Email Compromise	\$ 550,468	Re-shipping	\$ 6,760
Real Estate/Rental	\$ 419,524	Government Impersonation	\$ 4,829
Credit Card Fraud	\$ 295,189	Charity	\$ 2,760
Personal Data Breach	\$ 260,407	Malware/Scareware	\$ 2,617
Auction	\$ 210,081	Health Care Related	\$ 742
Advanced Fee	\$ 200,846	Virus	\$ 149
Harassment/Threats of Violence	\$ 176,144	Crimes Against Children	\$ -
Employment	\$ 173,144	Criminal Forums	\$ -
Investment	\$ 139,242	Hacktivist	\$ -
Misrepresentation	\$ 131,037	No Lead Value	\$ -
IPR/Copyright and Counterfeit	\$ 107,808	Gambling	\$ -
Lottery/Sweepstakes	\$ 94,941	Ransomware	\$ -
Other	\$ 63,048	Terrorism	\$ -
Civil Matter	\$ 59,238		

Descriptors*	
Social Media	\$ 1,380,142
Virtual Currency	\$ -

^{*}These descriptors are used by the IC3 for tracking purposes only and are only available after another crime type has been selected.



Victim Demographics						
Age Range	Male Count	Male Loss	Female Count	Female Loss	Total Count	Total Loss
Under 20	71	\$ 41,935	41	\$ 24,614	112	\$ 66,548
20 - 29	273	\$ 676,382	253	\$ 155,097	526	\$ 831,479
30 - 39	360	\$ 819,429	290	\$ 472,333	650	\$ 1,291,762
40 - 49	332	\$ 941,535	304	\$ 1,004,720	636	\$ 1,946,255
50 - 59	374	\$ 1,947,354	375	\$ 1,152,504	749	\$ 3,099,859
Above 60	332	\$ 1,105,162	298	\$ 968,940	630	\$ 2,074,103
Totals	1,742	\$ 5,531,797	1,561	\$ 3,778,209	3,303	\$ 9,310,006

Crime Type by Victim Count			
Crime Type	Victim Count	Crime Type	Victim Count
Non-Payment/Non-Delivery	703	No Lead Value	48
419/Overpayment	445	Malware/Scareware	43
Identity Theft	263	Ransomware	41
Extortion	254	Corporate Data Breach	21
Personal Data Breach	246	Investment	21
Auction	224	Civil Matter	16
Advanced Fee	214	Crimes Against Children	15
Phishing/Vishing/Smishing/Pharming	204	IPR/Copyright and Counterfeit	14
Other	189	Denial of Service	8
Government Impersonation	186	Virus	8
Confidence Fraud/Romance	182	Re-shipping	7
Credit Card Fraud	169	Terrorism	4
Real Estate/Rental	159	Charity	3
Employment	156	Gambling	3
Harassment/Threats of Violence	139	Hacktivist	3
Business Email Compromise	130	Criminal Forums	1
Misrepresentation	82	Health Care Related	1
Lottery/Sweepstakes	69		

Descriptors*		
Social Media	206	*The
Virtual Currency	33	only bee

ese descriptors are used by the IC3 for tracking purposes ly and are only available after another crime type has en selected.



Cr	ime Type by Lo	ss (Victim Location)	
Crime Type	Loss Amount	Crime Type	Loss Amount
Confidence Fraud/Romance	\$ 3,085,950	Corporate Data Breach	\$ 63,565
Business Email Compromise	\$ 2,394,294	Gambling	\$ 50,064
Non-Payment/Non-Delivery	\$ 783,986	Harassment/Threats of Violence	\$ 47,652
Personal Data Breach	\$ 701,929	Government Impersonation	\$ 34,907
Advanced Fee	\$ 699,928	Malware/Scareware	\$ 10,160
Identity Theft	\$ 663,123	IPR/Copyright and Counterfeit	\$ 7,405
Credit Card Fraud	\$ 475,852	Ransomware	\$ 6,268
419/Overpayment	\$ 382,707	Re-shipping	\$ 4,533
Investment	\$ 298,556	Denial of Service	\$ 2,070
Real Estate/Rental	\$ 254,458	Virus	\$ 1,125
Auction	\$ 233,341	Crimes Against Children	\$ 570
Other	\$ 198,037	Charity	\$ 50
Civil Matter	\$ 188,334	Criminal Forums	\$ -
Lottery/Sweepstakes	\$ 144,786	Hacktivist	\$ -
Employment	\$ 130,551	Health Care Related	\$ -
Misrepresentation	\$ 124,562	No Lead Value	\$ -
Phishing/Vishing/Smishing/Pharming	\$ 96,416	Terrorism	\$ -
Extortion	\$ 77,197		

Descriptors*	
Social Media	\$ 1,044,443
Virtual Currency	\$ 6,884

^{*}These descriptors are used by the IC3 for tracking purposes only and are only available after another crime type has been selected.



Crime Type by Subject Count				
Crime Type	Subject Count	Crime Type	Subject Count	
Non-Payment/Non-Delivery	454	Re-shipping	7	
419/Overpayment	123	Civil Matter	6	
Employment	106	Investment	6	
Auction	98	Lottery/Sweepstakes	5	
Real Estate/Rental	84	Malware/Scareware	5	
Identity Theft	77	Charity	3	
Advanced Fee	62	Crimes Against Children	3	
Personal Data Breach	61	Corporate Data Breach	2	
Credit Card Fraud	48	Denial of Service	2	
Confidence Fraud/Romance	45	IPR/Copyright and Counterfeit	2	
Harassment/Threats of Violence	44	Gambling	1	
Other	36	Health Care Related	1	
Misrepresentation	31	Virus	1	
Phishing/Vishing/Smishing/Pharming	30	Criminal Forums	0	
Extortion	21	Hacktivist	0	
Business Email Compromise	17	Ransomware	0	
No Lead Value	11	Terrorism	0	
Government Impersonation	7			

Descriptors*	
Social Media	56
Virtual Currency	0

^{*}These descriptors are used by the IC3 for tracking purposes only and are only available after another crime type has been selected.



Crime Type by Loss (Subject Location)			
Crime Type	Loss Amount	Crime Type	Loss Amount
Confidence Fraud/Romance	\$ 2,132,934	Lottery/Sweepstakes	\$ 8,694
Real Estate/Rental	\$ 1,581,091	Civil Matter	\$ 5,343
Identity Theft	\$ 615,250	Charity	\$ 5,000
Non-Payment/Non-Delivery	\$ 566,899	Re-shipping	\$ 2,430
Advanced Fee	\$ 432,570	Denial of Service	\$ 1,642
Personal Data Breach	\$ 378,472	Malware/Scareware	\$ 599
Business Email Compromise	\$ 222,746	Virus	\$ 350
Auction	\$ 108,207	Gambling	\$ 328
Credit Card Fraud	\$ 104,016	Corporate Data Breach	\$ 48
Government Impersonation	\$ 90,000	Crimes Against Children	\$ -
Misrepresentation	\$ 83,555	Health Care Related	\$ -
419/Overpayment	\$ 78,375	IPR/Copyright and Counterfeit	\$ -
Employment	\$ 68,156	No Lead Value	\$ -
Phishing/Vishing/Smishing/Pharming	\$ 67,256	Criminal Forums	\$ -
Harassment/Threats of Violence	\$ 42,647	Hacktivist	\$ -
Other	\$ 30,143	Ransomware	\$ -
Investment	\$ 27,645	Terrorism	\$ -
Extortion	\$ 12,359		

Descriptors*	
Social Media	\$ 973,685
Virtual Currency	\$ -

^{*}These descriptors are used by the IC3 for tracking purposes only and are only available after another crime type has been selected.



Victim Demographics						
Age Range	Male Count	Male Loss	Female Count	Female Loss	Total Count	Total Loss
Under 20	27	\$ 21,309	23	\$ 11,175	50	\$ 32,484
20 - 29	96	\$ 138,093	141	\$ 103,151	237	\$ 241,244
30 - 39	93	\$ 85,799	174	\$ 185,407	267	\$ 271,206
40 - 49	123	\$ 613,623	167	\$ 217,115	290	\$ 830,738
50 - 59	116	\$ 303,233	141	\$ 483,192	257	\$ 786,425
Above 60	129	\$ 360,854	123	\$ 576,586	252	\$ 937,440
Totals	584	\$ 1,522,911	769	\$ 1,576,626	1,353	\$ 3,099,537

	Crime Type b	y Victim Count	
Crime Type	Victim Count	Crime Type	Victim Count
Non-Payment/Non-Delivery	396	Business Email Compromise	21
419/Overpayment	146	Malware/Scareware	18
Advanced Fee	124	Ransomware	15
Other	100	Civil Matter	7
Auction	93	Crimes Against Children	5
Employment	92	Investment	5
Personal Data Breach	85	Corporate Data Breach	4
Identity Theft	83	Re-shipping	4
Confidence Fraud/Romance	73	Virus	3
Phishing/Vishing/Smishing/Pharming	70	Denial of Service	2
Credit Card Fraud	69	Hacktivist	2
Extortion	66	Health Care Related	2
Harassment/Threats of Violence	66	IPR/Copyright and Counterfeit	2
Lottery/Sweepstakes	47	Charity	1
Government Impersonation	43	Gambling	1
Real Estate/Rental	29	Terrorism	1
No Lead Value	26	Criminal Forums	0
Misrepresentation	23		

Descriptors*	
Social Media	131
Virtual Currency	7

^{*}These descriptors are used by the IC3 for tracking purposes only and are only available after another crime type has been selected.



Crime Type by Loss (Victim Location)					
Crime Type	Loss Amount	Crime Type	Loss Amount		
Confidence Fraud/Romance	\$ 936,570	Misrepresentation	\$ 19,526		
Non-Payment/Non-Delivery	\$ 595,633	Ransomware	\$ 6,067		
Other	\$ 500,599	Phishing/Vishing/Smishing/Pharming	\$ 5,686		
Business Email Compromise	\$ 384,492	IPR/Copyright and Counterfeit	\$ 4,701		
Identity Theft	\$ 213,652	Malware/Scareware	\$ 3,741		
419/Overpayment	\$ 194,814	Virus	\$ 1,000		
Real Estate/Rental	\$ 186,123	Charity	\$ 831		
Advanced Fee	\$ 153,532	Terrorism	\$ 700		
Auction	\$ 84,226	Civil Matter	\$ 341		
Employment	\$ 81,226	Health Care Related	\$ 266		
Corporate Data Breach	\$ 69,432	Denial of Service	\$ 80		
Investment	\$ 68,491	Crimes Against Children	\$ -		
Lottery/Sweepstakes	\$ 66,002	Gambling	\$ -		
Harassment/Threats of Violence	\$ 51,290	Hacktivist	\$ -		
Government Impersonation	\$ 49,350	No Lead Value	\$ -		
Credit Card Fraud	\$ 33,419	Re-shipping	\$ -		
Personal Data Breach	\$ 28,819	Criminal Forums	\$ -		
Extortion	\$ 19,890				

Descriptors*	
Social Media	\$ 345,759
Virtual Currency	\$ 1,812

^{*}These descriptors are used by the IC3 for tracking purposes only and are only available after another crime type has been selected.



Crime Type by Subject Count					
Crime Type	Subject Count	Crime Type	Subject Count		
Non-Payment/Non-Delivery	447	Extortion	5		
419/Overpayment	91	Government Impersonation	3		
Auction	75	Corporate Data Breach	2		
Advanced Fee	42	Denial of Service	2		
Employment	39	IPR/Copyright and Counterfeit	2		
Other	33	Investment	2		
Harassment/Threats of Violence	30	Hacktivist	1		
Identity Theft	27	Malware/Scareware	1		
Real Estate/Rental	22	Ransomware	1		
Personal Data Breach	20	Re-shipping	1		
Confidence Fraud/Romance	16	Charity	0		
Credit Card Fraud	15	Crimes Against Children	0		
Misrepresentation	12	Criminal Forums	0		
No Lead Value	12	Gambling	0		
Business Email Compromise	11	Health Care Related	0		
Lottery/Sweepstakes	11	Terrorism	0		
Phishing/Vishing/Smishing/Pharming	10	Virus	0		
Civil Matter	5				

Descriptors*	
Social Media	45
Virtual Currency	0

^{*}These descriptors are used by the IC3 for tracking purposes only and are only available after another crime type has been selected.



	Crime Type by Los	s (Subject Location)	
Crime Type	Loss Amount	Crime Type	Loss Amount
Non-Payment/Non-Delivery	\$ 761,351	Phishing/Vishing/Smishing/Pharming	\$ 2,361
Other	\$ 395,142	Malware/Scareware	\$ 541
Confidence Fraud/Romance	\$ 245,418	IPR/Copyright and Counterfeit	\$ 400
Identity Theft	\$ 192,635	Denial of Service	\$ 350
Real Estate/Rental	\$ 172,992	Corporate Data Breach	\$ -
Auction	\$ 80,361	Government Impersonation	\$ -
Investment	\$ 78,025	Hacktivist	\$ -
Business Email Compromise	\$ 77,850	No Lead Value	\$ -
Advanced Fee	\$ 69,315	Ransomware	\$ -
419/Overpayment	\$ 61,859	Re-shipping	\$ -
Misrepresentation	\$ 59,520	Charity	\$ -
Credit Card Fraud	\$ 39,136	Crimes Against Children	\$ -
Employment	\$ 38,497	Criminal Forums	\$ -
Extortion	\$ 30,350	Gambling	\$ -
Harassment/Threats of Violence	\$ 27,730	Health Care Related	\$ -
Personal Data Breach	\$ 18,626	Terrorism	\$ -
Lottery/Sweepstakes	\$ 16,238	Virus	\$ -
Civil Matter	\$ 5,059		

Descriptors*	
Social Media	\$ 43,178
Virtual Currency	\$ -

^{*}These descriptors are used by the IC3 for tracking purposes only and are only available after another crime type has been selected.



Victim Demographics						
Age Range	Male Count	Male Loss	Female Count	Female Loss	Total Count	Total Loss
Under 20	62	\$ 34,519	54	\$ 33,043	116	\$ 67,561
20 - 29	315	\$ 495,531	338	\$ 194,603	653	\$ 690,133
30 - 39	384	\$ 1,001,600	375	\$ 806,646	759	\$ 1,808,246
40 - 49	481	\$ 3,775,150	436	\$ 908,803	917	\$ 4,683,953
50 - 59	430	\$ 1,427,682	459	\$ 2,159,170	889	\$ 3,586,851
Above 60	454	\$ 1,707,965	422	\$ 1,986,084	876	\$ 3,694,049
Totals	2,126	\$ 8,442,446	2,084	\$ 6,088,348	4,210	\$ 14,530,794

Crime Type by Victim Count					
Crime Type	Victim Count	Crime Type	Victim Count		
Non-Payment/Non-Delivery	896	No Lead Value	71		
419/Overpayment	487	Corporate Data Breach	55		
Identity Theft	458	Malware/Scareware	50		
Other	321	Crimes Against Children	48		
Advanced Fee	290	Ransomware	31		
Personal Data Breach	285	Denial of Service	21		
Employment	262	Terrorism	19		
Extortion	256	Civil Matter	18		
Credit Card Fraud	249	IPR/Copyright and Counterfeit	16		
Auction	230	Re-shipping	16		
Confidence Fraud/Romance	225	Investment	14		
Phishing/Vishing/Smishing/Pharming	222	Virus	8		
Harassment/Threats of Violence	203	Charity	6		
Government Impersonation	194	Health Care Related	3		
Real Estate/Rental	112	Hacktivist	2		
Lottery/Sweepstakes	109	Gambling	1		
Business Email Compromise	107	Criminal Forums	0		
Misrepresentation	80				

Descriptors*	
Social Media	345
Virtual Currency	23

^{*}These descriptors are used by the IC3 for tracking purposes only and are only available after another crime type has been selected.



Crime Type by Loss (Victim Location)				
Crime Type	Loss Amount	Crime Type	Loss Amount	
Investment	\$ 3,331,016	IPR/Copyright and Counterfeit	\$ 163,110	
Business Email Compromise	\$ 3,236,085	Phishing/Vishing/Smishing/Pharming	\$ 78,060	
Confidence Fraud/Romance	\$ 3,157,862	Government Impersonation	\$ 65,775	
Non-Payment/Non-Delivery	\$ 1,434,516	Corporate Data Breach	\$ 61,660	
Identity Theft	\$ 767,967	Extortion	\$ 54,993	
Employment	\$ 523,900	Ransomware	\$ 29,249	
419/Overpayment	\$ 494,813	Malware/Scareware	\$ 22,903	
Advanced Fee	\$ 401,218	Denial of Service	\$ 17,538	
Credit Card Fraud	\$ 398,501	Terrorism	\$ 10,000	
Auction	\$ 319,672	Gambling	\$ 2,500	
Personal Data Breach	\$ 314,728	Health Care Related	\$ 179	
Harassment/Threats of Violence	\$ 304,433	Virus	\$ 170	
Other	\$ 263,830	Charity	\$ 143	
Lottery/Sweepstakes	\$ 242,832	Crimes Against Children	\$ -	
Misrepresentation	\$ 199,627	Hacktivist	\$ -	
Re-shipping	\$ 198,409	No Lead Value	\$ -	
Real Estate/Rental	\$ 187,226	Criminal Forums	\$ -	
Civil Matter	\$ 185,484			

Descriptors*	
Social Media	\$ 590,081
Virtual Currency	\$ 14,237

^{*}These descriptors are used by the IC3 for tracking purposes only and are only available after another crime type has been selected.



Crime Type by Subject Count				
Crime Type	Subject Count	Crime Type	Subject Count	
Non-Payment/Non-Delivery	747	Civil Matter	14	
Auction	155	Lottery/Sweepstakes	13	
419/Overpayment	135	Malware/Scareware	11	
Other	87	IPR/Copyright and Counterfeit	8	
Identity Theft	86	Corporate Data Breach	7	
Personal Data Breach	86	Crimes Against Children	7	
Employment	85	Investment	6	
Harassment/Threats of Violence	84	Virus	6	
Advanced Fee	63	Denial of Service	5	
Real Estate/Rental	61	Re-shipping	5	
Credit Card Fraud	60	Charity	4	
Confidence Fraud/Romance	56	Health Care Related	2	
No Lead Value	44	Gambling	1	
Misrepresentation	40	Ransomware	1	
Phishing/Vishing/Smishing/Pharming	40	Terrorism	1	
Extortion	33	Criminal Forums	0	
Business Email Compromise	28	Hacktivist	0	
Government Impersonation	18			

Descriptors*	
Social Media	98
Virtual Currency	3

^{*}These descriptors are used by the IC3 for tracking purposes only and are only available after another crime type has been selected.



Crime Type by Loss (Subject Location)				
Crime Type	Loss Amount	Crime Type	Loss Amount	
Non-Payment/Non-Delivery	\$ 1,523,909	Government Impersonation	\$ 21,545	
Confidence Fraud/Romance	\$ 1,022,312	Corporate Data Breach	\$ 17,000	
Real Estate/Rental	\$ 699,261	Lottery/Sweepstakes	\$ 15,894	
Business Email Compromise	\$ 633,222	Re-shipping	\$ 14,832	
Identity Theft	\$ 479,838	Virus	\$ 4,779	
Civil Matter	\$ 355,628	Phishing/Vishing/Smishing/Pharming	\$ 4,178	
Auction	\$ 308,971	Health Care Related	\$ 2,600	
Personal Data Breach	\$ 297,937	Denial of Service	\$ 2,500	
Harassment/Threats of Violence	\$ 271,401	Malware/Scareware	\$ 870	
Advanced Fee	\$ 215,512	Gambling	\$ 600	
Other	\$ 144,236	Ransomware	\$ 200	
Misrepresentation	\$ 143,232	Charity	\$ 45	
Credit Card Fraud	\$ 141,514	Crimes Against Children	\$ 40	
Employment	\$ 104,539	No Lead Value	\$ -	
Investment	\$ 100,195	Terrorism	\$ -	
419/Overpayment	\$ 99,442	Criminal Forums	\$ -	
IPR/Copyright and Counterfeit	\$ 61,635	Hacktivist	\$ -	
Extortion	\$ 35,108			

Descriptors*	
Social Media	\$ 718,771
Virtual Currency	\$ -

^{*}These descriptors are used by the IC3 for tracking purposes only and are only available after another crime type has been selected.

Montana

Victim Demographics						
Age Range	Male Count	Male Loss	Female Count	Female Loss	Total Count	Total Loss
Under 20	14	\$ 13,392	7	\$ 4,750	21	\$ 18,142
20 - 29	46	\$ 35,406	51	\$ 17,911	97	\$ 53,317
30 - 39	59	\$ 446,391	56	\$ 51,209	115	\$ 497,601
40 - 49	64	\$ 187,501	73	\$ 62,044	137	\$ 249,544
50 - 59	77	\$ 205,044	93	\$ 207,138	170	\$ 412,182
Above 60	104	\$ 256,274	89	\$ 146,204	193	\$ 402,478
Totals	364	\$ 1,144,007	369	\$ 489,256	733	\$ 1,633,263

Crime Type by Victim Count					
Crime Type	Victim Count	Crime Type	Victim Count		
Non-Payment/Non-Delivery	168	No Lead Value	10		
419/Overpayment	105	Malware/Scareware	9		
Advanced Fee	62	Ransomware	9		
Personal Data Breach	50	Corporate Data Breach	8		
Other	49	Hacktivist	3		
Extortion	46	IPR/Copyright and Counterfeit	3		
Identity Theft	45	Virus	3		
Auction	43	Crimes Against Children	2		
Real Estate/Rental	43	Denial of Service	2		
Confidence Fraud/Romance	39	Investment	2		
Credit Card Fraud	39	Civil Matter	1		
Phishing/Vishing/Smishing/Pharming	39	Gambling	1		
Employment	37	Re-shipping	1		
Government Impersonation	34	Charity	0		
Harassment/Threats of Violence	27	Criminal Forums	0		
Misrepresentation	23	Health Care Related	0		
Business Email Compromise	21	Terrorism	0		
Lottery/Sweepstakes	19				

Descriptors*		
Social Media	50	*These descriptors are used by the IC3 for tracking purposes only and are only available after another crime type has
Virtual Currency	7	been selected.

Montana continued

Crime Type by Loss (Victim Location)				
Crime Type	Loss Amount	Crime Type	Loss Amount	
Corporate Data Breach	\$ 329,357	Malware/Scareware	\$ 6,001	
Business Email Compromise	\$ 312,500	Ransomware	\$ 1,735	
Non-Payment/Non-Delivery	\$ 299,433	Virus	\$ 700	
Advanced Fee	\$ 221,971	Harassment/Threats of Violence	\$ 350	
Confidence Fraud/Romance	\$ 157,163	Phishing/Vishing/Smishing/Pharming	\$ 309	
Real Estate/Rental	\$ 115,788	Re-shipping	\$ 180	
Lottery/Sweepstakes	\$ 104,031	Civil Matter	\$ 22	
Employment	\$ 96,356	Gambling	\$ 20	
Auction	\$ 64,387	Crimes Against Children	\$ -	
Credit Card Fraud	\$ 51,243	Denial of Service	\$ -	
Misrepresentation	\$ 42,934	Hacktivist	\$ -	
419/Overpayment	\$ 39,129	IPR/Copyright and Counterfeit	\$ -	
Investment	\$ 32,000	No Lead Value	\$ -	
Personal Data Breach	\$ 21,985	Charity	\$ -	
Extortion	\$ 20,555	Criminal Forums	\$ -	
Identity Theft	\$ 16,115	Health Care Related	\$ -	
Other	\$ 15,669	Terrorism	\$ -	
Government Impersonation	\$ 15,258			

Descriptors*	
Social Media	\$ 90,181
Virtual Currency	\$ 1,435

^{*}These descriptors are used by the IC3 for tracking purposes only and are only available after another crime type has been selected.

Montana continued

Crime Type by Subject Count				
Crime Type	Subject Count	Crime Type	Subject Count	
Non-Payment/Non-Delivery	313	Investment	3	
419/Overpayment	45	Business Email Compromise	2	
Auction	35	Corporate Data Breach	1	
Identity Theft	22	Denial of Service	1	
Advanced Fee	19	Government Impersonation	1	
Employment	19	Hacktivist	1	
Other	18	Lottery/Sweepstakes	1	
Personal Data Breach	16	Re-shipping	1	
Real Estate/Rental	16	Virus	1	
Harassment/Threats of Violence	14	Civil Matter	0	
Confidence Fraud/Romance	10	Crimes Against Children	0	
Misrepresentation	9	Criminal Forums	0	
Phishing/Vishing/Smishing/Pharming	9	Gambling	0	
No Lead Value	8	Health Care Related	0	
Charity	7	Malware/Scareware	0	
Credit Card Fraud	6	Ransomware	0	
Extortion	4	Terrorism	0	
IPR/Copyright and Counterfeit	3			

Descriptors*	
Social Media	12
Virtual Currency	0

^{*}These descriptors are used by the IC3 for tracking purposes only and are only available after another crime type has been selected.

Montana continued

C	rime Type by Los	s (Subject Location)	
Crime Type	Loss Amount	Crime Type	Loss Amount
Non-Payment/Non-Delivery	\$ 716,540	Credit Card Fraud	\$ 180
Personal Data Breach	\$ 165,830	Charity	\$ -
Identity Theft	\$ 160,279	Corporate Data Breach	\$ -
Investment	\$ 159,250	Denial of Service	\$ -
Business Email Compromise	\$ 77,886	Government Impersonation	\$ -
Auction	\$ 54,527	Hacktivist	\$ -
419/Overpayment	\$ 45,538	IPR/Copyright and Counterfeit	\$ -
Advanced Fee	\$ 39,145	No Lead Value	\$ -
Employment	\$ 32,657	Re-shipping	\$ -
Confidence Fraud/Romance	\$ 23,748	Civil Matter	\$ -
Misrepresentation	\$ 14,822	Crimes Against Children	\$ -
Harassment/Threats of Violence	\$ 8,000	Criminal Forums	\$ -
Extortion	\$ 6,000	Gambling	\$ -
Real Estate/Rental	\$ 5,000	Health Care Related	\$ -
Other	\$ 4,020	Malware/Scareware	\$ -
Virus	\$ 700	Ransomware	\$ -
Phishing/Vishing/Smishing/Pharming	\$ 250	Terrorism	\$ -
Lottery/Sweepstakes	\$ 231		

Descriptors*	
Social Media	\$ 19,564
Virtual Currency	\$ -

^{*}These descriptors are used by the IC3 for tracking purposes only and are only available after another crime type has been selected.

Nebraska

Victim Demographics						
Age Range	Male Count	Male Loss	Female Count	Female Loss	Total Count	Total Loss
Under 20	17	\$ 1,133	21	\$ 10,755	38	\$ 11,888
20 - 29	99	\$ 107,785	86	\$ 107,011	185	\$ 214,796
30 - 39	115	\$ 379,705	94	\$ 252,901	209	\$ 632,606
40 - 49	107	\$ 196,042	97	\$ 207,584	204	\$ 403,626
50 - 59	106	\$ 891,189	127	\$ 263,557	233	\$ 1,154,746
Above 60	115	\$ 359,866	95	\$ 220,830	210	\$ 580,696
Totals	559	\$ 1,935,720	520	\$ 1,062,639	1,079	\$ 2,998,359

Crime Type by Victim Count				
Crime Type	Victim Count	Crime Type	Victim Count	
Non-Payment/Non-Delivery	260	No Lead Value	20	
419/Overpayment	163	Malware/Scareware	19	
Employment	78	Corporate Data Breach	10	
Identity Theft	73	IPR/Copyright and Counterfeit	10	
Personal Data Breach	73	Ransomware	10	
Advanced Fee	67	Civil Matter	4	
Auction	66	Crimes Against Children	4	
Phishing/Vishing/Smishing/Pharming	61	Investment	4	
Harassment/Threats of Violence	55	Virus	4	
Government Impersonation	54	Denial of Service	3	
Credit Card Fraud	53	Re-shipping	2	
Other	53	Terrorism	2	
Extortion	52	Charity	0	
Confidence Fraud/Romance	48	Criminal Forums	0	
Business Email Compromise	43	Gambling	0	
Lottery/Sweepstakes	38	Hacktivist	0	
Real Estate/Rental	37	Health Care Related	0	
Misrepresentation	21			

Descriptors*		
Social Media	74	*These de
Virtual Currency	5	only and been sel

descriptors are used by the IC3 for tracking purposes d are only available after another crime type has elected.

Nebraska continued

	Crime Type by Los	ss (Victim Location)	
Crime Type	Loss Amount	Crime Type	Loss Amount
Business Email Compromise	\$ 1,351,057	Extortion	\$ 12,927
Confidence Fraud/Romance	\$ 781,166	Investment	\$ 12,780
Non-Payment/Non-Delivery	\$ 257,241	Ransomware	\$ 7,850
Advanced Fee	\$ 214,176	Phishing/Vishing/Smishing/Pharming	\$ 6,974
Identity Theft	\$ 100,159	Corporate Data Breach	\$ 5,277
Re-shipping	\$ 100,000	Civil Matter	\$ 793
Lottery/Sweepstakes	\$ 96,402	IPR/Copyright and Counterfeit	\$ 755
Auction	\$ 89,431	Crimes Against Children	\$ -
419/Overpayment	\$ 77,553	Denial of Service	\$ -
Employment	\$ 61,405	No Lead Value	\$ -
Personal Data Breach	\$ 52,230	Terrorism	\$ -
Real Estate/Rental	\$ 47,305	Virus	\$ -
Other	\$ 32,555	Charity	\$ -
Malware/Scareware	\$ 31,196	Criminal Forums	\$ -
Government Impersonation	\$ 30,099	Gambling	\$ -
Misrepresentation	\$ 27,640	Hacktivist	\$ -
Harassment/Threats of Violence	\$ 23,500	Health Care Related	\$ -
Credit Card Fraud	\$ 16,441		

Descriptors*	
Social Media	\$ 368,022
Virtual Currency	\$ 506

^{*}These descriptors are used by the IC3 for tracking purposes only and are only available after another crime type has been selected.

Nebraska continued

	Crime Type b	y Subject Count	
Crime Type	Subject Count	Crime Type	Subject Count
Non-Payment/Non-Delivery	1,162	Government Impersonation	5
Auction	113	Denial of Service	4
Advanced Fee	59	Malware/Scareware	4
Other	52	Civil Matter	3
419/Overpayment	44	Corporate Data Breach	3
Identity Theft	30	Investment	3
Personal Data Breach	24	Ransomware	2
Phishing/Vishing/Smishing/Pharming	24	Charity	1
Credit Card Fraud	21	Virus	1
Confidence Fraud/Romance	20	Crimes Against Children	0
Harassment/Threats of Violence	20	Criminal Forums	0
Employment	15	Gambling	0
Extortion	15	Hacktivist	0
Real Estate/Rental	14	Health Care Related	0
Misrepresentation	12	IPR/Copyright and Counterfeit	0
No Lead Value	11	Re-shipping	0
Lottery/Sweepstakes	7	Terrorism	0
Business Email Compromise	5		

Descriptors*	
Social Media	37
Virtual Currency	1

^{*}These descriptors are used by the IC3 for tracking purposes only and are only available after another crime type has been selected.

Nebraska continued

Cri	me Type by Los	ss (Subject Location)	
Crime Type	Loss Amount	Crime Type	Loss Amount
Non-Payment/Non-Delivery	\$ 2,319,492	Civil Matter	\$ 1,129
Confidence Fraud/Romance	\$ 283,250	Lottery/Sweepstakes	\$ 835
Auction	\$ 207,376	Malware/Scareware	\$ 656
Identity Theft	\$ 156,364	Denial of Service	\$ 360
Advanced Fee	\$ 101,686	Virus	\$ 356
Credit Card Fraud	\$ 94,395	Extortion	\$ 308
Personal Data Breach	\$ 53,696	Corporate Data Breach	\$ -
419/Overpayment	\$ 34,474	No Lead Value	\$ -
Misrepresentation	\$ 25,535	Ransomware	\$ -
Investment	\$ 13,130	Crimes Against Children	\$ -
Other	\$ 11,871	Criminal Forums	\$ -
Real Estate/Rental	\$ 11,190	Gambling	\$ -
Employment	\$ 9,085	Hacktivist	\$ -
Phishing/Vishing/Smishing/Pharming	\$ 8,765	Health Care Related	\$ -
Harassment/Threats of Violence	\$ 6,608	IPR/Copyright and Counterfeit	\$ -
Business Email Compromise	\$ 4,000	Re-shipping	\$ -
Government Impersonation	\$ 2,000	Terrorism	\$ -
Charity	\$ 1,900		

Descriptors*	
Social Media	\$ 248,500
Virtual Currency	\$ 6

^{*}These descriptors are used by the IC3 for tracking purposes only and are only available after another crime type has been selected.



Victim Demographics						
Age Range	Male Count	Male Loss	Female Count	Female Loss	Total Count	Total Loss
Under 20	59	\$ 1,807,235	64	\$ 31,862	123	\$ 1,839,097
20 - 29	248	\$ 284,725	310	\$ 413,291	558	\$ 698,015
30 - 39	332	\$ 1,205,401	329	\$ 952,564	661	\$ 2,157,965
40 - 49	346	\$ 1,474,325	506	\$ 1,100,801	852	\$ 2,575,126
50 - 59	335	\$ 1,406,762	407	\$ 988,449	742	\$ 2,395,211
Above 60	416	\$ 2,374,897	308	\$ 1,152,651	724	\$ 3,527,548
Totals	1,736	\$ 8,553,345	1,924	\$ 4,639,617	3,660	\$ 13,192,963

Crime Type by Victim Count					
Crime Type	Victim Count	Crime Type	Victim Count		
Non-Payment/Non-Delivery	730	Business Email Compromise	56		
419/Overpayment	400	Investment	36		
Identity Theft	363	Corporate Data Breach	32		
Employment	348	Malware/Scareware	31		
Harassment/Threats of Violence	300	Ransomware	23		
Personal Data Breach	283	Re-shipping	23		
Extortion	241	Denial of Service	18		
Credit Card Fraud	238	IPR/Copyright and Counterfeit	18		
Auction	227	Civil Matter	17		
Other	215	Crimes Against Children	17		
No Lead Value	208	Virus	12		
Advanced Fee	187	Charity	11		
Confidence Fraud/Romance	163	Health Care Related	7		
Phishing/Vishing/Smishing/Pharming	162	Gambling	2		
Government Impersonation	119	Criminal Forums	1		
Real Estate/Rental	115	Terrorism	1		
Lottery/Sweepstakes	62	Hacktivist	0		
Misrepresentation	57				

Descriptors*		
Social Media	297	*These descrip
Virtual Currency	13	only and are on the been selected

ptors are used by the IC3 for tracking purposes only available after another crime type has d.



Crime Type by Loss (Victim Location)				
Crime Type	Loss Amount	Crime Type	Loss Amount	
419/Overpayment	\$ 2,361,249	Government Impersonation	\$ 132,034	
Employment	\$ 2,219,645	Misrepresentation	\$ 74,365	
Business Email Compromise	\$ 2,046,622	Civil Matter	\$ 52,424	
Confidence Fraud/Romance	\$ 1,974,220	Phishing/Vishing/Smishing/Pharming	\$ 41,317	
Non-Payment/Non-Delivery	\$ 1,327,809	Gambling	\$ 27,809	
Other	\$ 1,254,645	Health Care Related	\$ 21,352	
Identity Theft	\$ 879,590	Re-shipping	\$ 20,008	
Advanced Fee	\$ 867,317	Denial of Service	\$ 12,900	
Real Estate/Rental	\$ 858,563	Malware/Scareware	\$ 10,480	
Investment	\$ 792,518	Charity	\$ 10,394	
Credit Card Fraud	\$ 661,186	Crimes Against Children	\$ 10,009	
Harassment/Threats of Violence	\$ 652,342	Ransomware	\$ 1,100	
Corporate Data Breach	\$ 611,777	Virus	\$ 970	
Personal Data Breach	\$ 369,197	Criminal Forums	\$ -	
Extortion	\$ 366,891	No Lead Value	\$ -	
IPR/Copyright and Counterfeit	\$ 360,983	Terrorism	\$ -	
Lottery/Sweepstakes	\$ 287,711	Hacktivist	\$ -	
Auction	\$ 217,162			

Descriptors*	
Social Media	\$ 890,325
Virtual Currency	\$ -

^{*}These descriptors are used by the IC3 for tracking purposes only and are only available after another crime type has been selected.



Crime Type by Subject Count					
Crime Type	Subject Count	Crime Type	Subject Count		
Non-Payment/Non-Delivery	646	Malware/Scareware	28		
Identity Theft	170	Business Email Compromise	23		
Harassment/Threats of Violence	169	IPR/Copyright and Counterfeit	17		
Personal Data Breach	148	Civil Matter	16		
Credit Card Fraud	139	Government Impersonation	13		
Advanced Fee	137	Corporate Data Breach	12		
Auction	136	Denial of Service	11		
419/Overpayment	131	Re-shipping	10		
Other	105	Crimes Against Children	9		
Misrepresentation	99	Charity	8		
Employment	94	Gambling	7		
No Lead Value	87	Health Care Related	7		
Lottery/Sweepstakes	63	Virus	3		
Confidence Fraud/Romance	59	Ransomware	2		
Real Estate/Rental	56	Criminal Forums	1		
Extortion	48	Terrorism	1		
Phishing/Vishing/Smishing/Pharming	48	Hacktivist	0		
Investment	29				

Descriptors*	
Social Media	132
Virtual Currency	5

^{*}These descriptors are used by the IC3 for tracking purposes only and are only available after another crime type has been selected.



Crime Type by Loss (Subject Location)					
Crime Type	Loss Amount	Crime Type	Loss Amount		
Non-Payment/Non-Delivery	\$ 1,442,730	Extortion	\$ 122,335		
Lottery/Sweepstakes	\$ 1,169,866	Misrepresentation	\$ 114,390		
Confidence Fraud/Romance	\$ 786,262	Gambling	\$ 49,645		
Investment	\$ 777,514	Phishing/Vishing/Smishing/Pharming	\$ 36,755		
Advanced Fee	\$ 685,770	Civil Matter	\$ 28,247		
IPR/Copyright and Counterfeit	\$ 631,785	Re-shipping	\$ 14,610		
Business Email Compromise	\$ 606,707	Malware/Scareware	\$ 12,789		
Other	\$ 549,688	Crimes Against Children	\$ 10,009		
Government Impersonation	\$ 402,998	Charity	\$ 9,434		
Identity Theft	\$ 287,137	Denial of Service	\$ 8,000		
Harassment/Threats of Violence	\$ 263,402	Ransomware	\$ 3,000		
Credit Card Fraud	\$ 222,356	Virus	\$ 860		
419/Overpayment	\$ 196,025	Health Care Related	\$ 472		
Auction	\$ 190,354	Criminal Forums	\$ -		
Employment	\$ 175,107	No Lead Value	\$ -		
Corporate Data Breach	\$ 160,650	Terrorism	\$ -		
Real Estate/Rental	\$ 155,507	Hacktivist	\$ -		
Personal Data Breach	\$ 153,677				

Descriptors*	
Social Media	\$ 315,473
Virtual Currency	\$ 6,391

^{*}These descriptors are used by the IC3 for tracking purposes only and are only available after another crime type has been selected.

New Hampshire

Victim Demographics						
Age Range	Male Count	Male Loss	Female Count	Female Loss	Total Count	Total Loss
Under 20	20	\$ 2,961	16	\$ 8,683	36	\$ 11,644
20 - 29	53	\$ 57,739	74	\$ 29,729	127	\$ 87,469
30 - 39	63	\$ 63,640	100	\$ 191,452	163	\$ 255,092
40 - 49	91	\$ 905,546	105	\$ 522,651	196	\$ 1,428,197
50 - 59	101	\$ 334,148	129	\$ 352,386	230	\$ 686,534
Above 60	114	\$ 492,486	79	\$ 86,609	193	\$ 579,095
Totals	442	\$ 1,856,521	503	\$ 1,191,510	945	\$ 3,048,031

	Crime Type by	Victim Count	
Crime Type	Victim Count	Crime Type	Victim Count
Non-Payment/Non-Delivery	217	Ransomware	17
419/Overpayment	116	Corporate Data Breach	15
Identity Theft	96	Malware/Scareware	8
Phishing/Vishing/Smishing/Pharming	71	No Lead Value	8
Extortion	65	Crimes Against Children	6
Credit Card Fraud	63	Civil Matter	5
Government Impersonation	54	Denial of Service	4
Harassment/Threats of Violence	53	Investment	3
Advanced Fee	52	Charity	2
Auction	52	Health Care Related	2
Personal Data Breach	51	IPR/Copyright and Counterfeit	2
Real Estate/Rental	47	Re-shipping	2
Other	46	Virus	2
Confidence Fraud/Romance	45	Criminal Forums	1
Employment	41	Gambling	1
Business Email Compromise	26	Hacktivist	1
Misrepresentation	22	Terrorism	1
Lottery/Sweepstakes	17		

Descriptors*		
Social Media	73	*These descripto
Virtual Currency	7	only and are or been selected.

tors are used by the IC3 for tracking purposes only available after another crime type has

New Hampshire continued

Crime Type by Loss (Victim Location)				
Loss Amount	Crime Type	Loss Amount		
\$ 1,194,938	Phishing/Vishing/Smishing/Pharming	\$ 21,213		
\$ 413,500	Lottery/Sweepstakes	\$ 18,059		
\$ 302,555	Ransomware	\$ 14,189		
\$ 273,226	Harassment/Threats of Violence	\$ 4,015		
\$ 255,031	Criminal Forums	\$ 800		
\$ 169,749	IPR/Copyright and Counterfeit	\$ 127		
\$ 162,494	Health Care Related	\$ 113		
\$ 101,625	Denial of Service	\$ 30		
\$ 93,406	Charity	\$ -		
\$ 80,652	Crimes Against Children	\$ -		
\$ 56,541	Gambling	\$ -		
\$ 55,232	Hacktivist	\$ -		
\$ 50,333	Malware/Scareware	\$ -		
\$ 42,711	No Lead Value	\$ -		
\$ 39,420	Re-shipping	\$ -		
\$ 26,989	Terrorism	\$ -		
\$ 26,415	Virus	\$ -		
\$ 24,903				
	Loss Amount \$ 1,194,938 \$ 413,500 \$ 302,555 \$ 273,226 \$ 255,031 \$ 169,749 \$ 162,494 \$ 101,625 \$ 93,406 \$ 80,652 \$ 56,541 \$ 55,232 \$ 50,333 \$ 42,711 \$ 39,420 \$ 26,989 \$ 26,415	\$ 1,194,938 Phishing/Vishing/Smishing/Pharming \$ 413,500 Lottery/Sweepstakes \$ 302,555 Ransomware \$ 273,226 Harassment/Threats of Violence \$ 255,031 Criminal Forums \$ 169,749 IPR/Copyright and Counterfeit \$ 162,494 Health Care Related \$ 101,625 Denial of Service \$ 93,406 Charity \$ 80,652 Crimes Against Children \$ 56,541 Gambling \$ 55,232 Hacktivist \$ 50,333 Malware/Scareware \$ 42,711 No Lead Value \$ 39,420 Re-shipping \$ 26,989 Terrorism \$ 26,415 Virus		

Descriptors*	
Social Media	\$ 288,829
Virtual Currency	\$ 3,700

^{*}These descriptors are used by the IC3 for tracking purposes only and are only available after another crime type has been selected.

New Hampshire continued

Crime Type by Subject Count				
Crime Type	Subject Count	Crime Type	Subject Count	
Non-Payment/Non-Delivery	125	Government Impersonation	2	
Auction	53	No Lead Value	2	
Credit Card Fraud	47	Charity	1	
419/Overpayment	30	Civil Matter	1	
Identity Theft	25	Investment	1	
Employment	22	Lottery/Sweepstakes	1	
Real Estate/Rental	20	Malware/Scareware	1	
Other	16	Crimes Against Children	0	
Confidence Fraud/Romance	15	Criminal Forums	0	
Personal Data Breach	14	Gambling	0	
Advanced Fee	12	Hacktivist	0	
Misrepresentation	11	Health Care Related	0	
Business Email Compromise	8	IPR/Copyright and Counterfeit	0	
Harassment/Threats of Violence	7	Ransomware	0	
Phishing/Vishing/Smishing/Pharming	7	Re-shipping	0	
Extortion	6	Terrorism	0	
Corporate Data Breach	5	Virus	0	
Denial of Service	2			

Descriptors*	
Social Media	18
Virtual Currency	1

^{*}These descriptors are used by the IC3 for tracking purposes only and are only available after another crime type has been selected.

New Hampshire continued

Crime Type by Loss (Subject Location)				
Crime Type	Loss Amount	Crime Type	Loss Amount	
Misrepresentation	\$ 4,761,215	Civil Matter	\$ -	
Corporate Data Breach	\$ 3,325,789	Denial of Service	\$ -	
Non-Payment/Non-Delivery	\$ 168,722	Government Impersonation	\$ -	
Business Email Compromise	\$ 136,686	Lottery/Sweepstakes	\$ -	
Confidence Fraud/Romance	\$ 95,215	Malware/Scareware	\$ -	
Other	\$ 89,838	No Lead Value	\$ -	
Extortion	\$ 50,000	Phishing/Vishing/Smishing/Pharming	\$ -	
Auction	\$ 35,276	Crimes Against Children	\$ -	
Credit Card Fraud	\$ 30,381	Criminal Forums	\$ -	
Identity Theft	\$ 21,216	Gambling	\$ -	
419/Overpayment	\$ 19,253	Hacktivist	\$ -	
Real Estate/Rental	\$ 17,690	Health Care Related	\$ -	
Employment	\$ 16,870	IPR/Copyright and Counterfeit	\$ -	
Advanced Fee	\$ 14,300	Ransomware	\$ -	
Personal Data Breach	\$ 10,255	Re-shipping	\$ -	
Investment	\$ 7,270	Terrorism	\$ -	
Charity	\$ 3,760	Virus	\$ -	
Harassment/Threats of Violence	\$ 1,500			

Descriptors*	
Social Media	\$ 4,760,880
Virtual Currency	\$ 200

^{*}These descriptors are used by the IC3 for tracking purposes only and are only available after another crime type has been selected.



Victim Demographics						
Age Range	Male Count	Male Loss	Female Count	Female Loss	Total Count	Total Loss
Under 20	158	\$ 82,930	60	\$ 34,668	218	\$ 117,598
20 - 29	553	\$ 596,618	459	\$ 321,732	1,012	\$ 918,350
30 - 39	663	\$ 2,292,708	521	\$ 1,191,154	1,184	\$ 3,483,862
40 - 49	626	\$ 3,701,609	666	\$ 2,269,549	1,292	\$ 5,971,157
50 - 59	1,916	\$ 3,369,180	560	\$ 2,187,717	2,476	\$ 5,556,897
Above 60	638	\$ 3,870,126	395	\$ 1,414,418	1,033	\$ 5,284,544
Totals	4,554	\$ 13,913,171	2,661	\$ 7,419,238	7,215	\$ 21,332,409

Crime Type by Victim Count				
Crime Type	Victim Count	Crime Type	Victim Count	
Non-Payment/Non-Delivery	1,650	Misrepresentation	127	
419/Overpayment	1,031	Malware/Scareware	94	
Phishing/Vishing/Smishing/Pharming	693	Ransomware	81	
Auction	692	Corporate Data Breach	54	
Other	502	IPR/Copyright and Counterfeit	44	
Employment	474	Investment	42	
Personal Data Breach	434	Virus	32	
Identity Theft	433	Re-shipping	31	
Extortion	373	Crimes Against Children	26	
Advanced Fee	363	Civil Matter	20	
No Lead Value	336	Denial of Service	16	
Harassment/Threats of Violence	308	Health Care Related	10	
Government Impersonation	291	Terrorism	9	
Credit Card Fraud	280	Charity	5	
Real Estate/Rental	275	Hacktivist	5	
Business Email Compromise	262	Gambling	3	
Confidence Fraud/Romance	203	Criminal Forums	0	
Lottery/Sweepstakes	131			

Descriptors*		
Social Media	380	*These descrip
Virtual Currency	52	only and are o

ptors are used by the IC3 for tracking purposes only available after another crime type has d.



Crime Type by Loss (Victim Location)					
Crime Type	Loss Amount	Crime Type	Loss Amount		
Business Email Compromise	\$ 6,712,627	Government Impersonation	\$ 172,849		
Confidence Fraud/Romance	\$ 2,919,001	Extortion	\$ 146,447		
Non-Payment/Non-Delivery	\$ 2,777,612	Civil Matter	\$ 124,569		
Investment	\$ 1,461,938	IPR/Copyright and Counterfeit	\$ 82,930		
Real Estate/Rental	\$ 1,181,314	Re-shipping	\$ 62,051		
Employment	\$ 1,135,549	Denial of Service	\$ 59,749		
Credit Card Fraud	\$ 1,062,267	Ransomware	\$ 45,683		
Personal Data Breach	\$ 1,036,477	Malware/Scareware	\$ 23,114		
Corporate Data Breach	\$ 905,234	Virus	\$ 22,999		
419/Overpayment	\$ 780,320	Health Care Related	\$ 8,114		
Advanced Fee	\$ 711,426	Gambling	\$ 1,345		
Identity Theft	\$ 638,821	Crimes Against Children	\$ 1,000		
Other	\$ 512,102	Charity	\$ 500		
Auction	\$ 488,664	Hacktivist	\$ 117		
Harassment/Threats of Violence	\$ 401,449	No Lead Value	\$ -		
Misrepresentation	\$ 226,364	Terrorism	\$ -		
Phishing/Vishing/Smishing/Pharming	\$ 200,543	Criminal Forums	\$ -		
Lottery/Sweepstakes	\$ 197,616				

Descriptors*	
Social Media	\$ 1,127,272
Virtual Currency	\$ 21,455

^{*}These descriptors are used by the IC3 for tracking purposes only and are only available after another crime type has been selected.



Crime Type by Subject Count					
Crime Type	Subject Count	Crime Type	Subject Count		
Non-Payment/Non-Delivery	800	Malware/Scareware	29		
419/Overpayment	375	Lottery/Sweepstakes	25		
Auction	340	Government Impersonation	19		
Employment	321	Re-shipping	19		
Personal Data Breach	165	Civil Matter	13		
Credit Card Fraud	152	Corporate Data Breach	12		
Identity Theft	144	Investment	12		
Confidence Fraud/Romance	123	Virus	8		
Harassment/Threats of Violence	117	Crimes Against Children	6		
Other	114	Denial of Service	6		
Misrepresentation	109	Ransomware	6		
Advanced Fee	107	Health Care Related	5		
Phishing/Vishing/Smishing/Pharming	85	Charity	3		
No Lead Value	81	Terrorism	1		
Business Email Compromise	66	Criminal Forums	0		
Real Estate/Rental	63	Gambling	0		
Extortion	57	Hacktivist	0		
IPR/Copyright and Counterfeit	29				

Descriptors*	
Social Media	165
Virtual Currency	4

^{*}These descriptors are used by the IC3 for tracking purposes only and are only available after another crime type has been selected.



Crime Type by Loss (Subject Location)					
Crime Type	Loss Amount	Crime Type	Loss Amount		
Confidence Fraud/Romance	\$ 2,792,313	Extortion	\$ 24,811		
Non-Payment/Non-Delivery	\$ 2,687,801	Government Impersonation	\$ 22,595		
Business Email Compromise	\$ 1,616,738	IPR/Copyright and Counterfeit	\$ 17,321		
Advanced Fee	\$ 855,504	Malware/Scareware	\$ 13,487		
Investment	\$ 626,830	Civil Matter	\$ 11,919		
Lottery/Sweepstakes	\$ 557,580	Virus	\$ 8,325		
419/Overpayment	\$ 474,883	Ransomware	\$ 1,511		
Credit Card Fraud	\$ 434,187	Corporate Data Breach	\$ 1,300		
Identity Theft	\$ 400,819	Crimes Against Children	\$ 1,000		
Misrepresentation	\$ 360,582	Health Care Related	\$ 681		
Employment	\$ 302,834	Charity	\$ -		
Auction	\$ 288,372	Denial of Service	\$ -		
Harassment/Threats of Violence	\$ 275,473	No Lead Value	\$ -		
Real Estate/Rental	\$ 271,881	Terrorism	\$ -		
Other	\$ 117,912	Criminal Forums	\$ -		
Personal Data Breach	\$ 63,546	Gambling	\$ -		
Re-shipping	\$ 43,271	Hacktivist	\$ -		
Phishing/Vishing/Smishing/Pharming	\$ 39,126				

Descriptors*	
Social Media	\$ 474,000
Virtual Currency	\$ 761

^{*}These descriptors are used by the IC3 for tracking purposes only and are only available after another crime type has been selected.

New Mexico

Victim Demographics						
Age Range	Male Count	Male Loss	Female Count	Female Loss	Total Count	Total Loss
Under 20	16	\$ 8,439	20	\$ 17,926	36	\$ 26,364
20 - 29	113	\$ 67,528	91	\$ 56,259	204	\$ 123,787
30 - 39	129	\$ 129,043	130	\$ 134,179	259	\$ 263,222
40 - 49	116	\$ 211,397	137	\$ 379,303	253	\$ 590,700
50 - 59	142	\$ 405,004	180	\$ 345,091	322	\$ 750,095
Above 60	211	\$ 586,181	158	\$ 532,344	369	\$ 1,118,525
Totals	727	\$ 1,407,593	716	\$ 1,465,101	1,443	\$ 2,872,694

Crime TypeVictim CountCrime TypeVictim CountNon-Payment/Non-Delivery328Malware/Scareware2419/Overpayment197Misrepresentation2Extortion112Corporate Data Breach1Employment100IPR/Copyright and Counterfeit1Personal Data Breach100Virus1Identity Theft96RansomwareAdvanced Fee91InvestmentAuction90Civil MatterHarassment/Threats of Violence86Crimes Against ChildrenConfidence Fraud/Romance83Re-shippingPhishing/Vishing/Smishing/Pharming79Health Care RelatedGovernment Impersonation75CharityOther73Denial of Service
419/Overpayment197Misrepresentation2Extortion112Corporate Data Breach1Employment100IPR/Copyright and Counterfeit1Personal Data Breach100Virus1Identity Theft96RansomwareAdvanced Fee91InvestmentAuction90Civil MatterHarassment/Threats of Violence86Crimes Against ChildrenConfidence Fraud/Romance83Re-shippingPhishing/Vishing/Smishing/Pharming79Health Care RelatedGovernment Impersonation75Charity
Extortion 112 Corporate Data Breach 1 Employment 100 IPR/Copyright and Counterfeit 1 Personal Data Breach 100 Virus 1 Identity Theft 96 Ransomware Advanced Fee 91 Investment Auction 90 Civil Matter Harassment/Threats of Violence 86 Crimes Against Children Confidence Fraud/Romance 83 Re-shipping Phishing/Vishing/Smishing/Pharming 79 Health Care Related Government Impersonation 75 Charity
Employment 100 IPR/Copyright and Counterfeit 1 Personal Data Breach 100 Virus 1 Identity Theft 96 Ransomware Advanced Fee 91 Investment Auction 90 Civil Matter Harassment/Threats of Violence 86 Crimes Against Children Confidence Fraud/Romance 83 Re-shipping Phishing/Vishing/Smishing/Pharming 79 Health Care Related Government Impersonation 75 Charity
Personal Data Breach 100 Virus 1 Identity Theft 96 Ransomware Advanced Fee 91 Investment Auction 90 Civil Matter Harassment/Threats of Violence 86 Crimes Against Children Confidence Fraud/Romance 83 Re-shipping Phishing/Vishing/Smishing/Pharming 79 Health Care Related Government Impersonation 75 Charity
Identity Theft96RansomwareAdvanced Fee91InvestmentAuction90Civil MatterHarassment/Threats of Violence86Crimes Against ChildrenConfidence Fraud/Romance83Re-shippingPhishing/Vishing/Smishing/Pharming79Health Care RelatedGovernment Impersonation75Charity
Advanced Fee 91 Investment Auction 90 Civil Matter Harassment/Threats of Violence 86 Crimes Against Children Confidence Fraud/Romance 83 Re-shipping Phishing/Vishing/Smishing/Pharming 79 Health Care Related Government Impersonation 75 Charity
Auction 90 Civil Matter Harassment/Threats of Violence 86 Crimes Against Children Confidence Fraud/Romance 83 Re-shipping Phishing/Vishing/Smishing/Pharming 79 Health Care Related Government Impersonation 75 Charity
Harassment/Threats of Violence 86 Crimes Against Children Confidence Fraud/Romance 83 Re-shipping Phishing/Vishing/Smishing/Pharming 79 Health Care Related Government Impersonation 75 Charity
Confidence Fraud/Romance 83 Re-shipping Phishing/Vishing/Smishing/Pharming 79 Health Care Related Government Impersonation 75 Charity
Phishing/Vishing/Smishing/Pharming 79 Health Care Related Government Impersonation 75 Charity
Government Impersonation 75 Charity
Other 73 Denial of Service
Credit Card Fraud 63 Gambling
Lottery/Sweepstakes 45 Terrorism
Real Estate/Rental 43 Criminal Forums
Business Email Compromise 31 Hacktivist
No Lead Value 26

Descriptors*		
Social Media	123	*These descriptors are used by the IC3 for tracking purposes only and are only available after another crime type has
Virtual Currency	10	been selected.

New Mexico continued

oss Amount	Crime Type	Loss Amount
\$ 977,178	Harassment/Threats of Violence	\$ 24,973
\$ 786,417	Extortion	\$ 24,433
\$ 427,249	Investment	\$ 19,017
\$ 335,597	Misrepresentation	\$ 10,242
\$ 206,182	IPR/Copyright and Counterfeit	\$ 4,100
\$ 167,087	Ransomware	\$ 1,300
\$ 156,000	Civil Matter	\$ 470
\$ 137,599	Virus	\$ 200
\$ 123,901	Charity	\$ -
\$ 116,100	Crimes Against Children	\$ -
\$ 103,358	Denial of Service	\$ -
\$ 95,792	Gambling	\$ -
\$ 81,243	Health Care Related	\$ -
\$ 81,150	No Lead Value	\$ -
\$ 56,512	Terrorism	\$ -
\$ 55,868	Criminal Forums	\$ -
\$ 49,991	Hacktivist	\$ -
\$ 43,257		
	\$ 977,178 \$ 786,417 \$ 427,249 \$ 335,597 \$ 206,182 \$ 167,087 \$ 156,000 \$ 137,599 \$ 123,901 \$ 116,100 \$ 103,358 \$ 95,792 \$ 81,243 \$ 81,150 \$ 56,512 \$ 55,868 \$ 49,991	\$ 977,178 Harassment/Threats of Violence \$ 786,417 Extortion \$ 427,249 Investment \$ 335,597 Misrepresentation \$ 206,182 IPR/Copyright and Counterfeit \$ 167,087 Ransomware \$ 156,000 Civil Matter \$ 137,599 Virus \$ 123,901 Charity \$ 116,100 Crimes Against Children \$ 103,358 Denial of Service \$ 95,792 Gambling \$ 81,243 Health Care Related \$ 81,150 No Lead Value \$ 56,512 Terrorism \$ 55,868 Criminal Forums \$ 49,991 Hacktivist

Descriptors*	
Social Media	\$ 518,965
Virtual Currency	\$ 8,000

^{*}These descriptors are used by the IC3 for tracking purposes only and are only available after another crime type has been selected.

New Mexico continued

Crime Type by Subject Count					
Crime Type	Subject Count	Crime Type	Subject Count		
Non-Payment/Non-Delivery	107	Government Impersonation	4		
419/Overpayment	45	IPR/Copyright and Counterfeit	4		
Auction	34	Investment	4		
Harassment/Threats of Violence	34	Misrepresentation	4		
Advanced Fee	28	Corporate Data Breach	3		
Employment	28	Charity	2		
Credit Card Fraud	26	Health Care Related	1		
Real Estate/Rental	26	Re-shipping	1		
Identity Theft	24	Terrorism	1		
Business Email Compromise	23	Virus	1		
Personal Data Breach	23	Crimes Against Children	0		
Other	21	Criminal Forums	0		
Confidence Fraud/Romance	14	Denial of Service	0		
No Lead Value	12	Gambling	0		
Extortion	10	Hacktivist	0		
Phishing/Vishing/Smishing/Pharming	8	Malware/Scareware	0		
Lottery/Sweepstakes	6	Ransomware	0		
Civil Matter	4				

Descriptors*	
Social Media	34
Virtual Currency	1

^{*}These descriptors are used by the IC3 for tracking purposes only and are only available after another crime type has been selected.

New Mexico continued

	Crime Type by Los	s (Subject Location)	
Crime Type	Loss Amount	Crime Type	Loss Amount
Non-Payment/Non-Delivery	\$ 456,056	Other	\$ 1,049
Identity Theft	\$ 305,210	Extortion	\$ 960
Personal Data Breach	\$ 269,083	Re-shipping	\$ 493
Business Email Compromise	\$ 251,211	Virus	\$ 104
Confidence Fraud/Romance	\$ 67,052	Charity	\$ 25
Civil Matter	\$ 50,000	Health Care Related	\$ -
Real Estate/Rental	\$ 33,784	IPR/Copyright and Counterfeit	\$ -
Auction	\$ 32,252	No Lead Value	\$ -
Investment	\$ 30,795	Phishing/Vishing/Smishing/Pharming	\$ -
Advanced Fee	\$ 30,180	Terrorism	\$ -
419/Overpayment	\$ 27,242	Crimes Against Children	\$ -
Corporate Data Breach	\$ 25,000	Criminal Forums	\$ -
Credit Card Fraud	\$ 24,514	Denial of Service	\$ -
Harassment/Threats of Violence	\$ 17,810	Gambling	\$ -
Employment	\$ 17,489	Hacktivist	\$ -
Misrepresentation	\$ 14,761	Malware/Scareware	\$ -
Lottery/Sweepstakes	\$ 7,600	Ransomware	\$ -
Government Impersonation	\$ 6,100		

Descriptors*	
Social Media	\$ 4,911
Virtual Currency	\$ 120

^{*}These descriptors are used by the IC3 for tracking purposes only and are only available after another crime type has been selected.



Victim Demographics						
Age Range	Male Count	Male Loss	Female Count	Female Loss	Total Count	Total Loss
Under 20	345	\$ 296,536	204	\$ 148,354	549	\$ 444,890
20 - 29	1,628	\$ 7,780,887	1,399	\$ 1,168,419	3,027	\$ 8,949,306
30 - 39	1,695	\$ 4,644,422	1,448	\$ 2,938,837	3,143	\$ 7,583,259
40 - 49	1,487	\$ 8,699,445	1,403	\$ 5,480,863	2,890	\$ 14,180,308
50 - 59	1,439	\$ 8,301,714	1,656	\$ 5,498,704	3,095	\$ 13,800,418
Above 60	1,353	\$ 8,106,350	1,059	\$ 5,019,325	2,412	\$ 13,125,675
Totals	7,947	\$ 37,829,354	7,169	\$ 20,254,502	15,116	\$ 58,083,855

Crime Type by Victim Count				
Crime Type	Victim Count	Crime Type	Victim Count	
Non-Payment/Non-Delivery	4,335	Malware/Scareware	208	
Auction	1,780	Lottery/Sweepstakes	167	
419/Overpayment	1,495	Corporate Data Breach	159	
Identity Theft	1,134	Ransomware	138	
Personal Data Breach	1,066	IPR/Copyright and Counterfeit	126	
Employment	934	Investment	83	
Other	867	Denial of Service	66	
Phishing/Vishing/Smishing/Pharming	802	Virus	66	
Extortion	794	Civil Matter	53	
Credit Card Fraud	751	Crimes Against Children	45	
Advanced Fee	726	Re-shipping	45	
Harassment/Threats of Violence	724	Charity	28	
No Lead Value	639	Health Care Related	17	
Government Impersonation	605	Terrorism	16	
Confidence Fraud/Romance	581	Hacktivist	13	
Real Estate/Rental	537	Gambling	9	
Business Email Compromise	520	Criminal Forums	2	
Misrepresentation	370			

Descriptors*	
Social Media	937
Virtual Currency	71

^{*}These descriptors are used by the IC3 for tracking purposes only and are only available after another crime type has been selected.



	Crime Type by Lo	ss (Victim Location)	
Crime Type	Loss Amount	Crime Type	Loss Amount
Business Email Compromise	\$ 23,529,410	Lottery/Sweepstakes	\$ 665,092
Non-Payment/Non-Delivery	\$ 7,253,057	Phishing/Vishing/Smishing/Pharming	\$ 507,280
Confidence Fraud/Romance	\$ 7,130,475	IPR/Copyright and Counterfeit	\$ 357,014
Identity Theft	\$ 4,254,651	Civil Matter	\$ 219,866
Personal Data Breach	\$ 3,192,327	Denial of Service	\$ 155,601
Investment	\$ 2,680,322	Virus	\$ 134,258
Corporate Data Breach	\$ 2,304,978	Health Care Related	\$ 100,814
Credit Card Fraud	\$ 2,176,648	Gambling	\$ 91,056
419/Overpayment	\$ 1,962,834	Malware/Scareware	\$ 88,657
Auction	\$ 1,958,534	Charity	\$ 66,166
Employment	\$ 1,850,118	Ransomware	\$ 57,750
Advanced Fee	\$ 1,448,425	Re-shipping	\$ 43,030
Other	\$ 1,258,523	Crimes Against Children	\$ 30,000
Harassment/Threats of Violence	\$ 1,155,017	Hacktivist	\$ 10,000
Real Estate/Rental	\$ 1,124,522	Criminal Forums	\$ 1,000
Extortion	\$ 981,815	Terrorism	\$ 301
Misrepresentation	\$ 760,836	No Lead Value	\$ -
Government Impersonation	\$ 665,555		

Descriptors*	
Social Media	\$ 2,765,252
Virtual Currency	\$ 78,573

^{*}These descriptors are used by the IC3 for tracking purposes only and are only available after another crime type has been selected.



	Crime Type by Subject Count				
Crime Type	Subject Count	Crime Type	Subject Count		
Non-Payment/Non-Delivery	2,247	Re-shipping	161		
Employment	1,087	Business Email Compromise	112		
419/Overpayment	987	Investment	98		
Auction	909	Malware/Scareware	79		
Advanced Fee	792	IPR/Copyright and Counterfeit	75		
Extortion	527	Civil Matter	46		
Credit Card Fraud	458	Corporate Data Breach	45		
Personal Data Breach	440	Crimes Against Children	19		
Harassment/Threats of Violence	427	Virus	18		
Identity Theft	406	Ransomware	17		
Confidence Fraud/Romance	381	Denial of Service	15		
Phishing/Vishing/Smishing/Pharming	381	Charity	14		
Other	346	Health Care Related	9		
Real Estate/Rental	281	Gambling	5		
Government Impersonation	259	Criminal Forums	2		
Misrepresentation	253	Hacktivist	1		
No Lead Value	210	Terrorism	1		
Lottery/Sweepstakes	189				

Descriptors*		
Social Media	543	*
Virtual Currency	7	

^{*}These descriptors are used by the IC3 for tracking purposes only and are only available after another crime type has been selected.



	Crime Type by Loss	(Subject Location)	
Crime Type	Loss Amount	Crime Type	Loss Amount
Non-Payment/Non-Delivery	\$ 6,729,322	Extortion	\$ 566,165
Confidence Fraud/Romance	\$ 6,299,626	Harassment/Threats of Violence	\$ 491,843
Investment	\$ 4,817,511	Government Impersonation	\$ 470,129
Employment	\$ 4,206,499	Phishing/Vishing/Smishing/Pharming	\$ 434,312
Advanced Fee	\$ 3,018,482	IPR/Copyright and Counterfeit	\$ 383,034
Personal Data Breach	\$ 2,999,931	Virus	\$ 112,182
419/Overpayment	\$ 2,104,721	Health Care Related	\$ 103,183
Corporate Data Breach	\$ 2,069,581	Charity	\$ 91,554
Business Email Compromise	\$ 2,002,763	Malware/Scareware	\$ 24,607
Lottery/Sweepstakes	\$ 1,815,105	Ransomware	\$ 15,771
Real Estate/Rental	\$ 1,735,677	Crimes Against Children	\$ 10,020
Identity Theft	\$ 1,640,610	Denial of Service	\$ 3,883
Credit Card Fraud	\$ 1,610,208	Gambling	\$ 2,461
Civil Matter	\$ 1,530,341	Terrorism	\$ 1
Auction	\$ 1,415,788	Criminal Forums	\$ -
Other	\$ 1,291,890	Hacktivist	\$ -
Re-shipping	\$ 935,730	No Lead Value	\$ -
Misrepresentation	\$ 683,692		

Descriptors*	
Social Media	\$ 2,537,617
Virtual Currency	\$ 5,996

^{*}These descriptors are used by the IC3 for tracking purposes only and are only available after another crime type has been selected.

North Carolina

Victim Demographics						
Age Range	Male Count	Male Loss	Female Count	Female Loss	Total Count	Total Loss
Under 20	110	\$ 63,380	105	\$ 62,444	215	\$ 125,824
20 - 29	499	\$ 489,235	537	\$ 811,005	1,036	\$ 1,300,240
30 - 39	590	\$ 1,505,896	596	\$ 1,066,671	1,186	\$ 2,572,568
40 - 49	595	\$ 1,275,067	643	\$ 918,306	1,238	\$ 2,193,373
50 - 59	560	\$ 3,220,654	681	\$ 2,833,796	1,241	\$ 6,054,451
Above 60	659	\$ 2,062,247	537	\$ 4,593,164	1,196	\$ 6,655,411
Totals	3,013	\$ 8,616,479	3,099	\$ 10,285,387	6,112	\$ 18,901,866

Crime Type by Victim Count					
Crime Type	Victim Count	Crime Type	Victim Count		
Non-Payment/Non-Delivery	1,492	No Lead Value	94		
419/Overpayment	738	Corporate Data Breach	68		
Employment	523	Malware/Scareware	68		
Extortion	438	Ransomware	66		
Personal Data Breach	436	Re-shipping	40		
Identity Theft	432	Civil Matter	32		
Advanced Fee	414	IPR/Copyright and Counterfeit	32		
Phishing/Vishing/Smishing/Pharming	388	Denial of Service	27		
Auction	380	Investment	23		
Other	377	Virus	23		
Harassment/Threats of Violence	329	Crimes Against Children	22		
Confidence Fraud/Romance	297	Charity	7		
Credit Card Fraud	268	Health Care Related	7		
Government Impersonation	253	Terrorism	6		
Real Estate/Rental	232	Hacktivist	5		
Lottery/Sweepstakes	161	Criminal Forums	3		
Business Email Compromise	158	Gambling	2		
Misrepresentation	108				

Descriptors*		
Social Media	497	*These d
Virtual Currency	43	only and been sei

descriptors are used by the IC3 for tracking purposes nd are only available after another crime type has elected.

North Carolina continued

Crime Type by Loss (Victim Location)					
Crime Type	Loss Amount	Crime Type	Loss Amount		
Confidence Fraud/Romance	\$ 5,772,747	Ransomware	\$ 162,704		
Business Email Compromise	\$ 4,715,344	Misrepresentation	\$ 145,691		
Non-Payment/Non-Delivery	\$ 2,368,905	Corporate Data Breach	\$ 136,112		
Investment	\$ 1,302,765	Harassment/Threats of Violence	\$ 101,892		
Identity Theft	\$ 1,203,768	Government Impersonation	\$ 96,692		
Advanced Fee	\$ 675,600	Re-shipping	\$ 65,740		
419/Overpayment	\$ 600,028	Malware/Scareware	\$ 60,817		
Employment	\$ 588,941	Denial of Service	\$ 28,106		
Personal Data Breach	\$ 586,608	IPR/Copyright and Counterfeit	\$ 22,643		
Lottery/Sweepstakes	\$ 568,552	Charity	\$ 3,320		
Civil Matter	\$ 547,457	Hacktivist	\$ 1,000		
Other	\$ 412,190	Crimes Against Children	\$ 100		
Phishing/Vishing/Smishing/Pharming	\$ 397,793	Criminal Forums	\$ -		
Extortion	\$ 358,547	Gambling	\$ -		
Real Estate/Rental	\$ 331,134	Health Care Related	\$ -		
Auction	\$ 289,128	No Lead Value	\$ -		
Credit Card Fraud	\$ 249,102	Terrorism	\$ -		
Virus	\$ 164,569				

Descriptors*	
Social Media	\$ 3,494,367
Virtual Currency	\$ 7,248

^{*}These descriptors are used by the IC3 for tracking purposes only and are only available after another crime type has been selected.

North Carolina continued

Crime Type by Subject Count					
Crime Type	Subject Count	Crime Type	Subject Count		
Non-Payment/Non-Delivery	786	No Lead Value	42		
419/Overpayment	287	Civil Matter	18		
Auction	230	Investment	16		
Employment	154	Re-shipping	15		
Advanced Fee	127	Corporate Data Breach	13		
Identity Theft	126	IPR/Copyright and Counterfeit	12		
Harassment/Threats of Violence	123	Health Care Related	6		
Personal Data Breach	121	Crimes Against Children	5		
Credit Card Fraud	118	Malware/Scareware	4		
Confidence Fraud/Romance	111	Virus	4		
Other	100	Charity	3		
Real Estate/Rental	90	Denial of Service	3		
Phishing/Vishing/Smishing/Pharming	76	Ransomware	2		
Extortion	65	Criminal Forums	0		
Misrepresentation	62	Gambling	0		
Government Impersonation	53	Hacktivist	0		
Business Email Compromise	43	Terrorism	0		
Lottery/Sweepstakes	43				

Descriptors*	
Social Media	166
Virtual Currency	2

^{*}These descriptors are used by the IC3 for tracking purposes only and are only available after another crime type has been selected.

North Carolina continued

Crime Type by Loss (Subject Location)				
Crime Type	Loss Amount	Crime Type	Loss Amount	
Confidence Fraud/Romance	\$ 2,153,077	Government Impersonation	\$ 33,191	
Non-Payment/Non-Delivery	\$ 1,429,765	IPR/Copyright and Counterfeit	\$ 12,010	
Investment	\$ 685,874	Corporate Data Breach	\$ 11,857	
Identity Theft	\$ 523,600	Re-shipping	\$ 9,500	
Personal Data Breach	\$ 374,639	Phishing/Vishing/Smishing/Pharming	\$ 8,873	
Business Email Compromise	\$ 333,194	Health Care Related	\$ 2,280	
Auction	\$ 308,382	Virus	\$ 1,613	
Other	\$ 282,257	Charity	\$ 500	
Advanced Fee	\$ 276,300	Crimes Against Children	\$ 100	
419/Overpayment	\$ 271,721	Denial of Service	\$ 90	
Civil Matter	\$ 206,035	Malware/Scareware	\$ -	
Employment	\$ 157,927	No Lead Value	\$ -	
Credit Card Fraud	\$ 153,690	Ransomware	\$ -	
Misrepresentation	\$ 139,685	Criminal Forums	\$ -	
Real Estate/Rental	\$ 129,143	Gambling	\$ -	
Lottery/Sweepstakes	\$ 111,894	Hacktivist	\$ -	
Harassment/Threats of Violence	\$ 98,303	Terrorism	\$ -	
Extortion	\$ 78,281			

Descriptors*	
Social Media	\$ 686,380
Virtual Currency	\$ 500

^{*}These descriptors are used by the IC3 for tracking purposes only and are only available after another crime type has been selected.

North Dakota

Victim Demographics						
Age Range	Male Count	Male Loss	Female Count	Female Loss	Total Count	Total Loss
Under 20	12	\$ 7,623	7	\$ 2,177	19	\$ 9,799
20 - 29	49	\$ 51,656	41	\$ 34,281	90	\$ 85,937
30 - 39	48	\$ 95,450	29	\$ 34,018	77	\$ 129,468
40 - 49	36	\$ 22,094	27	\$ 74,933	63	\$ 97,027
50 - 59	35	\$ 72,207	28	\$ 95,723	63	\$ 167,930
Above 60	33	\$ 349,977	23	\$ 157,884	56	\$ 507,861
Totals	213	\$ 599,007	155	\$ 399,015	368	\$ 998,022

Crime Type by Victim Count						
Crime Type	Victim Count	Crime Type	Victim Count			
Non-Payment/Non-Delivery	112	Malware/Scareware	6			
419/Overpayment	69	Civil Matter	3			
Auction	30	Lottery/Sweepstakes	3			
Extortion	28	Ransomware	3			
Identity Theft	22	Corporate Data Breach	2			
Confidence Fraud/Romance	21	Investment	2			
Advanced Fee	18	IPR/Copyright and Counterfeit	1			
Government Impersonation	18	Charity	0			
Employment	17	Crimes Against Children	0			
Other	17	Criminal Forums	0			
Harassment/Threats of Violence	16	Denial of Service	0			
Real Estate/Rental	15	Gambling	0			
Business Email Compromise	14	Hacktivist	0			
Personal Data Breach	14	Health Care Related	0			
Phishing/Vishing/Smishing/Pharming	13	Re-shipping	0			
Credit Card Fraud	9	Terrorism	0			
Misrepresentation	8	Virus	0			
No Lead Value	7					

Descriptors*		
Social Media	21	*These descriptors are used by the IC3 for tracking purposes only and are only available after another crime type has
Virtual Currency	0	been selected.

North Dakota continued

Crime Type by Loss (Victim Location)				
Crime Type	Loss Amount	Crime Type	Loss Amount	
Civil Matter	\$ 273,077	Malware/Scareware	\$ 2,051	
Confidence Fraud/Romance	\$ 269,957	Ransomware	\$ 1,096	
Business Email Compromise	\$ 160,533	Lottery/Sweepstakes	\$ 1,020	
Non-Payment/Non-Delivery	\$ 107,553	Phishing/Vishing/Smishing/Pharming	\$ 950	
419/Overpayment	\$ 47,511	IPR/Copyright and Counterfeit	\$ 168	
Auction	\$ 44,019	Government Impersonation	\$ 40	
Advanced Fee	\$ 38,248	No Lead Value	\$ -	
Misrepresentation	\$ 31,567	Charity	\$ -	
Credit Card Fraud	\$ 24,965	Crimes Against Children	\$ -	
Identity Theft	\$ 24,038	Criminal Forums	\$ -	
Investment	\$ 21,900	Denial of Service	\$ -	
Employment	\$ 12,571	Gambling	\$ -	
Corporate Data Breach	\$ 9,500	Hacktivist	\$ -	
Real Estate/Rental	\$ 4,820	Health Care Related	\$ -	
Extortion	\$ 3,315	Re-shipping	\$ -	
Other	\$ 2,265	Terrorism	\$ -	
Harassment/Threats of Violence	\$ 2,250	Virus	\$ -	
Personal Data Breach	\$ 2,090			
	\$ 2,250		\$ -	

Descriptors*	
Social Media	\$ 135,120
Virtual Currency	\$ -

^{*}These descriptors are used by the IC3 for tracking purposes only and are only available after another crime type has been selected.

North Dakota continued

Crime Type by Subject Count					
Crime Type	Subject Count	Crime Type	Subject Count		
Non-Payment/Non-Delivery	157	No Lead Value	1		
Auction	20	Charity	0		
419/Overpayment	19	Civil Matter	0		
Advanced Fee	15	Corporate Data Breach	0		
Other	14	Crimes Against Children	0		
Employment	11	Criminal Forums	0		
Harassment/Threats of Violence	8	Denial of Service	0		
Confidence Fraud/Romance	7	Gambling	0		
Extortion	6	Government Impersonation	0		
Business Email Compromise	5	Hacktivist	0		
Identity Theft	5	Health Care Related	0		
Credit Card Fraud	4	IPR/Copyright and Counterfeit	0		
Personal Data Breach	4	Misrepresentation	0		
Phishing/Vishing/Smishing/Pharming	4	Ransomware	0		
Real Estate/Rental	3	Re-shipping	0		
Investment	2	Terrorism	0		
Lottery/Sweepstakes	2	Virus	0		
Malware/Scareware	1				

Descriptors*	
Social Media	11
Virtual Currency	0

^{*}These descriptors are used by the IC3 for tracking purposes only and are only available after another crime type has been selected.

North Dakota continued

Crime Type by Loss (Subject Location)					
Crime Type	Loss Amount	Crime Type	Loss Amount		
Non-Payment/Non-Delivery	\$ 295,416	Other	\$ -		
Business Email Compromise	\$ 289,200	Charity	\$ -		
Auction	\$ 23,303	Civil Matter	\$ -		
Advanced Fee	\$ 15,184	Corporate Data Breach	\$ -		
419/Overpayment	\$ 12,711	Crimes Against Children	\$ -		
Confidence Fraud/Romance	\$ 12,352	Criminal Forums	\$ -		
Phishing/Vishing/Smishing/Pharming	\$ 8,872	Denial of Service	\$ -		
Employment	\$ 6,750	Gambling	\$ -		
Real Estate/Rental	\$ 3,935	Government Impersonation	\$ -		
Lottery/Sweepstakes	\$ 2,000	Hacktivist	\$ -		
Credit Card Fraud	\$ 1,521	Health Care Related	\$ -		
Personal Data Breach	\$ 1,210	IPR/Copyright and Counterfeit	\$ -		
Identity Theft	\$ 805	Misrepresentation	\$ -		
Extortion	\$ 730	Ransomware	\$ -		
Malware/Scareware	\$ 160	Re-shipping	\$ -		
Investment	\$ 60	Terrorism	\$ -		
Harassment/Threats of Violence	\$ -	Virus	\$ -		
No Lead Value	\$ -				

Descriptors*	
Social Media	\$ 12,702
Virtual Currency	\$ -

^{*}These descriptors are used by the IC3 for tracking purposes only and are only available after another crime type has been selected.



Victim Demographics						
Age Range	Male Count	Male Loss	Female Count	Female Loss	Total Count	Total Loss
Under 20	143	\$ 256,275	89	\$ 42,705	232	\$ 298,980
20 - 29	513	\$ 869,314	521	\$ 321,315	1,034	\$ 1,190,629
30 - 39	592	\$ 951,066	593	\$ 2,281,169	1,185	\$ 3,232,234
40 - 49	629	\$ 1,456,702	671	\$ 995,440	1,300	\$ 2,452,142
50 - 59	667	\$ 2,251,118	743	\$ 2,229,747	1,410	\$ 4,480,866
Above 60	730	\$ 1,824,087	567	\$ 1,801,907	1,297	\$ 3,625,994
Totals	3,274	\$ 7,608,562	3,184	\$ 7,672,283	6,458	\$ 15,280,845

Crime Type by Victim Count					
Crime Type	Victim Count	Crime Type	Victim Count		
Non-Payment/Non-Delivery	1532	Misrepresentation	126		
419/Overpayment	743	Malware/Scareware	81		
Identity Theft	558	Ransomware	77		
Auction	486	Corporate Data Breach	66		
Employment	435	IPR/Copyright and Counterfeit	43		
Personal Data Breach	429	Re-shipping	35		
Extortion	426	Crimes Against Children	31		
Phishing/Vishing/Smishing/Pharming	389	Denial of Service	28		
Advanced Fee	376	Investment	27		
Other	360	Virus	25		
Harassment/Threats of Violence	357	Civil Matter	24		
Credit Card Fraud	333	Health Care Related	14		
Confidence Fraud/Romance	327	Charity	9		
Government Impersonation	296	Gambling	7		
Real Estate/Rental	199	Hacktivist	5		
Business Email Compromise	184	Terrorism	5		
Lottery/Sweepstakes	141	Criminal Forums	0		
No Lead Value	134				

Descriptors*	
Social Media	538
Virtual Currency	39

^{*}These descriptors are used by the IC3 for tracking purposes only and are only available after another crime type has been selected.



Crime Type by Loss (Victim Location)				
Crime Type	Loss Amount	Crime Type	Loss Amount	
Confidence Fraud/Romance	\$ 5,030,489	Denial of Service	\$ 178,441	
Business Email Compromise	\$ 2,724,960	Virus	\$ 175,150	
Non-Payment/Non-Delivery	\$ 1,850,445	Misrepresentation	\$ 171,121	
Employment	\$ 1,353,501	IPR/Copyright and Counterfeit	\$ 152,501	
Harassment/Threats of Violence	\$ 937,697	Phishing/Vishing/Smishing/Pharming	\$ 99,642	
Identity Theft	\$ 632,454	Civil Matter	\$ 93,950	
Other	\$ 623,724	Health Care Related	\$ 86,588	
Credit Card Fraud	\$ 621,310	Ransomware	\$ 67,097	
419/Overpayment	\$ 601,103	Re-shipping	\$ 35,267	
Advanced Fee	\$ 584,660	Malware/Scareware	\$ 11,731	
Corporate Data Breach	\$ 565,528	Charity	\$ 8,361	
Personal Data Breach	\$ 453,143	Gambling	\$ 3,247	
Investment	\$ 448,612	Crimes Against Children	\$ -	
Auction	\$ 438,763	Hacktivist	\$ -	
Real Estate/Rental	\$ 355,174	No Lead Value	\$ -	
Extortion	\$ 263,433	Terrorism	\$ -	
Lottery/Sweepstakes	\$ 262,399	Criminal Forums	\$ -	
Government Impersonation	\$ 262,000			

Descriptors*	
Social Media	\$ 1,918,918
Virtual Currency	\$ 111,513

^{*}These descriptors are used by the IC3 for tracking purposes only and are only available after another crime type has been selected.



Crime Type by Subject Count					
Crime Type	Subject Count	Crime Type	Subject Count		
Non-Payment/Non-Delivery	766	Government Impersonation	28		
419/Overpayment	280	IPR/Copyright and Counterfeit	18		
Auction	216	Investment	16		
Employment	180	Re-shipping	14		
Harassment/Threats of Violence	172	Corporate Data Breach	12		
Advanced Fee	164	Crimes Against Children	11		
Identity Theft	164	Malware/Scareware	11		
Confidence Fraud/Romance	156	Civil Matter	10		
Personal Data Breach	130	Charity	7		
Credit Card Fraud	123	Denial of Service	7		
Other	117	Ransomware	6		
Real Estate/Rental	96	Health Care Related	4		
Extortion	77	Virus	3		
Phishing/Vishing/Smishing/Pharming	63	Hacktivist	2		
No Lead Value	60	Gambling	1		
Misrepresentation	57	Terrorism	1		
Business Email Compromise	34	Criminal Forums	0		
Lottery/Sweepstakes	33				

Descriptors*	
Social Media	227
Virtual Currency	5

^{*}These descriptors are used by the IC3 for tracking purposes only and are only available after another crime type has been selected.



	Crime Type by Los	s (Subject Location)	
Crime Type	Loss Amount	Crime Type	Loss Amount
Confidence Fraud/Romance	\$ 1,490,202	Lottery/Sweepstakes	\$ 91,311
Non-Payment/Non-Delivery	\$ 1,351,517	Ransomware	\$ 50,150
Credit Card Fraud	\$ 609,024	Civil Matter	\$ 43,608
Business Email Compromise	\$ 552,172	Charity	\$ 38,550
Identity Theft	\$ 547,907	IPR/Copyright and Counterfeit	\$ 31,887
Advanced Fee	\$ 491,354	Health Care Related	\$ 13,239
Other	\$ 313,250	Virus	\$ 1,800
Corporate Data Breach	\$ 308,688	Phishing/Vishing/Smishing/Pharming	\$ 1,438
419/Overpayment	\$ 306,655	Malware/Scareware	\$ 1,250
Investment	\$ 275,087	Denial of Service	\$ 1,075
Employment	\$ 226,214	Gambling	\$ 710
Personal Data Breach	\$ 201,240	Re-shipping	\$ 80
Harassment/Threats of Violence	\$ 200,116	Crimes Against Children	\$ -
Misrepresentation	\$ 185,376	Hacktivist	\$ -
Auction	\$ 147,035	No Lead Value	\$ -
Real Estate/Rental	\$ 130,960	Terrorism	\$ -
Extortion	\$ 96,746	Criminal Forums	\$ -
Government Impersonation	\$ 92,877		

Descriptors*	
Social Media	\$ 985,859
Virtual Currency	\$ 89,908

^{*}These descriptors are used by the IC3 for tracking purposes only and are only available after another crime type has been selected.

Oklahoma

Victim Demographics						
Age Range	Male Count	Male Loss	Female Count	Female Loss	Total Count	Total Loss
Under 20	38	\$ 17,345	28	\$ 11,513	66	\$ 28,859
20 - 29	197	\$ 136,570	186	\$ 187,349	383	\$ 323,919
30 - 39	224	\$ 2,013,462	246	\$ 231,324	470	\$ 2,244,786
40 - 49	228	\$ 567,082	216	\$ 355,296	444	\$ 922,378
50 - 59	254	\$ 1,529,690	250	\$ 630,426	504	\$ 2,160,116
Above 60	299	\$ 995,009	236	\$ 1,352,784	535	\$ 2,347,793
Totals	1,240	\$ 5,259,158	1,162	\$ 2,768,692	2,402	\$ 8,027,851

Crime Type by Victim Count			
Crime Type	Victim Count	Crime Type	Victim Count
Non-Payment/Non-Delivery	528	Malware/Scareware	39
419/Overpayment	332	No Lead Value	25
Identity Theft	220	Ransomware	22
Extortion	185	Corporate Data Breach	17
Advanced Fee	169	Virus	15
Government Impersonation	161	Investment	14
Personal Data Breach	157	IPR/Copyright and Counterfeit	13
Phishing/Vishing/Smishing/Pharming	153	Crimes Against Children	10
Other	150	Civil Matter	7
Employment	143	Denial of Service	6
Auction	128	Health Care Related	4
Harassment/Threats of Violence	128	Re-shipping	4
Confidence Fraud/Romance	124	Charity	3
Credit Card Fraud	118	Hacktivist	3
Lottery/Sweepstakes	74	Terrorism	2
Real Estate/Rental	62	Criminal Forums	0
Business Email Compromise	54	Gambling	0
Misrepresentation	40		

Descriptors*	
Social Media	181
Virtual Currency	18

^{*}These descriptors are used by the IC3 for tracking purposes only and are only available after another crime type has been selected.

Oklahoma continued

	Crime Type by Los	s (Victim Location)	
Crime Type	Loss Amount	Crime Type	Loss Amount
Confidence Fraud/Romance	\$ 1,918,164	Phishing/Vishing/Smishing/Pharming	\$ 27,017
Corporate Data Breach	\$ 1,823,481	Harassment/Threats of Violence	\$ 23,042
Non-Payment/Non-Delivery	\$ 1,501,695	Malware/Scareware	\$ 22,264
Business Email Compromise	\$ 1,015,777	Civil Matter	\$ 14,898
419/Overpayment	\$ 492,343	Virus	\$ 5,639
Advanced Fee	\$ 488,141	Charity	\$ 5,315
Real Estate/Rental	\$ 282,290	Ransomware	\$ 3,013
Lottery/Sweepstakes	\$ 224,063	IPR/Copyright and Counterfeit	\$ 524
Personal Data Breach	\$ 204,177	Health Care Related	\$ 460
Employment	\$ 201,923	Crimes Against Children	\$ -
Investment	\$ 179,589	Denial of Service	\$ -
Identity Theft	\$ 172,187	Hacktivist	\$ -
Credit Card Fraud	\$ 160,720	No Lead Value	\$ -
Auction	\$ 120,050	Re-shipping	\$ -
Other	\$ 96,594	Terrorism	\$ -
Extortion	\$ 73,715	Criminal Forums	\$ -
Government Impersonation	\$ 70,195	Gambling	\$ -
Misrepresentation	\$ 52,202		

Descriptors*	
Social Media	\$ 1,123,480
Virtual Currency	\$ 6,942

^{*}These descriptors are used by the IC3 for tracking purposes only and are only available after another crime type has been selected.

Oklahoma continued

Non-Payment/Non-Delivery Auction 92 Civil Matter 419/Overpayment 83 Investment Employment 68 Corporate Data Breach Real Estate/Rental 65 Denial of Service Advanced Fee 51 IPR/Copyright and Counterfeit Other 51 Malware/Scareware Harassment/Threats of Violence 44 Re-shipping Identity Theft 42 Virus Confidence Fraud/Romance 41 Charity Personal Data Breach 41 Crimes Against Children Credit Card Fraud Extortion 29 Ransomware	Crime Type by Subject Count			
Auction 92 Civil Matter 419/Overpayment 83 Investment Employment 68 Corporate Data Breach Real Estate/Rental 65 Denial of Service Advanced Fee 51 IPR/Copyright and Counterfeit Other 51 Malware/Scareware Harassment/Threats of Violence 44 Re-shipping Identity Theft 42 Virus Confidence Fraud/Romance 41 Charity Personal Data Breach 41 Crimes Against Children Credit Card Fraud 38 Health Care Related Extortion 29 Ransomware	Crime Type	Subject Count	Crime Type	Subject Count
419/Overpayment 83 Investment Employment 68 Corporate Data Breach Real Estate/Rental 65 Denial of Service Advanced Fee 51 IPR/Copyright and Counterfeit Other 51 Malware/Scareware Harassment/Threats of Violence 44 Re-shipping Identity Theft 42 Virus Confidence Fraud/Romance 41 Charity Personal Data Breach 41 Crimes Against Children Credit Card Fraud 38 Health Care Related Extortion 29 Ransomware	Non-Payment/Non-Delivery	445	Government Impersonation	9
Employment 68 Corporate Data Breach Real Estate/Rental 65 Denial of Service Advanced Fee 51 IPR/Copyright and Counterfeit Other 51 Malware/Scareware Harassment/Threats of Violence 44 Re-shipping Identity Theft 42 Virus Confidence Fraud/Romance 41 Charity Personal Data Breach 41 Crimes Against Children Credit Card Fraud 38 Health Care Related Extortion 29 Ransomware	Auction	92	Civil Matter	4
Real Estate/Rental 65 Denial of Service Advanced Fee 51 IPR/Copyright and Counterfeit Other 51 Malware/Scareware Harassment/Threats of Violence 44 Re-shipping Identity Theft 42 Virus Confidence Fraud/Romance 41 Charity Personal Data Breach 41 Crimes Against Children Credit Card Fraud 38 Health Care Related Extortion 29 Ransomware	419/Overpayment	83	Investment	3
Advanced Fee 51 IPR/Copyright and Counterfeit Other 51 Malware/Scareware Harassment/Threats of Violence 44 Re-shipping Identity Theft 42 Virus Confidence Fraud/Romance 41 Charity Personal Data Breach 41 Crimes Against Children Credit Card Fraud 38 Health Care Related Extortion 29 Ransomware	Employment	68	Corporate Data Breach	2
Other 51 Malware/Scareware Harassment/Threats of Violence 44 Re-shipping Identity Theft 42 Virus Confidence Fraud/Romance 41 Charity Personal Data Breach 41 Crimes Against Children Credit Card Fraud 38 Health Care Related Extortion 29 Ransomware	Real Estate/Rental	65	Denial of Service	2
Harassment/Threats of Violence 44 Re-shipping Identity Theft 42 Virus Confidence Fraud/Romance 41 Charity Personal Data Breach 41 Crimes Against Children Credit Card Fraud 38 Health Care Related Extortion 29 Ransomware	Advanced Fee	51	IPR/Copyright and Counterfeit	2
Identity Theft42VirusConfidence Fraud/Romance41CharityPersonal Data Breach41Crimes Against ChildrenCredit Card Fraud38Health Care RelatedExtortion29Ransomware	Other	51	Malware/Scareware	2
Confidence Fraud/Romance 41 Charity Personal Data Breach 41 Crimes Against Children Credit Card Fraud 38 Health Care Related Extortion 29 Ransomware	Harassment/Threats of Violence	44	Re-shipping	2
Personal Data Breach 41 Crimes Against Children Credit Card Fraud 38 Health Care Related Extortion 29 Ransomware	dentity Theft	42	Virus	2
Credit Card Fraud 38 Health Care Related Extortion 29 Ransomware	Confidence Fraud/Romance	41	Charity	1
Extortion 29 Ransomware	Personal Data Breach	41	Crimes Against Children	1
	Credit Card Fraud	38	Health Care Related	1
Phishing/Vishing/Smishing/Pharming 29 Criminal Forums	Extortion	29	Ransomware	1
Thisting/ visiting/ stristing/ Thatting 25	Phishing/Vishing/Smishing/Pharming	29	Criminal Forums	0
Business Email Compromise 26 Gambling	Business Email Compromise	26	Gambling	0
Misrepresentation 18 Hacktivist	Misrepresentation	18	Hacktivist	0
No Lead Value 15 Terrorism	No Lead Value	15	Terrorism	0
Lottery/Sweepstakes 10	Lottery/Sweepstakes	10		

Descriptors*	
Social Media	59
Virtual Currency	0

^{*}These descriptors are used by the IC3 for tracking purposes only and are only available after another crime type has been selected.

Oklahoma continued

Crime Type by Loss	s (Subject Location)	
Loss Amount	Crime Type	Loss Amount
\$ 1,121,524	Civil Matter	\$ 5,948
\$ 517,375	Phishing/Vishing/Smishing/Pharming	\$ 3,339
\$ 366,604	Harassment/Threats of Violence	\$ 1,600
\$ 290,507	Charity	\$ 500
\$ 148,406	Denial of Service	\$ 50
\$ 127,059	IPR/Copyright and Counterfeit	\$ 10
\$ 122,312	Crimes Against Children	\$ -
\$ 95,783	Health Care Related	\$ -
\$ 95,541	Malware/Scareware	\$ -
\$ 89,272	No Lead Value	\$ -
\$ 82,629	Ransomware	\$ -
\$ 74,355	Re-shipping	\$ -
\$ 64,879	Virus	\$ -
\$ 47,492	Criminal Forums	\$ -
\$ 29,750	Gambling	\$ -
\$ 14,558	Hacktivist	\$ -
\$ 13,937	Terrorism	\$ -
\$ 8,800		
	\$ 1,121,524 \$ 517,375 \$ 366,604 \$ 290,507 \$ 148,406 \$ 127,059 \$ 122,312 \$ 95,783 \$ 95,541 \$ 89,272 \$ 82,629 \$ 74,355 \$ 64,879 \$ 47,492 \$ 29,750 \$ 14,558 \$ 13,937	\$ 1,121,524 Civil Matter \$ 517,375 Phishing/Vishing/Smishing/Pharming \$ 366,604 Harassment/Threats of Violence \$ 290,507 Charity \$ 148,406 Denial of Service \$ 127,059 IPR/Copyright and Counterfeit \$ 122,312 Crimes Against Children \$ 95,783 Health Care Related \$ 95,783 Malware/Scareware \$ 89,272 No Lead Value \$ 82,629 Ransomware \$ 74,355 Re-shipping \$ 64,879 Virus \$ 47,492 Criminal Forums \$ 29,750 Gambling \$ 14,558 Hacktivist \$ 13,937 Terrorism

Descriptors*	
Social Media	\$ 136,820
Virtual Currency	\$ -

^{*}These descriptors are used by the IC3 for tracking purposes only and are only available after another crime type has been selected.



Victim Demographics						
Age Range	Male Count	Male Loss	Female Count	Female Loss	Total Count	Total Loss
Under 20	52	\$ 32,342	50	\$ 39,631	102	\$ 71,973
20 - 29	249	\$ 239,708	205	\$ 171,409	454	\$ 411,118
30 - 39	295	\$ 561,547	331	\$ 506,971	626	\$ 1,068,517
40 - 49	295	\$ 618,498	308	\$ 983,640	603	\$ 1,602,138
50 - 59	325	\$ 860,855	361	\$ 1,503,913	686	\$ 2,364,768
Above 60	440	\$ 1,344,049	383	\$ 2,768,168	823	\$ 4,112,217
Totals	1,656	\$ 3,656,999	1,638	\$ 5,973,731	3,294	\$ 9,630,730

Crime Type by Victim Count							
Crime Type	Victim Count	Crime Type	Victim Count				
Non-Payment/Non-Delivery	661	Malware/Scareware	51				
419/Overpayment	466	Lottery/Sweepstakes	45				
Identity Theft	270	Corporate Data Breach	27				
Personal Data Breach	263	Ransomware	21				
Real Estate/Rental	210	IPR/Copyright and Counterfeit	20				
Extortion	203	Crimes Against Children	14				
Other	196	Denial of Service	14				
Credit Card Fraud	191	Civil Matter	13				
Phishing/Vishing/Smishing/Pharming	187	Investment	13				
Auction	186	Virus	12				
Advanced Fee	181	Re-shipping	9				
Employment	180	Health Care Related	6				
Confidence Fraud/Romance	172	Hacktivist	4				
Harassment/Threats of Violence	170	Charity	3				
Government Impersonation	149	Terrorism	3				
Business Email Compromise	117	Gambling	1				
No Lead Value	82	Criminal Forums	0				
Misrepresentation	52						

Descriptors*		
Social Media	226	*These descriptors are u only and are only avail
Virtual Currency	25	been selected.

used by the IC3 for tracking purposes iilable after another crime type has



Crime Type by Loss (Victim Location)				
Crime Type	Loss Amount	Crime Type	Loss Amount	
Confidence Fraud/Romance	\$ 3,593,296	Government Impersonation	\$ 57,106	
Business Email Compromise	\$ 1,388,610	Hacktivist	\$ 36,000	
Non-Payment/Non-Delivery	\$ 1,329,785	Re-shipping	\$ 32,267	
Credit Card Fraud	\$ 927,081	Misrepresentation	\$ 28,326	
Real Estate/Rental	\$ 521,951	Corporate Data Breach	\$ 25,531	
Advanced Fee	\$ 437,906	Malware/Scareware	\$ 12,094	
419/Overpayment	\$ 415,966	Denial of Service	\$ 7,454	
Other	\$ 350,367	Ransomware	\$ 3,575	
Investment	\$ 306,807	Health Care Related	\$ 2,286	
Personal Data Breach	\$ 230,440	Charity	\$ 1,600	
Lottery/Sweepstakes	\$ 202,689	IPR/Copyright and Counterfeit	\$ 1,333	
Identity Theft	\$ 190,674	Virus	\$ 449	
Auction	\$ 184,647	Crimes Against Children	\$ -	
Civil Matter	\$ 165,237	Gambling	\$ -	
Employment	\$ 157,792	No Lead Value	\$ -	
Phishing/Vishing/Smishing/Pharming	\$ 97,878	Terrorism	\$ -	
Extortion	\$ 85,447	Criminal Forums	\$ -	
Harassment/Threats of Violence	\$ 72,945			

Descriptors*	
Social Media	\$ 2,063,959
Virtual Currency	\$ 128,696

^{*}These descriptors are used by the IC3 for tracking purposes only and are only available after another crime type has been selected.



Crime Type by Subject Count					
Crime Type	Subject Count	Crime Type	Subject Count		
Non-Payment/Non-Delivery	387	Government Impersonation	11		
Auction	129	Malware/Scareware	9		
Credit Card Fraud	102	Civil Matter	8		
Personal Data Breach	97	IPR/Copyright and Counterfeit	6		
419/Overpayment	95	Re-shipping	6		
Identity Theft	94	Denial of Service	5		
Harassment/Threats of Violence	80	Lottery/Sweepstakes	5		
Other	64	Charity	4		
No Lead Value	60	Investment	4		
Real Estate/Rental	48	Virus	4		
Confidence Fraud/Romance	45	Ransomware	2		
Employment	44	Crimes Against Children	1		
Advanced Fee	40	Health Care Related	1		
Misrepresentation	31	Criminal Forums	0		
Phishing/Vishing/Smishing/Pharming	24	Gambling	0		
Extortion	21	Hacktivist	0		
Business Email Compromise	11	Terrorism	0		
Corporate Data Breach	11				

Descriptors*	
Social Media	76
Virtual Currency	3

^{*}These descriptors are used by the IC3 for tracking purposes only and are only available after another crime type has been selected.



Crime Type by Loss (Subject Location)				
Crime Type	Loss Amount	Crime Type	Loss Amount	
Confidence Fraud/Romance	\$ 1,962,309	IPR/Copyright and Counterfeit	\$ 11,347	
Non-Payment/Non-Delivery	\$ 681,112	Extortion	\$ 5,789	
Real Estate/Rental	\$ 392,396	Denial of Service	\$ 4,200	
Investment	\$ 236,554	Lottery/Sweepstakes	\$ 4,200	
Other	\$ 231,773	Re-shipping	\$ 2,501	
Harassment/Threats of Violence	\$ 178,720	Corporate Data Breach	\$ 2,319	
Credit Card Fraud	\$ 125,656	Charity	\$ 2,200	
Civil Matter	\$ 121,860	Ransomware	\$ 1,000	
Auction	\$ 114,646	Government Impersonation	\$ 750	
Business Email Compromise	\$ 101,700	Virus	\$ 200	
Identity Theft	\$ 99,199	Crimes Against Children	\$ -	
419/Overpayment	\$ 59,198	Health Care Related	\$ -	
Misrepresentation	\$ 47,257	No Lead Value	\$ -	
Advanced Fee	\$ 41,159	Criminal Forums	\$ -	
Personal Data Breach	\$ 32,280	Gambling	\$ -	
Employment	\$ 26,975	Hacktivist	\$ -	
Malware/Scareware	\$ 16,744	Terrorism	\$ -	
Phishing/Vishing/Smishing/Pharming	\$ 14,030			

Descriptors*	
Social Media	\$ 1,382,711
Virtual Currency	\$ 3,200

^{*}These descriptors are used by the IC3 for tracking purposes only and are only available after another crime type has been selected.

Pennsylvania

Victim Demographics						
Age Range	Male Count	Male Loss	Female Count	Female Loss	Total Count	Total Loss
Under 20	181	\$ 70,962	92	\$ 60,128	273	\$ 131,089
20 - 29	636	\$ 637,643	646	\$ 498,093	1,282	\$ 1,135,736
30 - 39	784	\$ 1,568,146	767	\$ 413,733	1,551	\$ 1,981,879
40 - 49	764	\$ 2,113,842	820	\$ 2,371,936	1,584	\$ 4,485,778
50 - 59	842	\$ 3,668,160	854	\$ 4,302,936	1,696	\$ 7,971,096
Above 60	877	\$ 7,332,489	664	\$ 3,166,747	1,541	\$ 10,499,236
Totals	4,084	\$ 15,391,242	3,843	\$ 10,813,573	7,927	\$ 26,204,814

Crime Type by Victim Count					
Crime Type	Victim Count	Crime Type	Victim Count		
Non-Payment/Non-Delivery	1886	No Lead Value	116		
419/Overpayment	925	Malware/Scareware	107		
Auction	678	Ransomware	98		
Personal Data Breach	606	IPR/Copyright and Counterfeit	53		
Extortion	604	Corporate Data Breach	52		
Identity Theft	586	Civil Matter	38		
Employment	498	Crimes Against Children	30		
Phishing/Vishing/Smishing/Pharming	497	Investment	30		
Advanced Fee	492	Re-shipping	30		
Other	484	Denial of Service	27		
Credit Card Fraud	425	Virus	23		
Harassment/Threats of Violence	409	Charity	7		
Confidence Fraud/Romance	372	Terrorism	6		
Real Estate/Rental	333	Health Care Related	5		
Government Impersonation	326	Hacktivist	4		
Business Email Compromise	249	Gambling	3		
Lottery/Sweepstakes	145	Criminal Forums	1		
Misrepresentation	141				

Descriptors*		
Social Media	525	*These descriptors are used by the IC3 for tracking purposes only and are only available after another crime type has
Virtual Currency	48	been selected.

Pennsylvania continued

	Crime Type by Loss	s (Victim Location)	
Crime Type	Loss Amount	Crime Type	Loss Amount
Business Email Compromise	\$ 8,646,659	Misrepresentation	\$ 158,408
Confidence Fraud/Romance	\$ 6,034,562	Phishing/Vishing/Smishing/Pharming	\$ 148,931
Non-Payment/Non-Delivery	\$ 3,204,560	Harassment/Threats of Violence	\$ 139,526
Personal Data Breach	\$ 1,921,269	Civil Matter	\$ 68,037
419/Overpayment	\$ 1,703,511	IPR/Copyright and Counterfeit	\$ 52,205
Employment	\$ 1,570,324	Ransomware	\$ 47,170
Advanced Fee	\$ 1,443,114	Gambling	\$ 41,186
Real Estate/Rental	\$ 1,241,319	Virus	\$ 29,400
Credit Card Fraud	\$ 1,143,936	Malware/Scareware	\$ 27,174
Investment	\$ 874,737	Charity	\$ 5,500
Identity Theft	\$ 594,741	Health Care Related	\$ 2,299
Auction	\$ 515,446	Criminal Forums	\$ 2,162
Other	\$ 470,051	Denial of Service	\$ 1,480
Re-shipping	\$ 469,158	Crimes Against Children	\$ -
Lottery/Sweepstakes	\$ 416,417	Hacktivist	\$ -
Extortion	\$ 319,690	No Lead Value	\$ -
Corporate Data Breach	\$ 299,530	Terrorism	\$ -
Government Impersonation	\$ 164,777		

Descriptors*	
Social Media	\$ 2,674,715
Virtual Currency	\$ 134,447

^{*}These descriptors are used by the IC3 for tracking purposes only and are only available after another crime type has been selected.

Pennsylvania continued

Crime Type by Subject Count				
Crime Type	Subject Count	Crime Type	Subject Count	
Non-Payment/Non-Delivery	785	Lottery/Sweepstakes	29	
419/Overpayment	339	Malware/Scareware	27	
Auction	265	IPR/Copyright and Counterfeit	21	
Employment	183	Civil Matter	17	
Harassment/Threats of Violence	178	Corporate Data Breach	16	
Personal Data Breach	178	Investment	14	
Credit Card Fraud	171	Denial of Service	11	
Identity Theft	157	Re-shipping	11	
Other	149	Charity	7	
Advanced Fee	134	Crimes Against Children	6	
Real Estate/Rental	112	Ransomware	6	
Confidence Fraud/Romance	101	Health Care Related	4	
Phishing/Vishing/Smishing/Pharming	87	Virus	3	
Extortion	76	Gambling	1	
No Lead Value	72	Terrorism	1	
Misrepresentation	64	Criminal Forums	0	
Business Email Compromise	53	Hacktivist	0	
Government Impersonation	41			

Descriptors*	
Social Media	183
Virtual Currency	10

^{*}These descriptors are used by the IC3 for tracking purposes only and are only available after another crime type has been selected.

Pennsylvania continued

	Crime Type by Loss	s (Subject Location)	
Crime Type	Loss Amount	Crime Type	Loss Amount
Confidence Fraud/Romance	\$ 1,375,831	Phishing/Vishing/Smishing/Pharming	\$ 41,222
Non-Payment/Non-Delivery	\$ 1,279,896	Malware/Scareware	\$ 41,207
Business Email Compromise	\$ 1,193,437	IPR/Copyright and Counterfeit	\$ 31,574
Personal Data Breach	\$ 837,537	Harassment/Threats of Violence	\$ 24,741
Identity Theft	\$ 810,267	Government Impersonation	\$ 20,042
Lottery/Sweepstakes	\$ 729,160	Ransomware	\$ 5,300
Advanced Fee	\$ 674,318	Charity	\$ 1,340
Credit Card Fraud	\$ 529,534	Re-shipping	\$ 758
Investment	\$ 402,335	Virus	\$ 477
419/Overpayment	\$ 328,224	Health Care Related	\$ 190
Auction	\$ 290,740	Crimes Against Children	\$ -
Employment	\$ 274,418	Denial of Service	\$ -
Corporate Data Breach	\$ 234,314	Gambling	\$ -
Other	\$ 222,853	No Lead Value	\$ -
Real Estate/Rental	\$ 201,490	Terrorism	\$ -
Extortion	\$ 191,941	Criminal Forums	\$ -
Misrepresentation	\$ 108,454	Hacktivist	\$ -
Civil Matter	\$ 41,985		

Descriptors*	
Social Media	\$ 1,091,328
Virtual Currency	\$ 44,057

^{*}These descriptors are used by the IC3 for tracking purposes only and are only available after another crime type has been selected.

Rhode Island

Victim Demographics						
Age Range	Male Count	Male Loss	Female Count	Female Loss	Total Count	Total Loss
Under 20	13	\$ 2,539	10	\$ 9,990	23	\$ 12,529
20 - 29	56	\$ 627,310	58	\$ 27,416	114	\$ 654,726
30 - 39	70	\$ 178,999	58	\$ 57,561	128	\$ 236,560
40 - 49	57	\$ 234,865	83	\$ 45,263	140	\$ 280,128
50 - 59	72	\$ 354,790	53	\$ 80,797	125	\$ 435,587
Above 60	55	\$ 91,329	53	\$ 105,231	108	\$ 196,560
Totals	323	\$ 1,489,833	315	\$ 326,258	638	\$ 1,816,091

Crime Type by Victim Count				
Crime Type	Victim Count	Crime Type	Victim Count	
Non-Payment/Non-Delivery	170	Lottery/Sweepstakes	10	
419/Overpayment	59	Malware/Scareware	10	
Auction	58	IPR/Copyright and Counterfeit	7	
Identity Theft	56	Ransomware	6	
Extortion	43	Civil Matter	3	
Personal Data Breach	36	Corporate Data Breach	3	
Other	35	Charity	2	
Real Estate/Rental	34	Crimes Against Children	2	
Advanced Fee	32	Health Care Related	2	
Credit Card Fraud	29	Investment	2	
Harassment/Threats of Violence	29	Hacktivist	1	
Business Email Compromise	27	Re-shipping	1	
Phishing/Vishing/Smishing/Pharming	27	Criminal Forums	0	
Confidence Fraud/Romance	25	Denial of Service	0	
Employment	25	Gambling	0	
Government Impersonation	22	Terrorism	0	
Misrepresentation	21	Virus	0	
No Lead Value	11			

Descriptors*		
Social Media	42	*These descriptors are used by the IC3 for tracking purposes only and are only available after another crime type has
Virtual Currency	0	been selected.

Rhode Island continued

Crime Type by Loss (Victim Location)				
Crime Type	Loss Amount	Crime Type	Loss Amount	
Other	\$ 571,149	Corporate Data Breach	\$ 2,900	
Business Email Compromise	\$ 454,408	Phishing/Vishing/Smishing/Pharming	\$ 1,519	
Confidence Fraud/Romance	\$ 238,155	Civil Matter	\$ 774	
Non-Payment/Non-Delivery	\$ 180,565	Malware/Scareware	\$ 699	
419/Overpayment	\$ 99,330	Government Impersonation	\$ 250	
Identity Theft	\$ 79,880	Investment	\$ 140	
Lottery/Sweepstakes	\$ 78,940	Health Care Related	\$ 90	
Auction	\$ 42,867	Charity	\$ -	
Advanced Fee	\$ 42,514	Crimes Against Children	\$ -	
Personal Data Breach	\$ 31,274	Hacktivist	\$ -	
Employment	\$ 30,302	No Lead Value	\$ -	
Misrepresentation	\$ 27,239	Re-shipping	\$ -	
Real Estate/Rental	\$ 22,104	Criminal Forums	\$ -	
Credit Card Fraud	\$ 18,821	Denial of Service	\$ -	
Extortion	\$ 18,697	Gambling	\$ -	
Ransomware	\$ 10,849	Terrorism	\$ -	
Harassment/Threats of Violence	\$ 6,110	Virus	\$ -	
IPR/Copyright and Counterfeit	\$ 3,211			

Descriptors*	
Social Media	\$ 69,950
Virtual Currency	\$ -

^{*}These descriptors are used by the IC3 for tracking purposes only and are only available after another crime type has been selected.

Rhode Island continued

Crime Type by Subject Count					
Crime Type	Subject Count	Crime Type	Subject Count		
Non-Payment/Non-Delivery	69	Government Impersonation	3		
Employment	32	IPR/Copyright and Counterfeit	2		
419/Overpayment	27	Lottery/Sweepstakes	2		
Auction	25	Charity	1		
Harassment/Threats of Violence	17	Civil Matter	1		
Identity Theft	16	Investment	1		
Real Estate/Rental	15	Malware/Scareware	1		
Advanced Fee	13	Corporate Data Breach	0		
Personal Data Breach	11	Crimes Against Children	0		
Confidence Fraud/Romance	9	Criminal Forums	0		
Credit Card Fraud	8	Denial of Service	0		
Business Email Compromise	6	Gambling	0		
Extortion	6	Hacktivist	0		
Misrepresentation	6	Health Care Related	0		
Phishing/Vishing/Smishing/Pharming	6	Ransomware	0		
No Lead Value	5	Terrorism	0		
Re-shipping	5	Virus	0		
Other	4				

Descriptors*	
Social Media	10
Virtual Currency	0

^{*}These descriptors are used by the IC3 for tracking purposes only and are only available after another crime type has been selected.

Rhode Island continued

Crime Type by Loss (Subject Location)				
Crime Type	Loss Amount	Crime Type	Loss Amount	
Identity Theft	\$ 511,046	Malware/Scareware	\$ 320	
Employment	\$ 122,022	Charity	\$ -	
Non-Payment/Non-Delivery	\$ 118,788	Extortion	\$ -	
Business Email Compromise	\$ 68,500	Government Impersonation	\$ -	
Confidence Fraud/Romance	\$ 62,934	IPR/Copyright and Counterfeit	\$ -	
Personal Data Breach	\$ 55,389	No Lead Value	\$ -	
Re-shipping	\$ 54,676	Phishing/Vishing/Smishing/Pharming	\$ -	
Auction	\$ 44,969	Corporate Data Breach	\$ -	
Misrepresentation	\$ 23,782	Crimes Against Children	\$ -	
Credit Card Fraud	\$ 16,942	Criminal Forums	\$ -	
419/Overpayment	\$ 13,157	Denial of Service	\$ -	
Advanced Fee	\$ 9,944	Gambling	\$ -	
Real Estate/Rental	\$ 6,734	Hacktivist	\$ -	
Harassment/Threats of Violence	\$ 6,450	Health Care Related	\$ -	
Lottery/Sweepstakes	\$ 4,428	Ransomware	\$ -	
Civil Matter	\$ 3,500	Terrorism	\$ -	
Investment	\$ 999	Virus	\$ -	
Other	\$ 721			

Descriptors*	
Social Media	\$ 3,616
Virtual Currency	\$ -

^{*}These descriptors are used by the IC3 for tracking purposes only and are only available after another crime type has been selected.

South Carolina

Victim Demographics						
Age Range	Male Count	Male Loss	Female Count	Female Loss	Total Count	Total Loss
Under 20	54	\$ 40,189	57	\$ 32,638	111	\$ 72,827
20 - 29	204	\$ 146,147	276	\$ 190,870	480	\$ 337,017
30 - 39	257	\$ 408,446	297	\$ 1,102,495	554	\$ 1,510,941
40 - 49	265	\$ 5,518,098	393	\$ 867,666	658	\$ 6,385,764
50 - 59	271	\$ 1,483,998	330	\$ 1,850,847	601	\$ 3,334,846
Above 60	368	\$ 726,115	327	\$ 1,808,983	695	\$ 2,535,098
Totals	1,419	\$ 8,322,994	1,680	\$ 5,853,499	3,099	\$ 14,176,493

Crime Type by Victim Count					
Victim Count	Crime Type	Victim Count			
754	Misrepresentation	46			
354	Malware/Scareware	34			
235	Ransomware	31			
230	Re-shipping	24			
223	Corporate Data Breach	16			
221	Denial of Service	13			
208	Investment	13			
202	Civil Matter	11			
186	IPR/Copyright and Counterfeit	10			
182	Crimes Against Children	9			
173	Virus	9			
167	Terrorism	8			
150	Charity	6			
145	Health Care Related	6			
119	Gambling	1			
74	Criminal Forums	0			
71	Hacktivist	0			
54					
	Victim Count 754 354 235 230 223 221 208 202 186 182 173 167 150 145 119 74 71	Victim Count Total Misrepresentation Malware/Scareware Reshipping Corporate Data Breach Denial of Service Investment Crimes Against Children Virus Terrorism Charity Health Care Related Take Investment Crime Type Misrepresentation Malware/Scareware Reshipping Corporate Data Breach Denial of Service Investment Civil Matter Investment Crimes Against Children Virus Terrorism Charity Health Care Related The Gambling Criminal Forums The Macktivist			

Descriptors*		
Social Media	233	*These
Virtual Currency	17	only d been

e descriptors are used by the IC3 for tracking purposes and are only available after another crime type has selected.

South Carolina continued

Crime Type by Loss (Victim Location)				
Crime Type	Loss Amount	Crime Type	Loss Amount	
Business Email Compromise	\$ 6,731,724	Civil Matter	\$ 87,458	
Confidence Fraud/Romance	\$ 3,320,425	Denial of Service	\$ 70,250	
Non-Payment/Non-Delivery	\$ 1,960,107	Re-shipping	\$ 57,113	
Identity Theft	\$ 481,021	Extortion	\$ 42,765	
Government Impersonation	\$ 372,987	Phishing/Vishing/Smishing/Pharming	\$ 27,298	
Advanced Fee	\$ 352,110	Malware/Scareware	\$ 15,860	
Personal Data Breach	\$ 325,897	Ransomware	\$ 10,810	
419/Overpayment	\$ 293,102	Virus	\$ 8,280	
Employment	\$ 251,813	Terrorism	\$ 8,000	
Credit Card Fraud	\$ 238,405	Charity	\$ 6,545	
Auction	\$ 227,538	Gambling	\$ 5,500	
Other	\$ 207,190	IPR/Copyright and Counterfeit	\$ 3,052	
Investment	\$ 145,515	Health Care Related	\$ 111	
Real Estate/Rental	\$ 143,967	Crimes Against Children	\$ 89	
Misrepresentation	\$ 132,156	No Lead Value	\$ -	
Harassment/Threats of Violence	\$ 117,822	Criminal Forums	\$ -	
Corporate Data Breach	\$ 116,550	Hacktivist	\$ -	
Lottery/Sweepstakes	\$ 114,631			

Descriptors*	
Social Media	\$ 1,410,777
Virtual Currency	\$ 96,992

^{*}These descriptors are used by the IC3 for tracking purposes only and are only available after another crime type has been selected.

South Carolina continued

Crime Type by Subject Count					
Crime Type	Subject Count	Crime Type	Subject Count		
Non-Payment/Non-Delivery	518	Malware/Scareware	21		
Auction	157	Civil Matter	12		
Advanced Fee	113	Corporate Data Breach	9		
Personal Data Breach	83	Government Impersonation	9		
419/Overpayment	79	Crimes Against Children	4		
Harassment/Threats of Violence	70	Denial of Service	4		
Identity Theft	70	Investment	4		
Extortion	64	IPR/Copyright and Counterfeit	3		
Real Estate/Rental	63	Ransomware	3		
Confidence Fraud/Romance	56	Health Care Related	2		
Credit Card Fraud	51	Re-shipping	2		
Other	44	Virus	2		
No Lead Value	36	Charity	1		
Phishing/Vishing/Smishing/Pharming	36	Terrorism	1		
Business Email Compromise	33	Criminal Forums	0		
Employment	31	Gambling	0		
Misrepresentation	24	Hacktivist	0		
Lottery/Sweepstakes	21				

Descriptors*	
Social Media	91
Virtual Currency	0

^{*}These descriptors are used by the IC3 for tracking purposes only and are only available after another crime type has been selected.

South Carolina continued

Crime Type by Loss (Subject Location)				
Crime Type	Loss Amount	Crime Type	Loss Amount	
Non-Payment/Non-Delivery	\$ 1,062,393	Employment	\$ 19,664	
Real Estate/Rental	\$ 895,361	Malware/Scareware	\$ 18,628	
Confidence Fraud/Romance	\$ 796,853	Extortion	\$ 18,177	
Personal Data Breach	\$ 654,308	Phishing/Vishing/Smishing/Pharming	\$ 14,065	
Business Email Compromise	\$ 514,859	Terrorism	\$ 8,000	
Civil Matter	\$ 400,904	Ransomware	\$ 3,499	
Harassment/Threats of Violence	\$ 376,432	Re-shipping	\$ 2,200	
Advanced Fee	\$ 203,455	Investment	\$ 2,045	
419/Overpayment	\$ 197,664	IPR/Copyright and Counterfeit	\$ 525	
Identity Theft	\$ 156,107	Virus	\$ 500	
Auction	\$ 119,376	Charity	\$ 190	
Other	\$ 108,017	Health Care Related	\$ 65	
Government Impersonation	\$ 91,273	Crimes Against Children	\$ -	
Lottery/Sweepstakes	\$ 62,403	No Lead Value	\$ -	
Denial of Service	\$ 53,400	Criminal Forums	\$ -	
Corporate Data Breach	\$ 51,600	Gambling	\$ -	
Misrepresentation	\$ 47,557	Hacktivist	\$ -	
Credit Card Fraud	\$ 39,815			

Descriptors*	
Social Media	\$ 547,805
Virtual Currency	\$ -

^{*}These descriptors are used by the IC3 for tracking purposes only and are only available after another crime type has been selected.

South Dakota

Victim Demographics						
Age Range	Male Count	Male Loss	Female Count	Female Loss	Total Count	Total Loss
Under 20	13	\$ 5,062	9	\$ 5,000	22	\$ 10,062
20 - 29	22	\$ 12,231	44	\$ 38,305	66	\$ 50,535
30 - 39	41	\$ 112,250	28	\$ 20,596	69	\$ 132,846
40 - 49	43	\$ 18,682	40	\$ 191,101	83	\$ 209,782
50 - 59	31	\$ 45,799	40	\$ 16,204	71	\$ 62,003
Above 60	38	\$ 1,190,348	37	\$ 77,669	75	\$ 1,268,017
Totals	188	\$ 1,384,371	198	\$ 348,874	386	\$ 1,733,244

Crime Type by Victim Count				
Crime Type	Victim Count	Crime Type	Victim Count	
Non-Payment/Non-Delivery	98	No Lead Value	7	
419/Overpayment	48	Malware/Scareware	6	
Identity Theft	32	Crimes Against Children	3	
Extortion	29	Investment	3	
Advanced Fee	28	Ransomware	3	
Personal Data Breach	26	Corporate Data Breach	2	
Auction	25	IPR/Copyright and Counterfeit	2	
Other	23	Charity	1	
Real Estate/Rental	21	Civil Matter	1	
Confidence Fraud/Romance	20	Virus	1	
Employment	18	Criminal Forums	0	
Government Impersonation	18	Denial of Service	0	
Phishing/Vishing/Smishing/Pharming	17	Gambling	0	
Credit Card Fraud	16	Hacktivist	0	
Harassment/Threats of Violence	16	Health Care Related	0	
Lottery/Sweepstakes	9	Re-shipping	0	
Business Email Compromise	7	Terrorism	0	
Misrepresentation	7			

Descriptors*		
Social Media	233	*These descriptors
Virtual Currency	17	only and are only been selected.

rs are used by the IC3 for tracking purposes ly available after another crime type has

South Dakota continued

Crime Type by Loss (Victim Location)				
Crime Type	Loss Amount	Crime Type	Loss Amount	
419/Overpayment	\$ 868,042	Government Impersonation	\$ 1,678	
Employment	\$ 709,751	Ransomware	\$ 300	
Advanced Fee	\$ 237,201	Harassment/Threats of Violence	\$ 135	
Other	\$ 220,425	Charity	\$ -	
Confidence Fraud/Romance	\$ 164,410	Civil Matter	\$ -	
Non-Payment/Non-Delivery	\$ 135,436	Crimes Against Children	\$ -	
Personal Data Breach	\$ 98,680	Malware/Scareware	\$ -	
Business Email Compromise	\$ 87,363	No Lead Value	\$ -	
Lottery/Sweepstakes	\$ 77,700	Phishing/Vishing/Smishing/Pharming	\$ -	
Auction	\$ 54,737	Virus	\$ -	
Misrepresentation	\$ 34,758	Criminal Forums	\$ -	
Identity Theft	\$ 28,600	Denial of Service	\$ -	
IPR/Copyright and Counterfeit	\$ 6,767	Gambling	\$ -	
Corporate Data Breach	\$ 6,300	Hacktivist	\$ -	
Credit Card Fraud	\$ 5,733	Health Care Related	\$ -	
Real Estate/Rental	\$ 5,450	Re-shipping	\$ -	
Investment	\$ 4,015	Terrorism	\$ -	
Extortion	\$ 2,530			

Descriptors*	
Social Media	\$ 34,200
Virtual Currency	\$ -

^{*}These descriptors are used by the IC3 for tracking purposes only and are only available after another crime type has been selected.

South Dakota continued

Crime Type by Subject Count				
Crime Type	Subject Count	Crime Type	Subject Count	
Non-Payment/Non-Delivery	36	Civil Matter	1	
419/Overpayment	25	IPR/Copyright and Counterfeit	1	
Identity Theft	24	Investment	1	
Real Estate/Rental	15	Charity	0	
Credit Card Fraud	12	Crimes Against Children	0	
Confidence Fraud/Romance	9	Criminal Forums	0	
Advanced Fee	8	Denial of Service	0	
Business Email Compromise	8	Gambling	0	
Auction	7	Hacktivist	0	
Employment	6	Health Care Related	0	
Extortion	6	Lottery/Sweepstakes	0	
Harassment/Threats of Violence	6	Malware/Scareware	0	
Personal Data Breach	5	Phishing/Vishing/Smishing/Pharming	0	
No Lead Value	4	Ransomware	0	
Other	4	Re-shipping	0	
Government Impersonation	3	Terrorism	0	
Misrepresentation	3	Virus	0	
Corporate Data Breach	2			

Descriptors*		
Social Media	6	*7
Virtual Currency	1	Ŀ

These descriptors are used by the IC3 for tracking purposes only and are only available after another crime type has been selected.

South Dakota continued

Crime Type by Loss	(Subject Location)	
Loss Amount	Crime Type	Loss Amount
\$ 107,624	Harassment/Threats of Violence	\$ -
\$ 81,294	IPR/Copyright and Counterfeit	\$ -
\$ 70,000	No Lead Value	\$ -
\$ 53,010	Charity	\$ -
\$ 33,780	Crimes Against Children	\$ -
\$ 30,564	Criminal Forums	\$ -
\$ 25,092	Denial of Service	\$ -
\$ 13,271	Gambling	\$ -
\$ 9,762	Hacktivist	\$ -
\$ 8,558	Health Care Related	\$ -
\$ 4,900	Lottery/Sweepstakes	\$ -
\$ 4,019	Malware/Scareware	\$ -
\$ 3,989	Phishing/Vishing/Smishing/Pharming	\$ -
\$ 3,000	Ransomware	\$ -
\$ 1,900	Re-shipping	\$ -
\$ 1,827	Terrorism	\$ -
\$ 810	Virus	\$ -
\$ 100		
	\$ 107,624 \$ 81,294 \$ 70,000 \$ 53,010 \$ 33,780 \$ 30,564 \$ 25,092 \$ 13,271 \$ 9,762 \$ 8,558 \$ 4,900 \$ 4,019 \$ 3,989 \$ 3,000 \$ 1,900 \$ 1,827 \$ 810	\$ 107,624 Harassment/Threats of Violence \$ 81,294 IPR/Copyright and Counterfeit \$ 70,000 No Lead Value \$ 53,010 Charity \$ 33,780 Crimes Against Children \$ 30,564 Criminal Forums \$ 25,092 Denial of Service \$ 13,271 Gambling \$ 9,762 Hacktivist \$ 8,558 Health Care Related \$ 4,900 Lottery/Sweepstakes \$ 4,019 Malware/Scareware \$ 3,989 Phishing/Vishing/Smishing/Pharming \$ 3,000 Ransomware \$ 1,900 Re-shipping \$ 1,827 Terrorism \$ 810 Virus

Descriptors*	
Social Media	\$ 72,450
Virtual Currency	\$ 7,662

^{*}These descriptors are used by the IC3 for tracking purposes only and are only available after another crime type has been selected.

Tennessee

Victim Demographics						
Age Range	Male Count	Male Loss	Female Count	Female Loss	Total Count	Total Loss
Under 20	55	\$ 14,929	60	\$ 26,346	115	\$ 41,275
20 - 29	320	\$ 192,792	359	\$ 169,670	679	\$ 362,462
30 - 39	368	\$ 408,905	433	\$ 594,464	801	\$ 1,003,370
40 - 49	445	\$ 1,630,532	484	\$ 751,665	929	\$ 2,382,197
50 - 59	445	\$ 2,795,031	492	\$ 874,643	937	\$ 3,669,674
Above 60	530	\$ 2,153,011	580	\$ 1,596,896	1,110	\$ 3,749,907
Totals	2,163	\$ 7,195,200	2,408	\$ 4,013,685	4,571	\$ 11,208,885

	Crime Type by	Victim Count	
Crime Type	Victim Count	Crime Type	Victim Count
Non-Payment/Non-Delivery	1020	Misrepresentation	84
419/Overpayment	523	Malware/Scareware	47
Extortion	445	Corporate Data Breach	37
Identity Theft	363	Ransomware	29
Government Impersonation	346	IPR/Copyright and Counterfeit	21
Advanced Fee	330	Investment	20
Auction	296	Civil Matter	19
Other	288	Denial of Service	16
Personal Data Breach	272	Crimes Against Children	15
Harassment/Threats of Violence	267	Re-shipping	13
Employment	261	Virus	10
Credit Card Fraud	257	Health Care Related	5
Phishing/Vishing/Smishing/Pharming	240	Terrorism	4
Confidence Fraud/Romance	180	Charity	3
Real Estate/Rental	153	Gambling	3
Lottery/Sweepstakes	125	Criminal Forums	0
No Lead Value	114	Hacktivist	0
Business Email Compromise	95		

Descriptors*		
Social Media	353	
Virtual Currency	21	

^{*}These descriptors are used by the IC3 for tracking purposes only and are only available after another crime type has been selected.



Crime Type by Loss (Victim Location)					
Crime Type	Loss Amount	Crime Type	Loss Amount		
Business Email Compromise	\$ 3,461,633	Government Impersonation	\$ 100,517		
Confidence Fraud/Romance	\$ 1,764,890	Corporate Data Breach	\$ 86,381		
Non-Payment/Non-Delivery	\$ 1,403,151	Misrepresentation	\$ 56,944		
Advanced Fee	\$ 1,189,567	Phishing/Vishing/Smishing/Pharming	\$ 35,280		
Malware/Scareware	\$ 894,370	Civil Matter	\$ 19,754		
Identity Theft	\$ 786,931	Virus	\$ 11,882		
Lottery/Sweepstakes	\$ 761,068	Charity	\$ 10,200		
Credit Card Fraud	\$ 517,325	Denial of Service	\$ 10,000		
419/Overpayment	\$ 468,625	IPR/Copyright and Counterfeit	\$ 8,589		
Employment	\$ 385,811	Health Care Related	\$ 6,500		
Real Estate/Rental	\$ 384,652	Ransomware	\$ 1,512		
Investment	\$ 352,041	Gambling	\$ 305		
Other	\$ 310,011	Crimes Against Children	\$ 270		
Auction	\$ 248,322	No Lead Value	\$ -		
Extortion	\$ 200,499	Terrorism	\$ -		
Harassment/Threats of Violence	\$ 175,748	Criminal Forums	\$ -		
Personal Data Breach	\$ 155,354	Hacktivist	\$ -		
Re-shipping	\$ 109,431				

Descriptors*	
Social Media	\$ 1,060,582
Virtual Currency	\$ 1,982

^{*}These descriptors are used by the IC3 for tracking purposes only and are only available after another crime type has been selected.

Tennessee continued

Crime Type by Subject Count					
Crime Type	Subject Count	Crime Type	Subject Count		
Non-Payment/Non-Delivery	536	Re-shipping	15		
419/Overpayment	202	Government Impersonation	14		
Auction	164	Civil Matter	13		
Employment	155	IPR/Copyright and Counterfeit	11		
Harassment/Threats of Violence	106	Corporate Data Breach	10		
Credit Card Fraud	89	Denial of Service	8		
Identity Theft	87	Charity	6		
Real Estate/Rental	75	Malware/Scareware	4		
Personal Data Breach	73	Crimes Against Children	3		
Advanced Fee	70	Investment	3		
Other	60	Virus	2		
Confidence Fraud/Romance	57	Hacktivist	1		
No Lead Value	47	Health Care Related	1		
Business Email Compromise	43	Terrorism	1		
Extortion	36	Criminal Forums	0		
Phishing/Vishing/Smishing/Pharming	36	Gambling	0		
Misrepresentation	34	Ransomware	0		
Lottery/Sweepstakes	21				

Descriptors*	
Social Media	128
Virtual Currency	1

^{*}These descriptors are used by the IC3 for tracking purposes only and are only available after another crime type has been selected.

Tennessee continued

Crime Type by Loss (Subject Location)					
Crime Type	Loss Amount	Crime Type	Loss Amount		
Non-Payment/Non-Delivery	\$ 1,009,601	Government Impersonation	\$ 19,466		
Business Email Compromise	\$ 693,647	Investment	\$ 15,000		
Confidence Fraud/Romance	\$ 622,866	Lottery/Sweepstakes	\$ 14,872		
419/Overpayment	\$ 417,105	Charity	\$ 13,030		
Advanced Fee	\$ 390,334	IPR/Copyright and Counterfeit	\$ 11,565		
Real Estate/Rental	\$ 335,669	Harassment/Threats of Violence	\$ 7,000		
Identity Theft	\$ 315,224	Re-shipping	\$ 5,831		
Auction	\$ 258,690	Virus	\$ 2,100		
Employment	\$ 228,260	Phishing/Vishing/Smishing/Pharming	\$ 60		
Credit Card Fraud	\$ 124,426	Crimes Against Children	\$ -		
Extortion	\$ 115,034	Hacktivist	\$ -		
Corporate Data Breach	\$ 80,700	Health Care Related	\$ -		
Denial of Service	\$ 60,000	No Lead Value	\$ -		
Personal Data Breach	\$ 51,668	Terrorism	\$ -		
Malware/Scareware	\$ 50,009	Criminal Forums	\$ -		
Other	\$ 46,800	Gambling	\$ -		
Misrepresentation	\$ 35,884	Ransomware	\$ -		
Civil Matter	\$ 27,354				

Descriptors*	
Social Media	\$ 213,319
Virtual Currency	\$ -

^{*}These descriptors are used by the IC3 for tracking purposes only and are only available after another crime type has been selected.



Victim Demographics						
Age Range	Male Count	Male Loss	Female Count	Female Loss	Total Count	Total Loss
Under 20	360	\$ 344,704	270	\$ 190,164	630	\$ 534,868
20 - 29	1,549	\$ 2,914,245	1,619	\$ 1,389,323	3,168	\$ 4,303,569
30 - 39	1,975	\$ 9,180,808	2,085	\$ 2,453,518	4,060	\$ 11,634,326
40 - 49	1,856	\$ 10,041,704	1,790	\$ 6,049,401	3,646	\$ 16,091,105
50 - 59	1,790	\$ 5,880,934	1,856	\$ 8,583,097	3,646	\$ 14,464,031
Above 60	1,834	\$ 9,556,294	1,408	\$ 6,392,267	3,242	\$ 15,948,561
Totals	9,364	\$ 37,918,689	9,028	\$ 25,057,770	18,392	\$ 62,976,459

Crime Type by Victim Count						
Crime Type	Victim Count	Crime Type	Victim Count			
Non-Payment/Non-Delivery	4620	Misrepresentation	310			
419/Overpayment	2193	Malware/Scareware	213			
Employment	1531	Corporate Data Breach	149			
Identity Theft	1497	Ransomware	149			
Auction	1378	IPR/Copyright and Counterfeit	103			
Personal Data Breach	1277	Re-shipping	95			
Extortion	1184	Crimes Against Children	87			
Other	1156	Investment	80			
Advanced Fee	1107	Denial of Service	71			
Credit Card Fraud	938	Civil Matter	61			
Phishing/Vishing/Smishing/Pharming	930	Virus	54			
Harassment/Threats of Violence	912	Charity	38			
Confidence Fraud/Romance	795	Health Care Related	23			
Government Impersonation	694	Terrorism	22			
Real Estate/Rental	664	Hacktivist	12			
Business Email Compromise	575	Gambling	5			
No Lead Value	422	Criminal Forums	3			
Lottery/Sweepstakes	364					

Descriptors*		
Social Media	1300	*These descrip
Virtual Currency	133	only and are been selected

iptors are used by the IC3 for tracking purposes only available after another crime type has ed.



Crime Type by Loss (Victim Location)					
Crime Type	Loss Amount	Crime Type	Loss Amount		
Confidence Fraud/Romance	\$ 14,723,168	Government Impersonation	\$ 670,969		
Business Email Compromise	\$ 11,106,779	Phishing/Vishing/Smishing/Pharming	\$ 605,901		
Non-Payment/Non-Delivery	\$ 8,843,362	Civil Matter	\$ 534,447		
Other	\$ 6,201,222	Denial of Service	\$ 427,707		
419/Overpayment	\$ 4,825,291	Misrepresentation	\$ 347,727		
Employment	\$ 4,161,194	IPR/Copyright and Counterfeit	\$ 218,208		
Personal Data Breach	\$ 2,906,956	Malware/Scareware	\$ 78,623		
Investment	\$ 2,786,853	Health Care Related	\$ 43,480		
Advanced Fee	\$ 2,709,060	Ransomware	\$ 36,632		
Real Estate/Rental	\$ 2,647,325	Gambling	\$ 30,602		
Identity Theft	\$ 2,434,796	Virus	\$ 16,375		
Credit Card Fraud	\$ 1,823,726	Charity	\$ 5,649		
Lottery/Sweepstakes	\$ 1,503,817	Terrorism	\$ 3,501		
Harassment/Threats of Violence	\$ 1,440,992	Crimes Against Children	\$ 794		
Auction	\$ 1,397,795	Hacktivist	\$ 100		
Extortion	\$ 1,298,454	Criminal Forums	\$ 34		
Re-shipping	\$ 1,206,391	No Lead Value	\$ -		
Corporate Data Breach	\$ 811,124				

Descriptors*	
Social Media	\$ 6,267,853
Virtual Currency	\$ 278,887

^{*}These descriptors are used by the IC3 for tracking purposes only and are only available after another crime type has been selected.



Crime Type by Subject Count					
Crime Type	Subject Count	Crime Type	Subject Count		
Non-Payment/Non-Delivery	2317	Lottery/Sweepstakes	124		
419/Overpayment	1300	Corporate Data Breach	58		
Auction	655	IPR/Copyright and Counterfeit	55		
Employment	636	Civil Matter	51		
Credit Card Fraud	635	Malware/Scareware	50		
Advanced Fee	619	Investment	47		
Personal Data Breach	596	Denial of Service	25		
Identity Theft	547	Re-shipping	22		
Confidence Fraud/Romance	539	Crimes Against Children	20		
Other	500	Virus	18		
Harassment/Threats of Violence	493	Charity	17		
Real Estate/Rental	464	Ransomware	15		
Extortion	301	Health Care Related	10		
Phishing/Vishing/Smishing/Pharming	256	Terrorism	9		
No Lead Value	253	Hacktivist	4		
Business Email Compromise	248	Criminal Forums	1		
Misrepresentation	200	Gambling	1		
Government Impersonation	157				

Descriptors*	
Social Media	703
Virtual Currency	13

^{*}These descriptors are used by the IC3 for tracking purposes only and are only available after another crime type has been selected.



Crime Type by Loss (Subject Location)					
Crime Type	Loss Amount	Crime Type	Loss Amount		
Confidence Fraud/Romance	\$ 11,073,429	Extortion	\$ 344,333		
Business Email Compromise	\$ 6,828,268	Lottery/Sweepstakes	\$ 255,035		
Non-Payment/Non-Delivery	\$ 6,011,010	Denial of Service	\$ 206,409		
Real Estate/Rental	\$ 2,868,410	IPR/Copyright and Counterfeit	\$ 157,553		
Identity Theft	\$ 2,026,201	Re-shipping	\$ 147,051		
Investment	\$ 2,024,076	Phishing/Vishing/Smishing/Pharming	\$ 130,587		
Other	\$ 1,978,280	Health Care Related	\$ 89,604		
419/Overpayment	\$ 1,725,490	Malware/Scareware	\$ 29,191		
Personal Data Breach	\$ 1,724,781	Gambling	\$ 20,982		
Employment	\$ 1,410,860	Virus	\$ 20,493		
Advanced Fee	\$ 1,149,099	Charity	\$ 14,870		
Credit Card Fraud	\$ 886,665	Ransomware	\$ 3,282		
Auction	\$ 628,127	Crimes Against Children	\$ 150		
Harassment/Threats of Violence	\$ 512,791	Criminal Forums	\$ 34		
Corporate Data Breach	\$ 445,968	Hacktivist	\$ -		
Misrepresentation	\$ 417,596	No Lead Value	\$ -		
Government Impersonation	\$ 413,345	Terrorism	\$ -		
Civil Matter	\$ 393,460				

Descriptors*	
Social Media	\$ 5,506,687
Virtual Currency	\$ 60,331

^{*}These descriptors are used by the IC3 for tracking purposes only and are only available after another crime type has been selected.



Victim Demographics						
Age Range	Male Count	Male Loss	Female Count	Female Loss	Total Count	Total Loss
Under 20	31	\$ 9,463	37	\$ 32,571	68	\$ 42,034
20 - 29	220	\$ 300,480	175	\$ 234,703	395	\$ 535,183
30 - 39	230	\$ 417,866	184	\$ 177,611	414	\$ 595,477
40 - 49	204	\$ 741,429	169	\$ 371,567	373	\$ 1,112,996
50 - 59	181	\$ 826,261	160	\$ 735,238	341	\$ 1,561,499
Above 60	211	\$ 1,698,331	145	\$ 955,337	356	\$ 2,653,668
Totals	1,077	\$ 3,993,829	870	\$ 2,507,027	1,947	\$ 6,500,856

Crime Type by Victim Count						
Crime Type	Victim Count	Crime Type	Victim Count			
Non-Payment/Non-Delivery	416	Misrepresentation	27			
419/Overpayment	269	No Lead Value	26			
Identity Theft	143	Corporate Data Breach	23			
Personal Data Breach	142	Ransomware	19			
Extortion	140	Civil Matter	9			
Advanced Fee	135	Investment	8			
Employment	121	Crimes Against Children	6			
Auction	119	IPR/Copyright and Counterfeit	6			
Phishing/Vishing/Smishing/Pharming	118	Virus	6			
Credit Card Fraud	111	Denial of Service	4			
Other	102	Charity	3			
Confidence Fraud/Romance	98	Health Care Related	3			
Real Estate/Rental	98	Re-shipping	3			
Harassment/Threats of Violence	97	Hacktivist	1			
Government Impersonation	90	Criminal Forums	0			
Business Email Compromise	82	Gambling	0			
Lottery/Sweepstakes	37	Terrorism	0			
Malware/Scareware	30					

Descriptors*		
Social Media	128	*These desc
Virtual Currency	17	only and a been selec

scriptors are used by the IC3 for tracking purposes are only available after another crime type has cted.



ime Type by Los	ss (Victim Location)	
Loss Amount	Crime Type	Loss Amount
\$ 1,441,727	Extortion	\$ 51,427
\$ 792,618	Misrepresentation	\$ 41,689
\$ 706,552	IPR/Copyright and Counterfeit	\$ 36,150
\$ 651,347	Harassment/Threats of Violence	\$ 21,635
\$ 646,068	Phishing/Vishing/Smishing/Pharming	\$ 21,524
\$ 595,488	Ransomware	\$ 19,125
\$ 566,750	Virus	\$ 10,000
\$ 409,084	Health Care Related	\$ 4,355
\$ 327,856	Malware/Scareware	\$ 3,477
\$ 320,195	Charity	\$ -
\$ 291,336	Crimes Against Children	\$ -
\$ 166,232	Denial of Service	\$ -
\$ 143,241	Hacktivist	\$ -
\$ 138,654	No Lead Value	\$ -
\$ 123,523	Criminal Forums	\$ -
\$ 105,450	Gambling	\$ -
\$ 95,084	Terrorism	\$ -
\$ 56,998		
	\$ 1,441,727 \$ 792,618 \$ 706,552 \$ 651,347 \$ 646,068 \$ 595,488 \$ 566,750 \$ 409,084 \$ 327,856 \$ 320,195 \$ 291,336 \$ 166,232 \$ 143,241 \$ 138,654 \$ 123,523 \$ 105,450 \$ 95,084	\$ 1,441,727 Extortion \$ 792,618 Misrepresentation \$ 706,552 IPR/Copyright and Counterfeit \$ 651,347 Harassment/Threats of Violence \$ 646,068 Phishing/Vishing/Smishing/Pharming \$ 595,488 Ransomware \$ 566,750 Virus \$ 409,084 Health Care Related \$ 327,856 Malware/Scareware \$ 320,195 Charity \$ 291,336 Crimes Against Children \$ 166,232 Denial of Service \$ 143,241 Hacktivist \$ 138,654 No Lead Value \$ 123,523 Criminal Forums \$ 105,450 Gambling \$ 95,084 Terrorism

Descriptors*	
Social Media	\$ 395,159
Virtual Currency	\$ 22,825

^{*}These descriptors are used by the IC3 for tracking purposes only and are only available after another crime type has been selected.



Crime Type by Subject Count					
Crime Type	Subject Count	Crime Type	Subject Count		
Non-Payment/Non-Delivery	561	Government Impersonation	14		
Auction	87	Civil Matter	13		
Credit Card Fraud	79	Malware/Scareware	12		
Identity Theft	67	Lottery/Sweepstakes	10		
Other	64	Corporate Data Breach	9		
Advanced Fee	62	Virus	9		
419/Overpayment	56	Gambling	6		
Personal Data Breach	53	Health Care Related	5		
Phishing/Vishing/Smishing/Pharming	46	Crimes Against Children	4		
Harassment/Threats of Violence	40	Denial of Service	4		
Real Estate/Rental	40	IPR/Copyright and Counterfeit	3		
Employment	39	Ransomware	2		
Misrepresentation	34	Re-shipping	2		
Confidence Fraud/Romance	32	Charity	1		
Extortion	28	Criminal Forums	0		
No Lead Value	27	Hacktivist	0		
Investment	16	Terrorism	0		
Business Email Compromise	15				

Descriptors*	
Social Media	43
Virtual Currency	2

^{*}These descriptors are used by the IC3 for tracking purposes only and are only available after another crime type has been selected.



(Crime Type by Lo	ss (Subject Location)	
Crime Type	Loss Amount	Crime Type	Loss Amount
Non-Payment/Non-Delivery	\$ 1,783,173	Harassment/Threats of Violence	\$ 10,840
Confidence Fraud/Romance	\$ 1,274,569	Re-shipping	\$ 10,000
Business Email Compromise	\$ 522,904	Lottery/Sweepstakes	\$ 5,804
Real Estate/Rental	\$ 520,312	Gambling	\$ 5,762
Phishing/Vishing/Smishing/Pharming	\$ 356,022	Virus	\$ 5,724
Investment	\$ 315,783	Government Impersonation	\$ 5,246
Credit Card Fraud	\$ 285,151	Malware/Scareware	\$ 3,220
Employment	\$ 210,038	Extortion	\$ 2,775
Auction	\$ 157,620	Health Care Related	\$ 928
Misrepresentation	\$ 135,480	Ransomware	\$ 400
Advanced Fee	\$ 131,079	Denial of Service	\$ 150
Identity Theft	\$ 127,403	Charity	\$ -
Other	\$ 98,227	Crimes Against Children	\$ -
419/Overpayment	\$ 73,428	No Lead Value	\$ -
Corporate Data Breach	\$ 37,000	Criminal Forums	\$ -
IPR/Copyright and Counterfeit	\$ 35,000	Hacktivist	\$ -
Civil Matter	\$ 18,049	Terrorism	\$ -
Personal Data Breach	\$ 11,426		

Descriptors*	
Social Media	\$ 150,516
Virtual Currency	\$ 45,000

^{*}These descriptors are used by the IC3 for tracking purposes only and are only available after another crime type has been selected.



Victim Demographics						
Age Range	Male Count	Male Loss	Female Count	Female Loss	Total Count	Total Loss
Under 20	3	\$ -	6	\$ 580	9	\$ 580
20 - 29	30	\$ 13,880	29	\$ 7,892	59	\$ 21,772
30 - 39	33	\$ 188,702	25	\$ 54,160	58	\$ 242,862
40 - 49	30	\$ 27,048	35	\$ 70,823	65	\$ 97,871
50 - 59	35	\$ 25,552	56	\$ 18,522	91	\$ 44,074
Above 60	61	\$ 124,512	39	\$ 124,959	100	\$ 249,472
Totals	192	\$ 379,695	190	\$ 276,936	382	\$ 656,631

Crime TypeVictim CountCrime TypeVictimNon-Payment/Non-Delivery93Denial of Service419/Overpayment44MisrepresentationAdvanced Fee35Corporate Data BreachAuction34Crimes Against ChildrenPersonal Data Breach31Malware/ScarewareIdentity Theft27RansomwareReal Estate/Rental27IPR/Copyright and Counterfeit	Crime Type by Victim Count			
419/Overpayment44MisrepresentationAdvanced Fee35Corporate Data BreachAuction34Crimes Against ChildrenPersonal Data Breach31Malware/ScarewareIdentity Theft27Ransomware	ount			
Advanced Fee 35 Corporate Data Breach Auction 34 Crimes Against Children Personal Data Breach 31 Malware/Scareware Identity Theft 27 Ransomware	4			
Auction 34 Crimes Against Children Personal Data Breach 31 Malware/Scareware Identity Theft 27 Ransomware	4			
Personal Data Breach 31 Malware/Scareware Identity Theft 27 Ransomware	3			
Identity Theft 27 Ransomware	3			
	3			
Real Estate/Rental 27 IPR/Copyright and Counterfeit	3			
	2			
Extortion 25 Investment	2			
Other 22 Civil Matter	1			
Phishing/Vishing/Smishing/Pharming 22 Charity	0			
Confidence Fraud/Romance 21 Criminal Forums	0			
Credit Card Fraud 21 Gambling	0			
Business Email Compromise 20 Hacktivist	0			
Employment 14 Health Care Related	0			
Government Impersonation 12 Re-shipping	0			
Harassment/Threats of Violence 12 Terrorism	0			
Lottery/Sweepstakes 7 Virus	0			
No Lead Value 7				

Descriptors*		
Social Media	19	*These descrip
Virtual Currency	4	only and are been selected

riptors are used by the IC3 for tracking purposes e only available after another crime type has ed.



	Crime Type by Lo	ss (Victim Location)	
Crime Type	Loss Amount	Crime Type	Loss Amount
Business Email Compromise	\$ 239,303	Crimes Against Children	\$ 400
Other	\$ 114,040	Extortion	\$ 100
Non-Payment/Non-Delivery	\$ 93,310	Government Impersonation	\$ 100
Advanced Fee	\$ 90,264	Civil Matter	\$ 50
419/Overpayment	\$ 64,809	Denial of Service	\$ 20
Identity Theft	\$ 56,126	IPR/Copyright and Counterfeit	\$ -
Auction	\$ 27,475	Investment	\$ -
Confidence Fraud/Romance	\$ 25,544	Malware/Scareware	\$ -
Credit Card Fraud	\$ 23,482	No Lead Value	\$ -
Real Estate/Rental	\$ 11,006	Charity	\$ -
Corporate Data Breach	\$ 11,000	Criminal Forums	\$ -
Employment	\$ 7,299	Gambling	\$ -
Lottery/Sweepstakes	\$ 6,078	Hacktivist	\$ -
Harassment/Threats of Violence	\$ 3,300	Health Care Related	\$ -
Personal Data Breach	\$ 2,036	Re-shipping	\$ -
Phishing/Vishing/Smishing/Pharming	\$ 1,459	Terrorism	\$ -
Misrepresentation	\$ 1,218	Virus	\$ -
Ransomware	\$ 549		

Descriptors*	
Social Media	\$ 9,578
Virtual Currency	\$ -

^{*}These descriptors are used by the IC3 for tracking purposes only and are only available after another crime type has been selected.



	Crime Type by	/ Subject Count	
Crime Type	Subject Count	Crime Type	Subject Count
Non-Payment/Non-Delivery	131	Investment	1
Auction	23	Lottery/Sweepstakes	1
Advanced Fee	14	Misrepresentation	1
419/Overpayment	11	Ransomware	1
Extortion	10	Charity	0
Employment	7	Corporate Data Breach	0
Harassment/Threats of Violence	7	Credit Card Fraud	0
Identity Theft	7	Crimes Against Children	0
Personal Data Breach	7	Criminal Forums	0
Other	6	Denial of Service	0
Phishing/Vishing/Smishing/Pharming	6	Gambling	0
Business Email Compromise	5	Hacktivist	0
Confidence Fraud/Romance	4	Health Care Related	0
Real Estate/Rental	4	Malware/Scareware	0
Government Impersonation	3	Re-shipping	0
IPR/Copyright and Counterfeit	3	Terrorism	0
No Lead Value	2	Virus	0
Civil Matter	1		

Descriptors*	
Social Media	10
Virtual Currency	0

^{*}These descriptors are used by the IC3 for tracking purposes only and are only available after another crime type has been selected.



Cri	me Type by Los	s (Subject Location)	
Crime Type	Loss Amount	Crime Type	Loss Amount
Personal Data Breach	\$ 271,200	Government Impersonation	\$ 100
Non-Payment/Non-Delivery	\$ 225,038	Civil Matter	\$ -
Investment	\$ 92,000	Lottery/Sweepstakes	\$ -
Auction	\$ 21,859	No Lead Value	\$ -
Advanced Fee	\$ 19,260	Charity	\$ -
419/Overpayment	\$ 12,996	Corporate Data Breach	\$ -
Business Email Compromise	\$ 10,214	Credit Card Fraud	\$ -
Real Estate/Rental	\$ 9,865	Crimes Against Children	\$ -
Identity Theft	\$ 5,909	Criminal Forums	\$ -
Employment	\$ 5,501	Denial of Service	\$ -
IPR/Copyright and Counterfeit	\$ 2,100	Gambling	\$ -
Extortion	\$ 2,001	Hacktivist	\$ -
Other	\$ 1,500	Health Care Related	\$ -
Confidence Fraud/Romance	\$ 1,417	Malware/Scareware	\$ -
Harassment/Threats of Violence	\$ 800	Re-shipping	\$ -
Ransomware	\$ 549	Terrorism	\$ -
Phishing/Vishing/Smishing/Pharming	\$ 500	Virus	\$ -
Misrepresentation	\$ 351		

Descriptors*	
Social Media	\$ 4,217
Virtual Currency	\$ -

^{*}These descriptors are used by the IC3 for tracking purposes only and are only available after another crime type has been selected.



Victim Demographics						
Age Range	Male Count	Male Loss	Female Count	Female Loss	Total Count	Total Loss
Under 20	134	\$ 54,154	105	\$ 52,340	239	\$ 106,494
20 - 29	562	\$ 787,536	778	\$ 431,748	1,340	\$ 1,219,284
30 - 39	691	\$ 1,456,218	791	\$ 1,089,953	1,482	\$ 2,546,170
40 - 49	707	\$ 2,727,746	707	\$ 1,727,738	1,414	\$ 4,455,484
50 - 59	816	\$ 3,956,045	763	\$ 2,596,653	1,579	\$ 6,552,698
Above 60	784	\$ 2,243,600	696	\$ 2,974,767	1,480	\$ 5,218,367
Totals	3,694	\$ 11,225,299	3,840	\$ 8,873,198	7,534	\$ 20,098,497

	Crime Type b	y Victim Count	
Crime Type	Victim Count	Crime Type	Victim Count
Non-Payment/Non-Delivery	1585	Corporate Data Breach	101
419/Overpayment	885	No Lead Value	97
Identity Theft	642	Malware/Scareware	78
Credit Card Fraud	614	Ransomware	73
Extortion	586	Investment	44
Phishing/Vishing/Smishing/Pharming	561	IPR/Copyright and Counterfeit	40
Employment	553	Re-shipping	40
Personal Data Breach	518	Civil Matter	32
Other	498	Virus	20
Auction	459	Denial of Service	18
Advanced Fee	443	Crimes Against Children	13
Government Impersonation	390	Charity	10
Harassment/Threats of Violence	320	Health Care Related	9
Confidence Fraud/Romance	307	Hacktivist	6
Real Estate/Rental	293	Terrorism	6
Business Email Compromise	213	Gambling	1
Misrepresentation	131	Criminal Forums	0
Lottery/Sweepstakes	111		

Descriptors*	
Social Media	424
Virtual Currency	84

^{*}These descriptors are used by the IC3 for tracking purposes only and are only available after another crime type has been selected.



Crir	me Type by Lo	oss (Victim Location)	
Crime Type	Loss Amount	Crime Type	Loss Amount
Confidence Fraud/Romance	\$ 5,571,711	Corporate Data Breach	\$ 263,604
Business Email Compromise	\$ 5,284,640	Civil Matter	\$ 223,063
Non-Payment/Non-Delivery	\$ 2,090,465	Misrepresentation	\$ 212,924
Identity Theft	\$ 1,723,238	Government Impersonation	\$ 209,602
Investment	\$ 1,424,938	Re-shipping	\$ 106,182
Credit Card Fraud	\$ 1,385,704	Malware/Scareware	\$ 72,960
Advanced Fee	\$ 940,160	Denial of Service	\$ 54,000
Personal Data Breach	\$ 890,971	Virus	\$ 29,747
Employment	\$ 710,819	Ransomware	\$ 21,767
419/Overpayment	\$ 681,459	Charity	\$ 5,325
Phishing/Vishing/Smishing/Pharming	\$ 609,090	Health Care Related	\$ 3,528
Real Estate/Rental	\$ 499,602	Gambling	\$ 1,800
Extortion	\$ 412,333	Terrorism	\$ 650
Auction	\$ 373,416	Crimes Against Children	\$ 20
Other	\$ 348,072	Hacktivist	\$ -
IPR/Copyright and Counterfeit	\$ 310,506	No Lead Value	\$ -
Harassment/Threats of Violence	\$ 273,482	Criminal Forums	\$ -
Lottery/Sweepstakes	\$ 270,374		

Descriptors*	
Social Media	\$ 2,235,306
Virtual Currency	\$ 13,074

^{*}These descriptors are used by the IC3 for tracking purposes only and are only available after another crime type has been selected.



	Crime Type b	y Subject Count	
Crime Type	Subject Count	Crime Type	Subject Count
Non-Payment/Non-Delivery	976	Lottery/Sweepstakes	25
Auction	220	IPR/Copyright and Counterfeit	19
419/Overpayment	212	Investment	18
Employment	150	Corporate Data Breach	17
Identity Theft	143	Malware/Scareware	15
Personal Data Breach	141	Civil Matter	10
Extortion	120	Re-shipping	8
Advanced Fee	119	Health Care Related	5
Confidence Fraud/Romance	116	Charity	4
Credit Card Fraud	112	Denial of Service	4
Harassment/Threats of Violence	109	Ransomware	3
Other	104	Virus	2
Real Estate/Rental	92	Crimes Against Children	1
Phishing/Vishing/Smishing/Pharming	89	Gambling	1
Government Impersonation	79	Criminal Forums	0
No Lead Value	69	Hacktivist	0
Misrepresentation	56	Terrorism	0
Business Email Compromise	39		

Descriptors*	
Social Media	137
Virtual Currency	11

^{*}These descriptors are used by the IC3 for tracking purposes only and are only available after another crime type has been selected.



	Crime Type by Los	s (Subject Location)	
Crime Type	Loss Amount	Crime Type	Loss Amount
Confidence Fraud/Romance	\$ 2,233,369	Misrepresentation	\$ 80,049
Non-Payment/Non-Delivery	\$ 1,792,405	Government Impersonation	\$ 60,713
Business Email Compromise	\$ 1,105,588	Malware/Scareware	\$ 52,864
Real Estate/Rental	\$ 577,044	IPR/Copyright and Counterfeit	\$ 24,783
Investment	\$ 533,475	Re-shipping	\$ 12,997
Advanced Fee	\$ 345,958	Phishing/Vishing/Smishing/Pharming	\$ 10,942
Civil Matter	\$ 300,462	Health Care Related	\$ 4,149
Harassment/Threats of Violence	\$ 263,430	Denial of Service	\$ 4,100
Auction	\$ 221,210	Ransomware	\$ 2,010
419/Overpayment	\$ 206,759	Gambling	\$ 500
Identity Theft	\$ 198,821	Charity	\$ 300
Lottery/Sweepstakes	\$ 192,450	Crimes Against Children	\$ -
Employment	\$ 188,427	No Lead Value	\$ -
Other	\$ 177,134	Virus	\$ -
Corporate Data Breach	\$ 158,109	Criminal Forums	\$ -
Personal Data Breach	\$ 153,797	Hacktivist	\$ -
Extortion	\$ 91,904	Terrorism	\$ -
Credit Card Fraud	\$ 87,818		

Descriptors*	
Social Media	\$ 1,334,002
Virtual Currency	\$ 11,650

^{*}These descriptors are used by the IC3 for tracking purposes only and are only available after another crime type has been selected.



Victim Demographics						
Age Range	Male Count	Male Loss	Female Count	Female Loss	Total Count	Total Loss
Under 20	111	\$ 75,704	102	\$ 60,057	213	\$ 135,762
20 - 29	587	\$ 1,093,722	512	\$ 297,388	1,099	\$ 1,391,110
30 - 39	616	\$ 2,180,082	549	\$ 1,343,656	1,165	\$ 3,523,738
40 - 49	709	\$ 6,172,731	647	\$ 2,287,483	1,356	\$ 8,460,213
50 - 59	616	\$ 1,749,117	687	\$ 3,295,189	1,303	\$ 5,044,306
Above 60	738	\$ 5,372,273	644	\$ 3,714,941	1,382	\$ 9,087,214
Totals	3,377	\$ 16,643,629	3,141	\$ 10,998,714	6,518	\$ 27,642,344

	Crime Type b	y Victim Count	
Crime Type	Victim Count	Crime Type	Victim Count
Non-Payment/Non-Delivery	1309	Lottery/Sweepstakes	106
Credit Card Fraud	804	Malware/Scareware	91
419/Overpayment	741	Ransomware	70
Personal Data Breach	528	Corporate Data Breach	62
Identity Theft	506	IPR/Copyright and Counterfeit	47
Employment	438	Virus	27
Auction	387	Denial of Service	26
Phishing/Vishing/Smishing/Pharming	372	Civil Matter	25
Extortion	363	Crimes Against Children	25
Other	353	Investment	24
Harassment/Threats of Violence	319	Re-shipping	20
Advanced Fee	306	Terrorism	9
Real Estate/Rental	305	Hacktivist	8
Confidence Fraud/Romance	255	Health Care Related	8
Government Impersonation	228	Charity	7
Business Email Compromise	212	Criminal Forums	1
No Lead Value	171	Gambling	1
Misrepresentation	114		

Descriptors*		
Social Media	392	*These descriptors are used by the IC3 for tracking purposes only and are only available after another crime type has
Virtual Currency	58	been selected.



Crime Type by Loss (Victim Location)				
Crime Type	Loss Amount	Crime Type	Loss Amount	
Business Email Compromise	\$ 7,162,720	Auction	\$ 340,719	
Confidence Fraud/Romance	\$ 6,137,833	Harassment/Threats of Violence	\$ 224,164	
Corporate Data Breach	\$ 2,854,890	Extortion	\$ 180,443	
Advanced Fee	\$ 2,253,173	IPR/Copyright and Counterfeit	\$ 84,403	
Credit Card Fraud	\$ 2,191,559	Re-shipping	\$ 75,783	
Non-Payment/Non-Delivery	\$ 2,021,975	Malware/Scareware	\$ 49,012	
Lottery/Sweepstakes	\$ 1,991,498	Ransomware	\$ 44,946	
Investment	\$ 1,396,958	Charity	\$ 38,362	
Identity Theft	\$ 1,145,611	Virus	\$ 27,450	
Misrepresentation	\$ 949,492	Denial of Service	\$ 8,190	
Other	\$ 769,986	Health Care Related	\$ 2,275	
Personal Data Breach	\$ 744,312	Gambling	\$ 365	
Phishing/Vishing/Smishing/Pharming	\$ 652,762	Crimes Against Children	\$ -	
419/Overpayment	\$ 652,131	Criminal Forums	\$ -	
Real Estate/Rental	\$ 571,287	Hacktivist	\$ -	
Government Impersonation	\$ 458,255	No Lead Value	\$ -	
Employment	\$ 346,468	Terrorism	\$ -	
Civil Matter	\$ 344,144			

Descriptors*	
Social Media	\$ 2,111,965
Virtual Currency	\$ 47,604

^{*}These descriptors are used by the IC3 for tracking purposes only and are only available after another crime type has been selected.

Washington continued

Crime Type by Subject Count				
Crime Type	Subject Count	Crime Type	Subject Count	
Non-Payment/Non-Delivery	969	Business Email Compromise	36	
Government Impersonation	397	IPR/Copyright and Counterfeit	27	
Advanced Fee	305	Malware/Scareware	27	
419/Overpayment	268	Investment	26	
Extortion	254	Civil Matter	21	
Auction	197	Ransomware	14	
Phishing/Vishing/Smishing/Pharming	176	Corporate Data Breach	13	
Personal Data Breach	165	Denial of Service	8	
Other	161	Re-shipping	7	
Harassment/Threats of Violence	158	Virus	7	
No Lead Value	145	Charity	6	
Credit Card Fraud	138	Crimes Against Children	4	
Identity Theft	138	Health Care Related	3	
Real Estate/Rental	135	Gambling	1	
Confidence Fraud/Romance	105	Terrorism	1	
Employment	105	Criminal Forums	0	
Lottery/Sweepstakes	90	Hacktivist	0	
Misrepresentation	75			

Descriptors*	
Social Media	165
Virtual Currency	8

^{*}These descriptors are used by the IC3 for tracking purposes only and are only available after another crime type has been selected.

Washington continued

Crime Type by Loss (Subject Location)				
Crime Type	Loss Amount	Crime Type	Loss Amount	
Investment	\$ 21,065,839	Harassment/Threats of Violence	\$ 133,169	
Non-Payment/Non-Delivery	\$ 2,596,982	Employment	\$ 75,887	
Confidence Fraud/Romance	\$ 1,799,867	IPR/Copyright and Counterfeit	\$ 26,126	
Business Email Compromise	\$ 640,465	Corporate Data Breach	\$ 15,000	
419/Overpayment	\$ 636,930	Malware/Scareware	\$ 13,582	
Real Estate/Rental	\$ 612,691	Ransomware	\$ 11,375	
Government Impersonation	\$ 585,553	Civil Matter	\$ 9,964	
Credit Card Fraud	\$ 503,471	Re-shipping	\$ 5,800	
Advanced Fee	\$ 500,096	Virus	\$ 3,599	
Other	\$ 386,038	Health Care Related	\$ 516	
Phishing/Vishing/Smishing/Pharming	\$ 378,501	Gambling	\$ 365	
Identity Theft	\$ 336,691	Charity	\$ 58	
Auction	\$ 260,829	Crimes Against Children	\$ -	
Lottery/Sweepstakes	\$ 259,587	No Lead Value	\$ -	
Extortion	\$ 166,674	Terrorism	\$ -	
Misrepresentation	\$ 156,556	Criminal Forums	\$ -	
Personal Data Breach	\$ 152,796	Hacktivist	\$ -	
Denial of Service	\$ 138,063			

Descriptors*	
Social Media	\$ 654,795
Virtual Currency	\$ 15,468

^{*}These descriptors are used by the IC3 for tracking purposes only and are only available after another crime type has been selected.



Victim Demographics						
Age Range	Male Count	Male Loss	Female Count	Female Loss	Total Count	Total Loss
Under 20	20	\$ 5,829	21	\$ 12,165	41	\$ 17,994
20 - 29	87	\$ 59,678	88	\$ 49,559	175	\$ 109,237
30 - 39	99	\$ 166,919	100	\$ 42,508	199	\$ 209,427
40 - 49	107	\$ 20,132,704	122	\$ 266,897	229	\$ 20,399,600
50 - 59	115	\$ 858,029	122	\$ 359,196	237	\$ 1,217,224
Above 60	105	\$ 493,573	97	\$ 899,826	202	\$ 1,393,399
Totals	533	\$ 21,716,732	550	\$ 1,630,150	1,083	\$ 23,346,881

Crime Type by Victim Count				
Crime Type	Victim Count	Crime Type	Victim Count	
Non-Payment/Non-Delivery	252	Misrepresentation	13	
419/Overpayment	133	Ransomware	13	
Personal Data Breach	85	No Lead Value	10	
Advanced Fee	84	Corporate Data Breach	9	
Phishing/Vishing/Smishing/Pharming	80	Denial of Service	8	
Extortion	77	Crimes Against Children	6	
Confidence Fraud/Romance	74	Investment	6	
Identity Theft	73	Re-shipping	5	
Harassment/Threats of Violence	72	Virus	5	
Auction	67	IPR/Copyright and Counterfeit	4	
Government Impersonation	64	Civil Matter	3	
Credit Card Fraud	62	Charity	2	
Employment	56	Hacktivist	2	
Other	43	Gambling	1	
Lottery/Sweepstakes	40	Criminal Forums	0	
Real Estate/Rental	40	Health Care Related	0	
Malware/Scareware	23	Terrorism	0	
Business Email Compromise	22			

Descriptors*	
Social Media	134
Virtual Currency	6

^{*}These descriptors are used by the IC3 for tracking purposes only and are only available after another crime type has been selected.



Crime Type by Loss (Victim Location)				
Crime Type	Loss Amount	Crime Type	Loss Amount	
Investment	\$ 20,348,077	Other	\$ 7,815	
Confidence Fraud/Romance	\$ 956,863	IPR/Copyright and Counterfeit	\$ 7,203	
Business Email Compromise	\$ 448,086	Malware/Scareware	\$ 3,549	
Non-Payment/Non-Delivery	\$ 427,824	Civil Matter	\$ 3,207	
Real Estate/Rental	\$ 372,622	Phishing/Vishing/Smishing/Pharming	\$ 2,774	
Advanced Fee	\$ 271,847	Denial of Service	\$ 1,000	
419/Overpayment	\$ 256,718	Ransomware	\$ 700	
Harassment/Threats of Violence	\$ 206,750	Virus	\$ 565	
Personal Data Breach	\$ 168,442	Corporate Data Breach	\$ 250	
Credit Card Fraud	\$ 140,860	Gambling	\$ 250	
Employment	\$ 125,111	Charity	\$ -	
Misrepresentation	\$ 104,070	Crimes Against Children	\$ -	
Identity Theft	\$ 98,073	Hacktivist	\$ -	
Auction	\$ 80,113	No Lead Value	\$ -	
Lottery/Sweepstakes	\$ 77,883	Criminal Forums	\$ -	
Re-shipping	\$ 70,551	Health Care Related	\$ -	
Government Impersonation	\$ 30,117	Terrorism	\$ -	
Extortion	\$ 20,324			

Descriptors*	
Social Media	\$ 335,236
Virtual Currency	\$ 700

^{*}These descriptors are used by the IC3 for tracking purposes only and are only available after another crime type has been selected.



Crime Type by Subject Count					
Crime Type	Subject Count	Crime Type	Subject Count		
Non-Payment/Non-Delivery	127	Charity	2		
Auction	36	IPR/Copyright and Counterfeit	2		
419/Overpayment	33	Lottery/Sweepstakes	2		
Harassment/Threats of Violence	31	Civil Matter	1		
Credit Card Fraud	20	Denial of Service	1		
Personal Data Breach	20	Malware/Scareware	1		
Advanced Fee	16	No Lead Value	1		
Confidence Fraud/Romance	15	Re-shipping	1		
Real Estate/Rental	15	Virus	1		
Business Email Compromise	14	Crimes Against Children	0		
Identity Theft	14	Criminal Forums	0		
Employment	13	Gambling	0		
Extortion	8	Hacktivist	0		
Other	7	Health Care Related	0		
Phishing/Vishing/Smishing/Pharming	6	Investment	0		
Government Impersonation	4	Ransomware	0		
Misrepresentation	4	Terrorism	0		
Corporate Data Breach	3				

Descriptors*	
Social Media	32
Virtual Currency	1

^{*}These descriptors are used by the IC3 for tracking purposes only and are only available after another crime type has been selected.

West Virginia continued

Crime Type by Loss (Subject Location)				
Crime Type	Loss Amount	Crime Type	Loss Amount	
Non-Payment/Non-Delivery	\$ 263,956	Charity	\$ 50	
Business Email Compromise	\$ 138,560	Corporate Data Breach	\$ -	
Confidence Fraud/Romance	\$ 134,388	Denial of Service	\$ -	
Real Estate/Rental	\$ 42,708	Government Impersonation	\$ -	
Auction	\$ 41,677	Malware/Scareware	\$ -	
419/Overpayment	\$ 40,227	No Lead Value	\$ -	
Advanced Fee	\$ 34,911	Phishing/Vishing/Smishing/Pharming	\$ -	
Personal Data Breach	\$ 22,557	Re-shipping	\$ -	
Misrepresentation	\$ 16,581	Virus	\$ -	
Credit Card Fraud	\$ 14,555	Crimes Against Children	\$ -	
Employment	\$ 8,216	Criminal Forums	\$ -	
Identity Theft	\$ 6,959	Gambling	\$ -	
Civil Matter	\$ 4,780	Hacktivist	\$ -	
Harassment/Threats of Violence	\$ 2,710	Health Care Related	\$ -	
Lottery/Sweepstakes	\$ 2,350	Investment	\$ -	
Extortion	\$ 2,000	Ransomware	\$ -	
Other	\$ 570	Terrorism	\$ -	
IPR/Copyright and Counterfeit	\$ 75			

Descriptors*	
Social Media	\$ 52,648
Virtual Currency	\$ -

^{*}These descriptors are used by the IC3 for tracking purposes only and are only available after another crime type has been selected.



	Victim Demographics					
Age Range	Male Count	Male Loss	Male Loss Female Count Female Loss Total Count			Total Loss
Under 20	68	\$ 41,707	51	\$ 24,822	119	\$ 66,529
20 - 29	327	\$ 365,248	287	\$ 136,117	614	\$ 501,365
30 - 39	329	\$ 446,409	317	\$ 289,959	646	\$ 736,368
40 - 49	319	\$ 734,987	335	\$ 2,825,270	654	\$ 3,560,257
50 - 59	357	\$ 1,528,629	376	\$ 835,323	733	\$ 2,363,952
Above 60	392	\$ 1,823,153	269	\$ 1,050,375	661	\$ 2,873,528
Totals	1,792	\$ 4,940,132	1,635	\$ 5,161,867	3,427	\$ 10,101,998

Crime Type by Victim Count						
Crime Type	Victim Count	Crime Type	Victim Count			
Non-Payment/Non-Delivery	714	Misrepresentation	46			
419/Overpayment	401	Malware/Scareware	45			
Identity Theft	374	Ransomware	45			
Personal Data Breach	275	Corporate Data Breach	40			
Extortion	244	IPR/Copyright and Counterfeit	25			
Credit Card Fraud	216	Denial of Service	17			
Harassment/Threats of Violence	212	Civil Matter	15			
Other	209	Crimes Against Children	15			
Advanced Fee	185	Investment	15			
Phishing/Vishing/Smishing/Pharming	179	Virus	13			
Auction	177	Re-shipping	11			
Employment	172	Charity	5			
Confidence Fraud/Romance	156	Gambling	2			
Real Estate/Rental	140	Health Care Related	2			
Government Impersonation	112	Terrorism	2			
Business Email Compromise	101	Criminal Forums	1			
No Lead Value	86	Hacktivist	1			
Lottery/Sweepstakes	61					

Descriptors*		
Social Media	257	*These
Virtual Currency	24	only a been :

e descriptors are used by the IC3 for tracking purposes and are only available after another crime type has selected.



Crime Type by Loss (Victim Location)				
Crime Type	Loss Amount	Crime Type	Loss Amount	
Confidence Fraud/Romance	\$ 3,180,380	Misrepresentation	\$ 69,461	
Business Email Compromise	\$ 1,996,541	IPR/Copyright and Counterfeit	\$ 66,444	
Non-Payment/Non-Delivery	\$ 1,338,590	Extortion	\$ 56,279	
Personal Data Breach	\$ 811,795	Malware/Scareware	\$ 32,624	
Real Estate/Rental	\$ 591,640	Phishing/Vishing/Smishing/Pharming	\$ 26,911	
Advanced Fee	\$ 537,098	Re-shipping	\$ 13,899	
Investment	\$ 496,421	Ransomware	\$ 9,102	
Identity Theft	\$ 461,186	Denial of Service	\$ 6,800	
419/Overpayment	\$ 295,178	Charity	\$ 6,344	
Employment	\$ 290,220	Crimes Against Children	\$ 3,040	
Credit Card Fraud	\$ 266,238	Gambling	\$ 2,540	
Auction	\$ 218,158	Virus	\$ 100	
Harassment/Threats of Violence	\$ 208,795	Criminal Forums	\$ -	
Government Impersonation	\$ 187,625	Hacktivist	\$ -	
Civil Matter	\$ 158,829	Health Care Related	\$ -	
Other	\$ 148,536	No Lead Value	\$ -	
Corporate Data Breach	\$ 146,427	Terrorism	\$ -	
Lottery/Sweepstakes	\$ 90,128			

Descriptors*	
Social Media	\$ 2,638,270
Virtual Currency	\$ 48,302

^{*}These descriptors are used by the IC3 for tracking purposes only and are only available after another crime type has been selected.



Crime Type by Subject Count					
Crime Type	Subject Count	Crime Type	Subject Count		
Non-Payment/Non-Delivery	248	Civil Matter	11		
Identity Theft	108	IPR/Copyright and Counterfeit	9		
Harassment/Threats of Violence	87	Government Impersonation	7		
Auction	85	Lottery/Sweepstakes	6		
Personal Data Breach	71	Crimes Against Children	4		
Credit Card Fraud	69	Denial of Service	4		
419/Overpayment	59	Investment	4		
Confidence Fraud/Romance	47	Malware/Scareware	4		
Other	46	Charity	3		
Advanced Fee	45	Health Care Related	2		
Real Estate/Rental	43	Virus	2		
No Lead Value	42	Criminal Forums	1		
Misrepresentation	34	Re-shipping	1		
Employment	30	Gambling	0		
Extortion	21	Hacktivist	0		
Phishing/Vishing/Smishing/Pharming	19	Ransomware	0		
Corporate Data Breach	18	Terrorism	0		
Business Email Compromise	17				

Descriptors*	
Social Media	83
Virtual Currency	1

^{*}These descriptors are used by the IC3 for tracking purposes only and are only available after another crime type has been selected.



Crime Type by Loss (Subject Location)				
Crime Type	Loss Amount	Crime Type	Loss Amount	
Misrepresentation	\$ 759,480	Charity	\$ 11,640	
Civil Matter	\$ 751,029	Employment	\$ 11,546	
Credit Card Fraud	\$ 522,924	Malware/Scareware	\$ 10,100	
Confidence Fraud/Romance	\$ 522,245	Denial of Service	\$ 10,000	
Non-Payment/Non-Delivery	\$ 512,857	Extortion	\$ 8,896	
Personal Data Breach	\$ 426,158	Virus	\$ 7,220	
Identity Theft	\$ 401,628	Crimes Against Children	\$ 3,000	
Business Email Compromise	\$ 216,445	Lottery/Sweepstakes	\$ 1,325	
Real Estate/Rental	\$ 187,245	IPR/Copyright and Counterfeit	\$ 968	
Harassment/Threats of Violence	\$ 115,762	Criminal Forums	\$ -	
Advanced Fee	\$ 104,155	Health Care Related	\$ -	
Investment	\$ 89,850	No Lead Value	\$ -	
Government Impersonation	\$ 82,093	Phishing/Vishing/Smishing/Pharming	\$ -	
Auction	\$ 72,968	Gambling	\$ -	
Other	\$ 63,862	Hacktivist	\$ -	
419/Overpayment	\$ 51,318	Ransomware	\$ -	
Re-shipping	\$ 43,883	Terrorism	\$ -	
Corporate Data Breach	\$ 38,833			

Descriptors*	
Social Media	\$ 382,270
Virtual Currency	\$ 30,000

^{*}These descriptors are used by the IC3 for tracking purposes only and are only available after another crime type has been selected.

Wyoming

Victim Demographics						
Age Range	Male Count	Male Loss	Female Count	Female Loss	Total Count	Total Loss
Under 20	10	\$ 4,763	5	\$ 513	15	\$ 5,276
20 - 29	33	\$ 53,381	43	\$ 33,027	76	\$ 86,408
30 - 39	35	\$ 76,528	56	\$ 172,152	91	\$ 248,679
40 - 49	37	\$ 40,302	42	\$ 115,526	79	\$ 155,829
50 - 59	52	\$ 274,131	56	\$ 301,034	108	\$ 575,165
Above 60	62	\$ 136,822	44	\$ 299,308	106	\$ 436,130
Totals	229	\$ 585,927	246	\$ 921,561	475	\$ 1,507,488

Crime Type by Victim Count				
Crime Type	Victim Count	Crime Type	Victim Count	
Non-Payment/Non-Delivery	116	Investment	4	
419/Overpayment	63	Ransomware	4	
Extortion	38	Malware/Scareware	3	
Other	38	No Lead Value	3	
Identity Theft	35	Charity	2	
Advanced Fee	34	Denial of Service	2	
Government Impersonation	34	IPR/Copyright and Counterfeit	2	
Confidence Fraud/Romance	32	Civil Matter	1	
Credit Card Fraud	29	Health Care Related	1	
Auction	23	Terrorism	1	
Employment	23	Corporate Data Breach	0	
Harassment/Threats of Violence	22	Crimes Against Children	0	
Personal Data Breach	22	Criminal Forums	0	
Phishing/Vishing/Smishing/Pharming	20	Gambling	0	
Real Estate/Rental	17	Hacktivist	0	
Lottery/Sweepstakes	13	Re-shipping	0	
Misrepresentation	9	Virus	0	
Business Email Compromise	8			

Descriptors*		
Social Media	37	*Th
Virtual Currency	4	on be

hese descriptors are used by the IC3 for tracking purposes nly and are only available after another crime type has een selected.

Wyoming continued

Crime Type by Loss (Victim Location)			
Crime Type	Loss Amount	Crime Type	Loss Amount
Confidence Fraud/Romance	\$ 476,589	Harassment/Threats of Violence	\$ 1,400
Business Email Compromise	\$ 213,958	Malware/Scareware	\$ 600
Non-Payment/Non-Delivery	\$ 205,868	Phishing/Vishing/Smishing/Pharming	\$ 138
Credit Card Fraud	\$ 179,355	IPR/Copyright and Counterfeit	\$ 80
Investment	\$ 152,500	Charity	\$ -
Identity Theft	\$ 140,509	Civil Matter	\$ -
Other	\$ 134,023	Denial of Service	\$ -
Advanced Fee	\$ 103,796	Health Care Related	\$ -
Personal Data Breach	\$ 85,507	No Lead Value	\$ -
419/Overpayment	\$ 47,275	Terrorism	\$ -
Auction	\$ 35,722	Corporate Data Breach	\$ -
Lottery/Sweepstakes	\$ 30,044	Crimes Against Children	\$ -
Government Impersonation	\$ 20,701	Criminal Forums	\$ -
Employment	\$ 18,470	Gambling	\$ -
Ransomware	\$ 11,650	Hacktivist	\$ -
Extortion	\$ 11,119	Re-shipping	\$ -
Real Estate/Rental	\$ 4,681	Virus	\$ -
Misrepresentation	\$ 3,746		

Descriptors*	
Social Media	\$ 314,476
Virtual Currency	\$ 1,350

^{*}These descriptors are used by the IC3 for tracking purposes only and are only available after another crime type has been selected.

Wyoming continued

Crime Type by Subject Count				
Crime Type	Subject Count	Crime Type	Subject Count	
Non-Payment/Non-Delivery	59	No Lead Value	2	
419/Overpayment	18	Civil Matter	1	
Other	17	Corporate Data Breach	1	
Credit Card Fraud	15	Health Care Related	1	
Advanced Fee	14	Investment	1	
Confidence Fraud/Romance	13	Lottery/Sweepstakes	1	
Auction	12	Malware/Scareware	1	
Harassment/Threats of Violence	11	Ransomware	1	
Business Email Compromise	8	Crimes Against Children	0	
Real Estate/Rental	8	Criminal Forums	0	
Employment	7	Denial of Service	0	
Extortion	7	Gambling	0	
Personal Data Breach	7	Hacktivist	0	
Phishing/Vishing/Smishing/Pharming	7	IPR/Copyright and Counterfeit	0	
Misrepresentation	5	Re-shipping	0	
Government Impersonation	3	Terrorism	0	
Identity Theft	3	Virus	0	
Charity	2			

Descriptors*	
Social Media	12
Virtual Currency	0

^{*}These descriptors are used by the IC3 for tracking purposes only and are only available after another crime type has been selected.

Wyoming continued

Cı	rime Type by Los	ss (Subject Location)	
Crime Type	Loss Amount	Crime Type	Loss Amount
Confidence Fraud/Romance	\$ 556,541	Malware/Scareware	\$ 200
Harassment/Threats of Violence	\$ 275,580	Civil Matter	\$ 90
Non-Payment/Non-Delivery	\$ 233,772	Government Impersonation	\$ 20
Charity	\$ 200,000	Identity Theft	\$ 9
Business Email Compromise	\$ 94,172	Corporate Data Breach	\$ 8
Advanced Fee	\$ 91,291	Health Care Related	\$ 8
Lottery/Sweepstakes	\$ 75,000	No Lead Value	\$ -
419/Overpayment	\$ 46,704	Ransomware	\$ -
Other	\$ 30,125	Crimes Against Children	\$ -
Phishing/Vishing/Smishing/Pharming	\$ 19,359	Criminal Forums	\$ -
Investment	\$ 12,100	Denial of Service	\$ -
Auction	\$ 9,295	Gambling	\$ -
Employment	\$ 8,036	Hacktivist	\$ -
Real Estate/Rental	\$ 4,660	IPR/Copyright and Counterfeit	\$ -
Credit Card Fraud	\$ 3,550	Re-shipping	\$ -
Extortion	\$ 2,379	Terrorism	\$ -
Misrepresentation	\$ 1,952	Virus	\$ -
Personal Data Breach	\$ 800		

Descriptors*	
Social Media	\$ 219,741
Virtual Currency	\$ -

^{*}These descriptors are used by the IC3 for tracking purposes only and are only available after another crime type has been selected.

Appendix I

Crime Type Descriptions

Please Note: These descriptions are utilized by the IC3 staff as guidance to determine how to categorize the complaints. These are NOT definitions and should only be referenced for IC3 categorization purposes.

419/Overpayment

(419) Solicitations from individuals requesting help in facilitating the transfer of a substantial sum of money. The sender offers a commission or share in the profits, but will first ask that money be sent to pay for some of the costs associated with the transfer.

(Overpayment) An individual is sent a payment and instructed to keep a portion of the payment but send the rest on to another individual or business.

Advanced Fee

An individual pays money to someone in anticipation of receiving something of greater value in return, but instead receives significantly less than expected or nothing.

Auction

A fraudulent transaction or exchange that occurs in the context of an online auction site.

Business Email Compromise

A sophisticated scam targeting businesses (not an individual but a group of two or more people engaging in commerce, manufacturing, or a service) working with foreign suppliers and/or businesses that regularly perform wire transfer payments. The scam is carried out by fraudsters compromising legitimate business email accounts through social engineering or computer intrusion techniques to conduct an unauthorized transfer of funds.

Charity

Using deception to get money from individuals believing they are making donations to legitimate charities and/or charities representing victims of natural disasters shortly after the incident occurs.

Civil Matter

Civil litigation generally includes all disputes that are formally submitted to a court about any subject in which one party is claimed to have committed a wrong, but not a crime. In general, this is the legal process that most people think of when the word "lawsuit" is used.

Confidence Fraud/Romance

An individual believes they are in a relationship (family, friendly, or romantic) and are tricked into sending money, personal and financial information, or items of value to the perpetrator or to launder money or items to assist the perpetrator. This is basically the Grandparent's Scheme and any scheme in which the perpetrator preys on the complainant's "heartstrings."

Corporate Data Breach

A data leak/spill of business data which is released from a secure location to an untrusted environment. A data breach within a corporation or business where sensitive, protected, or confidential data is copied, transmitted, viewed, stolen, or used by an individual unauthorized to do so.

Credit Card Fraud

Credit card fraud is a wide-ranging term for theft and fraud committed using a credit card or any similar payment mechanism (ACH, EFT, recurring charge, etc.) as a fraudulent source of funds in a transaction.

Crimes Against Children

Anything related to the exploitation of children, including child abuse.

Criminal Forums

A medium where criminals exchange ideas and protocols relating to intrusion.

Denial of Service

An interruption of an authorized user's access to any system or network, typically one caused with malicious intent.

Employment

An individual believes they are working a legitimate job, and many times end up losing money or laundering money/items, or an individual is solicited about an employment opportunity.

Extortion

Unlawful exaction of money or property through intimidation or undue exercise of authority. It may include threats of physical harm, criminal prosecution, or public exposure.

Gambling

Online gambling, also known as Internet gambling and iGambling, is a general term for gambling using the Internet.

Government Impersonation

A government official is impersonated in an attempt to collect money.

Hacktivist

A computer hacker whose activity is aimed at promoting a social or political cause.

Harassment/Threats of Violence

(Harassment) To harass an individual or group. It may include the making of false accusations or statements of fact (as in defamation).

(Threats of Violence) An expression of an intention to inflict pain, injury, or punishment, which does not refer to the requirement of payment.

Health Care Related

A scheme attempting to defraud private or government health care programs, which usually involve health care providers, companies, or individuals. Schemes may include offers for (fake) insurance cards, health insurance market place assistance, stolen health information, or various other scams and/or any scheme involving medications, supplements, weight loss products, or diversion/pill mill practices. These scams are often initiated through spam email, Internet advertisements, links in forums/social media, and fraudulent websites.

IPR/Copyright and Counterfeit

Intellectual property theft is the illegal theft of others' ideas, inventions, and creative expressions (intellectual property). Intellectual property can include everything from trade secrets and proprietary products and parts to movies and music and software.

Identity Theft

Someone steals and uses personal identifying information, like a name or Social Security number, without permission to commit fraud or other crimes, and/or (Account Takeover) a fraudster obtains account information to perpetrate fraud on existing accounts.

Investment

Deceptive practice that induces investors to make purchases on the basis of false information. These scams usually offer the victims large returns with minimal risk.

Lottery/Sweepstakes

An individual is contacted about winning a lottery/sweepstakes they never entered.

Malware/Scareware

Software that is intended to damage or disable computers and computer systems. Sometimes, scare tactics are used by the perpetrators to solicit funds.

Misrepresentation

Merchandise or services were purchased or contracted by individuals online for which the purchasers provided payment, but the goods or services received were of a measurably lower quality than was described by the seller.

Non-Payment/Non-Delivery

(Non-Payment) Goods and services are shipped, and payment is never rendered.

(Non-Delivery) Payment is sent, and goods and services are never received.

Personal Data Breach

A data leak/spill of personal data which is released from a secure information to an untrusted environment. Also, a security incident involving an individual's sensitive, protected, or confidential data is copied, transmitted, viewed, stolen, or used by an unauthorized individual.

Phishing/Vishing/Smishing/Pharming

The activity of defrauding an account holder of personal or financial information.

Ransomware

A type of malicious software designed to block access to a computer system until money is paid.

Re-shipping

Individuals receive packages at their residence and subsequently repackage the merchandise for shipment, usually abroad.

Real Estate/Rental

Any time a consumer is defrauded of funds from a real estate investment. Fraud against a consumer who is trying to refinance, loan, modify, short sale, or reverse mortgage, or who is in foreclosure. Fraudster illegally transfers property to their name and rents out the property. Fraud where property was used to launder money; used as a grow house; used for counterfeit check schemes or fraudulent cash or virtual currency transactions; used for timeshare related scams, etc. Fraud involving a rental. This includes fake rental ads or real ads stolen and advertised by a perpetrator.

Terrorism

Violent acts that are intended to create fear (terror); are perpetrated for a religious, political, or ideological goal; and deliberately target or disregard the safety of non-combatants.

No Lead Value

Complaints with incomplete information or lacking enough information to appropriately categorize.

Other

Other types of Internet/Non-Internet fraud that are not listed.

Social Media

A complaint involving a form of social media (Facebook, Twitter, Instagram, chat rooms, etc.). Social Media does not include dating sites.

Virtual Currency

A complaint that mentions a form of virtual/crypto currency (Bitcoin, Litecoin, Potcoin, etc.)

Virus

A piece of code that is capable of copying itself and typically has a detrimental effect, such as corrupting the system or destroying data.

Appendix II

Public Service Announcements

The IC3 prepares public service announcements (PSAs) on the latest cyber trends to alert consumers on Internet Fraud. These announcements are posted on the following websites: www.ic3.gov and www.fbi.gov.

- Hacktivists Threaten to Target Law Enforcement Personnel and Public Officials
- New Microchip-Enabled Credit Cards May Still Be Vulnerable to Exploitation by Fraudsters
- Internet of Things Poses Opportunities for Cyber Crime
- **Business Email Compromise**
- **Email Account Compromise**
- Email Extortion Campaigns Threatening Distributed Denial of Service Attacks
- Criminals Continue to Defraud and Extort Funds from Victims Using CryptoWall Ransomware **Schemes**
- Gift Card Scams
- Hacktivists Threaten to Target Law Enforcement Personnel and Public Officials
- Criminals Host Fake Government Services Web Sites to Acquire Personally Identifiable Information and to Collect Fraudulent Fees
- ISIL Defacements Exploiting WordPress Vulnerabilities
- Tax Return Fraud
- Scammers May Use Paris Terrorist Attack to Solicit Fraudulent Donations
- **Business Email Compromise**
- <u>University Employee Payroll Scam</u>
- Scam Targeting University Students

Appendix III

Additional Information about IC3 Data

Each complaint is reviewed by an IC3 analyst. The analyst categorizes the complaint according to the Crime Type(s) that are appropriate. Additionally, the analyst will adjust the loss amount if the complaint data does not support the loss amount reported. All data in this report is based off of the reviewed and adjusted loss amounts.

One complaint may have multiple crime types.

Some complainants may have filed more than once, creating a possible duplicate.

All location-based reports are generated based off of information entered when known/provided by the complainant.

Losses reported in foreign currencies were converted to U.S. dollars when possible.

Complaint counts represent the number of individual complaints received from each state and do not represent the number of individuals filing a complaint.

Social media and virtual currency alone are not crime types, but are used in conjunction with one or more of the other crime types. For this reason, they are tracked by the IC3 for trend and reporting purposes.



Federal Bureau of Investigation
Internet Crime Complaint Center
www.ic3.gov