
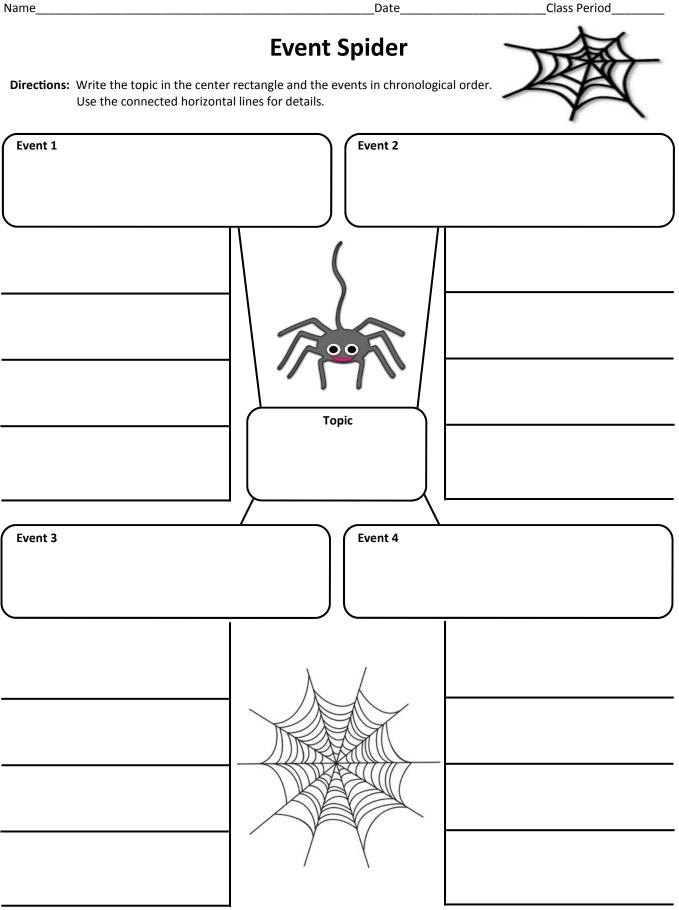

3 Paragraph Essay Planning Map

Introductio	n	
Thesis		
	Body Paragraph	
	Conclusion	





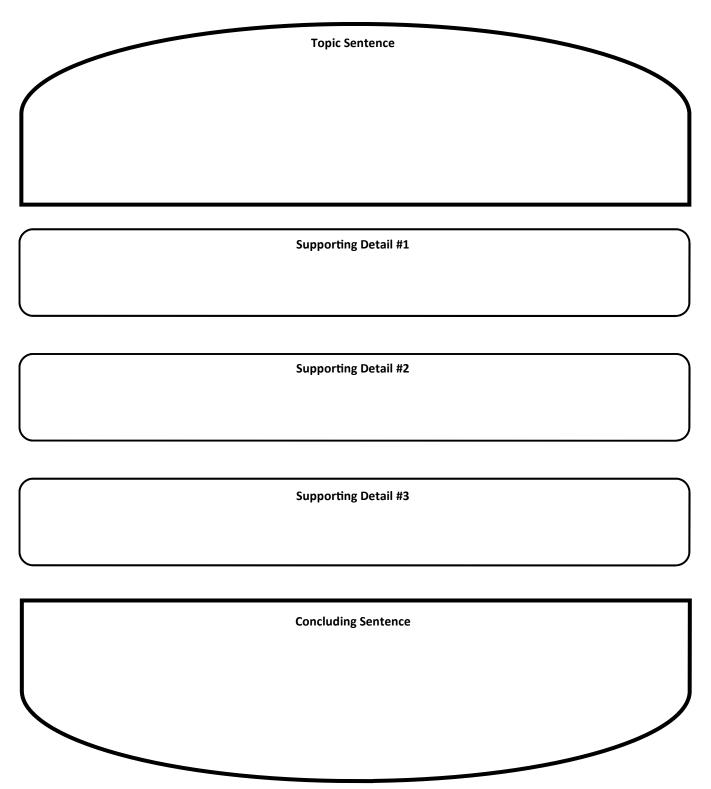
Copyright 2012 by Chad Manis, Teacher-Written Eduware/DailyTeachingTools.com



BLT Paragraph Sandwich

- -----


Directions: Use this bacon, lettuce, and tomato graphic to write a paragraph containing 5-8 sentences



Copyright 2012 by Chad Manis, Teacher-Written Eduware/DailyTeachingTools.com

Narrowing a Writing Topic

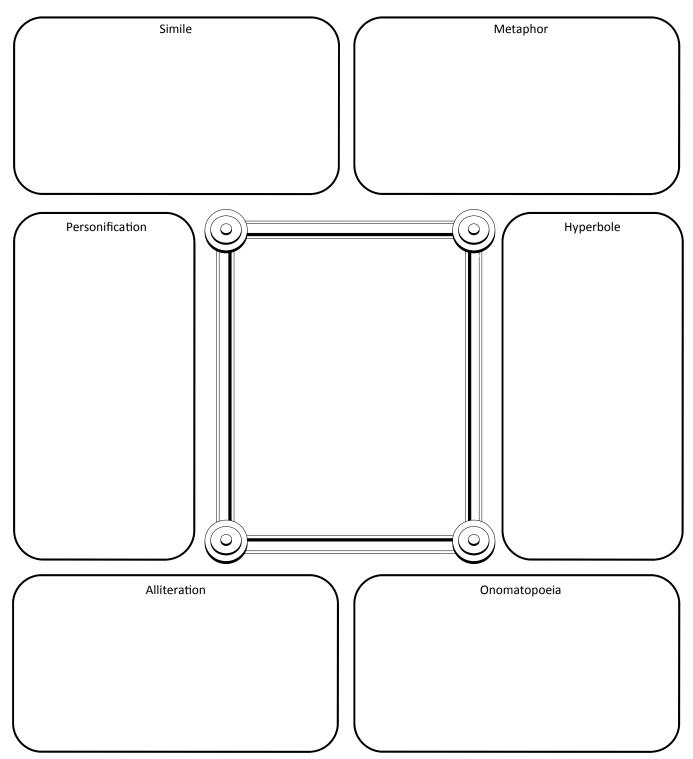
Directions: Write a general idea of what you want to write about in the broad top section. Write just one part of your topic in the next section. Write just one part of that topic in the next section. Continue until you have narrowed your topic to something that you can focus your writing on.



Copyright 2012 by Chad Manis, Teacher-Written Eduware/DailyTeachingTools.com

Poetic Devices

Directions: Define and give an example of each of these poetic devices in the designated boxes. Write your own definition of poetry in the center box OR use that area is your teacher directs.



Copyright 2012 by Chad Manis, Teacher-Written Eduware/DailyTeachingTools.com

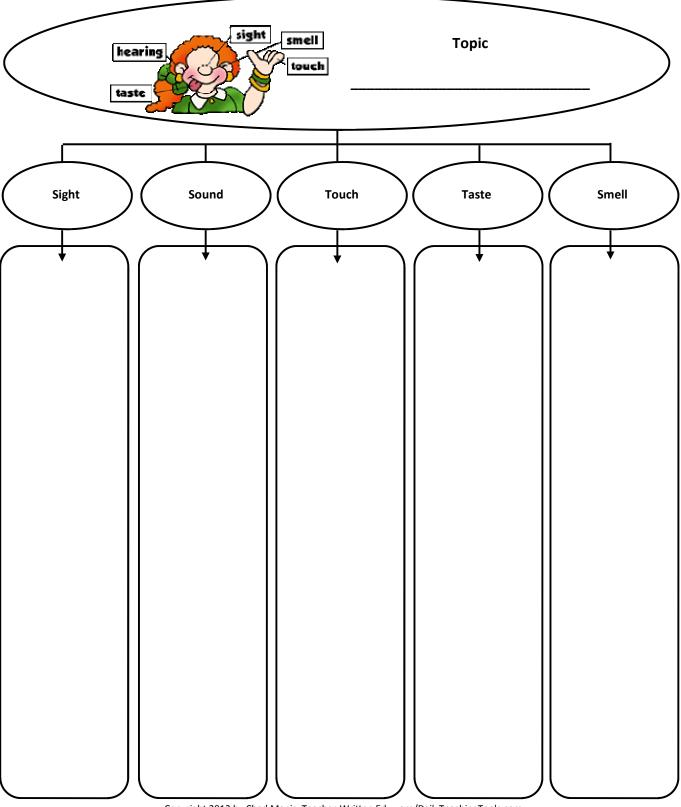
Responding to Literature

Directions: After reading your selection, choose ______ of the following sentence stems and complete them to write responses to what you have read.

	After reading
l noticed	
A question I have is	
l wonder why	
I began to think of	
It seems like	
I can't really understand	
I'm not sure	
I know the feeling	
l loved the way	
l realized	
l was surprised	
lf I were	
l discovered	

Sensory Observation Chart

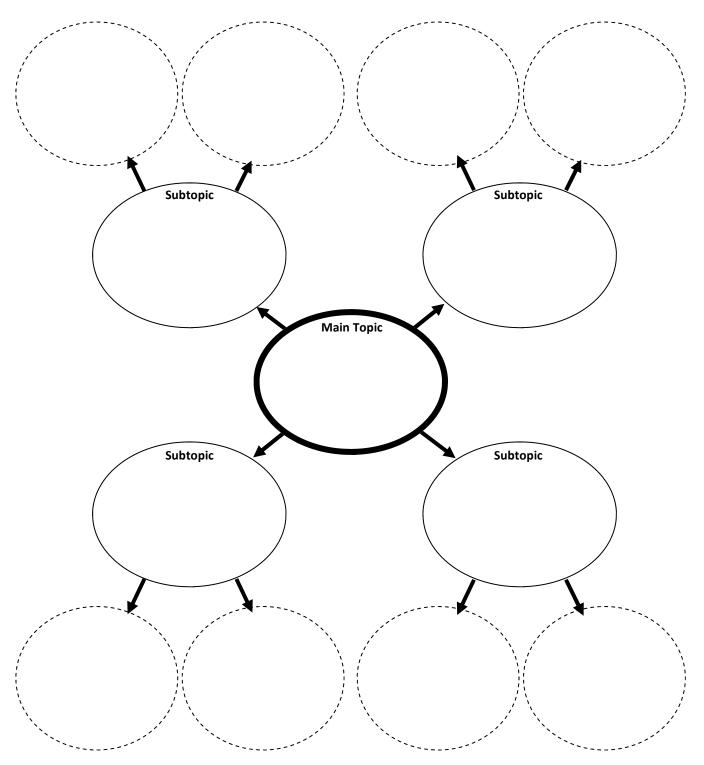
Directions: State your topic. Then, list what you have observed through your senses in the appropriate areas.



Copyright 2012 by Chad Manis, Teacher-Written Eduware/DailyTeachingTools.com

Writing Project Planning Web

Directions: Write your main topic and subtopics in the indicated ovals. Then, write the details in the dotted ovals connected to each subtopic. Draw and connect more ovals if you need them.



Copyright 2012 by Chad Manis, Teacher-Written Eduware/DailyTeachingTools.com