Polygons

A **polygon** is a closed plane figure formed by three or more line segments that meet at points called vertices. You can classify a polygon by the number of sides and the number of angles that it has.

Congruent figures have the same size and shape. In a regular polygon, all sides are congruent and all angles are congruent.

Classify the polygon below.



Polygon	Sides Angles		Vertices	
Triangle	3	3	3	
Quadrilateral	4	4	4	
Pentagon	5	5	5	
Hexagon	6	6	6	
Heptagon	7	7	7	
Octagon	8	8	8	
Nonagon	9	9	9	
Decagon	10	10	10	

How many sides does this polygon have? 5 sides

How many angles does this polygon have? 5 angles

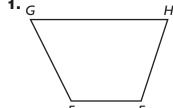
Name the polygon. pentagon

Are all the sides congruent? ____

Are all the angles congruent? ______

So, the polygon above is a pentagon. It is *not* a regular polygon.

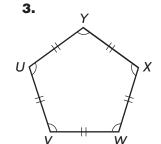
Name each polygon. Then tell whether it is a regular polygon or not a regular polygon.













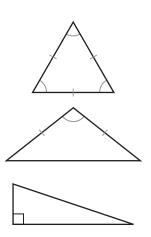
Q

Triangles

You can classify triangles by the length of their sides and by the measure of their angles. Classify each triangle.

Use a ruler to measure the side lengths.

- equilateral triangle
 All sides are the same length.
- isosceles triangle
 Two sides are the same length.
- scalene triangle
 All sides are different lengths.



Use the corner of a sheet of paper to classify the angles.

- acute triangle
 All three angles are acute.
- obtuse triangle
 One angle is obtuse. The
 other two angles are acute.
- right triangle
 One angle is right. The other two angles are acute.



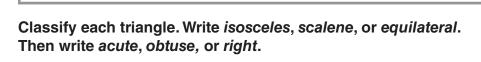
Classify the triangle according to its side lengths.

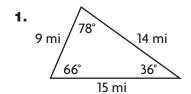
It has two congruent sides.

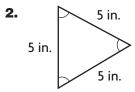
The triangle is an isosceles triangle.

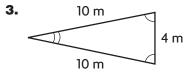
Classify the triangle according to its angle measures. It has one right angle.

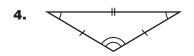
The triangle is a right triangle.

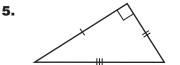








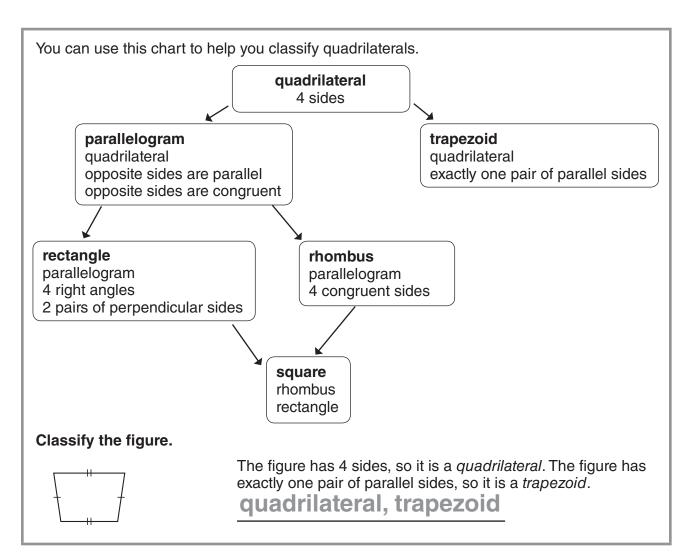






Lesson II.3 Reteach

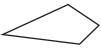
Quadrilaterals



Classify the quadrilateral in as many ways as possible. Write *quadrilateral*, *parallelogram*, *rectangle*, *rhombus*, *square*, or *trapezoid*.

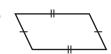












Problem Solving • Properties of Two-Dimensional Figures

Haley thinks hexagon *ABCDEF* has 6 congruent sides, but she does not have a ruler to measure the sides. Are the 6 sides congruent?



Read	the	Pro	hlem	ì
HEAU		\mathbf{I}	DIEII	

What do I need to find?

I need to determine if sides AB, BC, CD, DE, EF, and FA

have the same length

What information do I need to use?

hexagon with 6 The figure is a and 6 congruent

How will I use the information?

act it out by tracing the gure and then folding the to match all the sides to see if they congruent

Solve the Problem

Trace the hexagon and cut out the shape.

Step 1 Fold the hexagon to match the sides AB and ED, sides FE and FA, and sides CD and CB.



The sides match, so they are congruent.

Step 2 Fold along the diagonal between B and E to match sides BA and BC, sides AF and CD, and sides *EF* and *ED*. Fold along the diagonal between A and D to match sides AF and AB, sides FE and BC, and sides DE and DC.

Step 3 Use logic to match sides *AB* and CD. sides AB and EF. sides BC and DE, and sides DE and FA.

The sides match, so they are congruent.

1. Justin thinks square *STUV* has A congruent cides but he does not have

a ruler to measure the sides. Are the sides congruent? Explain.
sides congruent: Explain.

2. Esther knows octagon *OPQRSTUV* has 8 congruent angles. How can she determine whether the octagon has 8 congruent sides without using a ruler?

Three-Dimensional Figures

A **polyhedron** is a solid figure with faces that are polygons. You can identify a polyhedron by the shape of its faces.

A **pyramid** is a polyhedron with one polygon base. The lateral faces of a pyramid are triangles that meet at a common vertex.

triangular pyramid

The base and faces are triangles.

rectangular pyramid

The base is a rectangle.



square pyramid The base is a square.



pentagonal pyramid

The base is a pentagon.



hexagonal pyramid

The base is a hexagon.





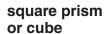
A **prism** is a polyhedron with two congruent polygons as bases. The lateral faces of a prism are rectangles.

triangular prism

The two bases are triangles.



All faces are rectangles.

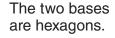


All faces are squares.



The two bases are pentagons.







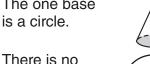
A solid figure with curved surfaces is **not a polyhedron**.

cone

sphere

The one base is a circle.

base.





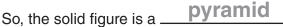
cylinder



Classify the solid figure. Write prism, pyramid, cone, cylinder, or sphere.

The solid figure has one base.

The rest of its faces are triangles.





Classify each solid figure. Write prism, pyramid, cone, cylinder, or sphere.

1.



2.





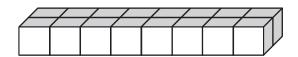


Unit Cubes and Solid Figures

A **unit cube** is a cube that has a length, width, and height of 1 unit. You can use unit cubes to build a rectangular prism.



Count the number of cubes used to build the rectangular prism.



The length of the prism is made up of <u>8</u> unit cubes.

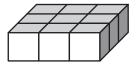
The width of the prism is made up of ___ unit cubes.

The height of the prism is made up of ____ unit cube.

The number of unit cubes used to build the rectangular prism is <u>16</u>.

Count the number of unit cubes used to build each solid figure.

1.



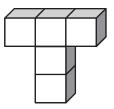
2.



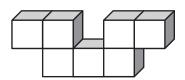
_____ unit cubes

_____ unit cubes

3.



4



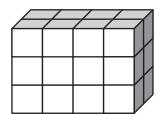
_____ unit cubes

____unit cubes

Understand Volume

The **volume** of a rectangular prism is equal to the number of unit cubes that make up the prism. Each unit cube has a volume of 1 cubic unit.

Find the volume of the prism. 1 unit cube = 1 cubic inch



Step 1 Count the number of unit cubes in the bottom layer of the prism.

There are <u>4</u> unit cubes that make up the length of the first layer.

There are ____ unit cubes that make up the width of the first layer.

There is ____ unit cube that makes up the height of the first layer.

So, altogether, there are <u>8</u> unit cubes that make up the bottom layer of the prism.

Step 2 Count the number of layers of cubes that make up the prism.

The prism is made up of <u>3</u> layers of unit cubes.

Step 3 Find the total number of cubes that fill the prism.

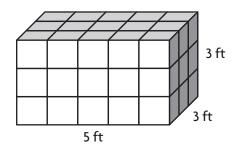
Multiply the number of layers by the number of cubes in each layer.

 $3 \times 8 = 24$ unit cubes

Each unit cube has a volume of 1 cubic inch. So, the volume of the prism is 24×1 , or 24 cubic inches.

Use the unit given. Find the volume.

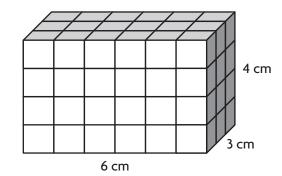
1.



Each cube = 1 cu ft

Volume = _____ cu ____

2.



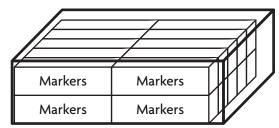
Each cube = 1 cu cm

Volume = ____ cu ____

Estimate Volume

You can estimate the volume of a larger box by filling it with smaller boxes.

Mario packs boxes of markers into a large box. The volume of each box of markers is 15 cubic inches. Estimate the volume of the large box.



The volume of one box of markers is 15 cubic inches.

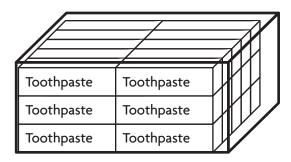
Use the box of markers to estimate the volume of the large box.

- The large box holds 2 layers of boxes of markers, a top layer and a bottom layer. Each layer contains 10 boxes of markers.
 So, the large box holds about 2 × 10, or 20 boxes of markers.
- Multiply the volume of 1 box of markers by the estimated number of boxes of markers that fit in the large box.

So, the volume of the large box is about 300 cubic inches.

Estimate the volume.

1. Each box of toothpaste has a volume of 25 cubic inches.



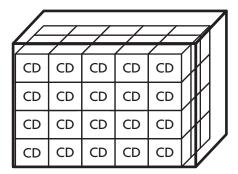
There are _____ boxes of toothpaste in the large box.

The estimated volume of the large box

is $\underline{\hspace{1cm}}$ × 25 = $\underline{\hspace{1cm}}$ cubic inches.

R96

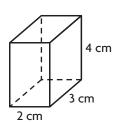
2. Volume of CD case: 80 cu cm



Volume of large box: _____

Volume of Rectangular Prisms

Jorge wants to find the volume of this rectangular prism. He can use cubes that measure 1 centimeter on each side to find the volume.

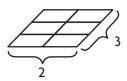


Step 1 The base has a length of 2 centimeters and a width of 3 centimeters. Multiply to find the area of the base.

$$Base = \frac{2}{6} \times \frac{3}{cm^2}$$

$$Base = \frac{6}{6} cm^2$$

Step 2 The height of the prism is 4 centimeters. Add the number of cubes in each layer to find the volume.

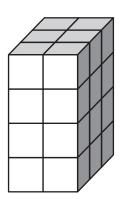


Remember: Each layer has 6 cubes.

Step 3 Count the cubes. 24 cubes Multiply the base and the height to check your answer.

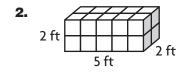
$$\begin{array}{l} \text{Volume} = \underline{6} \times \underline{4} \\ \text{Volume} = \underline{24} \text{ cubic centimeters} \end{array}$$

So, the volume of Jorge's rectangular prism is 24 cubic centimeters.



Find the volume.

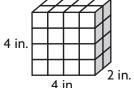
2 cm



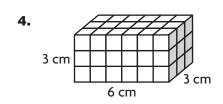
Volume: _____

Volume: _____

3. 4 in.



Volume: _____ Volume: _____



Algebra • Apply Volume Formulas

You can use a formula to find the volume of a rectangular prism.

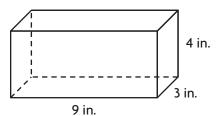
Volume =
$$length \times width \times height$$

 $V = (I \times w) \times h$

Find the volume of the rectangular prism.

Step 1 Identify the length, width, and height of the rectangular prism.

length =
$$\frac{9}{}$$
 in. width = $\frac{3}{}$ in. height = $\frac{4}{}$ in.



Step 2 Substitute the values of the length, width, and height into the formula.

$$V = (I \times w) \times h$$

$$V = (\underline{9} \times \underline{3}) \times \underline{4}$$

Step 3 Multiply the length by the width.

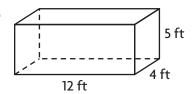
$$V = (9 \times 3) \times 4$$

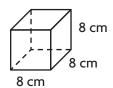
$$V = \underline{27} \times 4$$

Step 4 Multiply the product of the length and width by the height.

So, the volume of the rectangular prism is 108 cubic inches.

Find the volume.





Problem Solving • Compare Volumes

A company makes aquariums that come in three sizes of rectangular prisms. The length of each aquarium is three times its width and depth. The depths of the aquariums are 1 foot, 2 feet, and 3 feet. What is the volume of each aquarium?

Read the Problem		Solve the Problem			
What do I need to find? I need to find the volume of each aquarium. What information do I need to use?	Think: The depth of an aquarium is the same as the height of the prism formed the aquarium				
I can use the formula for volume, $V = I \times w \times h$, or $V = B \times h$. I can		Length (ft)	Width (ft)	Depth, or Height (ft)	Volume (cu ft)
use 1 ft, 2 ft, and 3 ft as the depths.		3	1	1	3
I can use the clues the length is three times the width and depth		6	2	2	24
		9	3	3	81
How will I use the information? I will use the volume formula and a table to list all of the possible combinations of lengths, widths, and depths.	So, the volumes of the aquariums are 3 cubic feet, 24 cubic feet, and 81 cubic feet.				

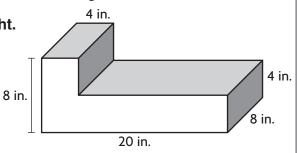
- 1. Jamie needs a bin for her school supplies. A blue bin has a length of 12 inches, a width of 5 inches, and a height of 4 inches. A green bin has a length of 10 inches, a width of 6 inches, and a height of 5 inches. What is the volume of the bin with the greatest volume?
- 2. Suppose the blue bin that Jamie found had a length of 5 inches, a width of 5 inches, and a height of 12 inches. Would one bin have a greater volume than the other? **Explain.**

Find Volume of Composed Figures

A composite figure is a solid made up of two or more solids. To find the volume of a composite figure, first find the volume of each solid that makes up the figure. Then find the sum of the volumes of the figures.

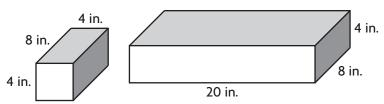
Find the volume of the composite figure at right.

Step 1 Break apart the composite figure into two rectangular prisms. Label the dimensions of each prism.



Prism 1

Prism 2



Step 2 Find the volume of each prism.

$$V = (I \times w) \times h$$

$$V = \underline{4} \times \underline{8} \times \underline{4}$$
 $V = \underline{20} \times \underline{8} \times \underline{4}$

$$V = 128 \text{ in.}^3$$

Prism 2

$$V = (I \times w) \times h$$

$$V = 20 \times 8 \times$$

$$V = 640 \text{ in.}^3$$

Step 3 Find the sum of the volumes of the two prisms.

Volume of Prism 1 + Volume of Prism 2 = Volume of Composite Figure

640 in.³ = Volume of Composite Figure

= Volume of Composite Figure

So, the volume of the composite figure is 768 in.3

Find the volume of the composite figure.

