

Crestt Series Features - Soap and Faucet

- Refined, high arc design pairs with Verge[™] faucet model S53-3100
- Matching soap and faucet designs that integrate seamlessly with Bradley lavatories**
- · Chrome-plated cast brass construction with optional in-stock PVD finishes*
- · Sensing optimized to eliminate false activations and maximize battery life
- Vandal-resistant features include concealed sensor package, durable PVD finish options, and rotation-resistant gasket/washer
- · Patents pending

Soap Key Features

- Foam or liquid soap options
- · Top-fill individual and multi-feed tank options
- Utilizes universal bulk soap
- Vandal-resistant features
- Multi-station system supplies up to 6 soap dispensers
- Smart Sense System Elegant translucent ring at the base of each dispenser gives a glowing indication of low battery, low soap, and overflow conditions
- · Audible warning to stop filling before overflow occurs
- · Spout reach designed to optimize handwashing space
- Touch-free infrared sensor-operated
- Power supply options to meet your application battery pack or single AC plug-In adapter or AC adapter splitter assembly that accommodates up to 4 devices
- Cast brass spout construction with durable, environmentally-friendly finish*

Specification

Refined, high arc design pairs with faucet model \$53-3100 and integrates seamlessly with Bradley lavatories**. The dispenser is available with an individual or top fill multi-feed tank that is compatible with bulk foam or liquid soap. The multi-feed station system supplies soap to up to 6 soap dispensers. Activation through a touch-free infrared sensor that pairs seamlessly with Bradley's faucet dual sensor technology to eliminate false activations and maximize battery life. Dispenser shall feature chrome-plated cast brass construction with optional in-stock PVD finish. Vandal-resistant features include concealed sensor package, durable PVD finish options, and rotation-resistant gasket/washer.

Overall Spout Dimensions

- Height: 51/2" (140 mm)
- Width: 2" (51 mm)
- Depth: 51/2" (140 mm)

Capacity

- Individual tank: 70.5 oz (2080 ml) w/ 2850 estimated activations per tank
- Multi-feed tank: 166.5 oz (5026 ml) w/ 6930 estimated activations per tank
- · Multi-feed can support up to 6 soap dispensers

Verify all rough-in dimensions prior to installation. Consult local and national codes. Conformity and compliance to local and national codes is the responsibility of the installer.

Page 1 of 6 10/5/2022 This information is subject to change without notice. Bradley_Soap_Crestt_6-3100

Soap is shown with Polished Chrome finish.

Product Compliance



ADA / ICC ANSI A117.1, Citation 309.4

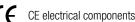




UL electrical components







Finishes



Click on any color swatch to view as a larger image.

Black Stainless*

Stainless'

Polished Chrome
Brushed Black St
Brushed Stainless
Brushed Bronze*
Brushed Brass*
Brushed Nickel*

*PVD Finishes, see PVD Finishes section.

* PVD Finishes

Physical Vapor Deposition is an intricate, environmentally friendly finishing process that molecularly bonds the finish to the faucet, creating a very hard, durable surface that will not corrode, discolor, or tarnish.

Compatible Bradley Products

- Verge Faucet Crestt Series
- Verge Lavatory Systems**
- <u>ELX Lavatory Systems</u>**
- <u>LD-3010 Lavatory Systems</u>**
- Multi-Feed Soap Tank Assembly

© 2022 Bradley P.O. Box 309. Menomonee Falls. WI 53052-0309 800 BRADLEY (800 272 3539) +1 262 251 6000 bradleycorp.com

View Latest Version



Operation

Place hands under soap spout and hold for approximately 1.75 seconds. Spout will dispense liquid or foam soap depending on option selected.

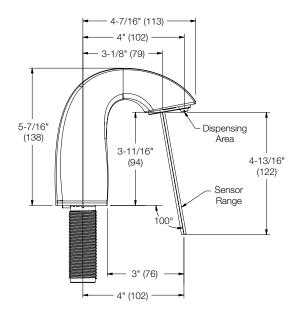


Allows 3 activations per 7.5 seconds. Liquid: 0.65 ml to 0.80 ml per activation

Foam: 0.75 ml (liquid state) to 1.35 ml (foam state) per activation

Sensor Technology

Infrared sensor with 4–5" (102–127 mm) activation range[†] that pairs seamlessly with Bradley's faucet dual sensor technology to eliminate false activations and maximize battery life. See Sensing Dimensions diagram.



[†] A minimum of 5" (127 mm) clearance between the sensor and surface or bowl is needed to ensure proper function of the sensor. For information on specific applications, please contact Bradley Technical Service.

Indicator Lights

- Power ON (spout location): Flashes red for 1.2 seconds
- Power ON (multi-feed): Flashes green/red 3 times
- · Soap dispense activation: Single flash green light
- · Low power indication: Continuously flashing green light
- Low soap level: Flashes red when soap level is below 25% capacity
- Overflow condition: Steady red light with audible indication from buzzer lasts 2.5 seconds when fill level reaches 90% capacity

Verify all rough-in dimensions prior to installation. Consult local and national codes. Conformity and compliance to local and national codes is the responsibility of the installer.

Page 2 of 6 10/5/2022 This information is subject to change without notice. Bradley_Soap_Crestt_6-3100 View Latest Version

© 2022 Bradley P.O. Box 309, Menomonee Falls, WI 53052-0309 800 BRADLEY (800 272 3539) +1 262 251 6000 bradleycorp.com

Power Source

Choose a power supply that meets your application:

(Power source is not automatically included with Verge soap dispensers and must be chosen from the list below.)

- Individual AC power adapter option for 120V/230V for use on a single device

Ordered separately:

 AC adapter splitter assembly accommodates up to 4 devices. Use when desired to serve in combination of multiple devices (faucet, soap dispenser, and multi-feed soap tank assembly) and/or stations. (Electrical Plug Type B***)

[‡]Quantity (4) D-cell batteries included with battery pack

Mounting

Verify all rough-in dimensions prior to installation. Mount dispenser in 13%" (35 mm) diameter hole in lavatory or countertop 11/2" (38 mm) from edge of sink. *Accurate mounting is important to eliminating any sensor interference.* Shank will accommodate a maximum counter thickness of 11/2" (38 mm). In applications where the soap spout does not allow for the minimium 4" (102 mm) clearance from the spout's sensor to the surface or bowl, a 1/2" spacer is available. Contact Bradley Customer Service in the event a spacer is needed.

Product Materials

- Spout assembly: Chrome-plated cast brass w/ optional in-stock PVD finish
- Control box: ABS plastic
- Battery box: ABS plastic
- Soap tank: Polypropylene

Soap Specifications

- Non-proprietary bulk soap (select foam or liquid)
- Liquid: Viscosity range of 100-5,000 cPs
- Foam: All-purpose foam hand soaps and antibacterial foam soaps containing PCMX and/or Triclosan

Vandal Resistance

- Concealed sensor package deters vandalism
- Durable PVD finish is scratch resistant
- Rotation-resistant gasket/washer
- Tamper resistant screw



Model

6-3100	Verge Deck-Mounted Soap Dispenser – Crestt Series	
Required Selections (must select one from each category)		
Activation Type (select one)		
R	Infrared Sensor Operation	
Soap Type (select one)		
F	Foam	
L	Liquid	
Fill System	(select one)	
Т	Single (Top fill at spout)	
м	Multi-Feed (Shared Tank, Top-Fill Port)	
Finish Type (select one)		
PC	Polished Chrome	
BB	Brushed Black Stainless	
BS	Brushed Stainless	
BZ	Brushed Bronze	
BR	Brushed Brass	
BN	Brushed Nickel	
Power Supply (select one)		
A14-029	AC Adapter - Electrical Plug Type B	
A14-030	Battery Pack (includes 4x D-cell batteries)	
NONE	No Power Supply Provided – must purchase A14-031 separately***	

Additional Parts for Purchase (Purchased Separately)

Feature	Part Number
*** AC Adapter Splitter Assembly accommodates up to 4 devices when desiring a combination of multiple devices (faucet, soap, & multi-feed soap tank assembly) and/or stations. (Electrical Plug Type B)	A14-031
Multi-Feed Soap Tank Assembly	6-SOAP-MFT

Verify all rough-in dimensions prior to installation. Consult local and national codes. Conformity and compliance to local and national codes is the responsibility of the installer.

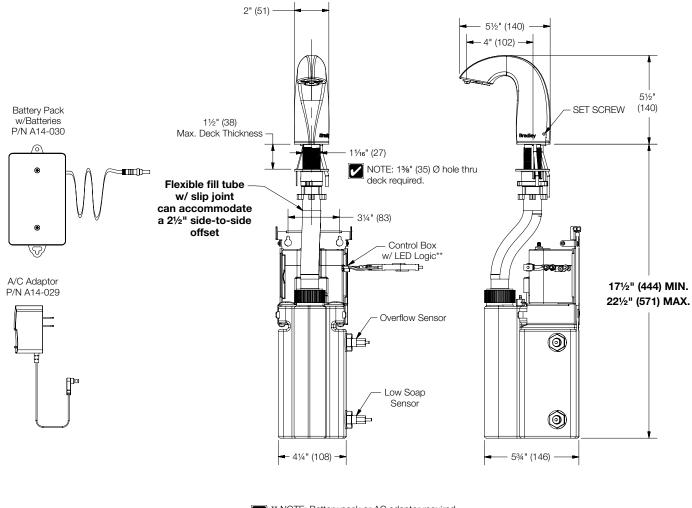
View Latest Version

© 2022 Bradley P.O. Box 309, Menomonee Falls, WI 53052-0309 800 BRADLEY (800 272 3539) +1 262 251 6000 bradleycorp.com



Dimensions – Single Top-Fill

Note the dimension tolerances (bolded in the illustration below) before installation. Failure to adhere to these tolerances can cause the dispenser to work improperly.



** NOTE: Battery pack or AC adaptor required. AC power source required to be within 54" (1371) of the control box.

Verify all rough-in dimensions prior to installation. Consult local and national codes. Conformity and compliance to local and national codes is the responsibility of the installer.

Page 4 of 6 10/5/2022 This information is subject to change without notice. Bradley_Soap_Crestt_6-3100 View Latest Version

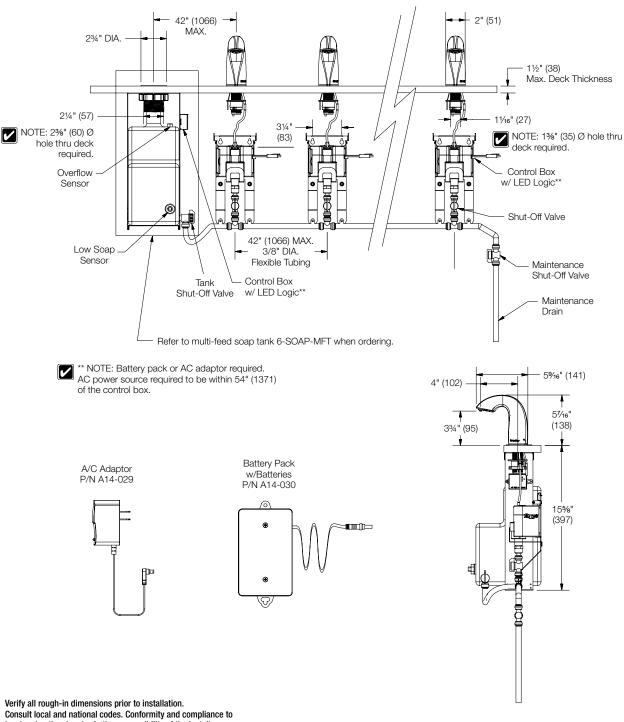
© 2022 Bradley P.O. Box 309, Menomonee Falls, WI 53052-0309 800 BRADLEY (800 272 3539) +1 262 251 6000 bradleycorp.com

(mm)

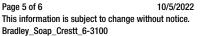


Dimensions – Multi-Feed System - End Tank





local and national codes is the responsibility of the installer.



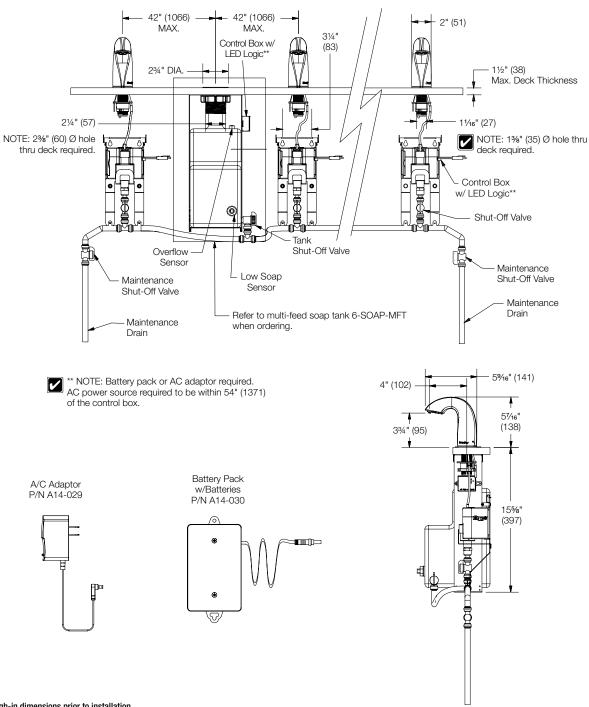
View Latest Version

© 2022 Bradley P.O. Box 309, Menomonee Falls, WI 53052-0309 800 BRADLEY (800 272 3539) +1 262 251 6000 bradleycorp.com

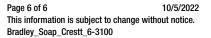


(mm)

Dimensions – Multi-Feed System - Mid Tank



Verify all rough-in dimensions prior to installation. Consult local and national codes. Conformity and compliance to local and national codes is the responsibility of the installer.



View Latest Version

© 2022 Bradley P.O. Box 309, Menomonee Falls, WI 53052-0309 800 BRADLEY (800 272 3539) +1 262 251 6000 bradleycorp.com