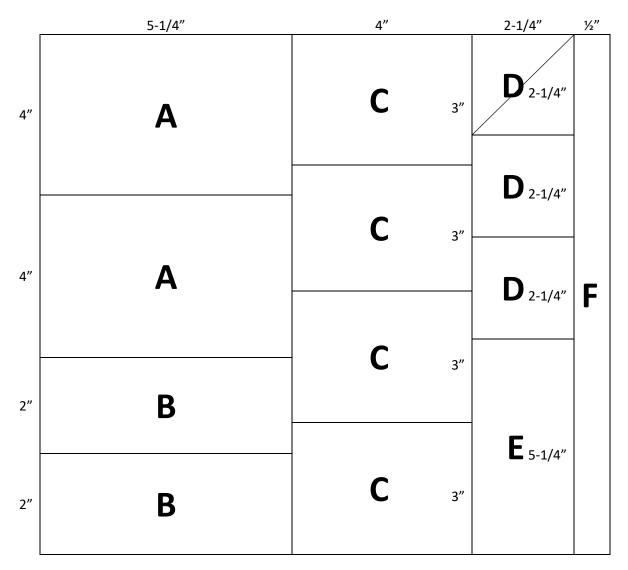
Jessica Taylor's One Sheet Wonder Card Club

October 2016 Template

12" x 12" paper



For cutting tips & how to use this template to turn one sheet of 12x12 paper into a stack of cards, watch the video at www.inkitupwithjessica.com/how-to-make-one-sheet-wonder-cards


Striped & Seashell One Sheet Wonder Cards

with the October 2016 One Sheet Wonder Club Template




13 Cards from 1 sheet of 12" x 12" paper!





Dapper Denim card base: 5-1/2" x 8-1/2" Very Vanilla: 2-1/2" x 3-7/8" Dapper Denim: 2-5/8" x 4"



Dapper Denim card base: 5-1/2" x 8-1/2" Very Vanilla: 2-3/8" x 3-1/2"

B Cards



Dapper Denim card base: 5-1/2" x 8-1/2" Very Vanilla: 2-1/2" x 2-3/4"




Dapper Denim card base: 5-1/2" x 8-1/2" Very Vanilla: 2-1/2" x 2-3/4" Mint Macaron: 2-3/4" x 3"

C Cards




Dapper Denim card base: 5-1/2" x 8-1/2" Very Vanilla: 4" x 5-1/4" Dapper Denim: ¼" x 4"



Dapper Denim card base: 4-1/4" x 11" Very Vanilla: ½" x 4" Circle Size: 2"



Dapper Denim card base: 4-1/4" x 11" Very Vanilla: 3-1/8" x 4-1/8" Circle Size: 1-3/4"




Mint Macaron card base: 5-1/2" x 8-1/2" Dapper Denim: 3-1/4" x 4-1/4" Circle Size: 1-3/4"

D Cards




Dapper Denim card base: 4-1/4" x 11" Very Vanilla: 2-3/4" x 2-3/4"



Dapper Denim card base: 4-1/4" x 11" Square Size: 1-7/16" and 1-5/8"



Dapper Denim card base: 5-1/2" x 8-1/2" Very Vanilla: 2-1/4" x 2-1/4" (greeting) & 2-3/8" x 2-3/8"



Dapper Denim card base: 5-1/2" x 8-1/2" Very Vanilla: 2-3/8" x 2-7/8" Mint Macaron: 2-5/8" x 3-1/8"



Dapper Denim card base: 5-1/2" x 8-1/2" Very Vanilla: 4" x 5-1/4"

Stamps:

From Land to Sea stamp set (A card 1) Fresh Fruit stamp set (A card 1, B card 1, C card 1) Sprinkles of Life stamp set (A card 2) Balloon Builders stamp set (B card 1, C card 1) Thankful Thoughts stamp set (B card 2) No Bones About It stamp set (C cards 3 & 4, D card 2) Tin of Card stamp set (C card 4) Stylized Birthday stamp (D card 1) One Big Meaning stamp set (D card 3) Lovely as a Tree stamp set (E card) Confetti Celebration stamp set (E card) Scenic Sayings stamp set (F card) Ink:

Dapper Denim Classic Stampin' Pad Mint Macaron Classic Stampin' Pad Soft Sky Classic Stampin' Pad Soft Suede Classic Stampin' Pad VersaMark Pad (dinosaur background on D card 2) Soft Suede Stampin' Write Marker (tree trunk on E card)

One Sheet Wonder Paper: By the Shore Designer Series Paper

Card stock: Very Vanilla Dapper Denim Mint Macaron

Punches: Tree Builder (A card 2) Balloon Builder (B card 1, C card 1, D card 1) 2" Circle (C card 2) 1-3/4" Circle (C cards 3 & 4) Decorative Label (C card 4)

Big Shot: Layering Circles Framelits (C card 2) Layering Square Framelits (D card 2)

Embellishments: Dapper Denim 3/8" Ruched Ribbon Gold Baker's Twine (from Holiday catalog trio pack)

Tools: Clear Wink of Stella Glitter Pen (A card 1) White Stampin' Chalk Marker (D card 1) Paper Snips Stamping Sponges Blender Pen

Adhesives: SNAIL adhesive Stampin' Dimensionals Glue Dots