

**2012** 

Auto Parts Specialists SEPTEMBER

SEPTEMBER • OCTOBER • NOVEMBER • DECEMBER

#### JUMP-N-CARRY® PRO 660

- The most powerful jump starter on the market
- 1700 peak amps
- · Weighs only 18 lbs.



\$14900

#JNC660 (SLR)



SOLAR

#### 1/2" IMPACT WRENCH

- 750 ft. lbs. of quiet power
- 1100ft, lbs. of breakaway torque
- · One hand forward/reverse
- Quiet Tech™ exhaust system delivers 82 dBA
- Weighs only 4.3 lbs.



\$179<sup>00</sup>



### 7"/9" VARIABLE SPEED POLISHER

- 12.0 amp ball bearing motor
- . Heat-treated precision cut geers
- Variable speed trigger to control speed from 0 to dialed maximum setting

\$229<sup>00</sup>
#DWP849 (DEW)

DEWALT

### MULTI-PURPOSE ANGLE DIE GRINDER

- Powerful motor delivers 0.25 HP (0.19 kW) at 21,000 rpm free speed
- Durable ball-bearing construction
- · Strong aluminum housing
- Tool comes with 1/4" and 6 mm collets and two wrenches

\$7150 #301B (ING)



#### 9000 WATT MOBILE GENERATOR W/ELECTRIC START

- Powered by 15HP OHV forced air-cooled, 4 stroke engine
- Runs 8.5 hours @ 1/2 load
- Operating noise 76dB
- Outlets: (2) AC 120V,
   (1) 120V twist lock
   (1) 120/240V
   twist lock (1)
   12V DC

\$84900 #GG900E (COL)



## PRESSURIZED WASTE OIL DRAIN

- Large 20 gallon capacity
- · Large 18" bowl
- Telescopic bowl ranges from 44 72"

LINCOLN

\$525<sup>00</sup>



# PLASMA CUTTER W/AIR COMPRESSOR

- 120 volts / 12 amps
- Easily cuts 1/8"
- Severs up
  to 1/4"
- Duty cycle: 25% @ 12 amps

\$85900

#00317 (FWP)

INDUSTRIES, INC.



### **TABLEOFCONTENTS**

A/C Recycling	1
Battery	4
Brake Lathe	20
Cleaning	
Compressors/Air Line	7
Diagnostic/Test Equipment	10
Lifting	13
Lubrication	17
Paint & Body	21
Power Tools	23
Shop.	
Shop / Sandblast	34
Tire Service	
Tool Storage	35
Welding	36

### STOCKINGCODE



Items designated with the icon will be shipped direct from the factory.





#### ADROIT-PRO DIGITAL **BATTERY & SYSTEM TESTER**

- . 6 and 12 Volt Battery Testing
- Operating Range: 1.5V-15V
- Testing Capacity: 40-2000 CCA
- Tests Against Multiple Rating Systems

#BA44 (SLR)

SOLAR



#### PROFESSIONAL WORKSHOP VISE

- . High quality construction for extra durability and full strength performance at any jaw opening
- 360 degree swivel base
- Machined base plate smooth swivel
- "V" notches for vertical gripping, built in pipe jaws

#64055 (KEN)



### PLASTIC LOW PROFILE JEEPERS CREEPERS®

- Body-fitting design
- . Six, pop-in style 2" urethane wheels
- Low profile, 7/8" clearance
- · Super rugged, one piece plastic body
- · Resistant to solvents, grease & fuel

#92102-BTB (LIS)



### SUNEX

### Sunex Tools HOT Deals!

#### **3 TON CAPACITY** SERVICE JACK

- · A heavy duty jack that features extra wide front wheels
- Round saddle made from stamped steel
- Heavy gauge steel frame
- Heavy duty swivel rear casters



#6603 (SUN)

### 3.5 TON SERVICE JACK w/QUICK

- 12 strokes or less to high height under load
- Dual piston power unit



#66037 (SUN)

### 22 TON AIR/ RUCK JACK

- · Low height 9"; raised height 17"
- Chrome plated lift arm
- Self-retracting ram springs
- Push valve lever
- 3 position lock lever

#6622 (SUN)

- 1000 lbs. capacity
- Low height 35.5" to high height 79.5"



#7793B (SUN)

©2012 Parts Warehouse, Inc. its subsidiaries and affiliates do not manufacture any of the products listed in the ToolTalk Catalog. PWI disclaims any warranty under the ToolTalk catalog implied warranty of merchantability and fitness for a particular purpose and any responsibility for the content of each manufacturer's warranty. PWI reserves the right to limit quantities and to correct pricing errors and the right to substitute products of equal or greater value. Prices good at participating Bumper to Bumper Auto Parts stores. Errors in prices, descriptions, and/or illustrations of them are not the responsibility of Parts Warehouse, Inc., its agencies or affiliates. Some items may require special order.




### A/C RECYCLING



#### STANDARD SIDE WHEEL MANIFOLD SET

R-12 manifold gauge set with three color coded hoses and fittings



with 36" hoses #40153 (ROB)



#### R134A MANIFOLD **HOSE KIT**

- Brass manifold with easy to-grip handles
- R12/R134a gauges, PSI, and °F temp
- 1/2" ACME bottom ports
- Rear R134A and 1/2" ACME / fittings for holding hoses
- 90° manual couplers

#45111 (ROB)



#### **SERVICE COUPLERS FOR R134A**

• 18190A - Low side coupler. blue actuator





42<sup>19</sup>ea. #18190A/18191A (ROB)

CHORINAIR

#### **UNIVERSAL** REPLACEMENT **GAUGES**





Compound Gauge Pressure Gauge 2300

#11794 (ROB) Replaces 11692

#11795 (ROB) Replaces 11693

RIMAIR

#### **THERMOMETERS**

- · Includes pocket-clip carrying case for protection & easy access
- · Easy to read dial faces



#10597 - 1" (ROB) #10945 - 1 3/4" (ROB)

COBINAIR

#### AIR VAC R12-R134A

 Connect back fitting to compressed air source & front fitting to center hose of a standard manifold set attached to an A/C system

Compressed air driven - no oil or moving parts

**67**00 #34970 (ROB)

### VACUUM PUMP & **GAUGE SET**

• Set includes (1) #6909 3 cfm Vacuum Pump and (1) #6715B R134a Brass



#### 5 CFM **VACUUM PUMP**

• Two-stage performance using Twin-Port Technology™

 Lightning fast design removes moisture & non-condensable gases

 Lightweight, durable construction for easy handling

#6912 (FJC)



#### **SMART-CHARGE** R-134a RECHARGE KIT

- Accurately measure & charge R-134a A/C systems
- Built-in temperature sensor
- Easy to read light indicator
- Trigger dispenser



#425 (FRE)





### A/C RECYCLING



### ELECTRONIC LEAK DETECTOR

- One hand operation
- Audible & visual leak indicators
- Threshold balancing control
- Volume control
- · Reliable technology

**212**<sup>00</sup>

#16600 (ROB)

# HEATED PENTODE® REFRIGERANT DETECTOR

- Heated Pentode® sensor technology
- Tri-color visual leak size indication
- Detects all CFC, HFC, HCFC's including R-12, R-22, R-123, R-134A, R404A, R407A, R408A and R-410A
- Tactile keypad controls
- Rechargeable batteries



#### CORDLESS/ RECHARGEABLE TRUE UV LED LIGHT

- 12 LED's produce hi intensity true UV light
- UV enhancing glasses
- Battery charger included

charger in the second s

123<sup>00</sup>

#16345 (ROB)

#### ROBINAIR ETE IIV IEAK

## COMPLETE UV LEAK DETECTION KIT

- Powerful 50 watt/12 volt UV lamp with cord and battery clips
- Injection gun, R-134a hose & R-12 adapter
- 4 universal A/C dye twist-on cartridges (#16351 enough dye for 20 applications
- UV enhancing glasses w/dye cleaner

19900

#16350 (ROB)

ROBINAIR

#### UNIVERSAL A/C DYE

- Four 1 oz. twist-on replacement cartridges
- Enough dye for 20 applications
- OEM-approved and SAE certified dye
- Service stickers included



5800/cs

#16356 (ROB)

ROBINAIR



- The best kit in UV leak detection.
- Injection gun with R-134a hose and R-12 adapter
- 4 universal A/C dye twist-on cartridge (#16356)... enough dye for 20 applications
- Service stickers

11700

#16355 (ROB)

ROBINAIR

#### QUICK CHANGE FILTER

Fits 17400A, 17700A, 34400 & 34700 machines

**69**00

#34430 (ROB)



#### SPIN-ON NEW STYLE FILTER

Fits 17700A, 34134A, 34700 1999 machines

**69**00 #34724 (ROB)



#### PREMIUM HIGH VACUUM PUMP OILS

Engineered to maintain maximum viscosity at high running temperatures

Ouart Bottle-

739

#13203 (ROB)



Gallon Bottle-

#13204 (ROB)

COBINAIR

Premium

PumpOil

#### FIN STRAIGHTENER

- Handy six-in-one straightener cleans and straightens condenser and evaporator coil fins.
- Straightener sections are clearly marked for fin size.
- 8, 9, 10, 12, 14 and 15 fins per inch



15<sup>99</sup>

#18403 (ROB) ROBINAL



### A/C RECYCLING



#### **COOL-TECH** RECOVERY, RECYCLING, RECHARGING

- Combines simple operation with superior accuracy
- · Recovers, recycles, evacuates. leak tests, & recharges R-134a quickly and accurately
- Semiautomatic function



#### **COOL-TECH** RECOVERY, RECYCLING, RECHARGING

- Combines simple operation with superior accuracy
- Recovers, recycles, evacuates, leak tests, & recharges R-134a quickly and accurately
- FULLY automatic function



#### PREMIUM A/C RECOVERY, RECYCLING, RECHARGING

- Fully-automatic function
- Automatic dve inject
- Automatic oil measure & inject
- A/C system flush
- Save & print before & after service data
- Indicator light & notification alarm





### **BATTERY EQUIPMENT**



#### **PRO-LOGIX BATTERY MAINTAINERS**



- Automatic operation
- 6 and 12 Volt charging
- Compatible with multiple battery types including
- Conventional, AGM, Gel Cell, Spiral Wound, and **Deep Cycle Batteries**
- Smart Clamp Technology Outputting current only when a proper battery connection has been made

  • Multiple output options - includes clamp set (PLA51)
- and ring set (PLA52) (12V plug set available PLA53)



#PL2110 (SLR)

6/12V. 3.5 amp

SOLAR !

**#PL2135 (SLR)** 

#### 1 AMP MANUAL **PORTABLE** CHARGER



- · Warms average car battery overnight
- Motorcycle, garden tractor, snowmobile
- 1 amp 6/12 volt slow charge

#1001 (SLR)

Reg. user \$44.29 SOLAR

#### **ON-BOARD** BATTERY CHARGER

- Maintain 12 volt batteries without overcharging
- Fully automatic-LED charge status
- Can be permanently mounted



#1002 (SLR)

Reg. user \$62.51 SOLAR





#### 6/12V, 6/2 AMP SMART CHARGER





- 6 and 12 Volt Operation
- . 6 amp high; 2 amp low charge rate
- Automatic operation
- · Properly charges multiple battery types
- · Smart clamp technology for ease and safety
- Polarity protection
- Soft start mode for deeply discharged batteries
- LED progress bar alert to charging progress
- Unique, lightweight design
- Integrated cable management

#4506 (SLR)

SOLAR !

#### 12V, 12/6/2 AMP SMART CHARGER

- 12 Volt Operation
- 12 amp fast; 6 amp medium; 2 amp low charge rate
- Automatic operation
- Properly charges multiple battery types
- · Smart clamp technology for ease and safety
- Polarity protection
   Soft start mode for deeply discharged batteries
- · Digital display alerts to charging progress
- Unique, lightweight design
- Integrated cable management

#4512 (SLR)

SOLAR

#### 2V, 20/10/2 AMP SMART CHARGER

- 12 Volt Operation
- 20 amp fast; 10 amp medium: 2 amp low charge rate
- Automatic operation
- Properly charges multiple battery types
- Smart clamp technology for ease and safety
- Polarity protection
- Soft start mode for deeply discharged batteries
- · Digital display alerts to charging progress

BATTERY TESTER

- Unique, lightweight design
- Integrated cable management

 100 amp load tester

batteries to

1000 CCA

4000

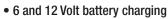
#1852 (SLR)

Tests

#4520 (SLR)

SOLAR 🛚

#### PRO-LOGIX BATTERY CHARGERS / MAINTAINERS



- Fully automatic operation
- Advanced multi-phase charging process
- Properly charges all battery types
- Soft Start Mode for severely depleted batteries
- Recondition Mode rejuvenates distressed batteries
- . Enhanced maintenance mode for ideal long term storage
- Temperature compensation for more effective charging
- Reverse Polarity Protection and Battery Fault Detection
- Data rich display provides detailed feedback during charging

10/6/2 AMP

#PL2310 (SLR)

20/10/2 AMP

#PL2320 (SLR)

### SOLAR \*

#### 10/2/55 MANUAL CHARGER/STARTER

- Powerful 55 amp UL rated engine start
- · Color coded, full size ammeter
- 10 amp high, 2 amp low charge
- 10 amp 12 volt moderate charge



#1050C (SLR)

Reg. user \$110.52 **SOLAR** 

#### 10/2/55 AUTO CHARGER/STARTER

- Powerful 55 amp UL rated engine start
- Automatic technology 12 volt
- Temperature compensated
- 6/12 volt charging



#1060C (SLR)

Reg. user \$142.28 **SOLAR** 

### Reg. user \$58.29 **SOLAR** # 15/2/100 AUTO

**CHARGER/STARTER** 

- Powerful 100 amp UL rated engine start
- Automatic technology 12 volt
- 15 amp high, 2 amp low charge
- 6/12 volt charging



#1160C (SLR)

Reg. user \$227.95 **SOLAR** 





#### 6/12V WHEELED **BATTERY CHARGER**

- 40 Amp 12V fast charge rate
- 20 Amp 12V medium charge
- 5 Amp 12V low charge rate
- 40 Amp 6V charge rate
- 200 Amp 12V engine starting assistance



#4725 (SLR)

SOLAR :

#### **INTELLIGENT** WHEELED CHARGER w/ENGINE START

- 60/40/15/5A charge rates
- 275A of Engine Starting Assistance
- Fully automatic operation
- · Properly charges all battery types

6/12V DIGITAL

**VOLTMETER** 

• Operating range of 4.5-19.9 volts

Features bright LED display

#PL3730 (SLR)



SOLAR !

#### **INTELLIGENT** WHEELED CHARGER w/ENGINE START

- 6/12/24 Volt
- 60/40/15/5A charge rates
- 250A of Engine Starting Assistance
- Recondition Mode rejuvenates distressed batteries



**509**00

#PL3750 (SLR)

SOLAR !

#### **DIGITAL BATTERY TESTER**

- · Quick 1-second initial results
- 125-1400 CCA range
- Analyze starting/ charging system voltages
- Tests 12V batteries
- Temperature and low charge compensation
- Detects and identifies loose leads and bad cells

#3183 (OTC) Reg. user \$230.95



Reg. user \$36.35

#BA1 (SLR)

SOLAR !

#### 12V BATTERY TESTER

- Operating range of 7-15 volts
- Capability to test batteries rated between 100-1200 cca
- Provides both a numerical and a pass/fail LED result





#### 12V BATTERY & SYSTEM TESTER

 Same features as the BA5 with the added convenience of charging and starting system testing

**87**00

#BA7 (SLR)

SOLAR \*

#### **ADROIT-PRO DIGITAL BATTERY & SYSTEM TESTER**

- 6 and 12 Volt Battery Testing
- Operating Range: 1.5V-15V
- Testing Capacity: 40-2000 CCA
- Tests Against Multiple Rating Systems
- 12 Volt Starting and Charging **System Testing**



#BA44 (SLR)

SOLAR !

#### **DIGITAL BATTERY &** SYSTEM TESTER w/INTEGRATED PRINTER

- Complete testing solution for 6 and 12 Volt batteries and 12 and 24 Volt charging systems
- 1.5-30V Operating range
- 40-2000 CCA Testing capacity
- Integrated printer



#BA327 (SLR)

SOLAR





#### 12 VOLT COMMERCIAL STARTER/CHARGER w/AIR COMPRESSOR

- Automatic 10 Amp battery charger
- Jump starting based on battery installed
- 150 PSI air compressor with automatic shut-off switch
- 5' Retractable Jumper Cable leads
- Requires Group 31 battery (not included)





SOLAR \*

#### **HEAVY TRUCK** 12/24 VOLT COMMERCIAL CHARGER/STARTER

- Automatic 10 Amp Battery Charger
- 1400 cold cranking amps in 12 Volt
- 800 cold cranking amp in 24 Volt mode
- 10' Jumper Cable Leads
- Ships with (2) Group 31 Batteries





SOLAR !

#### **12-VOLT ULTRA-PORTABLE** JUMP STARTER

- Store anywhere, take anywhere unit
- 900 peak amps
- · Weighs just 9 lbs.
- · Features a flashlight, 12v outlet and full size clamps



#JNC300XL (SLR) Reg. user \$112.50

**SOLAR** 

#### **12-VOLT BOOSTER PAC**

- 900 peak amps
- 17 ampere-hour battery
- 1/2 amp charger included

**149**50

#ES2500 (SLR) Reg. user \$231.20

#### SOLAR \* **HD 12V BOOSTER PAC**

- 1500 peak amps
- 1 amp charger included
- Super power Genesis #ES5000 (SLR) Reg. user \$306.43

#### TRUCK PAC HD JUMP STARTER

- 3000 peak amps
- (2) 22 amp hour batteries
- LED battery status indicator
- Automatic recharging
- 54" heavy-duty cable
- Industrial grade, Hot Jaw™ clamps
- DC outlet to power a variety of 12 Volt accessories
- 1 year limited warranty

#ES6000 (SLR)

Reg. user \$581.52 SOLAR

#### JUMP-N-CARRY® 4000

- 1100 peak amps
- High impact ABS plastic case
- · Features the **Proformer Battery**

#JNC4000 (SLR) Reg. user \$229.81



INE4000



- jump starter on the market
- 1700 peak amps
- · Weighs only 18 lbs.



#JNC660 (SLR)

Reg. user \$317.77 The Professional of Parts

#### JUMP-N-CARRY® 1224

- Choice between 12& 24 volt power
- 3000 peak amps @ 12 volt
- 1700 peak amps @ 24 volt

**569**00

#JNC1224 (SLR) Reg. user \$842.61



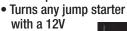
Jump-N-Carry





#### **SOLAR OBD II MEMORY SAVER CONNECTOR**

 Interface connector between a jump starter and vehicle's OBD II port



power port into a memory saver



**16**75 #ESA30 (SLR)

SOLAR :

#### **SOLAR POWER INVERTERS**

Stable, clean and reliable power with high surge capacity for use in powering a wide variety of electronics, appliances and power tools!







#PI1500X (SLR) **150 Watt** 

**32**50

Reg. user \$54.38

#PI5000X (SLR) 500 Watt **84**50

Reg. user \$122.48

#PI15000X (SLR) 1,500 Watt

**799**00

Reg. user \$457.38

#PI20000X (SLR) 2,000 Watt

**30**00

Reg. user \$500.84

SOLAR \* #PI10000X (SLR)

1,000 Watt

Rea. user \$258.89

#PI30000X (SLR) 3,000 Watt





### COMPRESSOR/AIR LINE





PREMIUM SERIES DIRECT DRIVE, **ELECTRIC** 

#PP1982012 (COL)



#### PREMIUM PLUS SERIES OIL LUBRICATED, **BELT DRIVE**



**619**00

#IL1982713 (COL)

Model No.	Running	Voltage/	CFM	CFM	Tank Size	Tank	Working	No. of	Certified	Weight	Limited
	HP	Amps	@40 PSI	@90 PSI	(gallons)	Style	Pressure	Cylinders		(lbs.)	Warranty
PP1982012	1.9	120/15	7.7	6.0	20 ASME	Horz./Port.	95 -125 PSI	1	UL & CSA	113	1 year
IL1982713	1.9	120/240/15	7.1	5.7	27 ASME	Vert./Port.	100-130 PSI	2	UL & CSA	148	2 years

#### CONTRACTOR® SERIES OIL LUBRICATED, BELT DRIVE



- Long lasting twin cylinder pump
- Twin wheelbarrow tank design
- Low profile handle design w/grips

#CT-5590816.02 (COL)

With 5.5HP Honda Engine

#CT-5590816 (COL)



Model No.	Engine	Engine	CFM	CFM	Tank Size	Tank	Working	No. of	Weight	Limited
	HP	Type	@40 PSI	@90 PSI	(gallons)	Style	Pressure	Cylinders	(lbs.)	Warranty
CT-5590816.02	6.0	Subaru	10.9	8.9	8	Wheelbarrow	100-130 PSI	2	151	2years
CT-5590816	5.5	Honda	10.9	8.9	8	Wheelbarrow	100-130 PSI	2	151	2years



### COMPRESSOR/AIR LINE



#### **10HP 230V 3 PHASE** ADVANTAGE

- 120 gallon tank
- 10 HP motor
- 34.8 CFM @ 175 PSIG
- Mounted mag starter
- · Auto tank drain
- · Air cooled aftercooler
- 5-year warranty





#### **5HP 230V 1 PHASE** AIR COMPRESSORS

- 80 gallon tank capacity
- 5 HP motor
- 16.5 CFM @ 175 PSIG
- Mounted mag starter
- Available in horizontal or vertical
- 5-year warranty

Horizontal #HR5-8 (CAC)



Vertical - shown #VR5-8 (CAC)





#### **ELECTRIC DRIVEN** AIR COMPRESSOR

- External 5 HP 230V one phase
- 80-Gallon vertical receiver
- Delivers 16.0 CFM @ 175 PSI
- 2-stage, 2 cylinder pump
- Cast iron pump

#5V80E1 (CAC)



**5HP 230V 1 PHASE** AIR COMPRESSORS

- 60 Gallon ASME tank
- 5 HP motor @ 3450 **RPM**
- 16.5 CFM @ 175 PSIG
- · Available in vertical or horizontal
- 2-year warranty

Horizontal #HRV5-6 (CAC)

Vertical



#VRV5-6 (CAC)

(vertical unit shown)

#### 7.5HP 230V 1 **PHASE ADVANTAGE** Mounted mag starter

- 7.5 HP
- 23.5 CFM @ 175 PSI
- Auto tank drain
- Low oil level monitor
- Vibration isolators
- · Air cooled aftercooler
- 5-year warranty

**3,069**00

#VR7F-8 (CAC)





- 13HP electric start, Kohler engine
- 23:2 CFM @ 175 PSIG
- 30 gallon ASME horizontal tank

#HGR7-3K (CAC) (shown)

With 11hp Honda Engine #HGR5-3H (CAC)



CHAMPION


#### **DUPLEX AIR COMPRESSOR**

- (2) 5 HP 1 Phase Electric Motors
- (2) Two Stage Pumps
- . Mounted on 80 gallon tank

CHAMPION

CHAMPION

- Total air delivery 33 **CFM @ 175 PSI**
- Automatic alternation
- 5 Year Warranty on motors & pumps
- Factory assembled - Plug and Play!



#HR5D-8 (CAC)





### **CLEANING EQUIPMENT**



#### **SHOP-VAC BULL DOG®**

- 4 gallon tank; 2.0 peak HP Includes 1-1/4" Dia. x 10' hose, round brush, crevice tool & gulper nozzle tool holder
- Included filters: foam sleeve, reusable disc
- 3-year limited warranty



#585-03-00 (SHV)



#### SHOP-VAC BULL DOG®

- 8 gallon tank; 4.5 peak HP
- Complete with 12' lock-on hose, (2 extension wands, 10" combination nozzle, squeegee insert, round brush, crevice

tool, gulper nozzle, cartridge filter

• 3-year limited warranty

#587-08-00 (SHV)



#### SHOP-VAC BULL DOG®

- 12 gallon tank; 6.5 peak HP
- Complete with 12' lock-on hose, (2) extension wands,12" floor nozzle with brush, squeegee insert, crevice tool, claw utility nozzle, ultra web filter
- 20 ft. cord, tank drain blower feature
- 1-year limited warranty

#962-12-10 (SHV)

3000 PSI



#### 2600 PSI PRESSURE WASHER

shop-vac

- 2.3 GPM
- 160cc Honda GC160 OHV engine
- . Dolly style configuration for maneuverability
- 9" pneumatic tires
- 25' x 1/4" high pressure hose



### **PORTABLE** PRESSURE WASHER

- 212CC magna force OHV engine
- 2.8 GPM max water flow
- 25' x 1/4" durable high pressure
- · Axial style pump with brass manifold
- On-board 1 gallon soap storage tank



#PWF0123000.01 (COL)

#PWFC132600.04 (COL)

#### **ELECTRIC MOBILE PRESSURE WASHER**



- Stainless steel tank shell
- Float tank with lid
- Stainless steel pump and motor console
- Belt driven triplex oil bath plunger pumps
- Low water burner protection
- Pressure relief valve
- Adjustable soap control
- Four wheel pneumatic tires

Model	Motor	Volt	PSI	GPM
216 RS	2.3 hp	115/1	1600	2.0
420 RS	5.0 hp	230/1	2000	3.8
530 R	10.0 hp	230/3	3000	5.0

#216RS (WHI) Reg. user \$3,709.00

#420RS (WHI) Reg. user \$4,829.00

#530R (WHI) Reg. user \$7,019.00



### DIAGNOSTIC/TEST EQUIP.



#### **FUEL PRESSURE TESTER KIT**

- · Safely test vehicle fuel pressure systems
- · Large, easy-to-read 1-100 PSI scale
- Pressure relief valve for safe, clean testina



#CP7818 (SNT) Reg. user \$56.99



#### **MASTER FUEL** INJECTION TEST KIT

- Checks fuel pressure on most PFI and TBI systems
- Adapts to work with test port, end of hose and in-line connections
- . Test GM, Ford, Chrysler, **Honda and Toyota**

#55700 (LIS)



#### **DELUXE NOID** LITE SET



- Quickly and easily tests electronic fuel injection systems on GM TBI. Bosch PFI. Ford TBI, GM PFI, Geo TBI & GM SCPI equipped vehicles
- Sturdy blow molded plastic storage case with extra tray

#W89500 (WIL)



#### **INDUCTIVE TIMING LIGHT**

- On/off touch control
- All metal inductive pickup
- Super bright Xenon flash
- One touch control
- Durable, plated **ABS** housing
- Heat resistant over molding on battery clips
- One year warranty

600

#CP7527 (SNT) Reg. user \$58.99



#### **ADVANCE INDUCTIVE TIMING LIGHT**

 All of the features of the CP7527 plus adjustable knob measures centrifugal, vacuum and computer advance

8000

#CP7528 (SNT) Reg. user \$102.99 **SUNDER**®



#### **STEM COMPRESSION TESTER**

- 0-300 PSI
- 0-2100 Kilopascal scale
- Universal rubber adapter
- · Handy push-in design

2000

#CP7821 (SNT) Reg. user \$24.99



#### **COMPRESSION TESTER KIT**

- 14mm & 18mm ends fit most opening
- grease resistant hose



#CP7827 (SNT) Reg. user \$41.99

**Sungro**®

### **DIGITAL DIESEL COMPRESSION**

#MV5535 (LIN)

#### **mityvac**

- Stores maximum compression value for up to 12 cylinders
- Backlit LC display
- Uses standard 9V battery
- Rubber boot protects gauge
- Sealed, grease-and oil-resistant gauge
- Displays values in PSI. Bar and kPa

#### **DIGITAL MULTITESTER**

- · Lg. digital display
- Color coded leads
- Battery operated
- Computer safe



#CP7674 (SNT) Reg. user \$48.99





## DIAGNOSTIC/TEST EQUIP. TOPIC



#### **POCKET ELECTRICAL TESTER**

- Tests volts, ohms, amps, decibels & batteries
- Analyzes a wide variety of electrical malfunctions
- · Fuse protection on all functions & ranges
- Rotary function switch
- Easy-to-read mirrored scale



#CP7848 (SNT) Rea. user \$20.99



#### 2012 TIRE PRESSURE **MONITOR MASTER KIT**



- Base Kit comes with CD containing all reset procedure manuals
- Master Kit same as base kit w/digital tire pressure gauge, 4-way valve tool, valve core torque driver & TPM electronic torque wrench

Base Kit **469**00

#3833B12 (OTC)

**Master Kit** 0900

#3833M12 (OTC)

#### **LEAK TAMER PLUS EVAP**

- Helps technicians diagnose EVAP trouble codes
- Uses UltraTraceUV™ technology
- Works with nitrogen, or shop air

93900

#6521 (OTC)





#### **CODESCOUT™ 2500 BILINGUAL OBD I & OBD II READER**

- OBD 1/OBD II code reader
- Software updateable via internet (software sold separately)
- Retain the most recently scanned vehicle's data and configuration
- OBD II code library built-in
- Dual language tool... English and Spanish
- Export data to a PC (software sold separately)
- Battery powered

#2500 (AUX)



#### **OBD II POCKETSCAN®**

- Compatible with 1996 and newer import & domestic vehicles as well as '94 & '95 **OBD II compliant vehicles**
- Reads/Erases codes
- · Displays emissions & MIL status
- Indicates number of codes pulled
- OBD II cable (attached), & manual included

#CP9125 (SNT) Reg. user \$135.99



#### **POCKETSCAN® PLUS**

- · Read and erase codes
- Display OBD II code definitions on screen
- Compatible w/all 1996 & newer vehicles
- Backlit display
- Provides visual indication when the tool is trying to communicate & retrieve data from an OBD II

vehicle

#CP9550 (SNT) Reg. user \$124.99



#### **OBD II AUTOSCANNER**

- Read & display live data
- Display OBD II enhanced code definitions
- Display generic trouble code definitions
- Compatible w/all 1996 & newer vehicles (OBD II)
- Read & display MIL status, I/M monitors, freeze frame data
- Tri-lingual
- USB updateable

#CP9575 (SNT) Reg. user \$186.99



#### **OBD II AUTOSCANNER PLUS**

- Code assist 4.3 million fixes
- Display, record & playback LIVE datastream
- LIVE real-time data
- ABS code read/erase
- Display enhanced code definitions
- Read & display VIN, CVN, Cal ID, IPT
- Optional battery power
- Asian ABS

#CP9580A (SNT)



#### **ELITE AUTOSCANNER PRO**

- OBD II enhanced codes (1996 and newer domestic vehicles) DTC Lookup Services for further help
- Graph data (1996 and newer)
- · Multilingual menu & options
- · Read, record & playback live sensor data
- OBD I functionality cables included for '84-'95 Ford. '84 - '95 GM and '89 - '95 **Chrysler vehicles**

**399**00

#CP9190 (SNT) Reg. user \$848.99





### DIAGNOSTIC/TEST EQUIP.



#### **GENISYS EVO® USA 2011 DELUXE** W/HEAVY DUTY STANDARD KIT

 Includes Genisys EVO® featuring the New System 5.0 with Code-Assist™ experienced-based Confirmed Fixes™ from identifix®, NEW USA 2011 Domestic/Asian with ABS and European 2010 software including Pathfinder, Repair-Trac®, Fast Fixes™ information, Heavy-Duty Standard software with cables, InfoTech Component Information software, Automated System Test™, **OBD II Smart Cable, USA Domestic OEM** vehicle cables (for GM, Ford, Chrysler, Jeep, Saturn), manuals, & carrying case.



**GENISYS EVO® USA** 2011 KIT w/DOMESTIC & ABS/AIR BAG CABLES

**GENISYS EVO® USA** 2011 KIT w/TIRE PRESSURE RESET TOOL

#3874TPR (OTC)

#### 2,09900 #3874 (OTC)

#### **GENISYS EVO® USA 2011 OBD II KIT**

• Includes Genisys EVO® featuring the NEW System 5.0 with Caode-Assist™ experienced-based Confirmed Fixes™ from Identifix®, NEW USA 2011 Domestic/Asian with ABS and European 2010 software including Pathfinder, Repair-Trac®, Fast Fixes $^{\text{TM}}$ information, InfoTech Component Information software, Automated System Test™, OBD II Smart Cable, manuals, and carrying case.



#3875 (OTC)

#### **USA 2011 DOMESTIC/ASIAN** w/ABS SOFTWARE BUNDLE KIT

 NEW Domestic 2011 model coverage for GM, Ford, Chrysler, Jeep & Saturn with Asian coverage for Tovota, Honda, Nissan, Mazda, Mitsubishi & more!



#3421-135 (OTC)

System 4.0. 4GB Card Required to Install, see 3421-138.

#3421-136 (OTC)

Same as 3421-135 above with System 4.0 4GB Mémory Card

#### **GENISYS 2011 SUPER BUNDLE PRODUCTIVITY KIT**

 This powerful kit maximizes technician productivity with the 4 most popular Genisys<sup>™</sup> options at a value price

#3421-137 (OTC)

#### **GENISYS SYSTEM 5.0** MEMORY EXPANSION KIT

• The memory card is pre-loaded for your convenience with all Genisvs application software.



**239**00

#3421-138 (OTC)

OIC

#### **GENISYS HEAVY DUTY** STANDARD STARTER KIT

#3421-79 (OTC) Reg. user \$995.95



OIC

#### **OBD II SMART CABLE**

#3421-88 (OTC)



#### PEGISYS DIAGNOSTIC SYSTEM TRADE-IN KIT

#### Handset Version

- USA Domestic/Asian vehicle subscription (6 months)
- · Scan diagnostic (Pathfinder), scope diagnostic (InfoTech), Repair-Trac **Experienced-Based information**
- Direct-hit technician 90 day test drive subscription (3825-54)
- J2534 reprogramming 3825-08 kit
- OBDII cable, USA Domestic OEM OBSI cables, USA/Asian OEM OBD I cables, **USB** cable
- Scope accessory kit
- Carrying case, OEM OBD I cable carrying case
- AirBridge™ wireless kit
- 100-240 volt power supply



Comes with coupon for 6-Month Extension to Domestic/Asian software updates and 3825-01 Euro Starter Kit with trade-in of any professional diagnostic scan tool!

#3825JT (OTC) Reg. user \$9999.99

#### **HEAVY DUTY READER**

- Class 4-8 truck coverage
- HD J1587/J1708 & J1939 CAN, engine, transmission ABS coverage and more for diagnostic trouble codes
- · Read and clear diagnostic trouble codes
- Internet update capable

#3418 (OTC) OTC





### **TOOL STORAGE**



#### 5-DRAWER ROAD CHEST

- · Neoprene seal
- Powder coat black paint
- Full length drawer
- Heavy duty slides



**579**00 ZRT2605BK (INT)

Overall	Witth	Deptie	Height
	26"	17%"	221
3 Drawers	23.	16	- 25
2.Diawro.	23.	16	467

#### **METAL TOOL STORAGE**

- Full length piano hinge
- Full size tray
- HD latches & handles
- Powder coat paint

21"Wx83/4"Dx12"H

HBP2103 (INT) 3 Drawer



3900 HBB1900 (INT) 19"Wx6"Dx61/2"H



**ECONOMY 5 DRAWER TOP CHEST** 



Available in Red

- · Great starter tool storage system
- Powder coat paint
- 3"x1" casters

	Width	Depth	Height
EFT2605	26"	12"	14 1/2"
ETB2703	27"	17 1/4"	30"

#### 10 DRAWER **TOP CHEST**

**CFT2610 (INT)** 

ROLLER **CABINET** 



- . Holds up to 150 lbs. per drawer Powder coat paint
- Heavy duty 5"x 1 1/4" casters
- 1600 lb. capacity

	Width	Depth	Height
CFT2610	26"	12"	18 7/8"
CFB2705	27"	18 3/4"	35 5/8"

#### **20" DIAMOND BACK TOOL BOX**

- Heavy-Duty
- Removable inner trav
- Strong double latch with padlock eyehole



W54020 (WIL)



W54026 (WIL)



#### 11 DRAWER TOP CHEST

63900 **CFT4211 (INT)** 

16 DRAWER ROLLER **CABINET** 

CFB4216 (INT)



- Holds up to 150 lbs. per drawer
- Powder coat paint
- Heavy duty 5"x 2" casters
- 2000 lb. capacity

	Width	Depth	Height
CFT4211	40 1/2"	17 7/8"	20 1/2"
CFB4216	41 1/2"	18 3/4"	42 3/8"





#### 2 POST ASYMMETRIC LIFT

· Surface mounted, frame contact lift

Electro-hydraulic operation



Cost of Installation

#SPOA10 (ROT) Reg. user \$5619.00 revolution.

#### 10,000 LB. CAPACITY LIFT

- Overhead padded switch bar
- Position vehicle doors in front or behind
- Top-mounted pull design hydraulic cylinder



revolution.



#### **DELUXE HI-LIFT JACK**

 Use as a winch, heavy equipment jack, fence stretcher and many more uses.

**89**00 #HL485 (HIL) Reg. user \$139.95



#### 1 TON **CHAIN HOIST**

- HD construction
- Heat treated bushings & bearings
- 8 ft. lift range

W4005DB (WIL)



#### 1 TON **POWER PULL**

- 18:1 leverage
- 12 ft. lift
- 3/16" galvanized aircraft cable

**9**00

### #18500 (AG) 2 TON **POWER PULL**

(Not Shown)

- 36:1 leverage
- 6 ft. lift
- 3/16" galvanized aircraft cable

#18600 (AG)

AMERICAN POWER P

#### 1000 LB. ENGINE **STAND**

- 4-wheel design
- Rotates 360° & locks in 6 positions
- HD reinforced mounting head

W41025 (WIL)



#### 750 LB. ENGINE **STAND**

- Sturdy tubular steel construction
- Multi-position locking mount
- T-shape design for added stability
- 4-wheel design

#8750 (SUN) Reg. user \$179.98



#### **20 TON CAPACITY** TRUCK RAMPS (PR)



- Accepts tire widths up to 16"
- Designed to elevate front or rear of truck to gain access to frame
- Rubber surface base prevents slippage

**665**00

#1520 (SUN) Reg. user \$1165.91







#### **20 TON SHORT BOTTLE JACK**

- Low height 6.62"
- High height 11.87"
- Ductile iron base
- Electrostatic paint for rust prevention
- Hydraulic bypass system prevents over-extension of ram



#4923A (SUN) Reg. user \$146.04



#### **HYDRAULIC BOTTLE JACKS**

- Electrostatically painted to prevent corrosion
- HD saddle for secure lifts
- · Heat-treated, large diameter extension screw
- Hydraulic bypass prevents over-travel of ram
- Ductile steel base

2-T JACK

300

#4902A (SUN) Reg. user \$31.71

8-T JACK **50**00

#4908A (SUN) Reg. user \$71.43 4-T JACK

**1**69

#4904A (SUN) Reg. user \$41.65

**12-T JACK** 

**3**50

#4912A (SUN) Reg. user \$85.71 6-T JACK

#4906A (SUN) Reg. user \$50.00

20-T JACK

9100

#4920A (SUN) Reg. user \$145.82



#### **20 TON AIR BOTTLE JACK**

**RATCHETING** 

**JACK STANDS** 

- · Operates either manually or pneumatically
- · Air hose swivels in any direction
- · Safety valve prevents over-loading
- · Raised height is 20.1"



#4920CAH (SUN) Rea. user \$472.53

Self-lock ratchet stud

#1003 (SUN) Reg. user \$67.91

#1006 (SUN)

Reg. user \$106.92



#### 2 TON FOLDING **ENGINE CRANE**

- 4000 lb. capacity
- chain &
- for easy

#W41029 (WIL)



#### **2 TON FOLDABLE ENGINE CRANE**

- Fast rising
- 4.25" base provides easy access for low ground clearance
- Legs & boom can be folded to save space
- · Chain & swivel hook
- Meets ASME PALD safety standards

499<sup>ŏ</sup>

#5218 (SUN) Reg. user \$876.01



#### 12 TON CAPACITY **JACK STANDS**

- Square based frame · Ductile steel column posts • Ductile steel column posts
  - · Self-lock ratchet stud
  - · Heavy duty welded base

maximum load control



Saddle provides

**169**00

#1012 (SUN) Reg. user \$269.69



#### 22 TON CAPACITY **JACK STANDS**

- Flat base with telescopic tubes
- . Modified V shaped saddle
- 22 ton capacity
- Low height 11.8"
- High height 19.7"



#1522 (SUN) Reg. user \$288.90







#### 1.5 TON SCISSOR **JACK**

- Lift range 4-15"
- Oversize base for stability and support
- Sturdy steel construction
- Meets or exceeds ASME PALD-2009



#W1600 (WIL)



#### **3/4 TON ATV/** MOTORCYCLE LIFT

- · Foot activated pump & release pedals for hands free operation
- Meter control release pedal
- Non slip rubber pads protect vehicle frame
- Automatically adjusts to different lift heights
- 2 nylon tie 🗞 🤏 downs included

21900

#6616 (SUN) Reg. user \$357.03



#### 1.5 TON RAPID **LIFT ALUMINUM FLOOR JACK**

- 3-5/8" to 17-1/2" lift range
- 47-3/4" cushion grip handle
- 3 pumps to maximum height
- 360° Swivel saddle with rubber cushion



W1630 (WIL)



#### **2 TON SERVICE** JACK w/QUICK LIFT

- · Lowest profile service jack in its class
- 12 strokes or less to high height when under load
- Dual piston power unit
- · Safety overload system
- Foam handle bumper

#6613A (SUN) Reg. User \$378.79



#### 2 TON LOW **PROFILE JACK**

- · Great for cars & light duty trucks
- 2-3/4" to 20" lift range
- · Dual pumps for faster lift
- Extended side flange
- Swivel casters
- · Rubber saddle



**149**00

#W1642 (WIL)



#### **3 TON CAPACITY** SERVICE JACK

- . A heavy duty jack that features extra wide front wheels
- Round saddle made from stamped steel
- Heavy gauge steel frame
- Heavy duty swivel rear casters

#6603 (SUN) Reg. User \$344.10



#### **2 TON SERVICE JACK**

- One piece handle
- · Flanged side plates for increased strength
- U-joint release mechanism for precise load control
- Sealed hydraulic pump
- · Pressure relief valve prevents overloading



#HW93642 (HW)



#### **3 TON SERVICE JACK**

- Heavy duty frame for rugged applications
- Longer chassis ideal for Trucks and SUV's
- Breather plug assembly
- Sealed hydraulic pump

• Full swivel rear casters



#HW93652 (HW)

HEIN-WERNER AUTOMOTIVE

### 3.5 TON SERVICE JACK w/QUICK

 12 strokes or less to high height under load Dual piston

power unit



#66037 (SUN) Reg. user \$491.03











- · Uniweld constructed hydraulic assembly
- Low lift 6.25"; High 22.5"



#6609 (SUN) Reg. user \$1,651.82





- Low height 8.661"; raised height w/adapter 23.35"
- · Narrow chassis design

Reg. user \$1,231.76

• 5" diameter composite wheels

· Self-retracting ram



#### 1200 LB. CAPACITY **TRANSMISSION JACK**

- Low lift 5-3/4" height
- Versatile saddle design allows for total adjustments in every

direction • 360 degree rotation of handle



#7750B (SUN) Reg. user \$724.51



#### 1.5 TON CAPACITY **TRANSMISSION JACK**

- · Used for removal, installation & moving of HD diesel truck transmissions
- · Low height 8.62"; raised height 36.62"
- Wide chassis for load distribution
- Slow controlled lowering of

1,19900

#7752C (SUN)

SUNEX

Reg. user \$2,143.36

#### TWO-STAGE TELESCOPIC TRANSMISSION JACK

- 1000 lbs. capacity
- Handles all passenger car, van, and light truck automotive transmissions, FWD transaxles and any air-cooled VW engines
- Greater lift range
- Low height 35.5" to high height 79.5"
- NEW-Slow release valve

#7793B (SUN) Reg. user \$969.33



- Low height 35.5"; raised height 75"
- Foot pedal operation
- Lowered telescopic rams
- Air activated first stage ram and hydraulic hand pump second stage ram

#7796 (SUN) Reg. user \$1,663.36



#### **FUEL TANK ADAPTER**

**Use with Sunex** #7793B & #7796

- Holds fuel tanks up to a 40 gallon capacity
- Unique saddle adapter fits most transmission jacks



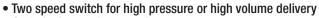
#7704 (SUN) Rea. user \$337.25



### **LUBRICATION**



#### **18V CORDLESS GREASE GUN**



· Cycle indicator pin to monitor grease output

• "Smart" charging system delivers reliable power

Includes 2 batteries, charger and case

se 1 BATTERY UNIT

**POWERLUBER 18V SPARE** 

**295**00 #1844 (LIN)

**256**00

1842 (LIN)

18V FIELD CHARGER

#1815A (LIN)

GER CHARGER
00 4600

#1410 (LIN)

**79**00

#1801 (LIN)

#### 12V CORDLESS GREASE GUN

- Powerful 12v motor
- 3-way loading
- Includes 2 batteries, charger and case

20900

#1244 (LIN)

POWERLUBER FIELD CHARGER 3850

#1215 (LIN)

SPARE BATTERY

**74**00

#1201 (LIN)

#### **LEVER GREASE GUN**

- Jam-proof toggle prevents binding or accidental bending of plunger
- Cast iron pump head for strength and durability
- Handy three-way loading by suction, filler pump or cartridge

**24**<sup>50</sup>

POWER

#1142 (LIN) Reg. user \$30.35

#### DELUXE LEVER GREASE GUN

• Same as #1142, with grip handle & vent valve

**32**<sup>50</sup>

#1148 (LIN) Reg. user \$36.95 LINCOLN

LINCOLN

#### **LEVER GREASE GUN**

- Same features as #1142
- 18" whip hose & coupler
- Flip-over follower set for cartridge use



3150

#1147 (LIN) Reg. user \$38.65

LINCOLN

#### PISTOL GRIP GREASE GUN

- Fast, one-handed operation
- 18" whip hose and coupler
- Features & benefits of Lincoln lever type grease guns



**42**00

#1134 (LIN) Rea. user \$50.20

LINCOLN

#### **GUARDIAN GREASE GUNS**

STANDARD, LEVER-ACTION GREASE GUN

**13**95

#G100 (LIN)

"THE BULLDOG", PREMIUM LEVER-ACTION GREASE GUN

**22**95

#G102 (LIN)

MINI PISTOL GRIP GREASE GUN

1450

#G110 (LIN)

HEAVY DUTY PISTOL GRIP GREASE GUN w/4" RIGID PIPE EXTENSION

**20**69

#G112 (LIN)

HEAVY DUTY PISTOL GRIP GREASE GUN w/18" FLEX HOSE

2195

#G113 (LIN)

**SUCTION GUN** 

**12**<sup>75</sup>

#G150 (LIN)



#### FULLY AUTOMATIC PNEUMATIC GREASE GUN

- Fully automatic, continuous operation
- Variable speed trigger
- Accessible check valve assembly
   20" high prossure
- 30" high pressure hose w/coupler and attachment clip
- Pump ratio: 40:1 at 150 PSI

**85**00 #1162 (LIN)





### **LUBRICATION**







#### **18V LITHIUM ION POWER LUBER**

The Most Advanced Grease Gun on the Market!

The revolutionary 18-Volt PowerLuber features an LCD display that indicates grease dispensed cartridge level, charge level and more.

**SINGLE BATTERY** 36600

#1862 (LIN)

**DUAL BATTERY** 

#1864 (LIN)

18-VOLT LITHIUM ION **BATTERY** 

#1861 (LIN)

**HIGH OUTPUT ONE-HOUR CHARGER 6**400

#1850 (LIN)



#### IMPACT FITTING CLEANER

- · Clears hardened grease from fittings and joints
- · Eliminates the need to disassemble joints or replace fittings
- Includes steel drive cylinder, hardened piston, safety shield, high pressure hose, spare drive seals, #5852 coupler

#5805 (LIN)





#### **55 GALLON OIL PUMP**

- 3 to 1
- 6 gallons per minute
- · Works on motor oil, ATF and gear lube

#2424 (LIN)

LINCOLN



#### **HD PORTABLE GREASE PUMP**

- 50 to 1
- · Air operated, double acting
- 7' heavy duty hose
- Includes follower plate



**769**00 #6917 (LIN)

LINCOLN

### **GREASE PUMP**

- 40 to 1
- · Clamps to 25-50 lb. pail
- 7' connecting hose
- Includes follower plate



LINCOLN

#4489 (LIN)

#### **HD GREASE PUMP** • 50 to 1 · Clamps to any 25-50 refinery

- container · Carrying handle
- Rust-proofed cover



#989 (LIN)

#740 (LIN)

#### **HD CHASSIS GREASE PUMP**

- 50 to 1
- Will dispense 45 ounces or 80 cubic inches of NLGI 0-2 grease per minute at 150 psiq
- Assures positive prime at lowest temperature

#917 (LIN)



.INCOLN

#### **LEVER ACTION BUCKET PUMP**

- Fits 25-50 lb. buckets
- Includes pump, drum cover & 4' delivery hose
- 18" drum cover





#G400 (LIN)

#### **HD GREASE** CONTROL VALVE

- 7500 PSI maximum operating pressure
- All steel handle, body and guard bracket provides durability & longevity



19



### **LUBRICATION**



#### 12V STANDARD DUTY DC PUMP

- 2" NPT, no tank adapter needed
- Delivers up to 13 GPM/49 LPM
- Includes hose & nozzle



**309**00

#SD1202 (FIL) FILL-RITE

#### 12V BARREL PUMP

- 12 volt with 15 ft. battery cables
- Telescoping suction pipe
- 15 GPM
- Includes hose & nozzle



**359**00

#FR1210C (FIL)

**FILL-RITE** 

### 12V HIGH FLOW PUMP

- High flow rate of 20 GPM (76 LPM)
- Low 22 amp draw
- 1/4 HP, 12 volt DC motor

 Includes hose & nozzle



44900

#FR4210D (FIL)

**FILL-RITE** 

#### 110V TRANSFER PUMP

• Up to 20 gallons per minute



**539**00 #FR700 (FIL) **FILL-RITE** 

#### BARREL PUMP

- Vacuum breaker
- Bung adapter
- 3/4" outlet
- 100 strokes per 20 gallon
- 8 ft. hose and nozzle included



**169**00 #FR152 (FIL) **FILL-RITE** 

#### HD LEVER ACTION BARREL PUMP

- Fits 30-55 gallon drums
- Pump delivers10 oz. per stroke
- Corrosive-resistant finish prevents rusting
- Curved metal spout features threads to fit all garden hoses

3195

#G401 (LIN)



#### ROTARY BARREL PUMP

- Cast iron pump head for transferring petroleum-based, non-corrosive fluids
- Delivers approximately
   1 gal. per 18 revolutions of handle
- Great for commercial, automotive & industrial use

**63**<sup>95</sup>

#G402 (LIN)



#### OIL & GREASE HOSE REELS

See Page 35 for Air & Water Hose Reels

1/4"x50' Grease Hose **569**00

1/2"x50' Oil Hose **5**6000

#94354 (LIN)

#94552 (LIN)

Made in USA!



LINCOLN

#### 18 GAL. USED FLUID RECEIVER

- 18 gallon tank
- Large 14"/2.5 gal. bowl
- Uses standard shop air
- Excellent mobility, easy bowl positioning, simple pressurized evacuation

215<sup>00</sup> #3601 (LIN)



## PRESSURIZED WASTE OIL DRAIN

- Large 20 gallon capacity
- Large 18" bowl
- Telescopic bowl ranges from 44 - 72"



**525**00 #3614 (LIN)

LINCOLN



### PAINT/BODY EQUIPMENT TO TAKE THE PAINT/BODY EQUIPMENT



#### **DEF HAND LEVER PUMP**

- 11 oz. per stroke
- Bung adaptor included
- Telescoping suction pipe included
- Poly propylene construction

#FRHP32V (FIL)

DISCHARGE HOSE KIT

#KITHA32V (FIL)



**FILL-RITE** 

#### 5 GAL. OIL LIFT DRAIN

- Telescopic tube adjusts to desired height from 40.5" to 60" with 13.5" diameter funnel
- Comes complete with HD 5 gallon container, telescopic tube & sturdy funnel

#W54282 (WIL)



#### **PROFESSIONAL ROTARY** DRUM PUMP

· Fluid types-oil, diesel, kerosene, coolant and ATF

 Approximately 1 gallon per 12 strokes

• Fits 16-55 gal. drums with 2" bung



#1385H (LIN)



#### **HD RIVETER**

- Sets 1/4" rivets
- Self adjusting two-piece jaws
- Extra long handles

• Includes four screw-in



AES #26500 (AES)

#### **DELUXE MASKER**

- Sharp anodized blades for clean cutting
- Comfort grip handles
- Four tape reels for double side taping

9900

#200 (AES)



#### 4 & 10 TON PORT-A-JACK KITS



#4940A (SUN) Reg. user \$356.81



#4910A (SUN) Reg. user \$520.55

#### SLIDE HAMMER **PULLER SET**

- Eases removal of flange-type axles, oil seals, bearings
- Jaws can be set for 2 or 3 internal or external pulling
- · Heavy duty steel carrying case



#### 7 PC AUTO BODY REPAIR KIT

- · For pounding auto sheet metal before finishing
- Use on flat & curved surfaces • Includes 3 hammers & 4 dollies



#W1007DB (WIL)

#### 2 PC HLVP SPRAY **GUN KIT**

- Includes 1.5 mm spray gun and 1.2 mm touch up gun
- Fully adjustable spray pattern
- Fine adjustment knob for air flow



#M503 (WIL)





## PER PAINT/BODY EQUIPMENT TO THE



#### **GRAVITY FEED SPRAY GUN**

- Superior performance
   #2000 gold air cap produces an extremely fine finish with all materials
- Produces a high gloss finish and minimizes orange peel
- 32 oz. aluminum cup

44700

#GTI-620-G (DEV)



#### **HVLP GRAVITY** FEED SPRAY GUN

· For base coat, clear coat waterborne & high solids

 Includes .75 liter aluminum cup

#M1-G (BIN)



**59**00

#102 (AES)

varnishes

Designed for HD

of all refinishing

automotive spraying

materials including

urethanes, enamels,

lacquers, primers,

stains, acrylics and



AES

### Reg. user \$499.00

#### **TOUCH-UP GUN & CUP**

- · Lightweight, compact design
- Overhead trigger for fine control
- Attachable siphon cup



**34**50

#SX10A (SUN) Reg. user \$52.79



#### and nozzle set Locking regulator w/gauge

**DUAL SET-UP HVLP** 

**SPRAY GUN SET** 

 Set includes two production spray guns containing a 1.3 mm & 1.5 mm needle

- 1000 ml aluminum paint cups
- Spray pattern control knob on side of guns

#M706 (WIL)



#### TRIPLE SET-UP HVLP SPRAY GUN SET

**PROFESSIONAL** 

**SPRAY GUN** 

- Set includes three production spray guns containing a 1.3 mm, 1.5 mm & 1.7 mm needle and nozzle set
- Locking regulator w gauge
- 1000 ml aluminum paint cups
- Spray pattern control knob on side of guns

#M707 (WIL)



#### **HVLP SPRAY GUN**

- · Economical, all purpose gun
- · Sprays primers, base coats. sealers & clear coats
- 20 oz., drip free paint cup reservoir with filter screen
- · Lightweight, comfortable grip

#M4710 (WIL)



#### **FULL SIZE GRAVITY FEED** SPRAY GUN & CUP

 Gravity feed action uses less air and offers increased control over atomization and fluid output

• Fluid orifice-1.4 mm

#9004A (SUN) Reg. user \$79.23



#### **SPRAY GUN** & CUP

- Chrome plated head and air nozzle
- External breather tube cup
- Dual action trigger



#SX70C (SUN) Reg. user \$64.35





### BRAKE LATHE / TIRE SERVICE TOPAL



#### COMBINATION **BENCH LATHE**



WITH FREE #2500 Bench & #6E Kit

- Twin cutter tools and quick drum-to-rotor changeover
- Adjustable spindle speeds (if desired) allow for quick rough cut / finish cut settinas
- Infinitely adjustable spindle-feed gear box
- User friendly ergonomics
- Supports drums or rotors up to 100 lbs using the standard one inch (25.4 mm arbor, or up to 200 lbs. using the optional 1.875 inch (47.63 mm) arbor



Ammco "B" Series Lathes Require The Purchase of **One Of The Following Adapter Kits:** 

ADAPTER KIT 1A

#900001 (AMM)

ADAPTER KIT 2B

ADAPTER KIT 7F

**ADAPTER KIT 3C** 

ADAPTER KIT 6E



#### **HIGH VOLUME** WHEEL BALANCER

- 1.5 HP direct-drive motor and 16 bit microprocessor
- 8 separate balancing modes
- Tire dia. up to 40"
- · Rim width 2"-19.9"



#1000 (COA)



coats

#### **COMPUTER** WHEEL BALANCER

- Low to medium volume
- Auto A&D data entry
- Direct tape-a-weight placement
- Balance wheels up to 130 lbs.
- 40mm arbor or shaft



#875 (COA)



COZES

#### ELECTRIC TIRE CHANGER, **VALUE SERIES**

- For alloy & steel wheels
- Air powered side bead loosener
- Rim diameter: 12"-19" external: 15"-22" internal
- . Max tire width: 10"
- Max tire diameter: 40"
- Electric drive: 110v
- Required air source: 110-175 PSI
- 6 month parts warranty





#### ELECTRIC TIRE CHANGER, **VALUE SERIES W/CABINET**

- For alloy & steel wheels
- Air powered side bead loosener
- Rim diameter: 10"-21" external; 12"-24" internal
- Max tire width: 10.5"
- Max tire diameter: 50"
- Electric drive: 110v
- Required air source: 110-175 PSI
- Full Rim Clamp® warranty

#5045E (COA)







#### **HEAVY DUTY** STRAIGHT LINE SANDER

- 3000 reciprocating strokes per minute
- Quick action paper clamps
- Smooth, reliable



#315 (ING) Reg. user \$181.00



#### **6" QUIET DUAL ACTION SANDER**

- Ball bearing construction for vibration-free performance
- Built-in regulator for positive speed control
- Motor insulated housing allows quiet operation

**69**00

#SX203N (SUN) Reg. user \$107.73



#### **HEAVY DUTY DUAL-ACTION QUIET SANDER**

- Vibration-free
- Dependable performance
- Positive speed control



#311A (ING) Reg. user \$96.00



#### **HEAVY DUTY 8" GEARED ORBITAL** SANDER

- Dual-action pad motion
- Vibration-free
- · Balanced ball bearing construction



#328B (ING) Reg. user \$205.00



10" RANDOM

**ORBITAL** 

**POLISHER/BUFFER** 

• 0.92 amp 3000 rpm motor

• Light- weight 6 lb. design

• Large comfortable double

· Includes one terry cloth and

#### 6" RANDON **ORBITAL** PALM SANDER

- · Tackles the toughest sanding
- Better balance and control
- · Easy recognition of different sanders for specific needs
- Industry's lowest rating for vibration



151ºº



**7**"

**HORIZONTAL** 

**POLISHER** 

· Tackles the toughest sanding

Makes changing the backing

Lowest vibration in it's class

for hours of comfortable

pad quick and easy

operation

#SX7770 (SUN)

#### **ULTRA DUTY RANDOM** ORBITAL SANDER

- 12,000 rpm free speed for swirl-free finishes
- Lightweight
- Interchangeable grip rings available to match hand sizes



175<sup>00</sup>

#4151 (ING) Reg. user \$231.00



#### VEW **7**" **HORIZONTAL SANDER**

- · Tackles the toughest sanding
- Make changing the backing pad quick and easy
- · Lowest vibration in it's class for hours of comfortable operation



#SX7870 (SUN)

BUNEX"



handles

bonnet

one polishing



- **POLISHER** • 12.0 amp ball bearing motor
- Heat-treated precision cut aeers

7"/9"

VARIABLE SPEED

 Variable speed trigger to control speed from 0 to dialed maximum setting



#DWP849 (DEW)



#### **4" HEAVY DUTY** ANGLE GRINDER

- · High torque motor for heavy duty performance
- Safety lever throttle
- · Compact design for ease of handling
- Grinding wheel standard



**#SX211A (SUN)** Reg. user \$315.49

#### **4.5" ANGLE** GRINDER

- 1.3 HP motor makes it strongest in its class
- 11,000 RPM
- Adjustable exhaust
- Spindle lock button
- Adjustable side handle



#SX5245 (SUN)









#### 4 1/2" HEAVY **DUTY ANGLE GRINDERS**



**2**/100

#D28110 (DEW)

w/10 amp motor:

#D28112 (DEW)



#### 4 1/2" SMALL **ANGLE GRINDER**

- 10 AMP AC/DC 11,000 RPM Motor
- Dust Ejection System™
- Quick Change<sup>™</sup> wheel release allows tool free wheel removal
- Paddle switch with safety lock off prevents accidental start up

12400

#D28402 (DEW)

### DEWALT

#### 7"/9" HEAVY **DUTY LG. ANGLE GRINDER**

- 15 amp, 8000 rpm motor
- 120V, AC/DC capacity



#D28474W (DEW) Reg. user \$286.90

9" wheel

#D28494N (DEW) Reg. user \$345.53

#### 1/4" AIR DIE GRINDER



SX230B (SUN) Reg. user \$84.06

#### 1/4" MINI DIE GRINDER

SX231B (SUN) Reg. user \$42.74



#### **AIR STRAIGHT DIE GRINDER**



- Powerful motor delivers 0.33 HP (0.25 kW) and 25,000 rpm free speed
- Lightweight, durable
- Complete with 1/4" and 6 mm collets and two wrenches

9700

#308B (ING) Reg. user \$132.00



#### 1/4" ANGLE DIE **GRINDER**

- 90° angle head for restricted
- Rear exhaust directs air away from work



**#SX232B (SUN)** Reg. user \$107.73



#### **MINI ANGLE DIE GRINDER**

- · Compact, lightweight
- 90 degree angle head
- Complete with 1/4" and 6mm collet



**69**00 #CP875 (CPT) Chicago Pneumatic

#### **MULTI-PURPOSE ANGLE DIE** GRINDER

#301B (ING) Reg. user \$95.00

#### **HD ANGLE DIE GRINDER**

#302B (ING)

Reg. user \$156.00





#### **SHORT AIR** HAMMER

• 3 pc. chisel set included



#SX235KTB (SUN)



#### **GENERAL DUTY AIR HAMMER**

- An excellent general purpose hammer
- Accepts .401" Parker taper chisels



**41**00

**#SX275B (SUN)** 



#### STANDARD DUTY **AIR HAMMER**

- Up to 3500 blows per minute
- . Handles a range of cutting applications
- Long-life alloyed steel barrel & heat-treated piston



Reg. user \$78.00



#### **SUPER DUTY** AIR HAMMER

- Professional touch trigger for total control
- Long-life tool with a tough one piece alloy barrel



#121 (ING) Reg. user \$162.00







#### **LONG BARREL AIR HAMMER KIT**

- Anti-vibration feature; 30% less
- 15% increase force over standard air hammers
- · Quick-change retainer allows for faster chisel changeovers

#118MAXK (ING)



#### SHORT BARREL AIR HAMMER KIT

Both Kits Include:

- Air hammer
- Quick change retainer
- 5 piece chisel set
- Carrying case

#122MAXK (ING)



#### HD XRP™ 1/2" **18V CORDLESS** DRILL/DRIVER KIT

- . Delivers 450 unit watts of maximum power
- XRP™ extended run-time batteries
- 3-speed, all metal transmission
- Metal, ratcheting clutch

#DCD940KX (DEW)

Reg. user \$516.74



### 3/8" HEAVY DUTY DRILL

- 6.0 Amp, 0-2500 rpm
- Variable Speed, Reversing
- 100% Ball Bearings
- Built-in 2 Way Level
- Includes Chuck Kev & Holder



#### **HEAVY DUTY** VSR 1/2" DRILL



1200 rpm

Reg. user \$185.76

**#DWD210G (DEW)** 



#### 12V, 3/8" CORDLESS COMPACT DRILL/ **DRIVER KIT**

- · Compact size for tight spaces
- · Lightweight, 3.8 lbs.
- 3/8" ratcheting chuck
- Dual speed range 0-400/0-1450 rpm
- High performance frameless motor
- LED worklight

#DC742KA (DEW)





#### 3/8" REVERSIBLE AIR **DRILL w/CHUCK**

- · Planetary gearing for heavy duty use
- Reversible
- One finger forward/reverse lever
- Jacobs chuck



**60**00

#SX223 (SUN) Reg. user \$89.24



#### 1/2" REVERSIBLE **AIR DRILL** w/CHUCK

- . Heavy duty side handle for added control
- Jacobs chuck



#### 1/2" HEAVY DUTY REVERSIBLE DRILL

- Variable speed throttle
- Auxiliary side handle
- · Quick reverse lever



#7803RA (ING)

Reg. user \$341.00

(IR) Ingersoll Rand

#### STANDARD DUTY **3/8" ANGLE** REVERSIBLE DRILL

- Durable Jacobs multi-craft chuck
- Reversible, convenient control
- Comfortable lever throttle



#### **HEAVY DUTY AIR CUT OFF TOOL**

- Fast, quiet, 2-78" diameter
- Contoured lever throttle
- 360° rotatable chrome-plated spark quard



(IR) Ingersoll Rand





#### **UTILITY CUT-OFF** TOOL

- . Metal guard for added safety
- · Built-in regulator
- · Safety lever throttle



**52**00

**#SX233A (SUN)** Reg. user \$78.95



#### **HD AIR RECIPROCATING** SAW

- Includes 6 high speed steel cutting blades & two hex wrenches
- Cut on flat or curved surfaces



#429 (ING)

Rea. user \$155.00



#### **HD XRP**™ **18V CORDLESS RECIPROCATING** SAW

- 1-1/8" stroke length
- 0-3000 spm
- 4-position blade clamp
- XRP™ extended run batterv
- Variable speed



#DC385K (DEW) Reg. user \$375.23



### 1/4" MINI AIR RATCHET WRENCH

- · Ball & needle bearing construction for long life
- · Lever throttle for positive speed control



#SX106B (SUN) Reg. user \$110.03




#### 105 SERIES AIR RATCHET

- 25 ft. lb. max torque and 250 rpm free speed
- Unique head construction provides improved durability and more consistent performance



#105-D2 (ING)

Reg. user \$165.00



#### **1/4" DRIVE AIR RATCHET**

- . Max torque 30 ft. lbs.
- Working torque 5-30 ft. lbs.
- QuietTech™ exhaust system delivers 84 dBA
- Dura-life ™ head design brings
- Durability and slip resistance



#SX3825 (SUN)

#### **3/8" DRIVE** PALM IMPACT WRENCH

- · Ring retainer for positive socket retention
- Butterfly throttle for directional control



#SX111 (SUN) Reg. user \$99.56

0 0 L 2

#### 3/8" AIR RATCHET WRENCH

- · Ball detent socket retainer
- 45 ft. lbs. torque
- 150 rpm for quick rundown
- Ball & needle bearing construction



**#SX113 (SUN)** Reg. user \$79.53




#### 3/8" **HEAVY DUTY RATCHET**

- Up to 50 ft. lbs. torque
- Variable speed throttle
- Ball & needle bearing



#107XPA (ING) Reg. user \$159.00



#### 3/8" **SUPER DUTY RATCHET**

- 360° adjustable exhaust
- Push button throttle
- · Durable, high power design



#109XPA (ING) Reg. user \$248.00



#### 1/2" **HEAVY DUTY RATCHET**

- 360° adjustable exhaust
- Variable speed throttle
- . Up to 50 ft. lbs. torque



#1077XPA (ING) Reg. user \$191.00







#### 3/8" PISTOL GRIP **IMPACT WRENCH**

- Ring socket retainer for rapid socket changes
- Front bumper for added



SUNEX'



- Power up to 180 ft. lbs.
- Unaffected by air pressure changes
- More torque and less vibration



19900

#212 (ING) Reg. user \$267.00



#### **HAMMERHEAD LOW-PROFILE IMPACTOOL™**

- MAX Power 180 ft. lbs., 7000 rpm
  MAX Control feather touch trigger,
- two position forward power regulator & conveniently located
- forward/reverse ring MAX Access under 2" head height and reactionless torque allows for safe use in tight spaces



#2015MAX (ING)

#### **3/8" IMPACT WRENCH**

- 300 ft. lbs. of guiet power
- One hand forward/reverse
- Quiet Tech™ exhaust system delivers 79 dBA
- Weighs only 2.75 lbs.





#### 1/2" HD AIR **IMPACT WRENCH**

- High-powered pin clutch delivers over 450 ft. lbs. of max. torque
- Working torque range 25-350 ft. lbs.
- Rear knob regulator and variable speed trigger

Cushion grip design

9600

#SX959A (SUN)



#### 1/2" 18V CORDLESS XRPTM IMPACT WRENCH KIT

- 300 ft. lbs. of max torque
- Comfort grip provides max comfort
- Preferred rocker switch design for fast & easy forward & reverse

#DW059K2 (DEW)



DEWALT

#### **HEAVY DUTY** 1/2" IMPACT WRENCH

- 325 ft. lbs. torque
- Hog-ring style
- AC/DC forward/reverse switch
- 7.5 amp, 2100 rpm, 2700 bpm
- Ball-bearing construction



#DW293 (DEW) Reg. user \$323.84

#### 1/2" **HEAVY DUTY IMPACT** WRENCH

- 375 ft. lbs. of max torque
- Handle exhaust
- Full power in reverse; adjustable power in forward



#### 1/2" IMPACT WRENCH

- 750 ft. lbs. of quiet power
- 1100ft. lbs. of breakaway torque
- One hand forward/reverse
- Quiet Tech™ exhaust system delivers 82 dBA
- Weighs only 4.3 lbs.



#### **1/2" IMPACT** WRENCH w/2" EXT. ANVIL

 Gives the same performance & benefits of the SX4345, but with a 2" extended anvil



#### 1/2" **SUPER DUTY IMPACT** WRENCH

- Durable twin hammer impact mechanism
- Pressure-feed lubrication
- Variable speed



#231C (ING) Reg. user \$244.00

(IR) Ingersoll Rand

#### **IQV SERIES** 1/2" CORDLESS IMPACT WRENCH



#W360 (ING)

**Required Accessories:** 

Lithium ION **Battery** 

**Battery** Charger

#BL192 (ING) #BC20 (ING)





#### 1/2" SUPER DUTY **IMPACT WRENCH**

- 450 ft. lbs. max torque
- Pressure-feed lubrication
- Variable power control in forward & reverse
- Quieter operation



## 1/2" SUPER DUTY EXTENDED ANVIL

 The standard of 1/2" tire tools gives you the same performance advantages of the classic 231, but with a 2" extended anvil



#### 1/2" SUPER DUTY **IMPACT WRENCH**

- · Powerful, with smooth balanced blows
- Variable speed trigger
- Pressure feed lubrication system





#### 1/2" TITANIUM **DUTY AIR IMPACTOOL™**

- 780 ft. lbs.
- · Light/compact... weighs only 3.95 lbs.
- Push button forward/reverse controls for one hand operation
- Enhanced



3/4" SUPER DUTY IMPACT WRENCH

Jumbo hammer mechanism

• Up to 1100 ft. lbs. of torque

Handle exhaust



#### **3/4" IMPACT WRENCH**

- 1400 ft. lbs. of quiet power
- One hand forward/reverse
- Quiet Tech™ exhaust system delivers 90 dBA
- · Weighs only 7.55lbs.



#### 3/4" **IMPACTOOL™**

- . Delivers 1050 ft. lbs. of max torque
- Two power settings in forward & reverse
- Variable speed trigger
- Handle-vented exhaust



#### 3/4" SUPER DUTY **AIR IMPACT** WRENCH

- Smoothest operating 3/4" impact on the market
- One hand push button forward reverse power regulator
- Handle exhaust
- Comfortable contoured \_ handle grip
- Ultimate Torque: 1000 ft. lbs.



**539**00 #261 (ING) Reg. user \$782.00



49900 **#CP772H (CPT)** 

Chicago Pneumatic

#### **3/4" DRIVE MAX SERIES IMPACTOOL™**

- MAX 1350 ft. lb. torque
- 2 year limited warranty
- Weight 7.4 lbs.
- 16% more efficient motor than predecessor



#### 1" IMPACT WRENCH w/6" ANVIL

- 1600 ft. lbs. of torque
- Weighs only 24.5 lbs.
- 3 forward & 3 reverse speeds
- Pinless clutch for lower vibration & long last operation



#### 1" SUPER DUTY IMPACT WRENCH

- · Impressive power to size ratio
- Up to 1100 ft. lbs. of torque
- Dead handle improves operator control



Reg. user \$904.00

(IR) Ingersoll Rand

#### 1" HEAVY DUTY **EXTENDED ANVIL**

- 1450 ft. lbs. of max torque
- High efficiency 6-vane motor
- 3-position power regulator
- 6" extended anvil



#285B-6 (ING) Reg. user \$899.00







#### **5000 WATT GENERATOR**

- Manual Start
- Powermate OHV engine-6.5 gallon
- 2 year warranty
- Voltage: 120V/240V AC 12 volts DC
- 6250 peak amps
- 180 lbs.



**659**00

#PM0105007 (COL) Colonia Powermate



#### 9000 WATT **MOBILE GENERATOR** w/ELECTRIC START

- · Powered by 15HP OHV forced air-cooled, 4 stroke engine
- Runs 8.5 hours @ 1/2 load
- Operating noise 76dB
- Outlets: (2) AC 120V, (1) 120V twist lock (1) 120/240V twist lock (1) **12V DC**



#### **ATF REFILL SYSTEM**

• Provides complete system for servicing sealed automatic transmissions

· Allows operator to fill or top off transmissions with up to 1gal. of fluid between refills

 Pressurized operation frees the operator from continual pumping



#MV6410 (LIN)

#### **AUTOMOTIVE** TEST & **BLEED KIT**

- Features newly updated Selectline hand vacuum **samua**
- Performs numerous engine diagnostic & mechanical tests

#MV8000 (LIN) Reg. user \$47.55

mituvac.

### SILVERLINE ELITE **AUTOMOTIVE**

- Silverline Elite vacuum pump
- Brake bleeding accessories
- Master cylinder refill kit
- User's manual



#MV8500 (LIN) Reg. user \$85.05 mityvac

#### **UNIVERSAL STRETCH-FIT®** INSTALLATION TOOL

- · One tool for any job
- Available separately applications where a tool must be used
- More economical than disposable versions
- Includes a re-usable universal tool & mounting bolt

1050

#91030 (GAT)

Reg. user \$25.99



#### **VACUUM BRAKE BLEEDER**/ **EVACUATOR**

- Large capacity reservoir
- Bleeds up to 2 quarts/minute
- Variable thumb throttle holds desired flow rate
- Swivel air inlet
- Bench mountable
- Automatic shut-off valve

15400 mituvac

#MV6830 (LIN) Reg. user \$203.20

#### 14" CHOP SAW

- 15 amps
- 3800 rpm no load speed
- 4 Horsepower
- (round)



#D28710 (DEW) Reg. user \$315.00



#### **COOLING SYSTEM** PRESSURE TEST KIT

- Quickly reveals external cooling system leaks
- Detects internal leaks caused by blown head gasket, or cracked block or head
- Includes pressure pump w/2' hose
- (4) adapters



#MV4530 (LIN)

#### **AIR OPERATED FLUID EVACUATOR**

- Evacuates and dispenses most automotive liquids and chemicals. including transmission fluid, coolant, brake fluid, gear and engine oil
- Large capacity 8.8 liter fluid reservoir
- No electrical or compressed air required



#MV7300 (LIN)



**20 GALLON PARTS** 

**WASHER & STAND** 



#### **FUEL & TRANSMISSION LINE DISCONNECT TOOL SET**

- Fuel line disconnect tools sizes 1/4", 5/16", 3/8" and 1/2"
- Oil cooler line disconnect tool
- Fuel line coupling tool
- Ford & Mercury oil cooler line disconnect tool
- Ford & GM quick disconnect tool



**46**00 #W89330 (WIL)

#### Durable powder coat finish · Removable shelf for versatility

• Flexible chrome plated nozzle

20 gallon capacity

• Circulates 50 gallons per hour

159<sup>00</sup> #W54040 (WIL)



#### **42" PADDED LOW PROFILE STEEL CREEPER**

- HD vinvl
- 2" ball bearing wheels



#96302 (LIS) Reg. user \$85.95



#### PLASTIC LOW PROFILE JEEPERS CREEPERS

- Body-fitting design
- Six, pop-in style 2" urethane wheels
- Low profile, 7/8" clearance
- · Super rugged, one piece plastic body
- Resistant to solvents, grease & fuel
- Optional light holder & tool tray available

**7500** #92102-BTB (LIS)



#### 4 CASTER **CREEPER**

- Length-36"
- · Powder coated black frame
- Cushioned red vinyl cover



#8504 (SUN)

#### 6 CASTER **CREEPER**

- Length-40"
- · Powder coated black frame
- · Cushioned red vinyl cover with adjustable head rest



#8505 (SUN)

#### LISLE NEW, **IMPROVED PLASTIC CREEPERS**



**R**100

#92102 (LIS)

#94102 (LIS)

#### **CREEPER SEAT**

- · Powder coated black frame
- Includes convenient parts storage tray



#8507 (SUN)

SUNEX. TOOLE

#### **EZ SET PROFESSIONAL SHOP SEAT**

 Easy height adjustment

• (5) 2 1/2" casters

Large 15 1/4" diameter tool tray

**56**00

#8509 (SUN)

#### **TRACTOR SEAT**

- · Air cylinder for easy height adjustment
- (5) 3 1/2" heavy duty, chrome finish casters with rubber tread
- · Large, reinforced 17" diam. 1" deep tool tray



#8514 (SUN)









#### **BENCH TOP DRILL PRESS**

- 5 speed, 1/4 hp
- Drills metal, plastic & wood
- 1/2" springloaded chuck w/quard & 2 1/2" vise
- Adjustable table tilts 45° left & right



#### 16 SPEED **DRILL PRESS**

- HD 3/4" hp motor
- Convenient belt tension lever
- Table rotates 360° and pivots
- Replaceable 5/8" chuck & key available

#5000A (SUN)



#### 2 SPEED **ELECTRIC HOT AIR GUN**

- Powerful heated airflow
- Dual temperature control
- 300°C & 500°C heat settings



W50076 (WIL)



#### 1600 WATT **HEAVY DUTY HEAT GUN**

- Temp range between 1000 and 1100°F
- UL listed
- Detachable 3 position steel base
- Die cast housing



**75**00

W50078 (WIL)

**SOLDERING** 



#### **PROFESSIONAL WORKSHOP VISE**



164<sup>00</sup>

#64055 (KEN)

5" VISE

**#MV-5 (WIL)** 



#64065 (KEN)

6" VISE

#MV-6 (WIL)

#### **FUEL CADDY**

- · 25 gallon steel tank
- 2-way rotary pump dispenses or extracts fuel at one gallon per 12 revolutions
- 2-way filter system removes particulates during use
- · Sight glass clearly indicates fuel volume in tank

**549**00

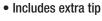
#3677 (LIN)



LINCOLN

**GUN KIT** 

- UL listed
- Pistol grip style
- Instant heat, 85 watts





**19**50

W2019A (WIL)



#### **6" BENCH GRINDER W/LIGHT**

- Bright, flexible work light • 1/2 hp, 3.5 amp motor
- Protective spark guard and eye shield

#5001A (SUN)

8" Model with 3/4 hp, 5 amp motor

#5002A (SUN)



#### HALOGEN PROJECT **WORK LIGHT**

#### **500 Watt**

- Tempered glass lens
- Foam grip, "S" type
- Polarized plug
- Powder coat finish



#524200 (PSL)

#### **CONVERTIBLE** HALOGEN TRIPOD

#### 1000 Watt

- Tempered glass lens
- Telescoping tripod w/adjustable leg



#524206 (PSL)





#### TORQUE WRENCHES

- 25-250 ft. lb.
- 3/8" drive
- 10-100 ft. lb.
- 3/8" drive
- 30-250 ft. lb.
- 1/2" drive

#M197 (WIL) #M198 (WIL)

**79**00

#M199 (WIL)

1/2" CLICK TORQUE **WRENCH** 

#M200DB (WIL)



#### 1/4" DRIVE 250 IN./LB. TORQUE WRENCH

- Patented torque adjusting lock unlock collar
- High grade spring steel torque mechanism
- · Heavy duty case



4900

M196 (WIL)



#### **20 TON HYDRAULIC PRESS**

- All welded steel construction
- Heavy duty return springs for fast ram retraction
- Hvdraulic power unit included



**815**00

#5220 (SUN) Reg. user \$1,394.51 TOOLS

#### STAINLESS STEEL **DIAL CALIPER**

- Measures outside, inside, step and depth
- · Features adjustable dial & thumb wheel fine adjustment
- 0-6" Range, .001" (.02mm) graduations; .100" (2.0mm) range/revolution



**30**00

W80151 (WIL)

#### STAINLESS STEEL **DIGITAL CALIPER**

- . Measures outside, inside, step and depth
- Large, easy to read LCD display
- 0-6" Range (0-150mm) with SAE to metric conversion
- Battery included



2000

W80152 (WIL)

#### **SERVICE CART** w/LOCKING TOP & **LOCKING DRAWER**

- Load capacity of 350 lbs.
- . Chrome 16 gauge steel frame
- 3" deep shelves
- Roller bearing slides

#8013A (SUN) Reg. user \$330.98

w/o Drawer

#8005SC (SUN)



#### SLIDE TOP UTILITY CART

- 450 lbs. rated capacity
- Oversized 5" wheels and casters
- Compact
- Locking slide top and drawers
- · Grooved rubber mats on work surface



**299**00

#8035 (SUN) Reg. user \$512.95

#### **PROFESSIONAL DUTY 5 DRAWER SERVICE CART**

• 75% assembled making it quick and easy to put together

• Flip top locking lid, 5 drawers (three 1.5" deep, one 3" deep and one 5" deep) all preassembled and keyed the same, plus a

• EVA foam drawer liners included

side work shelf

• Large 5" wheels: 2 locking and 2 standard

screwdriver/prybar holder and

- · Chrome 16 gauge steel frame
- · Durable powder coated finish

#8045 (SUN)







#### PORTABLE EVAPORATIVE COOLING UNITS

#### JETSTREAM 2400

- Air Delivery CFM: 7500
- Total Amps: 5.0 amp
- 48 gallon water capacity
- Dimensions: 54.5"W x 28"D x 71.75"H
- . Cooling capacity: 2000 sq. ft.



#### 16" HEAVY DUTY COOLER

- Air Delivery CFM: 2500/3300/3900
- 42 gallon water capacity
- Total Amps: 5.1 amp
- Dimensions: 59"H x 37.5"W x 23"D
- Cooling capacity 900 sq. ft.



1,949<sup>00</sup> #PACJS2400 (PTC)

#### **CYCLONE 2000 COOLER**

- Air Delivery CFM: 2000
- 8 gallon water capacity
- Dimensions: 24"W x 25"D x 31"H
- . Cooling capacity: 500 sq. ft.



**CYCLONE 3000 COOLER** 

- Air Delivery CFM: 3000
- Total Amps: 5.6 amp

**1,199**00

#PAC163SVT (PTC)

- 16 gallon water capacity
- Dimensions: 29"W x 25"D x 38"H
- . Cooling capacity: 700 sq. ft.



**515**00 #PAC2KCYCO2 (PTC)

**699**00 #PAC2KCYC01 (PTC)

#### **36" THREE SPEED COOLER**

- Air Delivery CFM: 4800/6600/9600
- 32 gallon water capacity
- Total Amps: 11.5 amp

#PAC2K363S (PTC)

- Dimensions: 67"H x 62"W x 32"D
- . Cooling Capacity: 2500 sq. ft.



Port-a-COO portable evaporative cooling units

# NON-CONTACT INFRARED THERMOMETER

- Measures surface temperature without making contact, Fahrenheit or Celsius
- Laser pointer for accuracy
- · Easy to read digital display

**59**00 #W89720 (WIL)





### SHOP / SANDBLAST



#### 600 LB. HAND TRUCK

- 600 lb. capacity
- Loop handle
- 10" pneumatic tires
- · Weight 22 lbs.



#34001 (AG) Reg. user \$89.00



#### 2 PC. SPRING COMPRESSOR

- · Ideal for removal and installation of auto & light truck coil springs
- Strong steel jaws securely hook into coil
- Use on or off vehicle



#### VARIABLE SPEED **PORTABLE AIR BLOWER**

- Moves up to 300 cubic ft. per minute
- Built-in carry handle
- · Dries wet surfaces fast



#W50061 (WIL)



#### RETRACTABLE AIR or WATER HOSE REELS

• HD 50' rubber air hose

 1-year limited warranty 3/8"

#83753 (LIN)

#83754 (LIN)

See Page 20 for Oil & Grease Reels!

#### **AIR HOSE REEL**

- Provides a large 10" diameter reel to prevent tight coils in the air hose
- Two built-in tool hangers keep air chuck. blow gun, or other air tools close at hand



#50350 (LIS)

#### **PORTABLE AIR** TANK

- 125 PSI maximum
- Safety pressure by-pass valve
- On/off air adjustment dial
- Industrial grade hose & chuck

5 Gallon **1**000 W10005 (WIL)

11 Gallon W10011 (WIL)



#### PNEUMATIC SPARK PLUG CLEANER

LINCOLN

- Internally controlled abrasive blasting
- Uses ordinary air line pressure
- External 2 position lever
- · Blasting material included

• 4 ounce

#18500 (AES)



ABRASIVE BLASTING MATERIAL

#18501 (AES) Reg. user \$4.50

#### PRESSURIZED SAND **BLASTER**

- 10 gallon
- Includes pressure gauge, air filter, nozzle and shut-off valve
- 4 ceramic nozzles
- 9 ft. hose, filling funnel, and canvas hood



#1000 (AES)



### WELDING EQUIPMENT

**TORCH KIT** 

· Heavy duty oxygen-acetylene unit • Welds up to 1/2" and cuts up to 8"



#### **SHOP FLAME II TORCH KIT**

- Welds up to 1/2" and cuts up to 6"
- Features built-in reverse flow check valves
- Complete with 20' hose
- Medium duty oxygen-acetylene unit

#01705 (FWP) Reg. user \$429.00



40900

#01711 (FWP) Reg. user \$529.00

• 1/4"x 25' twin hoses

INDUSTRIES. In

#### COMMANDER HD 120V PLASMA **CUTTER W/AIR COMPRESSOR**

- 120 volts / 12 amps
- Easily cuts 1/8"
- Severs up to 1/4"
- Duty cycle: 25% @ 12 amps



#00317 (FWP)

INDUSTRIES, In

#### 95 FI FLUX **CORE WELDER**

INDUSTRIES, I

- 120V/90A
- Simple to operate
- Welds all types of carbon steel with 1/8" max metal thickness
- Welds with .030" or .035" wire
- Two power settings
- Electronic wire speed control with Tweco® type torch

**349**00

#00304 (FWP)



INDUSTRIES, In

#### 130 FI FLUX CORE/ MIG WIRE WELDER

- 120V/130A
- · Welds mild steel, aluminum, stainless steel and cast iron (requires correct wire and gas)
- Welds up to 3/16" in a single pass with .023". .030" or .035" wire
- Multiple power settings
- Tweco® type torch with full ON **OFF** safety control

CONTROL INDUSTRIES

**459**00

#00306 (FWP)

#### 180 FI FLUX CORE/ MIG WIRE WELDER

- 230V/180A
- Welds mild steel, aluminum, stainless steel and cast iron (requires correct wire and gas)
- Welds up to 1/4" (3/16" in a single pass) with .023", .030" or .035" wire
- Multiple voltage settings for accurate heat control
- Tweco® type torch with full ON/OFF safety control

#00308 (FWP)



#### **INSTA-SHADE WELDING HELMETS**

- Auto-Darkening #9 #13 variable shade • 1/30,000 second switching speed
- Large 3.86" x 2.17" viewing area
- Four optical sensors
- Outside mounted shade selector knob & sensitivity adjustment
- Solar cells w/built-in replaceable 3V Lithium Batteries
- . Meets ANSI Z87.1 Safety Standards

**Glory** #55654 (FWP) **Anarchy** 











#### **HVLP SPRAY GUN**

- Economical, all purpose gun
- · Sprays primers, base coats, sealers & clear coats
- 20 oz., drip free paint cup reservoir with filter screen
- · Lightweight, comfortable grip



#### Impact Wrench w/6" Anvil

- . 1600 ft. lbs. of torque
- · Weighs only 24.5 lbs.
- 3 forward & 3 reverse speeds
- Pinless clutch for lower vibration & long last operation

#SX556 (SUN)

**LEASINGINFORMATION** 

Affordable payments...potential decreased tax liabilities...preservation of bank credit lines...easy add-ons and/or upgrades...and improved cash flow. Benefits like these cause most businesses to use lease financing to acquire capital equipment required to compete and grow without impacting cash flow or bank credit lines.

- · Leasing allows you to use the equipment while generating the revenue to make the agreed-upon payment
- · Lease payments may be fully deductible as a business expense
- · You may be able to include other expenses associated with equipment use as installation, software, etc.
- · Leasing doesn't tie-up your existing line of credit...keeps your cash and credit line available to take advantage of other business opportunities.
- Flexible payment options from 12-60 months with end of lease purchase or renewal options.

It's really simple to do! Contact your local Bumper to Bumper Auto Parts store for lease applications.

#### STOCKINGCODE



= FACTORY SHIP

Items designated with the will be shipped direct from the factory.



©2012 Parts Warehouse, Inc. its subsidiaries and affiliates do not manufacture any of the products listed in the ToolTalk Catalog, PWI disclaims any warranty under the ToolTalk catalog implied warranty of merchantability and fitness for a particular purpose and any responsibility for the content of each manufacturer's warranty. PWI reserves the right to limit quantities and to correct pricing errors and the right to substitute products of equal or greater value. Prices good at participating Bumper to Bumper Auto Parts stores. Errors in prices, descriptions, and/or illustrations of them are not the responsibility of Parts Warehouse, Inc., its agencies or affiliates. Some items may require special order.



#### **INSTA-SHADE WELDING HELMETS**

- Auto-Darkening #9 #13 variable shade
- 1/30,000 second switching speed
- Large 3.86" x 2.17" viewing area
- · Four optical sensors
- · Outside mounted shade selector knob & sensitivity adjustment
- · Solar cells w/built-in replaceable 3V **Lithium Batteries**

Glory

#55654 (FWP)

Anarchy

#55655 (FWP)



P.O. Box 15717 Little Rock, AR 72231-5717



TOP CHEST



#### 2600 PSI PRESSURE WASHER

- 2.3 GPM
- 160cc Honda GC160 OHV engine
- . Dolly style configuration for maneuverability
- 9" pneumatic tires
- 25' x 1/4" high pressure hose



5**0**00 **EFT2605 (INT) ECONOMY 3** DRAWER ROLLER CABINET 0000

**ECONOMY 5 DRAWER** 

- EFB2703 (INT)
- Great starter tool storage system
- Powder coat paint
- 3"x1" casters

	Width	Depth	Height
EFT2605	26"	12"	14 1/2"
ETB2703	27"	17 1/4"	30"

**S499**00

#PWFC132600.04 (COL)

#### SUPER SOLAR SPECIALS GITAL BATTERY & | 6/12V WHEELED

### EM TESTER WITH TEGRATED PRINTER

- . Complete testing solution for 6 and 12 Volt batteries and 12 and 24 **Volt charging systems**
- 1.5-30V Operating range



## **BATTERY CHARGER**

- · 40 Amp 12V fast charge rate
- 20 Amp 12V medium charge rate
- 5 Amp 12V low charge rate
- 40 Amp 6V charge rate
- 200 Amp 12V engine starting assistance

#4725 (SLR)



### INTELLIGENT WHEELED CHARGER w/ENGINE START

- 6/12 Volt
- 60/40/15/5A charge rates
- 275A of Engine **Starting Assistance**
- Fully automatic operation

#PL3730 (SLR)



PRST STD

PAID America Direct