Maxstar 200 Series

TIG/Stick Welding Power Source

Quick Specs

⊕ (€

Industrial Applications

Precision Fabrication Petro/Chemical Aerospace Food/Beverage Industry Dairy Shipboard

Processes

TIG (GTAW)
Pulsed TIG (GTAW-P)
Stick (SMAW)
Air Carbon Arc (CAC-A)
5/32 in maximum

Input Power 115-460 V, 3- or 1-Phase Power

Amperage Range 1-200 A

Rated Output 200 A at 28 V, 20% Duty Cycle

Weight 37 lb (16.8 kg)

The Power of Blue®



Allows for any input voltage hookup (115–460 V) with no manual linking, providing convenience in any job setting. Ideal solution for dirty or unreliable power.

Fan-On-Demand™ power source cooling system operates only when needed, reducing noise, energy use and the amount of contaminates pulled through the machine.



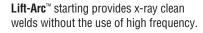
DC TIG Features

Exceptionally smooth and precise arc for welding exotic materials.

Stick Features (DC)

Tailored arc control (DIG) allows the arc characteristic to be changed for specific applications and electrodes. Smooth running 7018 or stiffer, more penetrating 6010.

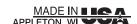
Hot Start™ adaptive control provides positive arc starts without sticking.



Blue Lightning™ high-frequency arc starter for non-contact arc initiation. Provides more consistent arc starts and greater reliability compared to traditional HF arc starters. Easy to set and increases productivity.



Power source is warranted for 3 years, parts and labor. Original main power rectifier parts are warranted for 5 years. Water cooler is warranted for 1 year, parts and labor.





Miller Electric Mfg. Co.

An Illinois Tool Works Company 1635 West Spencer Street Appleton, WI 54914 USA

Equipment Sales US and Canada

Phone: 866-931-9730 FAX: 800-637-2315 International Phone: 920-735-4554 International FAX: 920-735-4125 Web Site

www.MillerWelds.com



Specifications (Subject to change without notice.)









Welding Mode	Welding Amperage Range	Max. Open- Circuit Voltage	Input Power	Rated Output	Amps I 115 V	nput at R 230 V	ated Loa 400 V	ad Output 460 V	, 50/60 I KVA	Hz, KW	Dimensions	Net Weight
TIG (GTAW)	DC 1-150 A (115 VAC)	80 VDC 9-14 VDC**	3-Phase	175 A at 17 V, 60% Duty Cycle		10.5 0.16*	6.0 0.24*	5.2 0.25*	4.2 0.06*	4.0 0.03*	H: 13-1/2 in (343 mm)	37 lb (16.8 kg)
	DC 1-200 A (200-460 VAC)		1-Phase	175 A at 17 V, 60% Duty Cycle		17.4 0.23*	_	_	4.0 0.05*	4.0 0.02*	W:7-1/2 in (191 mm) D: 17-1/2 in	with Contractor
				150 A at 16 V, 70% Duty Cycle	29.7 0.42*	14.1 —	_	_	3.4 0.05*	3.4 0.03*	(445 mm)	Kit 69 lb
				125 A at 15 V, 100% Duty Cycle	23.0 0.42*	_	_	_	2.6 0.05*	2.6 0.03*	with TIGRunner®	(31.3 kg) with
Stick (SMAW)	DC 1-90 A (115 VAC)	80 VDC 9-14 VDC**	3-Phase	150 A at 26 V, 60% Duty Cycle		13.1 0.16*	7.4 0.24*	6.4 0.25*	5.2 0.06*	5.0 0.03*	H: 46-1/4 in (1,175 mm) W: 23-1/2 in	TIGRunner® 129 lb
	DC 1-200 A (200-460 VAC)		1-Phase	150 A at 26 V, 60% Duty Cycle		21.7 0.23*	_	_	5.0 0.05*	5.0 0.02*	(597 mm) D: 22-1/4 in	(58.5 kg)
				125 A at 25 V, 50% Duty Cycle	34.1 0.42*				4.0 0.05*	3.8 0.03*	(565 mm)	
				90 A at 24 V, 100% Duty Cycle	25.0 0.42*	_	_	_	4.0 0.05*	3.8 0.03*		

^{*} Indicates idle draw. ** Sense voltage for Stick and Lift-Arc TIG.



Certified by Canadian Standards Association to both the Canadian and U.S. Standards. CE All CE models conform to the applicable parts of the IEC 60974 series of standards.

Performance Data

DUTY CYCLE

110-120 V INPUT VOLTAGE

%		TIG	STICK		
	40%	150 A	125 A		
	70%	150 A	110 A		
	100%	125 Δ	9n Δ		

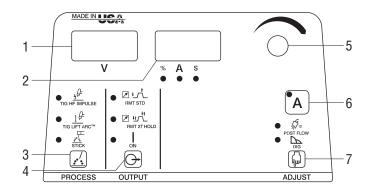
200-460 V INPUT VOLTAGE

%	TIG	STICK
30%	200 A	200 A
40%	200 A	175 A
60%	175 A	150 A
100%	150 A	125 A

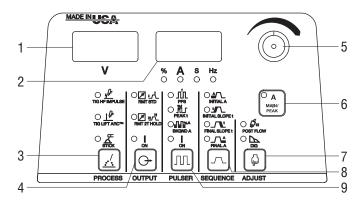


Control Panel

Maxstar 200 SD



Maxstar 200 DX/LX



Control Panel Parameter Values

1. Voltmeter Display

2. Ammeter Display

3. Process/ Arc Starting TIG: HF Impulse, Lift Arc STICK: Adaptive Hot Start

4. Output Control

Standard Remote, 2T Trigger Hold, Output ON

5. Encoder Control

6. Amperage Control

7. Adjust Postflow 0.0-50 Seconds DIG 0-100%

Advanced features on the Maxstar LX and DX:

8. Sequencer Control

Initial Amps 1–200 A
Initial Slope 0.0–25.0 Seconds
Final Slope 0.0–25.0 Seconds
Final Amps 1–200 A

9. Pulser Control

Pulses per Second DC: 0.1-500 PPS

Peak Time 5–95% Background Amps 5–95% **Additional Setup Parameter Values**

Preprogrammed Starts

.020-1/8 in Tungsten

Programmable Starts

Amperage 5-200 A

 $\begin{array}{ll} \text{Time} & 1-200 \text{ Milliseconds} \\ \text{Ramp Time} & 0-250 \text{ Milliseconds} \end{array}$

Minimum Amperage 1-20 A

Additional Triggers 3T, 4T, Mini Logic,

4T Momentary

Spot/Timer 0.1–25.0 Seconds

OCV Low OCV, Normal OCV

Stick Stuck Check On/Off

Lockouts

Arc Timer 0.0 – 9999 Hours

and 0-59 Min

Four levels

Cycle Counter 0-999,999 Cycles

Available in Three Models:

- **SD** Provides the basic features that are required for most TIG or Stick welding applications.
- **DX** When the job demands greater control the DX provides pulse on/off, pulse frequency, peak % time, background amperage, initial amperage, initial slope time, final slope time and final amperage control.
- **LX** Automation made simple. With the **Automation Interface Connector**, the integrator can quickly interface to the output disable, weld start/stop, gas start/stop inputs; valid arc, pulse lock out, and end of weld sequence outputs.

LX Additional Features:

Initial start time 0.0–25.0 Seconds
Weld cycle time 0.0–999 Seconds
Final current time 0.0–25.0 Seconds

10-Pin Remote Connection Features:

- · Weld cycle start/stop
- Gas start/stop
- · Final slope output signal
- · Pulse output signal
- · Valid arc output signal

Pulse TIG Controls

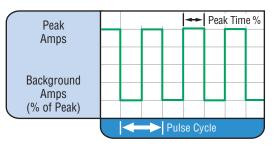
High Speed DC TIG-Pulse Controls

- PPS Pulses per second (Hz): DC = 0.1 500 PPS
- % ON % Peak Time: 5 95% (Controls the amount of time during each pulse cycle at the PEAK amperage.)
- Background Amps: 5 99% (Sets the low-pulse amperage value as a % of the Peak Amps.)

Peak Amps Background Amps (% of Peak) Pulse Cycle

Typically from 1 to 10 PPS. Provides a heating and cooling effect on the weld puddle and can reduce distortion by lowering the average amperage. This heating and cooling effect also produces a distinct ripple pattern in the weld bead. The relationship between pulse frequency and travel speed determines the distance between the ripples. Slow pulsing can also be coordinated with filler metal addition and can increase overall control of the weld puddle.

HIGH SPEED PULSED TIG



In excess of 40 PPS, Pulsed TIG becomes more audible than visible — causing increased puddle agitation for a better as-welded microstructure.

Pulsing the weld current at high speeds — between a high Peak and a low Background amperage — can also constrict and focus the arc. This results in maximum arc stability, increased penetration and increased travel speeds (Common Range: 100 – 500 PPS).



Packages





Maxstar® 200 SD #903 701 (CSA) Maxstar® 200 DX #903 701-01-1 (CSA)

Maxstar® 200 DX #907 354 (CE)
Maxstar® 200 LX #903 701-01-2 (CSA)

Includes:

- Adjustable shoulder strap
- 8 ft (2.4 m) primary power cord

- (2) Dinse 50 connectors
- DVD Setup Video (#251 116)
- (1) air-cooled TIG torch adapter (#195 378). SD and DX models only
- (1) 14-pin and 10-pin receptacle with mating plug. LX model only

Note: See page 6 for recommended Contractor Torch Kit.





Maxstar® 200 DX Contractor Kit Packages (Air Cooled)

Maxstar 200 DX with Contractor Kit #951 172 (CSA) w/Foot Control #951 173 (CSA) w/Fingertip Control

Packages include:

- Maxstar® 200 DX (#903 701-01-1)
- RFCS-14 HD foot control (#194 744) or RCCS-14 fingertip control (#043 688)
- Protective carrying case for accessories
- Weldcraft® 25 ft (7.6 m) WP17 TIG torch with adapter
- Smith® flow gauge regulator with gas hose
- AK2C accessory kit
- .040", 1/16" and 3/32" cerium tungsten
- Collets and cups
- 200 amp, 15 ft (4.6 m) Stick electrode holder
- Work clamp with 15 ft (4.6 m) #4 cable
- (1) air-cooled TIG torch adapter (#195 378)



TIGRunner® Package (Water Cooled)

Maxstar® 200 DX TIGRunner® #903 701-02-2 (CSA)

Completely assembled.

Package includes:

- Maxstar® 200 DX (#903 701-01-1)
- Coolmate[™] 1, 120 VAC (#300 360)
- 1 gallon of pre-mixed, low-conductivity coolant (#043 810)

2-Wheel Trolley Cart (#300 480) with the following features: easy-to-maneuver single-cylinder cart with cable and torch holders. Easy to release and remove welder from cart for even more portability. Convenient tray for consumable storage and filler rod holders.

Notes: TIG Torch Adapter must be ordered separately. See page 6 for recommended 250 A Water-Cooled Torch Kit (#300 185).

The Coolmate 1 requires a separate source for electricity. The Maxstar 200 does not contain auxiliary power.



Complete Packages (Water Cooled)

Maxstar® 200 DX Complete #951 396 (CSA) w/Wireless Foot Control #951 137 (CSA) w/Foot Control #951 138 (CSA) w/Fingertip Control

Completely assembled.

Package includes:

- Maxstar® 200 DX TIGRunner® (#903 701-01-1)
- Coolmate[™] 1, 120 VAC (#300 360)
- 1 gallon of pre-mixed, low-conductivity coolant (#043 810)
- Wireless Remote Foot Control (#300 429) or RFCS-14 HD foot control (#194 744) or RCCS-14 fingertip control (#043 688)
- 2-Wheel Trolley Cart (#300 480) with the following features: easy-to-maneuver single-cylinder cart with cable and torch holders. Easy to release and remove welder from cart for even more portability. Convenient tray for consumable storage and filler rod holders.
- 250 A Water-Cooled Torch Kit and Accessories (#300 185) See page 6 for more details.

Note: The Coolmate 1 requires a separate source for electricity. The Maxstar 200 does not contain auxiliary power.



Genuine Miller Accessories



2-Wheel Trolley Cart #300 480

Easy-to-maneuver two-wheel cart features single-cylinder rack, chain for cylinder, straps (quick and easy to detach and carry machine), cable holders, torch holder, storage area, and filler

rod storage area. Works with Dynasty® or Maxstar® 200 and Coolmate™ 1.

Contact your local distributor for filler material holders.



Universal Carrying Cart and Cylinder Rack #042 934 Holds power source, and gas cylinder

up to 56 in (142.2 cm) high measuring 6 to 9 in (15.2 to 22.8 cm) in diameter.



Coolmate[™] 1 #300 360 120 VAC 60 Hz CSA #300 360-00-1 120 VAC 60 Hz CE #300 459 240 VAC 50/60 Hz CSA #300 459-00-1 240 VAC 50/60 Hz CE

1-gallon water cooler designed for 200 A portable welders. Features include: Fin-and-Tube heat exchanger, back-lit power switch, external filter, polyethylene tank and coolant level sight gauge.



TIG Coolant #043 810

Sold in multiples of 4. Pre-mixed low-conductivity Miller coolant contains ethylene glycol and

deionized water to protect from freezing and boiling -37° to 227°F (-38° to 108°C). 1-gallon plastic recyclable bottles.



250 A Water-Cooled Torch Kit #300 185

- 25 ft (7.6 m) Weldcraft® WP20 torch
- Torch cable cover
- AK4C torch accessory kit includes shielding cups, collets, collet bodies and 2% cerium tungsten electrodes (1/16, 3/32 and 1/8 in)
- Smith® regulator/flowmeter HM2051A-580
- Rubber gas hose (regulator to machine)
- Water-cooled Dinse torch adapter
- 15 ft (4.6 m) 1/0 weld lead with clamp (work or ground lead) and Dinse connector



Water-Cooled Dinse #195 377
Used to adapt WP20, WP18, and CS310
to dinse-style connector. Order from
Miller Parts.



Contractor Kits #195 054 Foot Pedal Kit #195 055 Fingertip Kit

RFCS-14HD foot or RCCS-14 fingertip control, protective carrying case, 150 amp WP17 25 ft (7.6 m) TIG torch with adapter, Smith® flow gauge regulator and gas hose, AK2C accessory kit (.040, 1/16, and 3/32 in cerium tungsten, collets and cups), Stick electrode holder, 200 amp, 15 ft (4.6 m) #4 cable, and work clamp with 15 ft (4.6 m) #4 AWG cable.



200 Amp Air-Cooled Torch #WP2612RM (12 ft) #WP2625RM (25 ft)

Torch body gas valve models are available. Note: Adapter #195 379 required for WP26. Order from Miller Parts.



Air-Cooled Torch Adapters #195 378 WP17, WP9, WP50, WP23 #195 379 WP26 Order from Miller Parts.

Educational Materials

Gas Tungsten Arc (TIG) Welding Book #170 555

To order, distributors can call the Miller Literature Distribution Center at 1-920-735-4356, or FAX 1-920-735-4011.

Ron Covell TIG Welding Basics DVD *To order go to MillerWelds.com*

DVD Setup Video #251 116

Video topics include Tungsten Selection, Setup Menus, DC Pulse, Sequencer, Balance and Frequency Settings. (Included with machine.)

TIG Welding Gloves

Order from Miller Parts.



Industrial TIG
Welding Gloves
#249 199 Large
#249 200 X-Large
Unlined pigskin leather
palm with reinforced
palm patch.



TIG Welding Gloves #249 178 Medium #249 179 Large #249 180 X-Large Durable goatskin back and palm with flameresistant cotton fleece back.



TIG Welding Gloves (Short Cuff) #249 181 Medium #249 182 Large #249 183 X-Large Durable pigskin back and goatskin palm with 3-in cuff.



Genuine Miller Accessories (continued)

Tungsten

Tungsten is 7 in length and available in pkgs of 10. Order from Miller Parts.

2% Ceriated (orange) for AC/DC applications

#WC040X7 .040 in, 10 – 80 A **#WC116X7** 1/16 in, 70 – 150 A **#WC332X7** 3/32 in, 140 – 250 A **#WC018X7** 1/8 in, 225 – 400 A **#WC532X7** 5/32 in, 300 – 500 A

1.5% Lanthanum (gold) for AC/DC applications

#WL040X7 .040 in, 10 – 80 A #WL116X7 1/16 in, 70 – 150 A #WL332X7 3/32 in, 140 – 250 A #WL018X7 1/8 in, 225 – 400 A #WL532X7 5/32 in, 300 – 500 A

Remote Controls and Switches



Wireless Remote Foot Control #300 429 For remote current and contactor

control. Receiver plugs directly into the 14-pin receptacle of Miller machine. 90 ft (27.4 m) operating range.



Wireless Remote Hand Control #300 430

For remote current and contactor control. Receiver plugs directly into the 14-pin receptacle of Miller

machine. 300 ft (91.4 m) operating range.



RCCS-14 Remote Contactor and Current Control #043 688 14-pin plug North/south rotary-motion fingertip control fastens to TIG torch using two Velcro® straps. Includes 26.5 ft (8 m) control cord.



RFCS-14 HD Foot Control #194 744 Maximum flexibility is accomplished with a recon-

figurable cord that can exit the front, back or either side of the pedal. Foot pedal provides remote current and contactor control. Includes 20 ft (6 m) cord and 14-pin plug.

RHC-14 Hand Control #242 211 020 Miniature hand control for remote current and contactor control. Dimensions: $4 \times 4 \times 3$ -1/4 in (102 × 102 × 83 mm). Includes 20 ft (6 m) cord and 14-pin plug.



RMLS-14 Switch #129 337

Momentary- and maintained-contact rocker switch for contactor control. Push forward for maintained contact and backward for momentary contact. Includes 26.5 ft (8 m) cord and 14-pin plug.



RMS-14 On/Off Control #187 208

Momentary-contact switch for contactor control. Rubber-covered pushbutton dome switch ideal for repetitive on-off applications. Includes 26.5 ft (8 m) cord and 14-pin plug.

Extension Cables for 14-Pin Remote Controls

#242 208 025 25 ft (7.6 m) **#242 208 050** 50 ft (15.2 m) **#242 208 080** 80 ft (24.4 m)

Multi-Operator Rack



4-Pack Rack (empty) **#195 051** Appropriate fuses required.

- Rugged enclosure provides a simple means for protecting and transporting multiple welding power sources for construction, power plant turn-arounds, and shipbuilding applications.
- Light weight and small footprint for easy transportation. Low weight enables the use of elevators to move the rack.
- Top cover protects machines from falling debris.
- Lifting eye simplifies transportation using crane or overhead lifting device.
- Lift truck side and end fork pockets.
- One main disconnect box with fused circuit breaker switches for each machine.
- Common output ground connection (for same polarity use only).



4-Pack Rack Running Gear #195 114 Large 5-inch diameter wheels enable the rack to be moved over grating and driveway gravel.

Power Source	Rack Capacity	Input Power to Rack	Generator kW (Required)	Rack Fuse Size (3 per Power Source Required)*	Dimensions	Net Weight
Maxstar 200	4	230 V @ 74 A	20 kW	30 A (#199 795)	H: 59-3/8 in (1508 mm)	Rack only 239 lb (108 kg)
200		460 V @ 36 A	20 kW	15 A (#220 514)	W: 43 in (1092 mm) D: 34-3/8 in (873 mm)	With Power Sources 387 lb (176 kg)

^{*}Rack comes with 25 A fuses. Order appropriate fuses for primary voltage



Ordering Information

Equipment and Options	Stock No.	Description	Qty.	Price
Maxstar® 200 SD	#903 701	Auto-Line™ 115-460 VAC, 50/60 Hz, CSA . 8 ft primary cord		
Maxstar® 200 DX	#903 701-01-1	Auto-Line™ 115 – 460 VAC, 50/60 Hz, CSA. 8 ft primary cord		
Maxstar® 200 DX International	#907 354	Auto-Line™ 115-460 VAC, 50/60 Hz, CE. 8 ft primary cord		
Maxstar® 200 LX	#903 701-01-2	Auto-Line™ 115-460 VAC, 50/60 Hz, CSA . 8 ft primary cord		
Air-Cooled Packages				
Maxstar® 200 DX Contractor Kit w/Foot Control	#951 172	Auto-Line™ 115 – 460 VAC, 50/60 Hz, CSA. 8 ft primary cord		
Maxstar® 200 DX Contractor Kit w/Fingertip Control	#951 173	Auto-Line™ 115-460 VAC, 50/60 Hz, CSA. 8 ft primary cord		
Water-Cooled Packages				
Maxstar® 200 DX TIGRunner®	#903 701-02-2	Auto-Line™ 115 – 460 VAC, 50/60 Hz, CSA. 8 ft primary cord (Torch kit and accessories sold separately.)		
Maxstar® 200 DX Complete with Wireless Remote Foot Control	#951 396	Auto-Line™ 115-460 VAC, 50/60 Hz, CSA. 8 ft primary cord		
Maxstar® 200 DX Complete w/Foot Control	#951 137	Auto-Line™ 115-460 VAC, 50/60 Hz, CSA. 8 ft primary cord		
Maxstar® 200 DX Complete w/Fingertip Control	#951 138	Auto-Line™ 115-460 VAC, 50/60 Hz, CSA . 8 ft primary cord		
TIG Torch Kits				
Weldcraft® 250 A Water-Cooled Torch Kit	#300 185	See page 6		
Contractor Kit Foot Pedal (Air-Cooled)	#195 054	See page 6		
Contractor Kit Fingertip (Air-Cooled)	#195 055	See page 6		
Weldcraft® 200 A Air-Cooled Torch	#WP2625RM	Adapter #195 379 required. Order from Miller Parts		
Remote Controls				
Wireless Remote Foot Control	#300 429	Foot control with wireless 90 ft (27.4 m) operating range		
Wireless Remote Hand Control	#300 430	Hand control with wireless 300 ft (91.4 m) operating range		
RCCS-14	#043 688	North/south fingertip control		
RFCS-14 HD	#194 744	Heavy-duty foot control		
RHC-14	#242 211 020	Hand control		
RMLS-14	#129 337	Momentary/maintained rocker switch		
RMS-14	#187 208	Momentary rubber dome switch		
Extension Cables	#242 208 025 #242 208 050	25 ft (7.6 m) 50 ft (15.2 m)		
	#242 208 080	80 ft (24.4 m)		
Accessories	#405.054			
4-Pack Rack (empty)	#195 051	Order power source and fuses separately		
4-Pack Rack Running Gear	#195 114	(4) 5-in diameter wheels and brackets		
Fuses	#199 795 #220 514	230 V, 30 A Individual fuse. 12 required for 4-Pack 460 V, 15 A Individual fuse. 12 required for 4-Pack		
2-Wheel Trolley Cart	#300 480	See page 6		
Universal Carrying Cart and Cylinder Rack	#042 934	See page 6		
Coolmate™ 1	#300 360 #300 360-00-1 #300 459 #300 459-00-1	120 VAC, 60 Hz, CSA . <i>Requires coolant</i> 120 VAC, 60 Hz, CE . <i>Requires coolant</i> 240 VAC, 50/60 Hz, CSA . <i>Requires coolant</i> 240 VAC, 50/60 Hz, CE . <i>Requires coolant</i>		
TIG Coolant	#043 810	Sold in multiples of four in 1-gallon plastic bottles		
Gas Tungsten Arc (TIG) Welding Book	#170 555	Order at MillerWelds.com/resources/tools		
Ron Covell TIG Welding Basics DVD		Order at MillerWelds.com/resources/tools		
OVD Setup Video	#251 116	Included with machine		
Water-Cooled Dinse Order from Miller Parts	#195 377	Used to connect water-cooled torch to Dinse terminal machine. For WP20, WP18 and SC310 (adapter included in Complete Package)		
Air-Cooled Dinse Order from Miller Parts	#195 378 #195 379	Used to connect WP17, WP9 and WP23 torch to Dinse terminal machine Used to connect WP26 torch to Dinse terminal machine		
Dinse Connector 50 mm (1 male)	#042 418	Used to connect weld lead to Dinse terminal machine		
Dinse Connector 50 mm (1 male, 1 female)	#042 419	Used to extend weld cables		
Tweco® Terminal Adapter	#042 465	Male Dinse to female Tweco		
Cam-Lok Terminal Adapter	#042 466	Male Dinse to female Cam-Lok		

Date: Total Quoted Price:



Distributed by: