











### **ACKNOWLEDGEMENTS**



### **Primary Development Organizations**

The Agency for Toxic Substances and Disease Registry (ATSDR), the Center for Integrative Research on Childhood Leukemia and the Environment (CIRCLE) at the University of California, Berkeley, Commonweal, the Office of Environmental Health Hazard Assessment, California Environmental Protection Agency (OEHHA), the Science and Environmental Health Network (SEHN), and the Western States Pediatric Environmental Health Specialty Unit (WSPEHSU) teamed up to leverage our combined resources to develop and produce A Story of Health.

For more information contact: <a href="mailto:pehsu@ucsf.edu">pehsu@ucsf.edu</a>

### **Primary Authors/Development Team**

Mark Miller MD MPH, Co-director, Western States Pediatric Environmental Health Specialty Unit at UCSF

Director, Children's Environmental Health Center, Office of Environmental Health Hazard Assessment, California EPA

Science Director, Commonweal

Ted Schettler MD MPH, Science Director, Science and Environmental Health Network

Brian Tencza MEd, Team Lead Education Services, Agency for Toxic Substances and Disease Registry (ATSDR)

Maria Valenti, Director, Health and Environment Literacy Project, Commonweal, www.commonweal.org.

Copyright: Portions of this document may be subject to the copyright act. Graphics and illustrations by Stephen Burdick Design may not be reproduced without permission. Before reproducing and or modifying any content or illustration, contact Brian Tencza at ATSDR bht1@cdc.gov. Any permitted reproduction of content or illustrations must be properly acknowledged.

Suggested citation: Miller M, Schettler T, Tencza B, Valenti M. A Story of Health. Agency for Toxic Substances and Disease Registry, Commonweal, Science and Environmental Health Network, Western States PESHU. PDF file online.

#### **CONTRIBUTING AUTHORS**

**Christine Zachek, Victoria** Leonard, Marya Zlatnik Western States PEHSU

#### **ART TEAM**

Illustrations, eBook design, production Stephen Burdick Design

(Behance portfolio)

Illustrations

Dan Higgins, Visual Information Specialist, Centers for Disease **Control and Prevention** 

#### **REVIEWERS**

We gratefully acknowledge the following people who reviewed draft sections of a Story of Health, noting that their review does not constitute an endorsement of the findings or conclusions. Any errors or misrepresentations that remain are entirely the responsibility of the authors.

Introduction and Asthma (Brett's **Story):** Polly Hoppin; Catherine Karr; Brian Linde; Maria Mirabelli; Madeleine Scammell, Rebecca Wolf

**Developmental Disabilities** (Amelia's Story): David Bellinger; Lucy Crain; Katherine Herz; Brian Linde; Elise Miller; Leslie Rubin: Madeleine Scammell: Maureen Swanson

**Childhood Cancer (Stephen's Story):** Myles Abbott; Gary Dahl; Maida Galvez; Catherine Metayer; Elizabeth Raetz; Joshua Schiffman; Oscar Tarrago; Christopher Vlasses; Joe Wiemels

Infertility (Reiko and Toshio's Story): James Donald; Wendy-Heiger Bernays; Ulrike Luderer; Kurt Martinuzzi; Jennifer Schlezinger; Pam Tucker; Veronica Vieira; Blair Wylie

#### **OTHER CONTRIBUTORS**

Agency for Toxic Substances and **Disease Registry:** 

Online course development and video editing: Amanda Cadore

Copyright and Editing: Diana Cronin Geographic Information Services **Team:** Charlton Coles; Stephanie Foster; Melissa M. Smith; Shannon Graham, Julia Bryant

**Boston University Superfund** Research Project: Ann Aschengrau, Wendy Heiger-Bernays, Jennifer Schlezinger, Veronica Vieira

**University of California, Berkeley:** Berkeley/Stanford Children's **Environmental Health Center** 

Center for Integrative Research on Childhood Leukemia and the Environment Educational Technology Services – Jon Schainker and Scott Vento

**University of California, Davis:** 

Brenda M. Giddings, California Cancer Registry, Institute for Population Health Improvement, U.C. Davis Health System

**University of California, San Francisco:** 

<u>Program on Reproductive Health</u> and the Environment

#### Videos - Speakers:

John Balmes; Patricia Buffler; Gary Dahl; Sam Goldman; Linda Giudice; Ulrike Luderer; Mark Miller; Catherine Metayer; Lawrence Rosen; Joseph Wiemels; Thomas Whitehead; Tracev Woodruff; Rosalind Wright; Marya Zlatnik

### **SUPPORTERS**

In addition to significant in-kind contributions from all of the primary development organizations, we are grateful to the following supporters who have made this project possible:

The Agency for Toxic **Substances and Disease** Registry (ATSDR)

The Center for Integrative **Research on Childhood** Leukemia and the Environment (CIRCLE) at the University of California, Berkeley The John Merck Fund

The Jacob & Valeria **Langeloth Foundation** The Office of Environmental **Health Hazard Assessment, California Environmental Protection Agency** (OEHHA) **Western States PEHSU** The US Environmental

#### **DISCLAIMERS:**

1.The Western States Pediatric Environmental Health Specialty Unit's preparation of the Story of Health was supported by the American College of Medical Toxicology (ACMT) and funded (in part) by the cooperative agreement FAIN: U61TS000238-05 from the Agency for Toxic Substances and Disease Registry (ATSDR). The U.S. Environmental Protection Agency (EPA) supports the PEHSU by providing partial funding to ATSDR under Inter-Agency Agreement number DW-

CIRCLE is supported with funds from NIEHS grant P50 ES018172 and US EPA grant RD-

83615901, P.I. Catherine Metayer MD PhD.

2. A Story of Health was supported by the American Academy of Pediatrics (AAP) and funded (in part) by a cooperative agreement with the Centers for Disease Control and Prevention/Agency for Toxic

Substances and Disease Registry (CDC/ATSDR). The U.S. Environmental Protection Agency (EPA) supports the PEHSUs by providing partial funding to CDC/ATSDR through an Inter-Agency Agreement. The findings and conclusions presented have not been formally disseminated by CDC/ATSDR or EPA and should not be construed to represent any agency determination or policy. Use of trade names that may be mentioned is for identification only and does not imply endorsement by the CDC/ATSDR or EPA.

**Protection Agency** 

- 3. The findings and conclusions in this report are those of the author(s) and do not necessarily represent the official position of the organizations listed (above) as supporters.
- 4. The ATSDR, US EPA, NIEHS, and Cal EPA/OEHHA do not endorse the purchase of any commercial products or services mentioned in this publication

### Help Page

### **HELP PAGE** How to Navigate Our eBook

THE INDIVIDUAL STORIES OF HEALTH in this eBook are written to address many audiences. For example, some sections are more technical than others - you can skip sections if you wish.

(Note: underlined words or phrases link to online information, prompt down-loads or navigate to a related page.)



Each of the eBook stories is embedded with a wide range of resources. These help further explain possible environmental and/or genetic "risk factors" -(contributors to the development of a disease, or factors that might make a disease worse) - and how these factors interact.

We also provide links for additional resources, including actions you can take to prevent disease, and "tools you can use."



**RESOURCES INCLUDE videos, slides** with audio commentary, tables, charts, and graphics. Some 'popup' in the story, and some connect online. Through these links, you can choose to dig deeper and learn more. Refer to the icons (above) for quidance.

**REFERENCES AND CITATIONS: Certain** references are cited in the text where we believe they are most warranted. Full references by topic can be found at the end of each story.

### **Getting Started**

Our eBook Navigation: Click on selections in the bar at the top of each page to move between stories, navigate back to this 'Help Page', and to find out more in the References section.

If you lose your place, use the 'Go Back' selection in the navigation bar to return to your previous screen.

### **Adobe Acrobat Tools**

This interactive pdf document is best viewed on a laptop or desktop, downloaded and opened in a current version of Adobe Acrobat Reader. Refer to the top Adobe menu bar for features including:

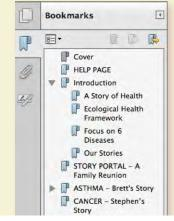
Magnify - If you want to enlarge a diagram or some text, click (+) button.



Move through pages - You can use the up and down arrows to move through pages.

You can also move through pages using the scroll up and down feature to the right of your screen.

**Note: Navigation features may not work** properly using other pdf reader platforms.



### Table of Contents

Use the sidebar **Bookmark Tools** as a table of contents to skip to a section of interest, find your place, or return to this Help page.

### **Icons**

Click on icons that may appear throughout the stories for pop-ups, videos, and links to more information as described.





watch a

key concept



additional resources, tools

technical details for health professionals



section



**Skip this section** - If you wish to skip a technical section, choose the "Skip this section" arrow and you will jump to the page after the technical sections ends.

You can skip this section and continue to the Story of Health introduction.



### INTRODUCTION

This is a story about health.

It is a story of how our own health is intimately connected with the health of our families, friends and communities.

It is a story about how human health is interdependent with our surroundings.

Our overall story is told through the personal stories of a number of fictional people of various ages attending a family reunion.

These individual stories highlight the many ways our health is influenced by the complex environments where we live, eat, work, play, volunteer, gather and socialize.



Cognitive | References

### INTRODUCTION

Our stories explore how many aspects of our lives, and what we are exposed to in our environments, influence health across the lifespan—from the beginning of fetal development to elder years—and how they can promote health and resilience, or disease and disability.

Important determinants of health come from the natural, built, chemical, food, economic, and social environments.

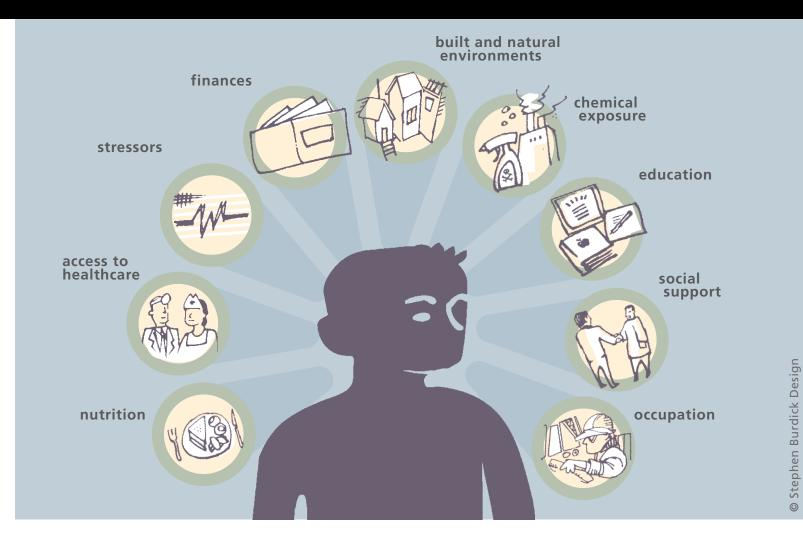
These environments are further expressed through such things as education, housing, nutrition, access to health care, social supports and more.

Many of them interact to create the conditions for health and wellness, or vulnerability to disease.



Watch: Pediatrician Larry Rosen addresses the environment and family health. (2 min.)

Lawrence D. Rosen MD is an integrative pediatrician and founder of the Whole Child Center.



Complex interactions occur among many variables and across individual, community, and societal levels.

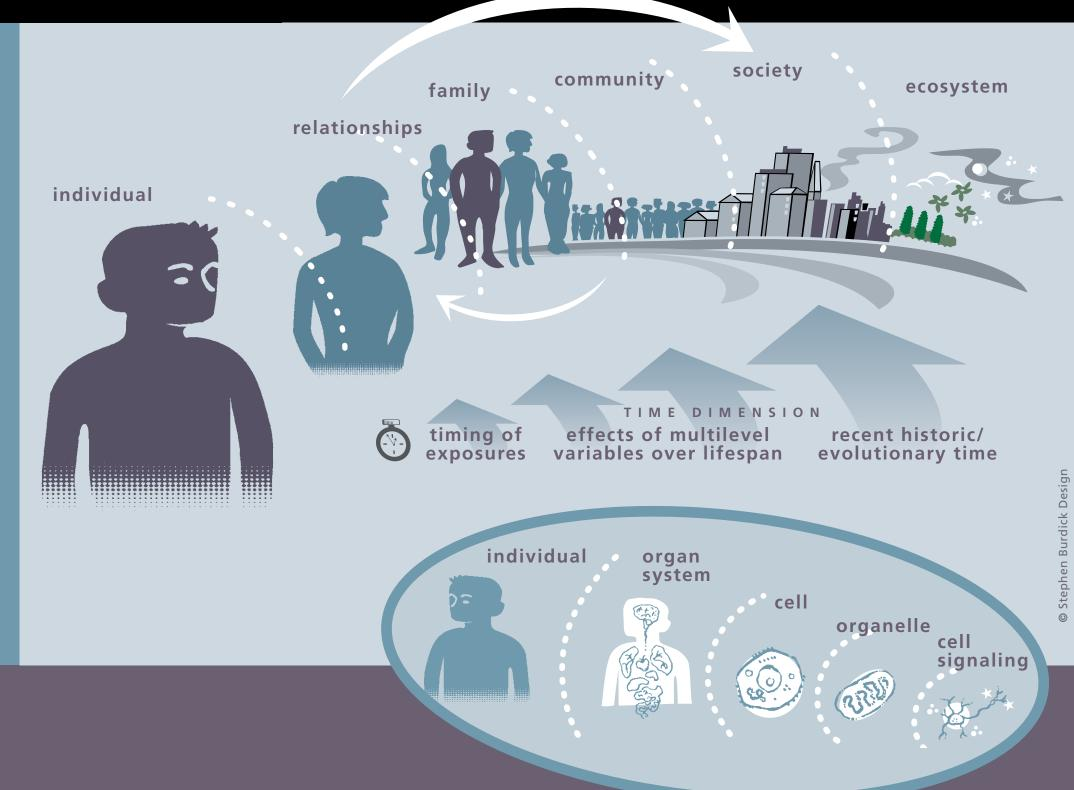
Rarely is one particular thing responsible for health or disease, so we refer to this as a multifactorial (or ecological) approach, the best way to promote health and prevent disease.

# INTRODUCTION Ecological Health Framework

The ecological framework can include multiple levels from sub-cellular to societal.

It is not hierarchical in the sense that one level is more important than another, but rather in the sense that individual biology is progressively nested within the person, family, community, society and ecosystem.

The interactions and feedback loops within, across, and among these levels are complex and variable. They exert their influences on health across time.



The ecological health framework also extends to the sub-cellular level.


# INTRODUCTION Focus on Six Diseases

Following are stories of people like you and me, our partners, families and friends, our mothers and fathers, sisters and brothers, children, grandparents, cousins, and aunts and uncles.

The personal health stories we will explore include some of the most common and troubling diseases and disorders of our time.

### They include:

- Asthma
- Cancer (childhood leukemia)
- Diabetes
- Infertility
- Learning and developmental disabilities
- Cognitive decline



Cognitive | References

### **INTRODUCTION** Our Stories

These stories are not meant to be an exhaustive accounting of every variation of a disease or every possible cause.

Rather, we present current, authoritative scientific evidence to enable you to better understand environmental contributors and make more informed decisions and take action to help improve your health, and the health of your family, friends, community, and patients.



**Cognitive** | **References** 

A Story of Health

| Help Page | Reunion | Asthma | Cancer | Learning/ | Diabetes | Infertility | Cognitive | References | Decline | Cognitive | References | Cognitive | Cogn

### A FAMILY REUNION Six Stories

This page is your portal to six stories of health.

It is recommended that you read through the introduction first and then choose stories in the order you wish.



Health professionals can receive Continuing Education (CE) for completing *A Story of Health*. Click <u>here</u> for more details.



Choose stories in the order you wish.
Select a disease term to highlight
the affected person. Click the arrow
button to read his or her fictional
story of health.

Cognitive References

# **INTRODUCTION** Free Continuing Education

Information on free Continuing Education offered from the Centers for Disease **Control and Prevention/Agency for Toxic Substances and Disease Registry** 

Each of the fictional stories in A Story of Health offers free Continuing Education (CE). On the "Final Thoughts" page of the last story of the entire eBook, or of each story (if you download them separately), you will be prompted to register for CE through a hyperlink.

This hyperlink links to the CDC/ ATSDR CE page where you can register and take the test for CE for each story. Before you begin each story, please review the learning objectives at right. These will help you focus as you read each story, and prepare you for each CE test.

**Review these** learning objectives for each story:



FREE CONTINUING EDUCATION Continuing education available by specialty

- Continuing Medical Education (CME) for Physicians
- Continuing Nursing Education (CNE) for Nurses
- Continuing Education Units (CEU) for other professionals
- Continuing Education Contact **Hours (CECH) for Certified Health Education Specialists (CHES)**

A Story of Health


Help Page | Reunion | Asthma | Cancer | Learning/ | Diabetes | Infertility | Cognitive | References | Decline | Cognitive | References | Cognitive | Cognit

# **ASTHMA:** Brett's Story (a fictional case)

Brett is a nine year old boy who lives with his mom, Karen in an urban area in southern California. They live in an apartment near a busy street, and Brett takes the bus to public school. He plays several sports including baseball, soccer, and basketball, and likes to go out with his friends. Unfortunately, today, many kids like Brett also have asthma.



Asthma resources and more information from the CDC.



For more information check out these online links:

CDC's health care guidelines

ATSDR's CASE study:
<a href="mailto:Environmental">Environmental</a>
<a href="mailto:Triggers of Asthma">Triggers of Asthma</a>

National Environmental
Education Foundation:
Asthma management
resources including
Environmental
Management of Pediatric
Asthma: Guidelines for
Health Care Providers

### **ASTHMA:** A Multifactorial Disease

Brett's mother sometimes wonders what caused Brett's asthma, and why so many of his friends have it.

The causes of asthma in Brett may differ considerably from the causes of asthma in another person, or the prevalent causes of asthma in a population.

In general, asthma is a multifactorial disease although in some individuals, a single factor may be predominantly responsible for its onset. For example, an exposure to a chemical airway sensitizer like formaldehyde, or exposure to secondhand smoke.

After asthma develops, various exposures can trigger or exacerbate an asthmatic episode.

### **Risk Factors for Asthma**





Graphic reproduced with permission.

<u>Watch</u> this short informative video by Dr. John Balmes that explains the many risk factors for developing asthma. (1.5 min.)

John Balmes MD, Professor and Division Chief of Occupational and Environmental Medicine at San Francisco General Hospital, University of California, San Francisco

<sup>&</sup>lt;sup>i</sup> Rose G. Sick individuals and sick populations. Int J Epidemiol. 1985; 14(1):32-38.

ii. Puska P. From Framingham to North Karelia: from descriptive epidemiology to public health action. Prog Cardiovasc Dis. 2010; 53(1):15-20.

### **ASTHMAGENS**: Risk factors for the development of asthma

There are hundreds of substances known or suspected to cause asthma ("asthmagens"). Some are encountered in the workplace as well as at home, school, and elsewhere – such as formaldehyde (in certain furnishings and building materials like cabinets), vinyl flooring, carpeting, phthalates (in plastic toys and other plastic products), bleach, natural gas combustion products, cleaning solutions and other products. Brett has likely been exposed to many asthmagens in his life.

Our main character Brett is not yet in the workforce but occupational causes of asthma should be considered when treating adults and children.

Though many chemicals shown to cause asthma in workers may not have been studied in children, it is likely that they are capable of causing asthma in the general population including children. And, working parents can bring exposures home to kids on clothing and in other ways, so pediatricians and parents of kids with asthma should also consider occupational exposures of parents.



### **Prevention Strategies – Home Checklists:**

Better Home Visits for Asthma, Lessons Learned from the Seattle-King County Asthma Program (pdf) EPA's Asthma Home Environment Checklist

#### For Clinicians:

Pediatric Environmental History Forms, National Environmental Education Foundation



### **View** a database list of asthmagens

The Association of Occupational and Environmental Clinics (AOEC). Includes those encountered in the workplace, home, school, etc. (Click 'display all asthmagens' on site page.)



asthma: should its pediatric use be banned?

Sheehan W, Mauger D, Paul I, Moy J, et al. Acetaminophen

versus ibuprofen in young children with mild persistent

asthma. New Engl J Med. 2016; 375(7):619-630. https://www.ncbi.nlm.nih.gov/pubmed/27532828.

Expert Rev Respir Med. 2013 Apr;7(2):

113-22. doi: 10.1586/ers.13.8.

### **ASTHMAGENS:** Risk factors for the development of asthma

Some early life environmental risk factors have been identified.

For example, prenatal and early life exposure to social stressors, such as violence, can increase the risk of asthma as well as increase the impacts on respiratory health from allergens, air pollution, and tobacco smoke.

Secondhand smoke alone is a risk factor for new cases of asthma in preschool-aged children.

Karen was surprised to learn that some doctors are even concerned about acetaminophen and its relationship to asthma.

Brett has experienced many of these risk factors in his short life. More details about these can be found as you read his story.



Stress affects our health. Watch this video by Dr. Rosalind Wright to see how social stressors, along with environmental factors, can be linked to asthma. (5 min.)

Rosalind J. Wright,
MD MPH, Horace W.
Goldsmith Professor of
Pediatrics, Vice-chair,
Clinical and Translational
Research, Department of
Pediatrics, Icahn School of
Medicine at Mount Sinai



### **ASTHMA:** Prenatal and Early Life Exposures


Karen also thinks about what her doctors told her when she was pregnant about exposure to tobacco smoke, and how she tried to get her husband to quit which was another source of fighting between them.

In her discussions with her OB/GYN she also learned about keeping her weight down and the importance of Vitamin D.

Some prenatal variables are well-established as risk factors for asthma, alone or in combination with postnatal exposures. For example, maternal obesity during pregnancy is associated with increased risk of asthma in offspring.



Watch: Dr. John
Balmes presents
powerful evidence
on the detrimental
effects of air
pollution and
smoking on
prenatal and
early childhood
development.
(5 min.)



#### **ACOG Reference:**

ACOG Committee on Obstetric Practice. ACOG Committee Opinion No. 495: Vitamin D: screening and supplementation during pregnancy. Obstet Gynecol. 2011;118 (1):197-198.

#### **CDC Reference:**

Perrine C, Sharma A, Jeffers M, Serdula M, Scanlon K. Adherence to vitamin D recommendations among US infants. Pediatrics. 2010; 125(4):627-632.

#### Other References

Carmago CA Jr, et al. References. Carmago CA Jr, et al. Randomized Trial of Vitamin D Supplementation and Risk of Acute Respiratory Tract Infection in Mongolia. <u>Pediatrics 2012. doi: 10.1542/peds. 2011-3029</u>.

Camargo CA Jr, Ingham T, Wickens K, Thadhani R, et al. Cord-blood 25-hydroxyvitamin D levels and risk of respiratory infection, wheezing, and asthma. <a href="Pediatrics.2011 Jan;127(1):e180-7">Pediatrics.2011 Jan;127(1):e180-7</a>. doi: 10.1542/peds.2010-0442. <a href="Epub 2010 Dec 27">Epub 2010 Dec 27</a>.

Hollams EM. Vitamin D and atopy and asthma phenotypes in children. <u>CurrOpin Allergy ClinImmunol.</u> 2012 Jun;12(3):228-34.

Zosky GR, Berry LJ, Elliot JG, James AL, Gorman S, Hart PH.Vitamin D deficiency causes deficits in lung function and alters lung structure. Am J RespirCrit Care Med. 2011 May 15;183(10):1336-43. Epub 2011 Feb 4.

lp Page

Reunion Home Cancer Childhoo Coukomia arning/ evelopmenta sabilitios tes In

nfertility

Cognitive References

### **ASTHMA:** Triggers

In someone like Brett who already has asthma, an asthma attack can be triggered or set off by a wide range of many of the same environmental agents including exposure to:


- indoor air pollutants such as tobacco smoke, outdoor air pollution;
- other environmental chemicals including pesticides, and;
- allergens including mold, pollen, cockroach droppings and pet dander.

Exercise and cold weather can also be triggers. These triggers vary from one person to another.

It is sometimes called "allergic asthma" when an individual wheezes in response to exposure to an allergen such as pollen or cat dander.



### **Potential Asthma Triggers**

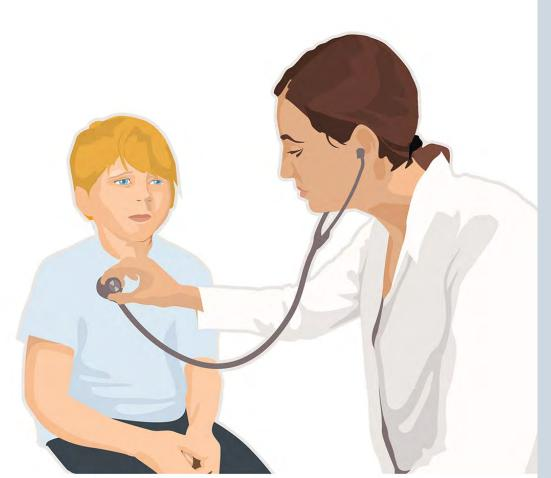


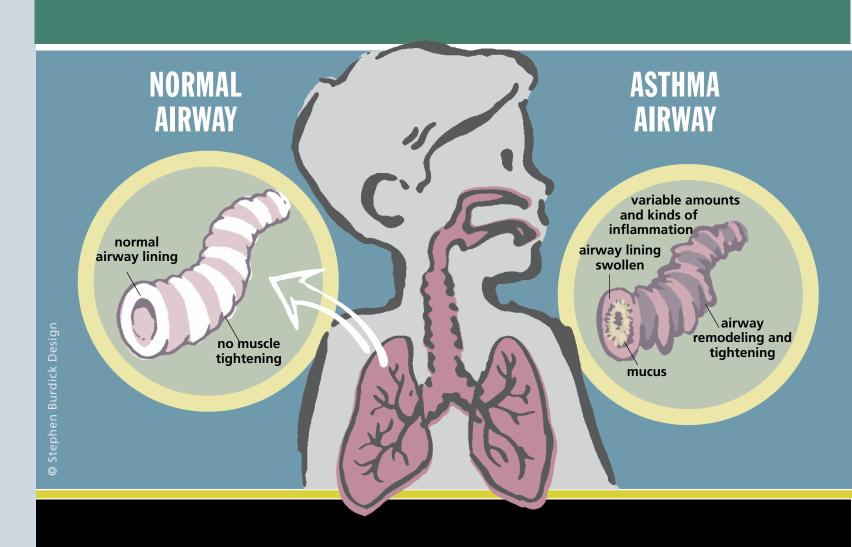
### **ASTHMA**: Effects on the Lungs and Immune System

Brett's doctor told him that the reason he wheezes sometimes is because of inflammation and narrowing of the airways in his lungs.



Watch: Dr. John **Balmes discusses** the many factors that influence lung development and the severity of asthma. (Technical/ academic - 6 min.)






### **ASTHMA** and Lung Development

# THE LUNG IS SUSCEPTIBLE TO MANY INFLUENCES DURING EARLY DEVELOPMENT.

Though the lung develops into a functioning organ during the fetal period, important stages in lung growth and development continue during early childhood and may be altered by environmental exposures.

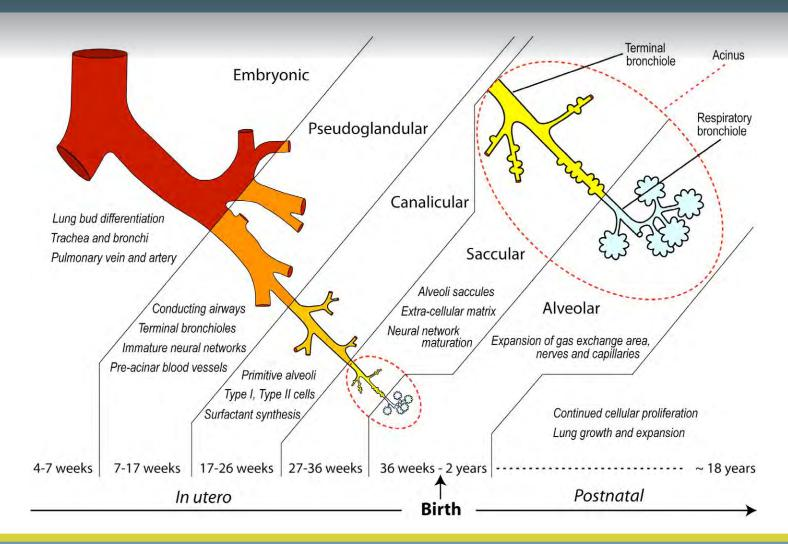


You may skip this section and go to "Growing Problem of Asthma"



Help Page Reunion Home Cancer (Childhood Developmental Disabilities Disabilities References Decline References

### **Stages of Lung Development**



Reference: Kajekar R. Environmental factors and developmental outcomes in the lung. Pharmacol Therap. 2007;114:129-145.

Graphic used with permission


### **ASTHMA** and Lung Development

# THE LUNG IS SUSCEPTIBLE TO MANY INFLUENCES DURING EARLY DEVELOPMENT.

Environmental exposures during susceptible developmental periods may produce lifelong structural and functional alterations. Monkeys exposed to ozone and house dust mite postnatally develop longer, narrower, and fewer branches of bronchioles along with other changes consistent with increased risk for asthma development.

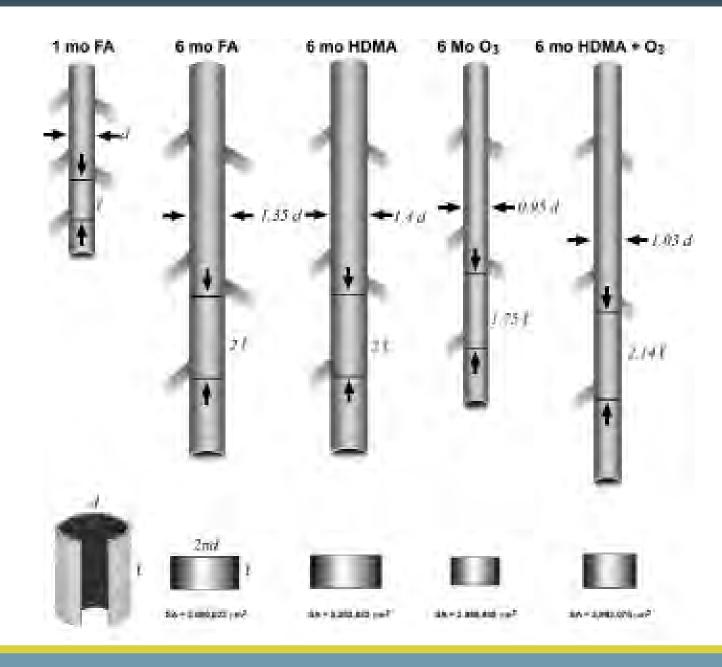


You may skip this section and go to "Growing Problem of Asthma"



Help Page Reunion Home Cancer Childhood Developmental Diabetes Infertility Cognitive Decline References

# **Environmental exposures at critical developmental periods may permanently alter structure of airways**



Reference: Plopper CG, Smiley-Jewell SM, Miller LA, Fanucchi MV, Evans MJ, Buckpitt AR, et al., 2007. Asthma/allergic airways disease: does postnatal exposure to environmental toxicants promote airway pathobiology? (link) Graphic used with permission.

### **ASTHMA**: The Growing Problem

When Brett gets an attack, he has a difficult time breathing and sometimes feels as if he is going to pass out.

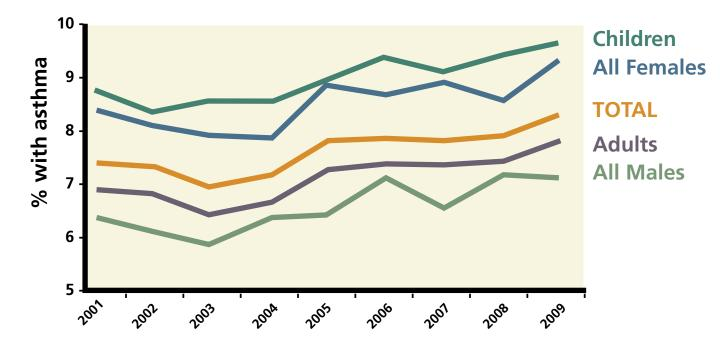
He is careful to carry an inhaler with him at all times. Lots of kids have them, there are different types of inhalers that can be used to prevent or treat an asthma attack, so it seems common now even though his doctor says it wasn't like this many years ago. The number of people with asthma, continues to grow.

From 2001 to 2010 overall asthma rates increased 1.5% per year, to about 8.4%.

1 in 10 children, or 10%, now have asthma.

In addition to the human costs, estimated monetary costs measured in 2007 dollars was \$56 billion. (CDC and Amer Children 3rd ed.)

Help Page Reunion Home Cancer (Childhood Developmental Disabilities Disabilities References Decline References



Percentages are age-adjusted

SOURCE: National Center for Health Statistics; 2010 From CDC "Vital Signs" on asthma

Graphic reproduced with permission.



### **ASTHMA**: Racial and Socioeconomic Disparities

Many of Brett's friends who live in the city also have asthma.

In 2012–2015, 8.7% of all children were reported to currently have asthma. Among children living in families with incomes below the poverty level, 12.3% were reported to currently have asthma. Among children living in families with incomes at the poverty level and higher, 8.2% were reported to currently have asthma.

These differences by race/ethnicity are also significant when considering only children below poverty level. Among Hispanic children, 18.5% of Puerto Rican children were reported to currently have asthma. The rate of reported current asthma for Mexican-American children was 6.9%. This difference was statistically significant.

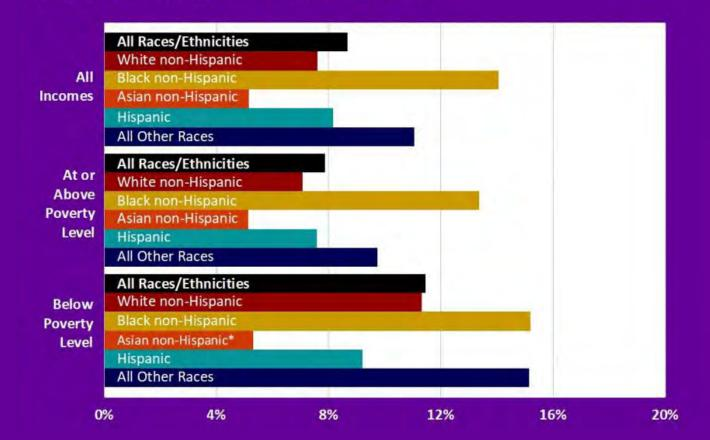
Disparities may be explained by higher exposures to risk factors for asthma and lack of comprehensive asthma management, among other things.

Source: America's Children and the Environment: Respiratory Diseases





Percentage of children ages 0 to 17 years reported to have current asthma, by race/ethnicity and family income, 2012-2015




Data: Centers for Disease Control and Prevention, National Center for Health Statistics, National Health Interview Survey

America's Children and the Environment, Third Edition, Updated August 2017

# **ASTHMA**: Family and Community Stressors

"Hi Mom," says Brett. Brett's mother, Karen, comes over and gives him a hug. Although Karen doesn't make a lot of money, they have a stable home life now, but it wasn't that way when Brett was younger. | Reunion | Asthma | Cancer | Learning/ Diabetes | Infertility | Cognitive Decline | References | Infertility | Cognitive Decline | Infertility | Cognitive Decline | Infertility | Infertility | Cognitive Decline | Infertility | I



### **ASTHMA**: Family and Community Stressors

Karen sometimes wonders whether the constant fights with her ex-husband while she was pregnant and after Brett was born may have had an effect on Brett's asthma.

She may be right.

Family stressors such as money problems, exposure to violence, illnesses and deaths, and divorce can make kids more susceptible to many health problems, including asthma.

Stress can add to and even magnify the impacts of exposure to other environmental conditions that foster the onset or increase the severity of asthma.





Watch: Dr. John Balmes discusses how multiple factors can interact to increase the risk of developing asthma (effect modification). (3 min.)

Cognitive | References

Stress can add to and even magnify the impacts of exposure to other environmental conditions that foster the onset or increase the severity of asthma



### **ASTHMA**: Family and Community Stressors

Because of all the prior family problems, Karen pays a lot of attention to Brett and tries to show him how much she loves him in a lot of ways, including making sure they eat dinner together every night.

They have formed a close bond and Karen is happy about that, although like many boys his age Brett usually acts like he doesn't know her when they are in public.

> Watch: Dr. Mark Miller discusses early origins of adult disease.

Mark Miller MD MPH, Director, **Western States Pediatric Environmental Health Specialty Unit at UCSF**; Director, Children's **Environmental Health** Center, Office of **Environmental Health Hazard** Assessment, California EPA



### **ASTHMA**: Family and Community Stressors

The impact of asthma on the family can be substantial, from emotional to economic.

Children suffer from days lost at school and can be excluded from certain activities.

Parents who need to work must take time off or find adequate care for their children when they need to stay home.

When a child has an acute attack, it can be very stressful and frightening for parents.



Watch: Dr. Rosalind Wright discusses how caregiver stress, early childhood stress and community violence all have an impact on the development of asthma. (5 min.)


More information:
Link to resources
on comprehensive
family asthma
management
programs – CDC
and medical legal



### **ASTHMA**, Exercise and Air Pollution

Brett's asthma is sometimes triggered by exercising or playing the sports he loves, which is very frustrating for him.

Some research shows that playing multiple sports along with higher exposures to air pollution (ozone) can actually cause the onset of asthma. (McConnell et al., 2002)



Watch: Dr. John Balmes presents compelling scientific evidence that clearly illustrates the relationship between air pollution and incidence of asthma. (6 min.)





For clinicians, link to Dr. Jim Gauderman slide show on Children's Health and Traffic Exposures.

### **ASTHMA** and Air Pollution

# INDUSTRIAL AND TRAFFIC AIR POLLUTION MAKE ASTHMA WORSE

Adverse Effects of Regional and Traffic-Related Air Pollutants on Children with Asthma

### **Pollutants**

- Ozone
- Nitrogen Oxide
- Respirable particulate matter (PM <10 and <2.5 µm)
- Vehicle exhaust (trucks, cars, trains, ships, etc.)

# Health effects in children with asthma

- Respiratory symptoms
- Wheezing (acute)
- Bronchitis (chronic)
- Increased rescue medication use
- Decreased lung function
- Emergency department visits
- Hospitalizations
- School absences

Help Page

Reuni Home a | Ca | (C Learni Develo Diabetes

Infertility

Cognitive References



### **Ozone and Particles Make Asthma Worse:**

- More symptoms
- More medications used
- More respiratory illnesses

- More clinic visits
- More emergency room visits
- More hospitalizations

(Sarnat JA, Holquin F. Asthma and air quality Curr Opin Pulm Med. 2007; 13: 63-6.)

Map graphic used with permission

**<u>Credit</u>**: CalEnviroScreen, Office of Environmental Health

Hazard Assessment, California EPA

**Link: California Environmental** 

**Health Tracking Program Web Portal** 

### **ASTHMA** and Air Pollution

# EFFECT MODIFIERS — AIR POLLUTION, STRESS AND SOCIOECONOMICS

Brett lives in a low-income neighborhood close to Los Angeles and near a major roadway. Children in relatively low-income families and exposed to traffic-related air pollution, such as in Brett's case, are at greater risk of frequent asthma symptoms. Importantly, they are at greater risk than children in the same neighborhood whose families are financially better off.

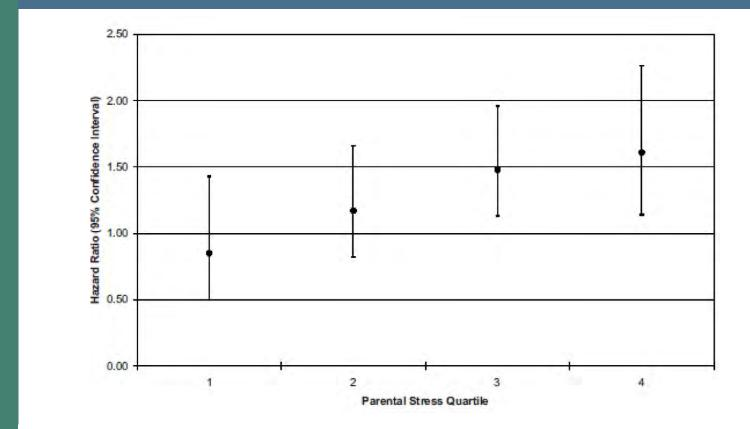
(Meng et al., <u>2008</u>, Shankardass et al., 2009, Clougherty et al., 2007)

And, those with a lower income and people of color are much more likely to go to a school that has a heavily trafficked roadway next to it.

Link: National
Environmental
Health Tracking
Program

Help Page Reunion Home Cancer Childhood Developmental Leukemia) Disabilities Diabetes Infertility Cognitive References

# Effect of traffic-related pollution on incident asthma across parental stress quartiles



Over a period of 3 years of follow up in a prospective cohort study of 2,497 children aged 5-9 years with no previous history of asthma, the risk of new onset asthma attributable to traffic related air pollution (TRP) was significantly higher for children whose parents were subject to higher amounts of stress.

Stress was estimated using the Perceived Stress Scale (PSS), which is a widely used measure of the degree to which respondents believed their lives were unpredictable, uncontrollable, or overwhelming. Stress was also associated with larger effects of in utero tobacco smoke exposure.

A similar pattern of increased risk of asthma was observed among children from low SES families who also were exposed to either TRP or in utero tobacco smoke. (Shankardass 2009)

### **ASTHMA** Genetics and Air Pollution

Exposure to oxidants in ambient air contributes to inflammation in the lungs. Oxidants include oxygen, ozone, particulate matter, polycyclic aromatic hydrocarbons (PAHs - a group of chemicals that occur primarily from burning fuel), nitrogen oxides, and cigarette smoke.

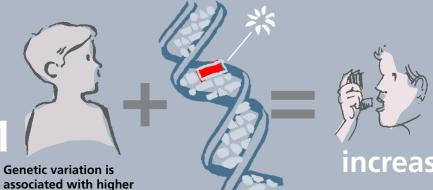
The genes glutathione (GST) and epoxide hydrolase (EPHX1) are important for detoxification and elimination of contributors to oxidative stress associated with asthma. Oxidative stress and inflammation are fundamental to the origination and development of asthma.

Certain genetic variants in GST and EPHX1 each are individually associated with increased risk of developing asthma, as is living in close proximity to a major roadway. Salam et al., found that being in the high risk group for all three resulted in nearly a nine-fold increase in risk for lifetime asthma. Ultrafine particulate matter has strong oxidant properties and generates inflammatory responses (Li et al., 2003).

Genes metabolizing PAHs have polymorphisms (many forms) that affect how well they mediate tissue damage via development of reactive oxygen species.

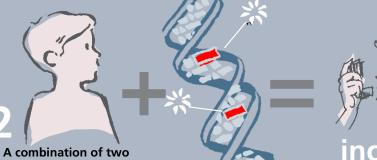
Help Page Reunion Home Cancer Childhood Developmental Diabetes Infertility Cognitive Decline References

### **Genetics Increase Susceptibility to Air Pollution**



1) Variation in one gene, epoxide hydrolase (EPHX1) is associated with 50% increase in asthma risk.

### increases by half



asthma susceptibility.

genetic variations is

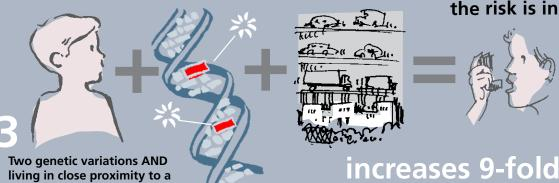
associated with even higher asthma susceptibility.

major roadway dramatically increases asthma susceptibility!

2) The combination of having two high risk variants, EPHX1 and Glutathione S Transferase P1 (GST Val\Val) results in a four-fold increase in risk.

increases 4-fold

3) For children with both high risk variants (EPHX1 and GST Val\Val) who live close to a major roadway, the risk is increased nine-fold.



### **ASTHMA** and Climate Change

Brett's generation has heard a lot about climate change. Climate change is expected to increase ground level ozone through increases in temperature and wind patterns. As CO2 levels rise and temperatures increase, airborne pollen levels are also increasing.



The combination of higher levels of asthmarelated air pollutants associated with changes in atmospheric conditions are expected to continue to increase the frequency of asthma attacks in people with asthma, and may also increase the prevalence of asthma in populations.

Watch: In this short video Dr. John Balmes clearly outlines how climate changes will increase the incidence of asthma. (2 min.)

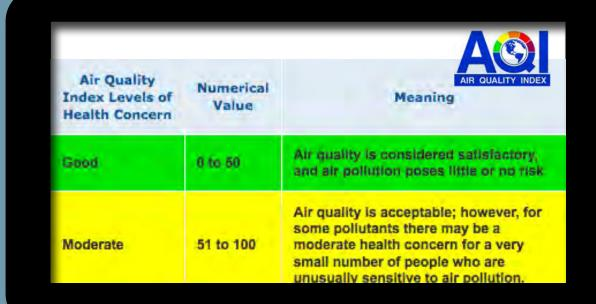


Help Page Reunion Home Cancer (Childhood Leukemia) References Developmental Disabilities Diabetes Infertility Cognitive Decline References

It is easy to check the air quality in your area on the weather channel on television, in the newspaper, on the internet, or via your smartphone. The <u>EPA's Air Quality Index</u> is a good resource.







\*pollutants measured: PM 2.5, ozone

### **ASTHMA:** Healthy Eating Habits

At the family reunion it is time to eat. Brett grabs a sandwich off the buffet table. Karen is glad that Brett has chosen a sandwich on healthier whole wheat bread, rather than processed white bread.


Because of his asthma, Karen wants Brett to stay as healthy as possible, and also not to become overweight as it could worsen his asthma. (Obesity can also increase risk of developing asthma.)

His pediatrician regularly emphasizes the importance of eating nutritious foods high in antioxidants such as colorful fruits and vegetables, and other healthy foods including fish that have omega-3 fatty acids.

He has also measured Brett's vitamin D status and recommended a supplement because, like many children, Brett's levels were suboptimal and supplementation may help reduce asthma exacerbations.

(Riverin et al., 2015; Hollams et al., 2017)

Help Page Reunion Home Cancer Childhood Developmental Diabetes Infertility Cognitive References




### **ASTHMA**

Hey, there comes Max, his cousin's dog, running right at him!

"Hey Max," Brett says as he pets him and holds him close, forgetting for a minute that dogs can also cause him to have an asthma attack, something about their hair. (Hastert et al., 2007, Popplewell et al., 2000)

Brett doesn't care, Max is so friendly.

Help Page Reunion Home Cancer Childhood Leukemia) Disabilities Diabetes Infertility Cognitive Decline References



### **ASTHMA:** Brett's Story

We have seen throughout the pages of Brett's story that a wide range of factors, and their interactions across his lifespan, are risk factors for both the onset of asthma, as well as triggering it. These include environmental chemicals and other contaminants, family and community social stressors, diet and nutrition, economics, and how these might interact with each other and with genetics.

Although Brett's story is fictional, and it is difficult to determine what risk factors might be most important to him, the circumstances of his life can be found in children throughout our country.

It is therefore critical that we consider multiple environmental influences on asthma when we design prevention strategies and treatment.

Continue on to the <u>next page</u> to learn more about preventive strategies.





The circumstances of Brett's life can be found in children throughout our country

A wide range of factors, and their interactions across Brett's lifespan, are risk factors for both the onset of asthma, as well as triggering it.



It is critical that we consider multiple environmental influences on asthma when we design prevention strategies and treatment.

### **ASTHMA:** Management and Prevention Strategies

### **Children with asthma should:**

- Not be exposed to secondhand smoke (SHS) and other types of combustion smoke,
- Not exercise outdoors on bad air quality days, but outdoor exercise should otherwise be encouraged, and,
- Avoid allergens to which they are sensitized.

### Other protective factors include the following, if possible:

- Choosing homes and walking routes away from major roadways with heavy traffic,
- Improved access to health care, healthy foods, and green space for disadvantaged children with asthma,
- Dietary antioxidants, including vegetables,
- Avoidance of water-damaged environments,
- Improved ventilation in buildings to discourage mold growth,
- Using household chemicals and pesticides sparingly if at all, and with care, and,
- Replacing or retrofitting older diesel vehicles.

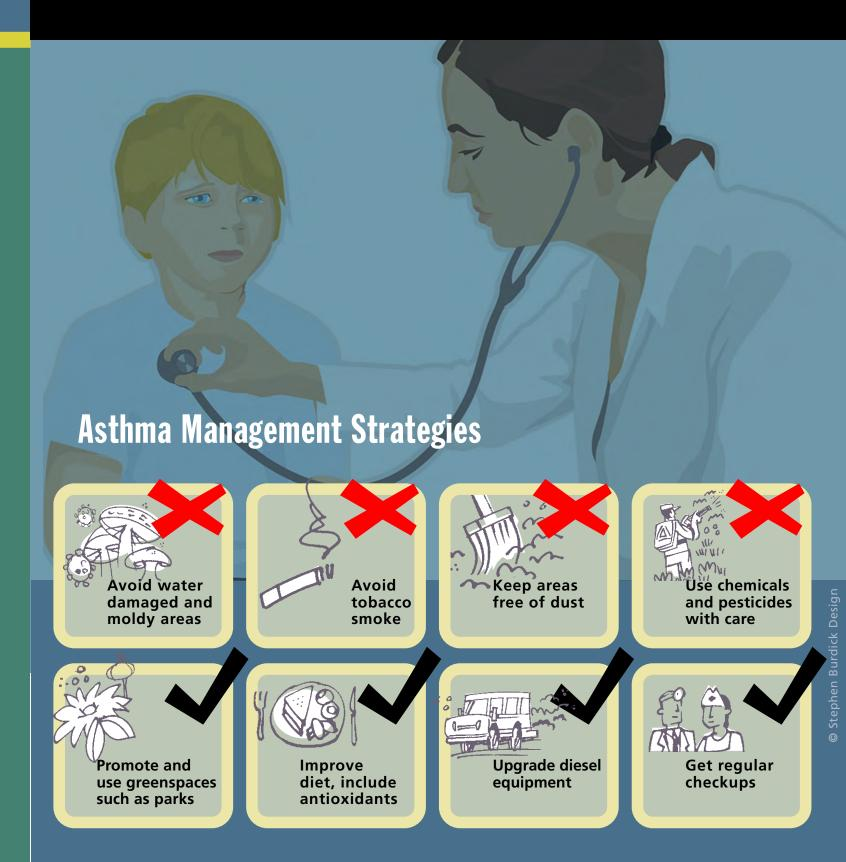


For clinicians - more information on asthma management:

Help Page

Guidelines from the National Environmental Education Foundation

**Guidelines** from the National Heart, Lung and Blood Institute



Infertility


Cognitive | References

### **ASTHMA:** Policy Initiatives to Protect Health

### Policy initiatives to protect health include:

- Improved city and highway planning,
- Improved public transportation, bicycle friendly streets, accessible sidewalks,
- Changes in zoning laws, where appropriate, to allow mixed use neighborhoods resulting in less driving,
- Healthy building practices for schools and public buildings, including improved ventilation, reducing use of toxic chemicals in building materials and maintenance, incentives for green buildings,
- Increased use of renewable and less polluting energy, e.g. solar,
- Chemical policy reform,
- Smoking ordinances,
- Asthma home visiting programs for asthma education on trigger control and disease management,
- School sitings should be >500 meters from highways, and,
- Regulations to limit wood burning and outdoor wood boilers.

Continue to <u>Final Thoughts</u> >



Watch: Public polices can help improve health. Dr. John Balmes offers specific recommendations to reduce air pollution. (7 min.)



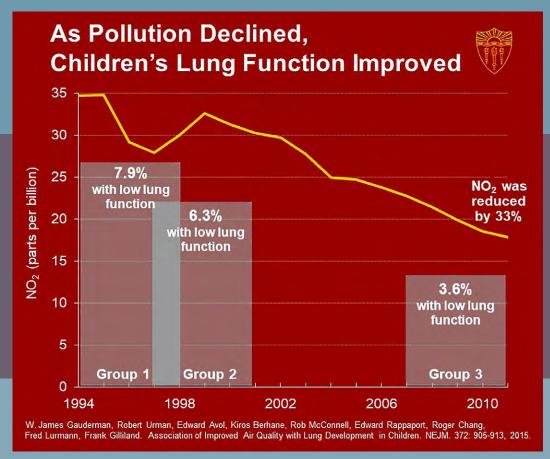
More on policies to prevent asthma:

CDC Asthma
EPA Indoor Air
Pollution
Asthma Community
Network

Policy Initiatives for Cleaner Air in California

California has instituted a number of policy initiatives to improve air quality which other states and communities could replicate.

- Reduction of diesel emissions
- On-road bus and truck rule
- Off-road construction vehicles
- Other surface goods movement efforts (ports and rail yards)
- Financial incentives for cleaner trucks and school buses
- Advanced Clean Cars rule -Smart growth = decreased VMTs
- No-burn rules to limit wood smoke emissions



As air pollution from ozone and particulates (PM 10) have gone down in the California South Coast air basin, children's lung function has improved.

**Cognitive** | **References** 

Graphics used with permission

Gauderman WJ, et al. Association of Improved Air Quality with Lung Development in Children. N Engl J Med 2015; 372:905-913

Prospective cohort studies of children from 11 to 15 years of age were conducted in five communities in the Los Angeles basin during three distinct time periods from 1994 through 2011. The authors found an improvement in lung-function development in adolescence that occurred in concert with improvements in air quality. Overall NO2 and particulate matter levels (markers of ambient air pollution) declined dramatically during these years.

These long-term improvements in air quality were associated with statistically and clinically significant positive effects on lung-function growth in children. The number of children with less than 80% of predicted lung function decreased by half from the early to later years. This demonstrates the real world benefits of public policy to reduce exposure to air pollutants..

**Graphics**: Wendy Gutschow, USC, used with permission.

### SOME FINAL THOUGHTS

### **COMMON THEMES**

Although the fictional narratives in A Story of Health describe the lives of children and adults with different conditions and diseases - infertility, asthma, developmental disabilities and childhood leukemia common themes resonate. They include:

- Important environmental influences come from the natural, chemical, food, built, and social environments.
- Although there are exceptions, most diseases as well as good health are the result of complex interactions among multiple environmental influences and genetics.
- Early-life experiences, particularly during critical windows of development, can have profound beneficial or detrimental lifelong effects, even into elder years.
- Healthy people and healthy communities are interdependent. All people do not have equal access to nutritious food, clean air and water, safe workplaces, healthy housing, green spaces, peaceful neighborhoods or quality health care.
- Preventing disease and promoting health require actions and commitments from the individual, family, community and society. Health promoting public policies are necessary to make healthy living available to all people.

### Help Page

Infertility

Cognitive | References

### **Bookmarks**

We have linked to many useful resources in each story relevant to a wide range of audiences, including clinicians. To quickly access resources on specific topics in each story, use the **Bookmarks** toolbar on the left (which you can open or close), or return to the **Help page** for more details on other eBook features.



### **Additional Resources**

### **Pediatric Environmental Health Toolkit** application for mobile devices

The Toolkit is an easy-to-use reference guide for health providers on preventing exposures to toxic chemicals and other substances that affect infant and child health. The new mobile device-ready online version of the PEHT includes links to many related online resources.



### **Continuing Education**

Register for FREE Continuing Education (CE) for A Story of Health for a variety of health professions. Free credits are offered by the Centers for Disease Control and Prevention/Agency for Toxic Substances and Disease Registry at this link.

### REFERENCES: Asthma

#### **Asthma**

Childhood Leukemia

**Learning/ Developmental Disabilities** 

**Diabetes** 

**Infertility** 

**Cognitive Decline** 

### **Asthma Case References and Resources by Topic**

Note: there are many topic overlaps

#### Acetaminophen

McBride JT. The association of acetaminophen and asthma prevalence and severity. Pediatrics; doi: 10.1542/peds.2011-1106

Martinez-Gimeno A, García-Marcos L. The association between acetaminophen and asthma: should its pediatric use be banned? Expert Rev Respir Med. 2013 Apr;7(2): 113-22. doi: 10.1586/ers.13.8

Sheehan W, Mauger D, Paul I, Moy J, et al. Acetaminophen versus ibuprofen in young children with mild persistent asthma. New Engl J Med. 2016; 375(7):619-630.

#### **Air Pollution**

Galizia A, Kinney PL. Long-term residence in areas of high ozone: associations with respiratory health in a nationwide sample of nonsmoking young adults. Environ Health Perspect 1999;107(8):675-9

Gauderman WJ et al. Association between air pollution and lung function growth in Southern California children. Am. J. Respir. Crit. Care Med.July 1, 2002 vol. 166 no. 1 76-842002

Gauderman WJ, et al. Association of Improved Air Quality with Lung Development in Children. N Engl J Med 2015; 372:905-913.

Li N, et al. Ultrafine particulate pollutants induce oxidative stress and mitochondrial damage. Environ Health Perspect Vol 11: 4, 2003

Li N, Hao M, Phalen RF, Hinds WC, Nel AE. Particulate air pollutants and asthma. A paradigm for the role of oxidative stress in PM-induced adverse health effects. Clin Immunol. 2003 Dec;109(3):250-65

Nadeau K, McDonald-Hyman C, Noth, EM, Pratt B, Hammond, K, Balmes, J and Tager I. Ambient air pollution impairs regulatory T-cell function in asthma. J Allergy ClinImmunol Volume 126, Number 4

Tager IB, Balmes J, Lurmann F, et al. Chronic exposure to ambient air pollution and lung function in young adults. Epidemiology. 2005;16(6):751-9

#### **Air Pollution - Exercise**

McConnell R, Berhane K, Gilliland F, London SJ, Islam T, Gauderman WJ, Avol E, Margolis HG, Peters JM.. Asthma in exercising children exposed to ozone: a cohort study. Lancet. 2002 Feb 2;359(9304):386-91

#### Gene-environment – **Air Pollution**

Salam MT, Lin PC, Avol EL, Gauderman WJ, Gilliland FD. Microsomal epoxide hydrolase, glutathione S-transferase P1, traffic and childhood asthma Thorax. 2007 Dec;62(12):1050-7

#### **Air Pollution - Traffic** specific

Balmes J. Can traffic-related air pollution cause asthma? Thorax 2009;64:646-647 doi:10.1136/ thx.2009.116418

Bowatte G, Lodge C, Knibbs L, Erbas B, et al. Traffic related air pollution and development and persistence of asthma and low lung function. Environ Int. 2018; 113:170-176.

Gauderman WJ. Children's health and traffic exposures Powerpoint

Gauderman WJ, Vora H, Mc-Connell R, Berhane K, Gilliland F, Thomas D, Lurmann F, Avol E, Kunzli N, Jerrett M, Peters J. Effect of exposure to traffic on lung development from 10 to 18 years of age: a cohort study. Lancet. 2007 Feb 17;369(9561):571-7

Green R, Smorodinsky S, Kim JJ, McLaughlin R, Ostro1 B. Proximity of California public schools to busy roads. Environ Health Perspect 2004;Vol 112:1

Jerrett M, Shankardass K, Berhane K, Gauderman WJ, Künzli N, Avol E, Gilliland F, Lurmann F, Molitor JN, Molitor JT, Thomas DC, Peters J, McConnell R. Traffic-related air pollution and asthma onset in children: a prospective cohort study with individual exposure measurement. Environ Health Perspect 2008 Oct;116(10):1433-8. doi: 10. 1289/ehp.10968. Epub 2008 Jun 18



Kim JJ, Smorodinsky S, Lipsett M, Singer BC, Hodgson AT, Ostro B. Traffic-related air pollution near busy roads: the East Bay Children's Respiratory Health Study. Am J Respir Crit Care Med. 2004 Sep 1;170(5):520-6. Epub 2004 Jun 7

Kim JJ, Huen K, Adams S, Smorodinsky S, Hoats A, Malig B, Lipsett M, Ostro B. Residential traffic and children's respiratory health. Environ Health Perspect. 2008 Sep;116(9):1274-9. doi: 10.1289/ ehp.10735

Meng Y, Wilhelm M, Rull R, PEnglish P, Nathan S, and Ritz B. Are frequent asthma symptoms among low-income individuals related to heavy traffic near homes, vulnerabilities, or both? AEP Vol. 18, No. 5 May 2008: 343-350

McConnell R, et al. Traffic, Susceptibility, and Childhood Asthma. Environ Health Perspect. 2006 May; 114(5): 766-772.

McCormack MC, Brevsse PN, Eggleston PA, Matsui EC, Hansel NN, Brosnan JC, Eggleston PA, Diette GB. In-home particle concentrations and childhood asthma morbidity. Environ Health Perspect 2009 Feb; 117(2):294-8.

Sarnat JA. Asthma and air quality. Curr Opin Pulm Med. 2007; Jan; 13(1): 63-6

Zhu Y, Hinds WC, Shen S, Kim S, Sioutas C. Study of ultrafine particles near a major highway with heavy-duty diesel traffic. 2002 Atmospheric Environment, 36: 4323-4335

Zhu Y, Kuhn T, Mayo P, Hinds WC. Comparison of daytime and nighttime concentration profiles and size distributions of ultrafine particles near a major highway. 2006 Environmental Science and Technology 40: 2531-2536

### Air pollution - Weight gain

Bolton S, Smith S, Huff N, Gilmour MI, Foster WM, Auten R, Bilbo S. et al. Prenatal air pollution exposure induces neuroinflammation and predisposes offspring to weight gain in adulthood in a sex-specific manner. FASEB Journal article fj.12-210989. Published online July 19, 2012

#### Allostatic Load

McEwen B. Protective and damaging effects of stress mediators: central role of the brain. Dialogues. Clin Neurosci. 2006 December; 8(4): 367–381

McEwen BS. Central effects of stress hormones in health and disease: understanding the protective and damaging effects of stress and stress mediators. Eur J Pharmacol.2008 April 7; 583(2-3): 174–185

#### Classifications

Koterba A, Saltoun C. Chapter 9: asthma classification. Allergy Asthma Proc. 2012; 33 (suppl 1): S28-31

Climate change and

D Amato G, Cagnani CE, Cecchi

L, Annesi-Maesano I, Nunes C,

Ansotegui I, D Amato M, Liccardi

G, Sofia M, Canonica WG. Climate

change, air pollution and extreme

prevalence of allergic respiratory

diseases. Multidiscip Respir Med.

Kinney PL. Climate change, air

Prev Med. 2008; 35(5):459-67

quality, and human health. Am J

Knowlton K, Rosenthal JE, Hogrefe

Kevin Civerolo, Jia-Yeong Ku, Patrick

L. Kinney. Assessing Ozone-Related

Health Impacts under a Changing

Climate. Environ Health Perspect.

2004 November; 112(15): 1557-1563

C. Lynn B. Stuart Gaffin, Richard

Goldberg, Cynthia Rosenzweig,

events leading to increasing

2013 Feb 11;8(1):12

respiratory health

### **Demographics**

CDC:

National Surveillance of Asthma: US, 2001–2010

Asthma in the US

CDC Vital Signs: Asthma in the US

National Environmental Health Tracking Network

#### **Diet and Asthma**

Dotterud CK, Storrø O, Simpson MR, Johnsen R, Oien T. The impact of pre- and postnatal exposures on allergy related diseases in childhood: a controlled multicentre intervention study in primary health care. BMC Public Health. 2013 Feb 8;13:123

Garcia-Marcos L, Castro-Rodriguez JA, Weinmayr G, Panagiotakos DB, Priftis KN, Nagel G. Influence of Mediterranean diet on asthma in children: A systematic review and meta-analysis. Pediatr Allergy Immunol. 2013 Apr 11. doi: 10.1111/ pai.12071

Gilliland, Outdoor Air Pollution,

Genetic Susceptibility, and Asthma

Management. Pediatrics. Vol 123

No. Supplement 3 March 1, 2009.

"Emerging research indicates

that dietary supplementation for

individuals with low antioxidant

levels is one promising approach

to reducing susceptibility to air

Nakamura K, Wada K, Sahashi

Ohtsuchi S, Ando K, Nagata C.

asthma in pre-school children.

pubmed/23021626

Associations of intake of antioxi-

dant vitamins and fatty acids with

Public Health Nutr. 2012 Oct 1:1-6.

Y, Tamai Y, Tsuji M, Watanabe K,

pollution.

### **Exercise Induced**

Spector S, Tan R.Exercise-induced bronchoconstriction update: therapeutic management. Allergy Asthma Proc. 2012 Jan-Feb;33(1):7-12

#### **Health Disparities**

Roberts EM, English PB, Wong M, Wolff C, Valdez S, Van den Eeden SK, et al. Progress in pediatric asthma surveillance II: geospatial patterns of asthma in Alameda County, California. Prev Chronic Dis 2006 Jul

### Heterogeneity of **Asthma Phenotypes**

Bhakta NR, Woodruff PG. Human asthma phenotypes: from the clinic, to cytokines, and back again. Immunol Rev.2011 Jul;242(1):

Holgate ST. A look at the pathogenesis of asthma: the need for a change in direction. Discov Med.2010 May;9(48):439-47

#### **Lung Development, Fetal** and Early life programming, Early life risk factors

Duijts L. Fetal and infant origins of asthma. Eur J Epidemiol. 2012 Jan;27(1):5-14. doi: 10.1007/ s10654-012-9657-y. Epub 2012 Feb 1

Fanucchi MV, Plopper CG, Evans MJ, Hyde DM, Van Winkle LS, Gershwin LJ, et al. Cyclic exposure to ozone alters distal airway development in infant rhesus monkeys. Am J Physiol Lung Cell Mol Physiol. 2006;291(4):L644-L650

Kajekar R. Environmental factors and developmental outcomes in the lung. Pharmacol Therap. 2007;114:129-145

Miller M, Marty M. Impact of environmental chemicals on lung development. Environ Health PerspectVol 118: 8. August 2010

Pinkerton KE, Joad JP. The mammalian respiratory system and critical windows of exposure for children's health. Environ Health Perspect 2000;108(suppl 3):457-462

allergic airways disease: does postnatal exposure to environmental toxicants promote airway pathobiology? ToxicolPathol 35:97-110. Salam MT et al. Early-Life Environmental Risk Factors for Asthma: Findings from the Children's Health

Plopper CG, Smiley-Jewell SM, Miller LA, Fanucchi MV, Evans MJ,

Buckpitt AR, et al. 2007. Asthma/

112:760-765 (2004) Stern DA, Morgan WJ, Wright AL, et al. Poor airway function in early infancy and lung function by 22 years: a non-selective longitudinal cohort study. Lancet

2007;370(9589):758-764

Study Environ Health Perspect

Tran MT, Weir AJ, Fanucchi MV, Rodriguez AE, Pantle LM, Smiley-Jewell SM, et al. Smooth muscle hypertrophy in distal airways of sensitized infant rhesus monkeys exposed to house dust mite allergen. Clin Exp Allergy.2004b;34:1627-1633

Wright R. Perinatal stress and early life programming of lung structure and function.Biol Psychol. 2010 April; 84(1): 46-56

#### **Obesity and Asthma** Maternal obesity before and during pregnancy and childhood asthma:

Guerra S, Sartini C, Mendez M, Morales E, et al. Maternal prepregnancy obesity is an independent risk factor for frequent wheezing in infants by age 14 months. Paediatr Perinat Epidemiol.2013 Jan;27(1):100-8

Lowe A, Bråbäck L, Ekeus C, Hjern A, Forsberg B. Maternal obesity during pregnancy as a risk for early-life asthma. J Allergy Clin Immunol,2011 Nov;128(5):1107-9

Scholtens S, Wijga AH, Brunekreef B, Kerkhof M, et al. Maternal overweight before pregnancy and asthma in offspring followed for 8 years. Int J Obes (Lond).2010 Apr;34 (4):606-13.

#### Childhood obesity:

Papoutsakis C, Priftis KN, Drakouli M, Prifti S, Konstantaki E, Chondronikola M, Antonogeorgos G, Matziou V. Childhood overweight/ obesity and asthma: is there a link? A systematic review of recent epidemiologic evidence. J Acad Nutr Diet. 2013 Jan;113(1):77-105. doi: 10.1016/j.jand.2012.08.025

<u>continued</u> >

### REFERENCES: Asthma, continued

#### **Asthma**

Childhood Leukemia

**Learning/ Developmental Disabilities** 

**Diabetes** 

**Infertility** 

**Cognitive Decline** 

### **Occupational Asthma**

Baur X, Aasen T, Burge P, Heederik D, et al. The management of work-related asthma guidelines: a broader perspective. Eur Respir Rev. 2012; 21(124):125-139

Burge P, Moore V, Robertson A. Sensitization and irritant-induced occupational asthma with latency are clinically indistinguishable. Occup Med (Lond). 2012; 62(2):129-133

Tarlo SM, Balmes J, Balkissoon R, Beach J, et al. Diagnosis and management of work-related asthma: American College Of Chest Physicians Consensus Statement. Chest. 2008 Sep;134(3 Suppl):1S-41S

Zock J, Vizcaya D, Le Moual N. Update on asthma and cleaners. Curr Opin Allergy Clin Immunol. 2010; 10(2):114-120



### **Pet Allergies**

Hastert TA, Babey SH, Brown ER, Meng YY. Pets and smoking in the home associated with asthma symptoms and asthma-like breathing problems. Policy Brief UCLA Cent Health Policy Res. 2007 Feb;(PB2007-2):1-7

Popplewell EJ, Innes VA, Lloyd-Hughes S, Jenkins EL, Khdir K, Bryant TN, Warner JO, Warner JA. The effect of high-efficiency and standard vacuum-cleaners on mite, cat and dog allergen levels and clinical progress. Pediatr Allergy Immunol. 2000 Aug;11(3):142-8

#### **Population Health**

Puska P. From Framingham to North Karelia: from descriptive epidemiology to public health action. Prog Cardiovasc Dis. 2010; 53(1):15-20

Rose G. Sick individuals and sick populations. Int J Epidemiol. 1985: 14(1):32-38

Schettler T. The ecology of breast cancer: The promise of prevention, and the hope for healing. <u>Science</u> and Environmental Health Network and the Collaborative on Health and the Environment. October, 2013

#### **Protective Measures**

Champagne Frances A.; Meaney, Michael J. Transgenerational effects of social environment on variations in maternal care and behavioral response to novelty. Behavioral Neuroscience, Vol 121(6), Dec 2007, 1353-1363.doi: 10.1037/0735-7044.121.6.1353

Suglia FS, Enlow MC, Kullowatz A, Wright RJ. Maternal intimate partner violence and increased asthma incidence in children: buffering effects of supportive caregiving. Arch Pediatr Adolesc Med. 2009 Mar;163(3):244-50

#### **Racial Disparities**

McDaniel M, Paxson C, Waldfogel J. Racial disparities in childhood asthma in the United States: Evidence from the national health interview survey, 1997 to 2003. PEDIATRICS Vol. 117 No. 5 May 1, <u>2006 pp. e868 -e877</u>

#### Smoking

Neuman A, Hohmann C, Orsini N, Pershagen4 G, Eller E, Fomsgaard Kjaer6 H, Gehring, U, Granell R, et al. Maternal smoking in pregnancy and asthma in preschool children: a pooled analysis of 8 birth cohorts Am J RespirCrit Care Med. 2012 Nov 15;186(10):1037-43

Burke H, Leonardi-Bee J, Hashim A, Pine-Abata H, Chen Y, Cook DG, Britton JR, McKeever TM.Prenatal and passive smoke exposure and incidence of asthma and wheeze: systematic review and meta-analysis. Pediatrics. 2012 Apr;129(4):735-44. doi: 10.1542/ peds.2011-2196. Epub 2012 Mar 19

#### Stress

Chiu et al. Prenatal and Postnatal Maternal Stress and Wheeze in Urban Children. Am J Respir Crit Care Med Vol 186, Iss. 2, pp 147-154, Jul 15, 2012

### Stress, Socioeconomics, Air pollution

Bryant-Stephens T. Asthma disparities in urban environments. J Allergy ClinImmunol June 2009

Charafeddine R, Boden LI. Does income inequality modify the association between air pollution and health? Environmental Research 106 (2008) 81-88

Chen E, Hanson M, Paterson L, Griffin MJ, Walker HA, and Miller GE.Socioeconomic status and inflammatory processes in childhood asthma: The role of psychological stress. J Allergy ClinImmunol. Volume 117, Number 5. March 2006

Clougherty JE, Levy JI, Kubzansky LD, et al. Synergistic effects of traffic-related air pollution and exposure to violence on urban asthma etiology. Environ Health Perspect 2007;115(8):1140-1146

Islam T, Urman, Gauderman WJ, Milam J, Lurmann F, Shankardass K. Avol E, Gilliland F and McConnell R. Parental Stress Increases the Detrimental Effect of Traffic Exposure on Children's Lung Function. Am. J. Respir. Crit. Care Med.October 1, 2011 vol. 184 no.

Reyes et al. Relationship between maternal demoralization, wheeze, and immunoglobulin E among inner-city children Ann Allergy Asthma İmmunol. 2011;107:42-49

Shankardass K, McConnell R, Jerrett M, Milam J, Richardson I, and Berhane K. Parental stress increases the effect of traffic-related air pollution on childhood asthma incidence, PNAS July 28, 2009 vol. 106 no. 30

Shonkoff JP, Garner AS, and the Committee on Psychosocial Aspects of Child and Family Health, Committee on Early Childhood, Adoption, and Dependent Care, and Section on Developmental and Behavioral Pediatrics. The lifelong effects of early childhood adversity and toxic stress. AAP Technical Report.Pediatrics.2012 Jan;129(1):e232-46

Suglia FS, Duarte CS, Sandel MT, et al. Social and environmental stressors in the home and childhood asthma. J Epidemiol Community Health 2010;64(7):636-642

Williams DR, Sternthal M, Wright RJ. Social determinants: Taking the social context of asthma seriously. PEDIATRICS Volume 123, Supplement 3, March 2009

Wright RJ. Epidemiology of stress and asthma: from constricting communities and fragile families to epigenetics. Immunol Allergy Clin N Am 31 (2011) 19–39 doi:10.1016/j.iac.2010.09.011



#### Violence, Lung function, Asthma

Suglia FS, Ryan L, Laden F, Dockery DW and Wright RJ. Violence exposure, a chronic psychosocial stressor, and childhood lung function Psychosomatic Medicine 70:160-169 (2008)

Suglia FS, Enlow MB, Kullowatz A, et al. Maternal intimate partner violence and increased asthma incidence in children. Arch Pediatr Adolesc Med 2009;163(3):244-250

### Vitamin D and Lung Development, Wheezing, Asthma

Carmago et al. Randomized trial of vitamin d supplementation and risk of acute respiratory tract infection in Mongolia. Pediatrics 2012. doi: 10.1542/peds.2011-3029

Camargo CA Jr, Ingham T, Wickens K, Thadhani R, et al. Cord-blood 25-hydroxyvitamin D levels and risk of respiratory infection, wheezing, and asthma. Pediatrics. 2011 Jan;127(1):e180-7. doi: 10.1542/ peds.2010-0442. Epub 2010 Dec 27

Hollams EM. Vitamin D and atopy and asthma phenotypes in children. CurrOpin Allergy ClinImmunol. 2012 Jun;12(3):228-34

Hollams E, Teo S, Kusel M, Holt B, et al. Vitamin D over the first decade and susceptibility to childhood allergy and asthma. J Allergy Clin Immunol 2017;139:472-81.

Jolliffe D, Greenberg L, Hooper R, Griffiths C, et al. Vitamin D supplementation to prevent asthma exacerbations: a systematic review and meta-analysis of individual participant data. Lancet Respir Med. 2017; 5(11):881-890.

Perrine C, Sharma A, Jeffers M, Serdula, M, Scanlon K. Adherence to vitamin D recommendations among US infants. Pediatrics. 2010;125(4):627-632.

Riverin B, Maguire J, Li P. Vitamin D supplementation for childhood asthma: a systematic review and meta-analysis PLoS One. 2015; 10(8):e0136841.

Wolsk H, Chawes B, Litonjua A, Hollis B, et al. Prenatal vitamin D supplementation reduces risk of asthma/recurrent wheeze in early childhood: a combined analysis of two randomized controlled trials. PLoS One. 2017; 12(10):e0186657.

Zosky GR, Berry LJ, Elliot JG, James AL, Gorman S, Hart PH, Vitamin D deficiency causes deficits in lung function and alters lung structure. Am J RespirCrit Care Med. 2011 May 15;183(10):1336-43. Epub 2011 Feb 4

The American College of Obstetricians and Gynocologists: Committee Opinion 495. Vitamin D: Screening and Supplementation During Pregnancy. 2011 Obstet Gynecol. 2011;118 (1):197-198

### **Toxic Chemicals and Other Indoor Exposures**

Heinrich J. Influence of indoor factors in dwellings on the development of childhood asthma. Int J Hyg Environ Health. 2011; 214(1):1-25

#### Mold

Facts about mold and dampness. CDC.



#### **Phthalates**

Bornehag CG, NanbergE .Phthalate exposure and asthma in children. Int J Androl. 2010 Apr;33(2):333-45. Epub 2010 Jan 4. Review

Hsu NY, Lee CC, Wang JY, Li YC, Chang HW, Chen CY, Bornehag CG, Wu PC, Sundell J, Su HJ. Predicted risk of childhood allergy, asthma, and reported symptoms using measured phthalate exposure in dust and urine Indoor Air. 2012 Jun;22(3):186-99. doi: 10.1111/j.1600-0668.2011.00753.x Epub 2011 Nov 16

#### PVC

Larsson M, Hägerhed-Engman L, Kolarik B, James P, Lundin F, Janson S, Sundell J, Bornehag CG. Indoor. PVC-as flooring material-and its association with incident asthma in a Swedish child cohort study. Air. 2010 Dec;20(6):494-501. doi: 10.1111/j.1600-0668.2010.00671.x

#### **General Resources**

EPA: Science Notebook on Asthma CDC: Asthma

CDC: Triggers

CDC: Workplace Asthma

ATSDR's CASE study "Environmental Triggers of Asthma'

<u>List of asthmagens</u> from Association of Occupational and Environmental Clinics

Association of Occupational and Environmental Clinics Exposure Code Lookup

Collaborative on Health and the Environment (CHE): Toxicant <u>Database</u>

ALA's "State of the Air" search page (most relevant for CE course):

2012 Webinar Series In particular: • Embracing Complexity: Animal

EPA/NIEHS Children's Centers

- Models of Environmental Exposure Health Effects - Richard Auten, Duke University • Effects of Prenatal Environmental
- Exposures on Child Health and Development -Frederica Perera, Columbia University

CalEnviroScreen, Office of Environmental Health Hazard Assessment, California EPA

Ekanayake R, Miller M, Marty, M. Office of Environmental Health Hazard Assessment, California Environmental Protection Agency. Report to the Legislature, Children's Environmental Health Program. February 2014

U.S. EPA. America's children and the environment Third Edition

#### Asthma Management, Treatment

National Medical-legal Partnership

CDC: Health Care Guidelines

National Environmental Education Foundation: Pediatric Environmental History forms

#### **Intervention Guidance**

Krieger JW, Philby Miriam L, Brooks Marissa Z. Better Home Visits for Asthma Lessons Learned from the Seattle-King CountyAsthma Program. Am J Prev Med 2011;41(2S1):S48-S51

EPA's Asthma Home Environment Checklist

EPA Air Quality Index