MERITOR/WABCO STYLE TRACTOR & TRAILER ABS VALVE INFORMATION





DISCLAIMER

All of the pictures, specifications, descriptions, text and other data in this catalog have been carefully checked and researched with original manufacturer's catalogs at the time of publication. We assume no responsibility should any information be deemed as incorrect, and reserve the right to make changes at any time without notice.

Manufacturer's names, symbols, numbers and descriptions are used for reference purposes only. It is not implied that any part listed is the product of these manufacturers.

NOTE: Any references made herein to Bendix®, Berg®, Caterpillar®, Chicago Rawhide®, Cummins®, Clayton Dewandre®, Delco®, Detroit Diesel®, Eaton®, Ford®, Fuller®, GMC®, Holset®, Horton®, International®/Navistar®, Kysor®, Lucas®, Mack®, Midland®, Neway®, Rockwell®, Ridewell® Sealco®, Sloan®, Volvo-White®, Wabco®, Wagner®, and Williams Controls®, Inc. are purely for identification purposes only.

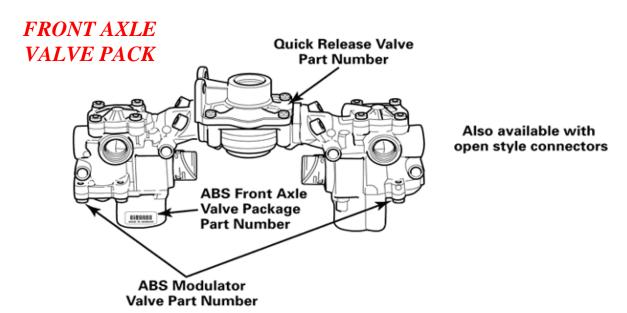
All of the above companies are registered trademarks or trade names of their respective companies. We do not intend to represent any parts shown as products manufactured by the above companies.



BEPCO®, Inc. • 2475 South Stratford Road • Winston-Salem, NC 27103 800-735-1154 336-760-0740 fax 336-768-1154

Copyright: No part of this publication may be reproduced, stored in a retrievable system, or transmitted in any form or by means of electronic, mechanical, photocopying, recording or otherwise, without the written permission of the publisher. This includes text, figures, photographs and tables.

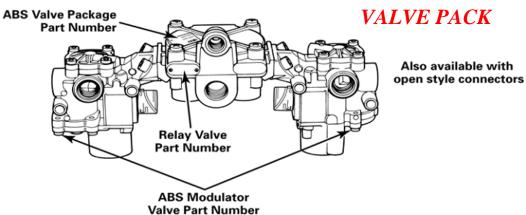
MERITOR WABCO STYLE TRACTOR ABS VALVE PACKS



WABCO ABS

Electronic System that monitors & controls wheel speed during the braking process.

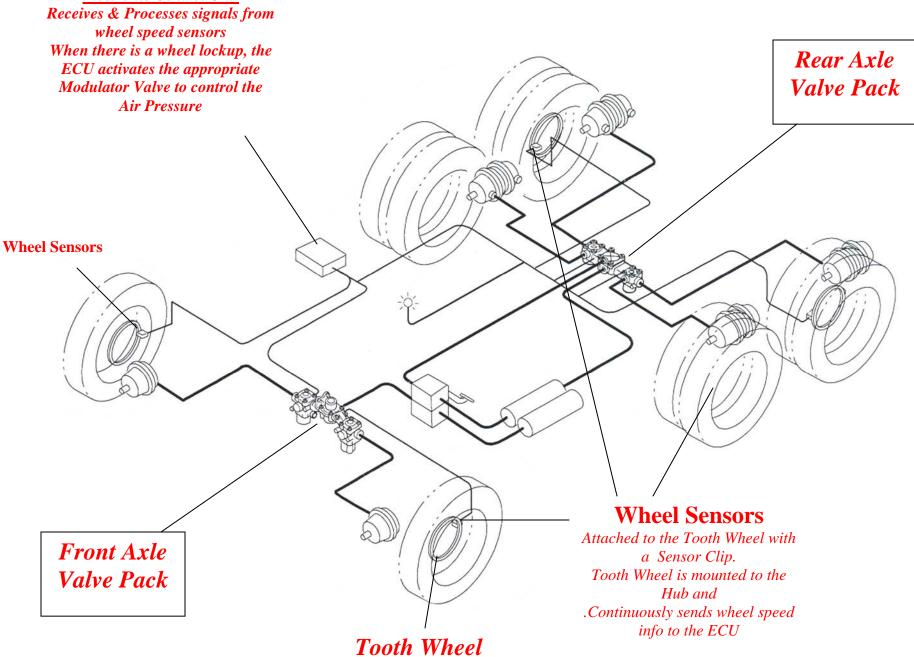
Found on Standard Air Brake Systems.



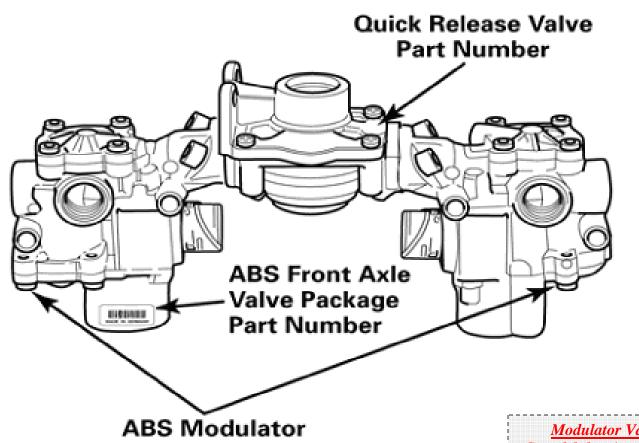
REAR AXLE

ECU

Electronic Control Unit



FRONT AXLE VALVE PACK



Contains A Quick Release Valve with Two Modulator Valves, which is mounted in the front of the vehicle near the **Brake Chambers**

Quick Release Valve

Supplies air to the Service Chambers located on the Front Axle

Valve Part Number

Modulator Valves Contrlsl the air pressure to each brake during the Braking process.

FRONT AXLE VALVE PACKS

CONTAINS:

ABS MODULATOR VALVES

ONE QUICK RELEASE VALVE

12V

INFORMATION:

MODULATOR VALVE PORTS

1/2" – 14NPT

USUALLY ATTACHED
TO A FRAME CROSS-MEMBER

COMPATIBLE WITH E, D, & E VERSIONS OF MERITOR/WABCO ECU'S **INFORMATION:**

TRUCK/TRACTOR APPLICATION

CONVERTIBLE CABLES TO SWITCH CONECTOR STYLES

PART #
8946011322K
SCREW TO BAYONET
8946011332K
BAYONET TO SCREW

COMPLETE Part #	Modulator Valve Left Part #	Quick Release Valve Part #	Modulator Valve Right Part #	Crack Pressure	Connector Type
4725003000X	4721950800X	9735001040X	4721950810X	1 PSI	SCREW IN
4725003010X	4721950800X	9735001050X	4721950810X	3 – 4 PSI	SCREW IN
4725003020X	4721950800X	9735001060X	4721950810X	6 – 8 PSI	SCREW IN
4725003200X	4721950760X	9735001040X	4721950770X	1 PSI	BAYONET
4725003210X	4721950760X	4735001050X	4721950770X	3 – 4 PSI	BAYONET
4725003220X	4721950760X	9735001060X	4721950770X	6 – 8 PSI	BAYONET

CONTAINS:

ONE O'RING

TWO
MOUNTING BOLTS
& GREASE PACK

MODULATOR VALVE INFORMATION:

MODULATOR VALVE PORTS
1/2" – 14NPT

12V

INFORMATION:

REGULATES AIR PRESSURE TO EACH ABS CONTROLLED BRAKE

MODULATOR VALVE PART #	CONNECTOR TYPE	SYSTEM CONFIGURATION
4721950050X	SCREW IN	One Delivery 180° from Supply IN LINE STYLE
4721950520X	BAYONET	One Delivery 180° from Supply IN LINE STYLE
4721950760X	BAYONET	4S/4M
4721950770X	BAYONET	4S/4M
4721950780X	BAYONET	4S/4M, 6S/4M or 6S/6M
4721950790X	BAYONET	4S/4M, 6S/4M or 6S/6M
4721950800X	SCREW IN	4S/4M
4721950810X	SCREW IN	4S/4M
4721950820X	SCREW IN	4S/4M, 6S/4M or 6S/6M
4721950830X	SCREW IN	4S/4M, 6S/4M or 6S/6M
4721950920X	SCREW IN	One Delivery, 90° to the left of Supply, And One 180°
4721950930X	SCREW IN	One Delivery, 90° to the right of Supply, And One 180°
4721950940X	BAYONET	One Delivery, 90° to the left of Supply, And One 180°
4721950950X	BAYONET	One Delivery, 90° to the right of Supply, And One 180°

CONTAINS:

TWO O'RINGS

FOURMOUNTING BOLTS & GREASE PACK

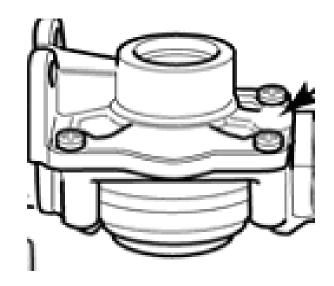
QUICK RELEASE VALVE INFORMATION

Supplies Air to Service Chambers on Front Axle

APPLICATION:

FRONT AXLE ABS VALVE PACKS

<u>QUICK RELEASE VALVE</u> <u>PART #</u>	SUPPLY PORT	CRACK PRESSURE
9735001040X	½" -14 NPTF	1 PSI
9735001050X	½" -14 NPTF	3 – 4 PSI
9735001060X	½" -14 NPTF	6 - 8 PSI



Connector Types

Bayonet vs Screw In

Screw In (Open Style)

Exhaust Solenoid Blue Wire

Inlet Soldnoid
Brown Wire

Ground Terminal





Bayonet

Exhaust Solenoid Blue Wire

Inlet Soldnoid Brown Wire

Ground Terminal

Use the following cables to switch connector styles

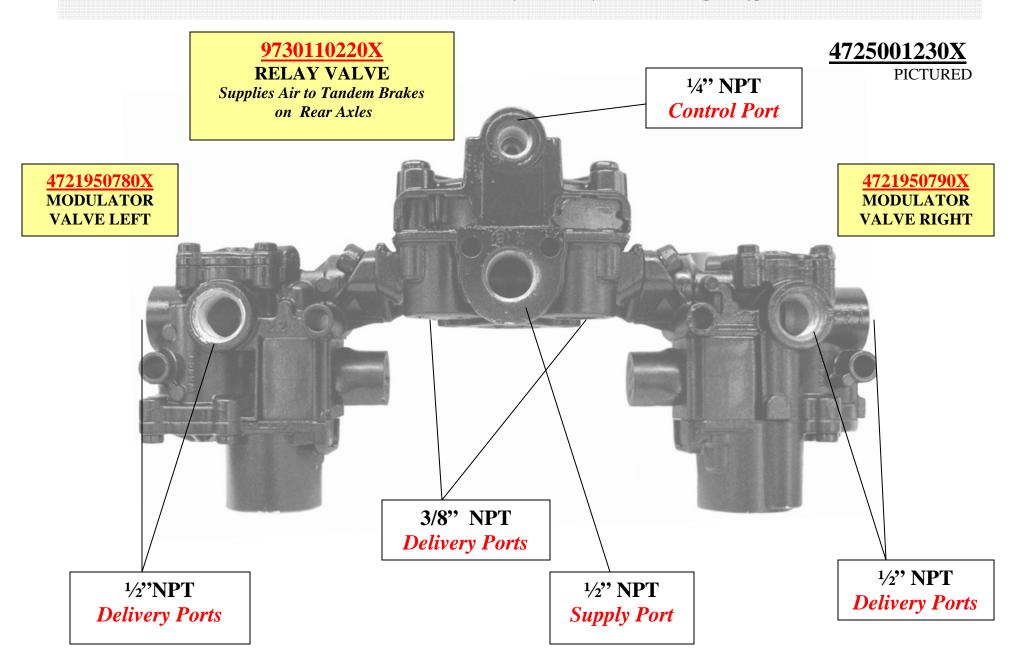
Screw In to Bayonet: 8946011322K

Bayonet to Screw In: 8946011332K

Definitions

ABS	ANTI-LOCK BRAKING SYSTEM Monitors and Controls Wheel Speed when Braking
ECU	ELECTRONIC CONTROL UNITS Receives information from the Sensors . Controls Air Pressure through Modulator Valve on a wheel lock up
ATC	AUTOMATIC TRACTION CONTROL Improves traction on slippery surfaces Attached to Relay Valve

REAR AXLE VALVE PACKS



Part #	Description	<u>Crack</u> <u>Pressure</u>	System Config	<u>Volts</u>	Connector Type	Modulator Ports	Contains:	<u>Contents</u>
4725001000X	Rear Axle	4psi	4S/4M	12	Screw In	½" – 14 NPT	1)47219508100X 1)4721950810X 1)9730110210X	1)ModulatorValve (Left) 1)Modulator Valve (Right) 1)Relay Valve
4725001010X	Rear Axle	5.5psi	4S/4M	12	Screw In	½" – 14 NPT	1)4721950800X 1)4721950810X 1)9730110220X	1)ModulatorValve (Left) 1)Modulator Valve (Right) 1)Relay Valve
4725001020X	Rear Axle	4psi	4S/4M 6S/4M	12	Screw In	½" – 14 NPT	1)4721950820X 1)4721950830X 1)9730110210X	1)ModulatorValve (Left) 1)Modulator Valve (Right) 1)Relay Valve
4725001030X	Rear Axle	5.5psi	4S/4M 6S/4M	12	Screw In	½" – 14 NPT	1)4721950820X 1)4721950830X 1)9730110220X	1)ModulatorValve (Left) 1)Modulator Valve (Right) 1)Relay Valve
4725001200X	Rear Axle	4psi	4S/4M	12	Bayonet	½" – 14 NPT	1)4721950760X 1)4721950770X 1)9730110210X	1)ModulatorValve (Left) 1)Modulator Valve (Right) 1)Relay Valve
4725001210X	Rear Axle	5.5psi	4S/4M	12	Bayonet	½" – 14 NPT	1)4721950760X 1)4721950770X 1)9730110220X	1)ModulatorValve (Left) 1)Modulator Valve (Right) 1)Relay Valve
4725001220X	Rear Axle	4psi	4S/4M 6S/4M	12	Bayonet	½" – 14 NPT	1)4721950780X 1)4721950790X 1)9730110210X	1)ModulatorValve (Left) 1)Modulator Valve (Right) 1)Relay Valve
4725001230X	Rear Axle	5.5psi	4S/4M 6S/4M	12	Bayonet	½" – 14 NPT	1)4721950780X 1)4721950790X 1)9730110220X	1)ModulatorValve (Left) 1)Modulator Valve (Right) 1)Relay Valve
4725001240X	Rear Axle	4psi	6S/4M	12	Bayonet	½" – 14 NPT	1)4721950780X 1)4721950790X 1)9730110230X	1)ModulatorValve (Left) 1)Modulator Valve (Right) 1)Relay Valve
4725001250X	Rear Axle	5.5psi	6S/6M	12	Bayonet	½" – 14 NPT	1)4721950780X 1)4721950790X 1)9730110240X	1)ModulatorValve (Left) 1)Modulator Valve (Right) 1)Relay Valve
4725002030X	Rear Axle	5.5psi	4S/4M 6S/4M	12	Screw In	½" – 14 NPT	1)4721950820X 1)4721950830X 1)9730110260X 1)4721707910X	1)ModulatorValve (Left) 1)Modulator Valve (Right) 1)Relay Valve 1)ATC Valve

4725002220X	Rear Axle	4psi	4S/4M 6S/6M	12	Bayonet	½" – 14 NPT	1)4721950780X 1)4721950790X 1)9730110250X	1)ModulatorValve (Left) 1)Modulator Valve (Right) 1)Relay Valve
							1)4721707970X	1)ATC Valve
							1)4721950780X	1)ModulatorValve (Left)
4725002230X	Rear Axle	5.5psi	4S/4M	12	Rayonat	½" – 14 NPT	1)4721950790X	1)Modulator Valve (Right)
4/23002230A	Real Axie	3.3psi	6S/6M	12	Bayonet	72 - 14 INF I	1)9730110260X	1)Relay Valve
							1)4721707970X	1)ATC Valve
	Rear Axle	ann Arria	6S/6M	12	Bayonet	½" – 14 NPT	1)4721950780X	1)ModulatorValve (Left)
4725002240X							1)4721950790X	1)Modulator Valve (Right)
4723002240A	Real Axie	4psi	03/01/1	12		72 - 14 INF I	1)9730110270X	1)Relay Valve
							1)4721707970X	1)ATC Valve
							1)4721950780X	1)ModulatorValve (Left)
4725002250X	Doom Avilo	5 5mai	6S/6M	12	Bayonet	½" – 14 NPT	1)4721950790X	1)Modulator Valve (Right)
	Rear Axle	ear Axle 5.5psi					1)9730110280X	1)Relay Valve
							1)4721707970X	1)ATC Valve

4S/4M

4 Wheel Speed Sensors 4 Modulator Valves

Standard for most Air Brake Vehicles

4S/4M With ATC

4 Wheel Speed Sensors 4 Modulator Valves

Improves Traction
In Bad Weather
Conditions

Driver Must Manually
Engage inter-angle
Differential for
Optimum Performance

6S/4M

6 Wheel Speed Sensors 4 Modulator Valves

Provides Increased Traction when needed


6S/6M With ATC

6 Wheel Speed Sensors 6 Modulator Valves

Fully automatic system Provides highest level of ATC Traction

REAR ABS VALVE PACKAGE with TRACTION CONTROL VALVE (ATC) 4725002230X

Pictured



Rear Axle ValvePack

Combines TWO modulator valves & ONE service brake relay valve
Two connector types
Bayonet or Screw In

ATC Automatic Traction Control Valve

- ***** Higher Reliability
- **❖** If one wheel is spinning faster than the other, the ATC valve will apply the brake until traction is regained
- **❖** If both wheels are on a poor traction surface, then the ATC valve will reduce engine power so traction will return
- * "Wheel Spin" light will warn you of bad road conditions
- * Reduces chance of Jackknife, caused by excessive wheel spin.
- **❖** Compatible with C, D and E versions of Meritor WABCO Style ECU's
- * ATC may be used with individual modulator valves, or installed with the ABS valve package

When the ATC valve is installed with the Modulator Valve, a Solenoid valve is also mounted on the frame near the rear of the vehicle





When the ATC Valve is installed with the whole ABS valve package, the ATC Valve is attached to the Relay Valve


AUTOMATIC TRACTION CONTROL VALVES

PART NUMBER	VOLTAGE	THREAD SIZE	INFORMATION
4720706260	24	M12 X 1.5 Female – 3 pin	ATC Only Bayonet Style Delivery port adjacent to solenoid connection
4721706000	24	M12 X 1.5 Female – 3 pin	ATC Only Bayonet Style Delivery port opposite to solenoid connection
4721708610	12	¹ / ₄ " – 18 NPTF, 1/8" – 27 NPTF Male – 2 pin	ATC Only Delivery port opposite solenoid connection
4721708670	12	½" – 27NPTF Male 2 pin	ATC or RSC Valve Bayonet Style Delivery port opposite solenoid connection
4721708710	12	¹ / ₄ " – 18NPTF 1/8" – 27NPTF Male 2 pin	ATC Only Delivery port adjacent to solenoid connection
4721708770	12	½" – 27NPTF Male 2 pin	ATC or RSC Valve Bayonet Style Delivery port adjacent to solenoid connection
4721709900	24	1/4" – 18NPTF Female 2 pin 1/8" – 27NPTF	ATC Only Delivery port opposite solenoid connection
4721709910	12	1/4" – 18NPTF Female 2 pin 1/8" – 27NPTF	ATC Only Delivery port opposite solenoid connection
4721709960	24	¹ / ₄ " – 18NPTF Female 2 pin	ATC or RSC Valve Bayonet Style Delivery port opposite solenoid connection
4721709970	12	¹ / ₄ " – 18NPTF Female 2 pin	ATC or RSC Valve Bayonet Style Delivery port opposite solenoid connection
4721361010	12	¹ / ₄ " – 18NPTF 2 pin	Double Check Valve must be used with this valve

FFABS TRAILER VALVES

2 & 4 PORT DELIVERY

2 & 6 PORT DELIVERY



FFABS 2 & 4 PORT DELIVERY

Open Style Pre Oct 09

AL430668X

Pictured

2 PORT

Single Axle Application

2S/1M or 4S/2M

4 PORT

Multiple Axle Application

2S/1M or 3 or more Axles 4S/2M

FFABS TRAILER VALVES 2 & 4 PORT DELIVERY

PART#	PORT CONFIG	NIPPLE SIZE	<u>VOLTAGE</u>	SPECS	OEM#
AL430611X	4 PORT	½" NIPPLE	12V	3/8" PORTS SERVICE BRAKE PRIORITY	N4306CC
AL430614X Replaces AL430611X	4 PORT	¾" NIPPLE	12V	3/8" PORTS SERVICE BRAKE PRIORITY	N4306CD
AL430620X	4 PORT	½" NIPPLE	24V	3/8" PORTS SERVICE BRAKE PRIORITY	N4306HA
AL430623X	4 PORT	½" NIPPLE	12V	3/8" PORTS SPRING BRAKE PRIORITY	N4306BC
AL430624X	4 PORT	³ ⁄ ₄ " NIPPLE	12V	3/8" PORTS SPRING BRAKE PRIORITY	N4306BD
AL430643X	2 PORT	½" NIPPLE	12V	3/8" PORTS SERVICE BRAKE PRIORITY	N4306DC
AL430644X	2 PORT	¾" NIPPLE	12V	3/8" PORTS SERVICE BRAKE PRIORITY	N4306DD
AL430663X	2 PORT	½" NIPPLE	12V	3/8" PORTS SPRING BRAKE PRIORITY	N4306FC
AL430664X	2 PORT	¾" NIPPLE	12V	3/8" PORTS SPRING BRAKE PRIORITY	N4306FD

					•
AL430665X	4 PORT	½" NIPPLE	12V	3/8" PORTS SPRING BRAKE PRIORITY (4-SB PORT)	N4306JC
AL430666X	4 PORT	¾" NIPPLE	12V	3/8" PORTS SPRING BRAKE PRIORITY (4-SB PORT)	N4306JD
AL430667X	4 PORT	½" NIPPLE	12V	3/8" PORTS SERVICE BRAKE PRIORITY (4-SB PORT)	N4306KC
AL430668X	4 PORT	³ ⁄ ₄ " NIPPLE	12V	3/8" PORTS SERVICE BRAKE PRIORITY (4-SB PORT)	N4306KD
AL430669X	2 PORT	½" NIPPLE	12V	3/8" PORTS SPRING BRAKE PRIORITY (4-SB PORT)	N4306LD
AL430670X	2 PORT	¾" NIPPLE	12V	3/8" PORTS SPRING BRAKE PRIORITY (4-SB PORT)	N4306LD
AL430671X	2 PORT	³ ⁄ ₄ " NIPPLE	12V	3/8" PORTS SERVICE BRAKE PRIORITY (4-SB PORT)	N4306MC
AL430672X	2 PORT	³ ⁄ ₄ " NIPPLE	12V	3/8" PORTS SERVICE BRAKE PRIORITY (4-SB PORT)	N4306MD

FFABS 2 & 6 PORT DELIVERY

AL Pictured

2 PORT

Single Axle Application

2S/1M or 4S/2M

6 PORT

Multiple Axle Application

2S/1M and 3 or more Axles 4S/2M

FFABS TRAILER VALVES 2 & 6 PORT DELIVERY

PART #	PORT CONFIG	<u>SPECS</u>	VOLTAGE	SPECS	OEM#
AL364040X	2 PORT	½" RES MOUNT	12V	3/8" PORTS	364140112
AL364041X	6 PORT	1/2" RES MOUNT	12V	3/8" PORTS	364141112
AL364045X	2 PORT	½" FRAME MOUNT	12V	3/8" PORTS	364140111
AL364046X	6 PORT	½" FRAME MOUNT	12V	3/8" PORTS	364141111
AL364080X	2 PORT	½" RES MOUNT	24V	3/8" PORTS	364318001

Frame Mount can be used in Either Application....in order to do this.....re-position cover

ECU / MODULATOR VALVE ASSEMBLIES

BASIC ECU/SINGLE 2S/1M STANDARD ECU/DUAL 2S/2M ONLY PREMIUM ECU/DUAL 2S/2M, 4S/2M, 4S/3M

MODULATOR VALVE ASSEMBLY PART #	<u>SYSTEM</u>	<u>USE</u>	<u>VOLTAGE</u>	INFORMATION
4005001010X	2S/1M	With Standard Trailers DO NOT use with Steerable Axles, Turntables or Dollies		BASIC
4005001020X	2S/2M	With Standard Trailers		STANDARD
4005001030X	2S/2M 4S/2M 4S/3M			PREMIUM
4005001040X	2S/1M	With Bracket With Steerable Axles, Turntables or Dollies		BASIC

These Units are found only on Trailers that were Produced after March 1, 2001.

EASY STOP TM ECU/MODULATOR VALVE ASSEMBLY PART #	<u>SYSTEM</u>	<u>USE</u>	<u>VOLTAGE</u>	INFORMATION
4725000110X	2S/1M	With Steerable Axles, Turntables or Dollies	12V	Electronic Control Unit and ABS Relay Valve
4725000120X	2S/1M 2S/2M 4S/2M		12V	Electronic Control Unit and ABS Relay Valve
4725000130X	4S/3M		12V	Electronic Control Unit and ABS Relay Valve
4725000210X	2S/1M	With Standard Trailers DO NOT use with Steerable Axles, Turntables or Dollies	12V	Electronic Control Unit and ABS Relay Valve

Bepco, Inc

2475 S Stratford Road Winston Salem, NC 27103 800-735-1154 336-760-0740 fax 336-768-3756



Bepco, Inc

2475 S Stratford Road Winston Salem, NC 27103 800-735-1154 336-760-0740 fax 336-768-3756