ACCRUAL ACCOUNTING CONCEPTS

LO 1: Explain the accrual basis of accounting and the reasons for adjusting entries.

- **Periodicity Assumption:** Accounting divides the economic life of a business into artificial time periods (ex: month, quarter, or year)
 - **Fiscal Year**: an accounting time period that is one year long.
- **Revenue Recognition Principle:** requires that companies recognize revenue in the accounting period in which the performance obligation is satisfied (when the money is EARNED, not collected.)

Ex: John mowed Danny's lawn for \$40 on May 15. Danny didn't have the money to pay John until May 26. What are the journal entries for George on May 15 and May 26?

Date	Account Title	Ref.	Debit	Credit	Date	Account Title	Ref.	Debit	Credit
May 15	Accounts Receivable		40		May 26	Accounts Receivable		40	
	Service Revenue			40		Service Revenue			40

• Expense Recognition (Matching) Principle: requires that companies match expenses with revenues in the period when the company makes efforts to generate those revenues. (when the expense has been INCURRED, not paid.)

ACCRUAL VERSUS CASH BASIS OF ACCOUNTING

Accrual-Basis Accounting

- Transactions recorded in the periods in which the events occur.
- Revenues are recognized when services performed, even if cash was not received.
- Expenses are recognized when incurred, even if cash was not paid.

Cash-Basis Accounting

- Revenues are recognized only when cash is received.
- Expenses are recognized only when cash is paid.
- Not in accordance with generally accepted accounting principles (GAAP).

Ex: Suppose that P Company paints a large office building in 20 YR 1. In 20 YR 1, it incurs and pays total expenses (salaries and paint costs) of \$30,000. It bills the customer \$50,000, but does not receive payment until 20 YR 2.

		Accr	ual Basis			Casł	n Basis
	Revenue	\$	50,000		Revenue	\$	-
20 YR 1	Expenses	\$	30,000	20 YR 1	Expenses	\$	30,000
	Net Income	\$	20,000		Net Income	\$	(30,000)
20 YR 2	Revenue	\$	-	20 YR 2	Revenue	\$	50,000
	Expenses	\$	-		Expenses	\$	-
	Net Income	\$	-		Net Income	\$	50,000

ADJUSTING ENTRIES

- Ensure that the revenue recognition and expense recognition principles are followed.
- Required every time a company prepares financial statements.
- Includes one income statement account and one balance sheet account.

Types of Adjusting Entries

Deferrals:

- 1. <u>Prepaid expenses</u>: Expenses paid in cash and recorded as assets before they are used or consumed.
- 2. <u>Unearned revenues</u>: Cash received before service are performed.

Accruals:

- 1. <u>Accrued revenues</u>: Revenues for services performed but not yet received in cash or recorded.
- 2. <u>Accrued expenses</u>: Expenses incurred but not yet paid in cash or recorded.

*ADJUSTING ENTRIES NEVER INVOLVE CASH

LO 2: Prepare adjusting entries for deferrals.

DEFERRALS

1. **<u>PREPAID EXPENSES</u>**: Cash payment <u>**BEFORE**</u> expense is recorded.

- Costs that expire either with the passage of time or through use.
- Adjusting entry results in an increase (a debit) to an expense account and a decrease (a credit) to an asset account.

Examples of Prepaid Expenses (Assets): Supplies, Prepaid insurance, Prepaid Advertising, Prepaid Rent, Equipment, and Buildings.

*Adjusted because they have been USED or CONSUMED in the business operations.



- Increases (debits) an expense account and
- Decreases (credits) an asset account.

Ex (Prepaid Insurance): Jones Co. pays \$5,000 for Insurance for 24 months on January 1. What is the journal entry on January 1 and the adjusting entry at the END of the year when 12 months of the insurance is USED UP?

Date	Account Title	Ref.	Debit	Credit
Jan. 1	Prepaid Insurance		5,000	
	Cash			5,000

Date	Account Title	Ref.	Debit	Credit
Dec. 31	Insurance Expense		2,500	
	Prepaid Insurance			2,500
(\$5,00	0/24 months) * 12 moi	nths		

INSURAN	CE EXPENSE
Dec. 31 \$2,500	
Balance \$2,500	

PREPAID INSURANCE

Jan. 1 \$5,000	Dec. 31 \$2,500
Balance \$2,500	

Depreciation: the process of allocating the cost of an asset to expense (depreciation) over its useful life.

- Buildings, equipment, and motor vehicles (long-lived assets) are recorded as assets, rather than an expense, in the year acquired.
- Depreciation does not attempt to report the actual change in the value of an asset.
- "Using Up" of these long-lived fixed assets is debited to depreciation expense and the account that is credited is the <u>accumulated depreciation</u> account which is a <u>contra-asset</u> (Normal Balance is a CREDIT....opposite of an asset.)
- For journal entry think of the term **DEAD** to help you remember.

<u>Ex</u>: Bob's office equipment depreciated by \$300 during the year. The journal entry to record depreciation on December 31 is

Date	Account Title	Ref.	Debit	Credit
Dec. 31	Depreciation Expense		300	
	Accumulated Depreciation			300

- The difference between the original cost of the office equipment and the balance in the accumulated depreciation—office equipment account is called the <u>BOOK VALUE OF THE ASSET</u> (or net book value).
- It is computed as follows:

Book Value of Asset = Cost of the Asset – Accumulated Depreciation of Asset

Ex: Cost of Equipment= \$50,000 (on balance sheet) Accumulated Depreciation-Equipment= \$40,000 Book Value = \$50,000 - \$40,000 Book Value= \$10,000

SUMMARY A	ACCOUNTING FOR PREPAID EXPENSES				
Examples	Reason for Adjustment	Accounts Before Adjustment	Adjusting Entry		
Insurance, supplies, advertising, rent, depreciation	Prepaid expenses recorded in asset accounts have been used.	Assets overstated. Expenses understated.	Dr. Expenses Cr. Assets		

- 2. <u>UNEARNED REVENUES</u>: Cash receipt <u>BEFORE</u> revenue is recorded.
- Adjusting entry is made to record the revenue for services performed during the period and to show the liability that remains.
- Adjusting entry results in a decrease (a debit) to a liability account and an increase (a credit) to a revenue account.

Examples of Unearned Revenue (Liability): Unearned Rent, Unearned Ticket Revenue, Unearned Subscription Revenue, Unearned Service Revenue, and Customer Deposits.

*Adjusted because originally when cash is received services weren't provided so a liability was recorded. By the end of the accounting period some services were provided to the customer.



- Decrease (a debit) to a liability account.
- Increase (a credit) to a revenue account.

Ex: Tom receives \$50 from his neighbor Dave before mowing the lawn on August 25 because Dave is going on vacation. Tom mows Dave's lawn on September 5. Prepare the journal entries for Tom for both days.

Date	Account Title	Ref.	Debit	Cradit
		Rei.	Depit	credit
Aug. 25	Cash		50	
	Unearned Service Revenue			50

Service R	evenue
	Sept. 5 \$50
	Balance \$50

Date	Account Title	Ref.	Debit	Credit
Sept. 5	Unearned Service Revenue		50	
	Service Revenue			50

Unearned Service Revenue

Balance \$0	
Sept. 5 \$50	Aug. 25 \$50

SUMMARY	ACCOUNTING FOR U	NEARNED REVENUES	
Examples	Reason for Adjustment	Accounts Before Adjustment	Adjusting Entry
Rent, magazine subscriptions, customer deposits for future service.	Unearned Revenues recorded in liability accounts are now recognized as revenue for services performed.	Liabilities overstated. Revenues understated.	Dr. Liabilities Cr. Revenues

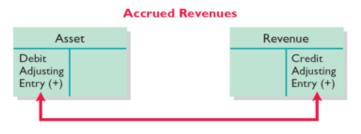
LO 3: Prepare adjusting entries for accruals.

ACCRUALS

- 3. ACCRUED REVENUES: Revenue recorded BEFORE cash receipt.
 - An adjusting entry serves 2 purposes:
 - 1. Shows the **receivable** that exists.
 - 2. Records the revenues for services performed.

Examples of Accrued Revenue: Rent Revenue, Interest Revenue, and Service Revenue.

*Adjusted because services have been provided to the customer, but have not been billed or recorded. Interest has been earned, but has not been received or recorded.



- Increases (debits) an asset account.
- Increases (credits) a revenue account.

Ex: George shoveled Kim's driveway for \$30 on December 20. Kim didn't have the money to pay George until December 28. What are the journal entries for George on December 20 and December 28?

					ACCOUNTS RECIEVABLE
Date	Account Title	Ref.	Debit	Credit	Dec. 20 \$30 Dec. 28 \$30
Dec. 20	Accounts Receivable		30		
	Service Revenue			30	Balance \$0
					- I

Date	Account Title	Ref.	Debit	Credit	SERVICE	REVENUE
Dec. 28	Cash		30			Dec. 20 \$30
	Accounts Receivable			30		

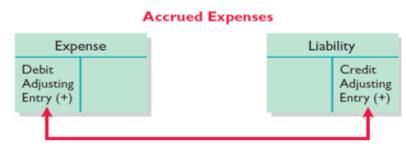
Balance \$30

SUMMARY	ACCOUNTING FOR A	CCRUED REVENUES	
Examples	Reason for Adjustment	Accounts Before Adjustment	Adjusting Entry
Interest, rent, services performed but not collected	Services performed but not d. yet received in cash or recorded.	Assets understated. Revenues understated.	Dr. Assets Cr. Revenues

Т

- 4. ACCRUED EXPENSES: Expenses recorded BEFORE cash payment.
 - An adjusting entry serves 2 purposes:
 - 1. Records the obligations (payable).
 - 2. Recognizes the expenses.

Examples of Accrued Expenses: Interest, Taxes, Utilities, and Salaries. *Adjusted because expenses were incurred but have not been paid or recorded.



- Increases (debits) an expense account.
- Increases (credits) a liability account.

1

1

Ex (Salaries and Wages): Employees of Lincoln Co. are paid \$5,000 every 2 weeks. If December 31 occurs at the end of the 1st week of the pay period what journal entry is made? When the payment for the 2 week pay period actually happens January 7 what is the journal entry?

1

Date	Account Title	Ref.	Debit	Credit			
Dec. 31	Salaries and Wages Expense		2,500		► (\$5,000/ 2 weeks)		
	Salaries and Wages Payab	le		2,500	_		
	Salaries and Wages Expen	se- Curren	it Year	Sa	laries and Wages Payable- Current Year		
	Dec. 31 \$2,500				Dec. 31 \$2,500		
	Balance \$2,500				Balance \$2,500		
Date	Account Title	Ref.	Debit	Credit	Labor occurred in the current year		
Jan. 7	Salaries and Wages Expense		2,500		↓ (last week of December)		
	Salaries and Wages Payable		2,500		Labor occurred next year		
	Cash			5,000	(first week of January)		
	Salaries and Wages Expe Jan. 7 \$2,500	ense- Nex	<u>kt Ye</u> ar		Salaries and Wages Payable- Current Year Jan. 7 \$2,500 Dec. 31 \$2,500		
	Balance \$2,500				Balance \$0		

*Expenses are closed out at YEAR END

Ex (Interest): M Corporation signed a three-month note payable in the amount of \$8,000 on November 1. The note requires M Corporation to pay interest at an annual rate of 10%. What is the adjusting entry to record the accrual of interest in November?

Face Value of Note × Annual Interest Rate × Time in Terms of One Year = Interest

8,000 x 10% x (1/1	.2) = 66.67 ≈ <mark>\$67</mark> D	ate	Account Title	Ref.	Debit	Credit
	Ν	lov. 30	Interest Expense		67	
			Interest Payable			67
Examples	ACCOUNTING Reason for Adjustment	FOR A	Accounts Before Adjustment	Adjust Entry	ing	
Interest, rent, salaries	Expenses have been incurred but not ye in cash or recorded	t paid	Expenses understated.	Dr. Exp	oenses iabilities	

LO 4: Prepare an adjusted trial balance and closing entries.

- Adjusted Trial Balance: Prepared after all adjusting entries are journalized and posted to the ledger accounts.
 - Purpose is to prove the EQUALITY of debit balances and credit balances in the ledger.
 - The primary basis for the preparation of the financial statements.

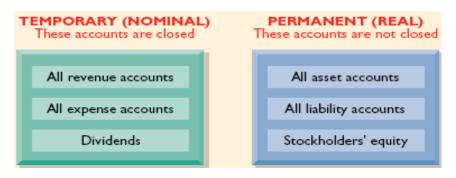
SIERRA CORPORA Adjusted Trial Bala October 31, 201	nce	
	Dr.	Cr.
Cash	\$ 15,200	
Accounts Receivable	200	
Supplies	1,000	
Prepaid Insurance	550	
Equipment	5,000	
Accumulated Depreciation—Equipment		\$ 40
Notes Payable		5,000
Accounts Payable		2,500
Interest Payable		50
Unearned Service Revenue		800
Salaries and Wages Payable		1,200
Common Stock		10,000
Retained Earnings		0
Dividends	500	
Service Revenue		10,600
Salaries and Wages Expense	5,200	
Supplies Expense	1,500	
Rent Expense	900	
Insurance Expense	50	
Interest Expense	50	
Depreciation Expense	40	
	\$30,190	\$30,190

- Order the financial statements are prepared from the adjusted trial balance.
 - 1. Income Statement
 - 2. Retained Earnings Statement
 - 3. Balance Sheet

CLOSING THE BOOKS

*CLOSE (ZERO OUT) <u>TEMPOARY ACCOUNTS</u> SUCH AS REVENUES, EXPENSES, AND DIVIDENDS.

**PERMANENT ACCOUNTS* (BALANCE SHEET ACCOUNTS) ARE NOT CLOSED AT THE END OF THE PERIOD AND ARE CARRIED FORWARD FROM YEAR TO YEAR.



Think **"RED"** when trying to remember which accounts are temporary which means they get "Closed Out."

<u>R</u>evenue

<u>E</u>xpenses

Dividends

STEPS TO CLOSING THE BOOKS

STEP 1: Close credit balances in revenue accounts to **INCOME SUMMARY**. Debit each revenue account for its balance and credit Income Summary for the total revenue.

Date	Account Title	Debit	Credit
	Revenue	XXX	
	Income Summary		XXX

STEP 2: Close debit balances in expense accounts to **INCOME SUMMARY**. Credit each expense account for its balance and debit Income Summary for the total expenses.

Date	Account Title	Debit	Credit
	Income Summary	XXX	
	Expenses		XXX

STEP 3: Close Income Summary to RETAINED EARNINGS.

When a company has Net Income: Debit Income Summary for its balance (net income) and credit the retained earnings account.

When a company has Net Loss: Credit Income Summary for the amount of its balance and debit the retained earnings account for the amount of the net loss.

INCOME SUMMARY

Net Loss

If DEBITS > CREDITS, that is

EXPENSES > REVENUES, then

Date	Account Title	Debit	Credit
	Retained Earnings	XXX	
	Income Summary		XXX

Net Income

If DEBITS < CREDITS, that is

EXPENSES< REVENUES, then

Date	Account Title	Debit	Credit
	Income Summary	XXX	
	Retained Earnings		XXX

EXAMPLE:

Income Summary

500	1,000
Closing 500	

*CREDITS > DEBITS, so journal entry would be

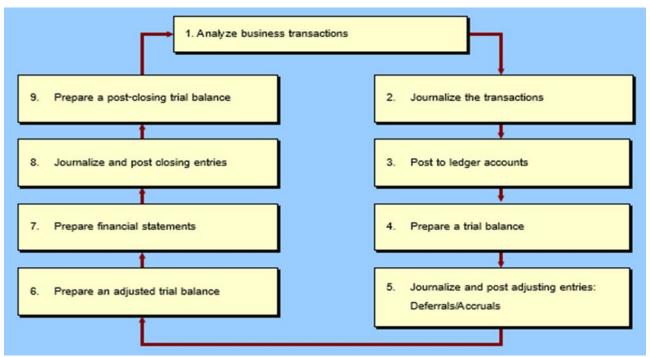
Date	Account Title	Debit	Credit
	Income Summary	500	
	Retained Earnings		500

STEP 4: Close dividends account to RETAINED EARNINGS ACCOUNT. Debit the retained earnings account for the balance of the dividends account and credit the dividends account.

Date	Account Title	Debit	Credit
	Retained Earnings	xxx	
	Dividends		XXX

***After the closing entries are posted, ALL OF THE TEMPORARY ACCOUNTS HAVE ZERO BALANCES and they ARE NOT SHOWN ON THE POST-CLOSING TRIAL BALANCE.

- Income Summary: temporary account that is ONLY used during the closing process.
 - After the closing entries are posted, ALL OF THE TEMPORARY ACCOUNTS HAVE ZERO BALANCES.
 - During the closing process, revenue and expense accounts are cleared by debiting or crediting Income Summary for their amounts.
- **Post-Closing Trial Balance:** proves the equality of the permanent account balances that the company carries forward into the next accounting period
 - All temporary accounts will have zero balances.



SUMMARY OF THE ACCOUNTING CYCLE