









Preface

Thank you for downloading Okuma OSP Alarm Notifier. This application enables you to receive Okuma machine tool alarm messages via email along with a screen shot of the current state of the CNC controller. This application is one of many examples that showcase the power of the open architecture THINC CNC controller. To learn more about Okuma and the THINC CNC controller please visit Okuma's web site at <u>www.okuma.com</u>. Please take the time to read this document in full and in addition to this take the time to read and understand the Okuma machine manuals.

License agreement

DISCLAIMER OF WARRANTY

ALL THE COMPUTER PROGRAMS AND SOFTWARE ARE PROVIDED "AS IS" WITHOUT WARRANTY OF ANY KIND. MORRIS MIDWEST LLC MAKES NO WARRANTIES, EXPRESS OR IMPLIED, THAT THEY ARE FREE OF ERROR, OR ARE CONSISTENT WITH ANY PARTICULAR STANDARD OF MERCHANTABILITY, OR THAT THEY WILL MEET YOUR REQUIREMENTS FOR ANY PARTICULAR APPLICATION.

THEY SHOULD NOT BE RELIED ON FOR SOLVING A PROBLEM WHOSE INCORRECT SOLUTION COULD RESULT IN INJURY TO A PERSON OR LOSS OF PROPERTY. IF YOU DO USE THEM IN SUCH A MANNER, IT IS AT YOUR OWN RISK. MORRIS MIDWEST LLC, AUTHOR AND PUBLISHER DISCLAIM ALL LIABILITY FOR DIRECT, INDIRECT, OR CONSEQUENTIAL DAMAGES RESULTING FROM YOUR USE OF THE PROGRAMS.

UPON USING THIS SOFTWARE YOU AGREE TO THE ABOVE TERMS AND CONDITIONS







INDEX

1 SYSTEM REQUIREMENTSP4
1.1 Machine tool system requirmentsP4
1.2 How to update .NET framworkP4
1.3 How to update THINC APIP5
1.4 Installing the THINC startup serviceP6
1.5 GMAIL (Google Mail)P6
2 INSTALLING THE APPLICATIONP7
2.1 Running setup fileP7
2.2 Where is the application storedP8
3 USING THE APPLICATIONP10
3.1 Starting the applicationP10
3.2 Entering settingsP11
3.3 Running the applicationP14
3.4 Stopping and closing the applicationP16
3.5 Errors and LoggingP17







1 System requirements

1.1 Machine tool system requirements

Okuma OSP controller	P200L,P200LA,P200M,P200MA,P300L,P300S,P300M
Windows software requirements	Windows XP Service Pack 3, Windows 7 Service pack 1
THINC API minimum version	THINC API 1.15.0.0 and THINC Startup Service
.NET framework	.NET 4.0
Google GMAIL account	A valid GMAIL (Google Mail) account must be setup You can register a GMAIL account at https://mail.google.com/
Internet connection	A working high speed internet connection is required

1.2How to update .NET framework

Upon running Alarm Notifier setup executable if the system software does not meet the .NET framework requirements the application will prompt you for permission to install .NET framework 4.0. Simply click on the checkbox for reading the and accepting the terms and license and click install.





Once the installation is complete you will be required to reboot the machine





- 1 System requirements continued
 - 1.3How to update THINC API

First you will need to identify the current version of THINC API installed on the machine. You can do this by opening the taskbar on the machine's controller by holding the control

key (located on the control panel keyboard) down and then press the cancel key

Т.1 S.Т.М [0].		÷	? ?** C***	C1	Caps Lock 20	014/07/31 12:31:44
AUTO OPERATION TES	STCUT.MIN		A-TURRET			
MAIN PROGRAM		_	1inch	N	0	
MAIN PROGRAM					(1/5))
<pre>>NOEX VTLIN[1]=3 VTLFN &=2 VTLA2[1]=3 VTLA1 NOEX VTLIN[2]=9 VTLF1 &=2 VTLA2[2]=3 VTLA1 NOEX VTLIN[1]=1 VTLF1 &=2 VTLA2[1]=5 VTLA1 NOEX VTLIN[2]=7 VTLF1 &=2 VTLA2[2]=3 VTLA1 NOEX VWKR=39.37007 V & VCHKX=10 VCHKZ=-9.0 DEF WORK PT LF,LC,[-98,0],[100 PT LF,LC,[-98,0],[50 END</pre>		(1) API Notifier 1.15.0.0 Lathe 1.15.0.0	ACT POSIT D	 ■ 0.0000 0.0000 0.000 ■ STOP ■ STOP ■ 0 ■ STOP ■ 0 ■ Fr 	0	
🔊 Start 👩 🚱 💽 SakuraMonitor	MacMan HMI	🛛 🔚 OSP-P100 HM1	About		₽♥₶₽₽₽₽	tj 12:31 PM

Once the task bar is opened click on the small API icon and this will open the API notifier that will show the version. Should the API require an update please contact your local Okuma distributor to order the latest version







- 1 System requirements continued
 - 1.4Installing the THINC startup service

The THINC startup service is a utility that comes with your Okuma API disc. The THINC startup service will automatically launch THINC API dependent applications only if the THINC API is initialized. For information on how to install and use the THINC startup service please read the THINC startup service manual (Okuma publication M911-08-0213-01) located on the THINC API disc.

1.5Gmail (Google Mail)

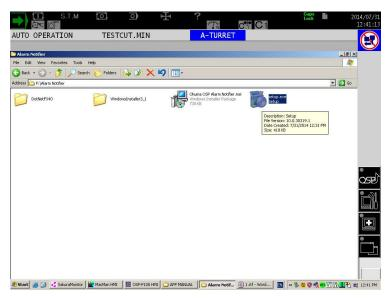
This application requires the use of a valid GMAIL (Google Mail) account. To register a free GMAIL account go to your preferred web browser and type GMAIL in the search or you can navigate directly to the GMAIL site using this address <u>https://mail.google.com/</u>



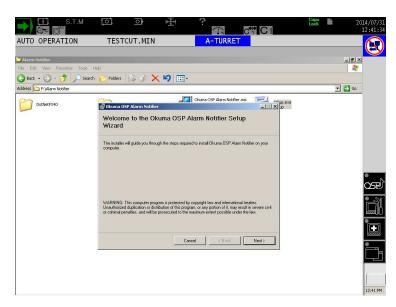


- 2 Installing the application continued
 - 2.1 Running the setup file

Locate the setup.exe file for the Okuma OSP Alarm Notifier and double click on the application to run it.



After executing the setup application proceed through the setup prompts to install the application.







- 2 Installing the application continued
 - 2.2 Where the application is stored

During the installation of the application the installer will prompt you of the default installation directory. At this point you may choose a different directory or proceed with the default which is D:\Morris Midwest\Okuma OSP Alarm Notifier

.Т.М	[0] 0) 년		Caps Lock	2014/07/31 12:41:53
AUTO OPERATION	TESTCUT.MIN	A-TURRET		
MAIN PROGRAM		linch	Ν	0
MAIN PROGRAM				(1/5)
<pre>>NOEX VTLIN[1]=3 &=2 VTLA2[1]=3 V NOEX VTLIN[2]=9 &=2 VTLA2[2]=3 V NOEX VTLIN[1]=1 &=2 VTLA2[1]=5 V NOEX VTLIN[2]=7 &=2 VTLA2[2]=3 V</pre>	Select Installation Folder The installer will install Okuma OSP Alarm Notifier to th To install in this folder, click "Newt". To install to a diff	-26.5071	J≚I.0000 -1: 0.000	T 6.5071 2.1802 0.000 TA000000
NOEX VWKR=39.370 & VCHKX=10 VCHKZ DEF WORK PT LF,LC,[-98,0] PT LF,LC,[-98,0] END	D:\Program Files\Morris Midwest\Okuma OSP Ala	Disk Cost	SB V Fr	0 0 0.0000 DIAMETER
🐉 Start 🏾 💩 🚱 📢 SakuraMonitor 🔰	MacMan HMI 📲 OSP-P100 HMI 🗀 Z Windows		5 EN « % E Ø Ø	₩VED 12:41 PM



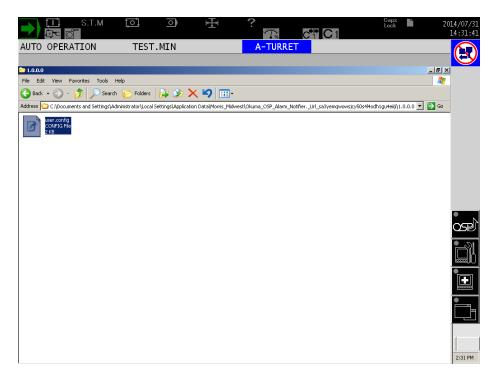


- 2 Installing the application continued
 - 2.2 Where the application settings are stored

The settings of the application are stored

Windows XP : C:\Documents and Settings\Local Settings\Application Data\ Morris_Midwest\Okuma_OSP_Alarm_Notifier

Windows 7: C:\Users\(Username)\AppData\Local\Morris_Midwest



The user config file is XML format and can be opened with a text editor such as WordPad or notepad; however modifications of the user config file is not necessary







- 3 Using the application
 - 3.1 Starting the application

To start the application navigate to the start menu and programs\Morris Midwest\ Okuma OSP Alarm Notifier and click on the icon to run the application.

Note: A shortcut is also created on the desktop

S.T.M 1		?	C	C1	Caps Lock	2	014/07/31 12:43:44
AUTO OPERATION	TESTCUT.MIN	A-TU	RRET				
MAIN PROGRAM		1inch			N	C	,
MAIN PROGRAM	Accessories ADMAC-Parts		POSIT	DISTANCE	TARGE	(1/5)
<pre>>NOEX VTLIN[1]=3 VT &=2 VTLA2[1]=3 VTI NOEX VTLIN[2]=9 VT &=2 VTLA2[2]=3 VTI</pre>	Microsoft Office	-2	26.5071 12.1802 0.000	0.0000 0.0000 0.0000) -26) -12	.5071 .1802 0.000	
NOEX VTLIN[1]=1 V &=2 VTLA2[1]=5 VTL	A Startun	PINDLE 1 AXIS	M42	STOR		га000000	
Set Program Access and Defaults	MSN Explorer Outlook Express Remote Assistance	CD		335.0	SB	0	ose)
Windows Catalog		S		0	V Fr	0.0000	
Documents Documents Settings Search	Windows Messenger Windows Messenger Elaborate Bytes Tool Tip Capture	•					
😫 🕜 Help and Support	Casy Setup Variable Time MACMAN DATA COLLECTOR OSP-Message	CHUC	К	CLAMP	TSIDE [DIAMETER	
Shut Down	Operanessage Quick M.D.I U CY THINC Control Shortcut OSP Network	V Okuma OSF	P Alarm Notifier	V 🗿 Okuma OSP Alarm	Notify		
😰 Start 🦽 🚱 🥳 Sakura Monitor	💼 📻 Morris Midwest	🕨 🛅 Okuma OSF	^o Message	▶ ordPad EN «	3201	<u>®₩®6.₩</u> %	🛃 12:43 PM







- 3 Using the application continued
 - 3.2 Setting up the application

Once the application is open the screen should show like below.

S.T.M	(<u>)</u>	Ð	?	* C1	Caps Lock	2014/07/31 12:44:54
AUTO OPERATION	TESTCUT.MIN		A-TURRET			
MAIN PROGRAM			linch	N	1	0
MAIN PROGRAM					(1	/5)
NOFX VTLIN[1	VTLA1[1]=80	ABOUT	ACT POSIT -26.5071 -12.1802 all Account: Enter the email acc	0.0000	TARGET -26.5071 -12.1802 0.000	
NOEX VWKR=39 & VCHKX=10 V DEF WORK PT LF,LC,[-9	EMAIL SUBJECT				5B V Fr 0.00	
PT LF,LC,[-9 END	MODIFY		INITOR STOP	CLOSE		
			CHUCK	CLAMP 00'I	SIDE DIAMET	
👔 Start 🍏 🚱 🍕 SakuraMonitor	MacMan HMI 🛛 🔚 OS	 P-P100 HMI 🍋	2 Windows Exp V 🗐 8.rtf			

Click on the modify button to unlock the textbox fields





- 3 Using the application continued
 - 3.2 Setting up the application continued

Next click on the settings tab and fill out your GMAIL account info. This will be the account the application uses to send emails from.

<u>т</u> s.т.м (о). <u>с</u>	and	7% C1	Caps Lock	2014/07/31 12:47:28
AUTO OPERATION TESTCUT	MIN A-	TURRET		
MAIN PROGRAM MAIN PROGRAM	1ir	nch	N	0 (1/5)
<pre>>NOEX VTLIN[1]=3 VTLFN[1]=1 &=2 VTLA2[1]=3 VTLA1[1]=80 NOEX VTLIN[2 @Okuma OSP Alarm Nothe &=2 VTLA2[2] NOEX VTLIN[1 &=2 VTLA2[1] NOEX VTLIN[2 Ø ALARMA Ø ALARMA</pre>	VTLL[1] XA ZA DGGING ABOUT GMAIL ACCOUNT John.doe MAIL PASSWORD *******	-12.1802 0	.0000 -26. .0000 -12. 	.5071 .1802 0.000 A000000 0 0.0000 0 0.0000 0 0 0 0 0 0 0 0 0 0 0 0
🐉 Start 🏽 🍠 🎯 💽 Sakura Monitor 🛚 🗮 MacMan HMI 🛛 🗮 R	ISP-P100 HMI 🔁 2 Windows 🕇 🗒 1	10.rtf - Wor 🦉 Okuma OS	■ < < < < < < < < < < < < < < < < < < <	🔽 🔂 👢 🏷 🖳 12:47 PM

Next check box which alarm class levels you wish to receive emails on and if you want the application to start monitoring at the startup of the application you can check the "run at startup" box

Note: If you want the application to auto start at machine startup please refer to the THINC startup service manual for details





- 3 Using the application continued
 - 3.2 Setting up the application continued

Next click on the main tab and fill out the email account you wish the notification to be sent to along with the subject

T S.T.M (이) 네 다 이 네		Cap Loci	s 2014/07 12:49	
AUTO OPERATION TESTCUT.MIN	A-TURRET		6	0
				y
MAIN PROGRAM	1inch	N	0	
MAIN PROGRAM			(1/5)	
<pre>>NOEX VTLIN[1]=3 VTLFN[1]=1 VTLL[1] &=2 VTLA2[1]=3 VTLA1[1]=80</pre>	XA -26.5071		26.5071	
NOEX VTLIN 2 Okuma DSP Alarm Notifier - 1.0.0.0	ZA -12.1802	0.0000 -	12.1802	
&=2 VTLA2[2] MAIN SETTINGS LOGGING AB	OUT	,	0.000	
NOEX VTLIN[1 LATHE API	001			
&=2 VTLA2[1]		5	TA000000	
NOEX VTLIN[2 EMAIL TO SEND TO help	o@anywhere.com		14000000	
&=2 VTLA2[2]	ma alarm	[^_]		
NOEX VWKK=59		SB	0 05	P
		V	0	
DEF WORK PT LF,LC,[-9		Fr	0.0000	
PT LF, LC, [-9		CLOSE		-
END				
		CLAMP		

After the information is complete click on the save button and a message box will appear stating that the settings have been saved.







3 Using the application continued

3.3 Running the application in monitor mode

After all the settings are complete we can now place the application in monitor mode by clicking on the monitor button. This will minimize the application to the task bar. You can still display the application by navigating to the task bar and clicking on the application

S.T.M S.T.M	া তি তা 🕂	? *7% C**	C1		14/07/31 12:53:05
AUTO OPERATION	TESTCUT.MIN	A-TURRET			
					Q
MAIN PROGRAM		linch	Ν	0	
MAIN PROGRAM				(1/5)	
NOEV NET THE1	=3 VTLFN[1]=1 VTLL[1]	ACT POSIT [DISTANCE TAR	GET	
	-3 VTLA1[1]=80	-26.5071	0.0000 -	-26.5071	
	ZA	-12.1802		-12.1802	
&=2 VTLA2[2]		MONITORIN		0.000	
NOEX VTLIN[1	MAIN SETTINGS LOGGING ABOUT	MONITORING	GON		
&=2 VTLA2[1]	LATHE API				
NOEX VTLIN[2	EMAIL TO SEND TO help@anywt	iere.com		TA000000	
&=2 VTLA2[2]					
NOEX VWKR=39	EMAIL SUBJECT okuma alarm	Ì	SB	0	
& VCHKX=10 V				0	OSE
DEF WORK					
PT LF, LC, [-9			Fr	0.0000	
PT LF, LC, [-9			CLOSE		
END				E DIAMETER	
		CHUCK	CLAMP 00131D	E DIAMETER	•
			11-14		<u>ل</u>

During monitoring if the application encounters a machine alarm that you wish to receive an email about the application will capture the current screen and send you an email with the screenshot attached as an attachment.







3 Using the application continued

3.3 Running the application in monitor mode continued

Below is an example of an email notification received from the application

Green and all diamage in the data of the second data of th	Skuma alarm	M 🙀 ssjpg - IrfanView
Class and the second relative		
Quart. Tell Tell <td>signore A a a a citate famile Done</td> <td>∭ 🚰 🎞 🔜 🗙 X 🐁 🖻 "੭ 🛈 🔍 🗢 🖨 🕼 🕼 🛯 4951 - 💥 🕱</td>	signore A a a a citate famile Done	∭ 🚰 🎞 🔜 🗙 X 🐁 🖻 "੭ 🛈 🔍 🗢 🖨 🕼 🕼 🛯 4951 - 💥 🕱
The index data is index data index data is used in the set of index	lunk - Delete Reply Reply Forward and More - All More - Mark Categorize Follow Translate - Mark Categorize Follow Translate	
To Chromeder Risker S.T.M. Control ACT POSITION TEST.,MIN A-TURRET 2283 JUser reserve code J. OVER LOAD' MAIN PROGRAM 1/// Inch N 2283 JUser reserve code J. OVER LOAD' ACT POSITION TEST.,MIN TEST.,MIN <td< td=""><td></td><td>9</td></td<>		9
Statut diversalities AUTO OPERATION TEST.MIN A-TURKET 2283 JUSH reserve code AUTO OPERATION TEST.MIN A-TURKET 2283 JUSH reserve code Jinch N 2283 JUSH reserve code Linch N VAUND PROGRAM Linch N VAUND VOODT[992]=1 XA -26.5071 O.0000 -26.5071 VOODUT[992]=1 XA -26.5071 O.0000 -26.5071 O.0000 -26.5071 VOODUT[992]=1 XA -26.5071 O.0000 -26.5071 O.0000 -26.5071 O.0000 -22.1802 VOOUT[992]=1 XA -26.5071 O.0000 -20.0000 -20.0000 -20.0000 -20.0000 -20.0000 -20.0000 -20.0000 NO2 SPINDLE M42 STOP TA00000 MO2 SPINDLE M42 STOP TA00000 -20.000 SPINDLE M42 STOP Fr 0.000 -20.000 SPINDLE STOP S O V - S O V - S O V - S O V <td>To: 🖉 Christopher Robson</td> <td>🔼 [] S.T.M [] D 🕂 ? Caps</td>	To: 🖉 Christopher Robson	🔼 [] S.T.M [] D 🕂 ? Caps
2283 JUser reserve code 1 'OVER LOAD' MAIN PROGRAM 1 inch MAIN PROGRAM 1 inch VUACH[1]='OVER LOAD' XA YOUT[992]=1 XA VOOD 0.0000 VOOD 0.0000 VOOD 0.0000 VOOD 0.0000 VOOD -26.5071 ZAB JUser reserve code XA VOOD CAC POSIT DISTANCE TARGET VOOD CAC VOOD 0.0000 VOOD -26.5071 ZAB JUser reserve code XA ACT POSIT DISTANCE TARGET VOOD -26.5071 ZAB JUser reserve code VA VOOD -26.5071 ZAB JUSER reserve code VA VOOD -26.5071 ZAB JUSER reserve code VA VOOD -26.5071 ZAB JUSER reserve code and endersk update and endersk VA V V VOOD -27.1802 VOOD -27.1802 VOOD -27.1802 VOOD -27.1802 <		
Zd8 J UM PREVIX Code 1inch N MAIN PROGRAM (1/ IVUACN[1]='OVER LOAD' ACT POSIT DISTANCE TARGET XA -26.5071 0.0000 -26.5071 XA -26.5071 0.0000 -12.1802 VDOUT[992]=1 XA -26.5071 0.0000 M02 SPINDLE M42 STOP CA 0.0000 0.0000 -12.1802 CD 335.0 SB S 0 V CD 335.0 SB S 0 V Click on a plots to set social inducks updates and uncillagues in Dutios. Click here to add induceds. Click on a plots to set social inducks updates and uncillagues in Dutios. Click here to add induceds. MAIN ACT_POST LOAD ANIMATE PRG_OPER ENLARGE ON/OFF ON/OFF ON/OFF ON/OFF ON/OFF ON/OFF DISTANCE	📴 Message 🇍 🗍 Sijog (113 KB)	
MAIN PROGRAM (1/ YUJACM[1]='OVER LOAD' XA YUJACM[1]='OVER LOAD' YUJACM[1]='OVER LOAD' YUJACM[1]='OVER LOAD' YUJACM[1]='OVER LOAD'<	2288 3 User reserve code	
Cick on a photo is set social induced: update and analoges in Oxfood. Cick here is add induceds. Cick on a photo is set secial induced: update and activity update of your colleagues in Oxfood. Cick here is add induceds. Output MAIN ACT_POSIT Distance Cick on a photo is set secial induced: update and activity update of your colleagues in Oxfood. Cick here is add induceds. Image: Cick on a photo is set secial induced: update and activity update of your colleagues in Oxfood. Cick here is add induceds. Image: Cick on a photo is set secial induced: update and activity update of your colleagues in Oxfood. Cick here is add induceds. Image: Cick on a photo is set secial induced: update and activity update of your colleagues in Oxfood. Cick here is add induceds. Image: Cick on a photo is set secial induced: update and activity update of your colleagues in Oxfood. Cick here is add induceds. Image: Cick on a photo is set secial induced: update and activity update of your colleagues in Oxfood. Cick here is add induceds. Image: Cick on a photo is set secial induced: update and activity update of your colleagues in Oxfood. Cick here is add induceds. Image: Cick on a photo is set secial induced: update adjust update of your colleagues in Oxfood. Cick here is add induceds. Image: Cick on a photo is set secial induced. Image: Cick on a photo is set secial induced. Image: Cick on a photo is set secial induced. Image: Cick on a phot		
Click on a ploto to see social indexekt update and analy update of your callenges in Duttock. Click here to add indexeds. Click on a ploto to see social indexekt update and activity update of your callenges in Duttock. Click here to add indexeds. Image: Click on a ploto to see social indexekt update and activity update of your callenges in Duttock. Click here to add indexeds. Image: Click on a ploto to see social indexekt update and activity update of your callenges in Duttock. Click here to add indexeds. Image: Click on a ploto to see social indexekt update and activity update of your callenges in Duttock. Click here to add indexeds. Image: Click on a ploto to see social indexekt update and activity update of your callenges in Duttock. Click here to add indexeds. Image: Click on a ploto to see social indexekt update and activity update of your callenges in Duttock. Click here to add indexeds. Image: Click on a ploto to see social indexekt update and activity update of your callenges in Duttock. Click here to add indexeds. Image: Click on a ploto to see social indexekt update and activity update of your callenges in Duttock. Click here to add indexeds. Image: Click on a ploto to see social indexekt update and activity update of your callenges in Duttock. Click here to add indexeds. Image: Click on a ploto to see social indexekt update and activity update of your callenges in Duttock. Click here to add indexeds. Image: Click on a ploto to see social indexekt update of your callenges in Duttock. Click here to add indexeds. Image: Click on a ploto to see social indexekt update of you		
>vDout[992]=1 ZA -12.1302 0.0000 -20.3071 MO2 SPINDLE M42 STOP TA00000 MAXIS M STOP CD 335.0 SB Commet to acid indexity update and antity update of your collegues in Outlock. Click here to add indexids. FP 0.000 Concert to acid indexids to they update and antity update of your collegues in Outlock. Click here to add indexids. MAIN ACT_POSI LOAD ANIMATE PROGRAM QUICK NC OPR. DISPLA* PRG_OPER ENLARGE ON/OFF ON/OFF ON/OFF EDIT MONITOR CHANGI		*VUACM[1]='OVER_LOAD'
Cick on a ploto to se social network update of your cellegare in Dublok. Cick here to add intervals. Cick on a ploto to se social network update of your cellegare in Dublok. Cick here to add intervals. Image: Conset to acid intervals.		XA -20.3071 0.0000 -20.3071
MO2 SPINDLE M42 STOP TA00000 M AXIS M STOP TA00000 M AXIS M STOP TA00000 M AXIS M STOP TA00000 CD 335.0 SB S V CD 335.0 V S V CD 335.0 V S V CD 335.0 V S V Chick on a ploto to se social releases to the purple plotos and activity update of your callengues in Dubtosk. Click here to add relevades. MAIN Chick on a ploto to se social relevade to diverseds. Image: Second 277 Byrmal.com Image: Second 277 Byrmal.com Image: Second 277 Byrmal.com ON/OFF ON/OFF OI Image: Second 277 Byrmal.com Image: Second 277		ZA -12.1802 0.0000 -12.1802
Cick on a ploto to see solid inducks update of your calegore in Duttok. Cick here to add induceds. Cick on a ploto to see solid inducks update of your calegore in Duttok. Cick here to add induceds. Image: Concert to social inducks update of your calegore in Duttok. Cick here to add induceds. Image: Concert to social induceds update and achievy update of your calegore in Duttok. Cick here to add induceds. Image: Concert to social induceds update and achievy update of your calegore in Duttok. Cick here to add induceds. Image: Concert to social induceds update and achievy update of your calegore in Duttok. Cick here to add induceds. Image: Concert to social induceds update and achievy update of your calegore in Duttok. Cick here to add induceds. Image: Concert to social induceds update and achievy update of your calegore in Duttok. Cick here to add induceds. Image: Concert to social induceds update and achievy update of your calegore in Duttok. Cick here to add induceds. Image: Concert to social induceds update and achievy update of your calegore in Duttok. Cick here to add induceds. Image: Concert to social induceds update of your calegore in Duttok. Cick here to add induceds. Image: Concert to social induceds update and achievy update of your calegore in Duttok. Cick here to add induceds. Image: Concert to social induceds update of your calegore in Duttok. Cick here to add induceds. Image: Concert to social induceds update of your calegore in Duttok. Cick here to add induceds. Image: Concert to social induceds upda		CA 0.000 0.000 0.000
Cick on a ploto to see solid inducks update of your calegore in Duttok. Cick here to add induceds. Cick on a ploto to see solid inducks update of your calegore in Duttok. Cick here to add induceds. Image: Concert to social inducks update of your calegore in Duttok. Cick here to add induceds. Image: Concert to social induceds update and achievy update of your calegore in Duttok. Cick here to add induceds. Image: Concert to social induceds update and achievy update of your calegore in Duttok. Cick here to add induceds. Image: Concert to social induceds update and achievy update of your calegore in Duttok. Cick here to add induceds. Image: Concert to social induceds update and achievy update of your calegore in Duttok. Cick here to add induceds. Image: Concert to social induceds update and achievy update of your calegore in Duttok. Cick here to add induceds. Image: Concert to social induceds update and achievy update of your calegore in Duttok. Cick here to add induceds. Image: Concert to social induceds update and achievy update of your calegore in Duttok. Cick here to add induceds. Image: Concert to social induceds update of your calegore in Duttok. Cick here to add induceds. Image: Concert to social induceds update and achievy update of your calegore in Duttok. Cick here to add induceds. Image: Concert to social induceds update of your calegore in Duttok. Cick here to add induceds. Image: Concert to social induceds update of your calegore in Duttok. Cick here to add induceds. Image: Concert to social induceds upda		M02
Cick on a ploto to see solid inducks update of your calegore in Duttok. Cick here to add induceds. Cick on a ploto to see solid inducks update of your calegore in Duttok. Cick here to add induceds. Open Concert to social induceds update and achievy update of your calegore in Duttok. Cick here to add induceds. Image: Concert to social induceds update and achievy update of your calegore in Duttok. Cick here to add induceds. Image: Concert to social induceds update and achievy update of your calegore in Duttok. Cick here to add induceds. Image: Concert to social induceds update and achievy update of your calegore in Duttok. Cick here to add induceds. Image: Concert to social induceds update and achievy update of your calegore in Duttok. Cick here to add induceds. Image: Concert to social induceds update and achievy update of your calegore in Duttok. Cick here to add induceds. Image: Concert to social induceds update and achievy update of your calegore in Duttok. Cick here to add induceds. Image: Concert to social induceds update and achievy update of your calegore in Duttok. Cick here to add induceds. Image: Concert to social induceds update of your calegore in Duttok. Cick here to add induceds. Image: Concert to social induceds update of your calegore in Duttok. Cick here to add induceds. Image: Concert to social induceds update of your calegore in Duttok. Cick here to add induceds. Image: Concert to social induced update of your calegore in Duttok. Cick here to add induceds. Image: Concert to social induced update of your calegore in Duttok. Cick here to add induceds. Image: Concert		
CL date on a photo to see social network updates and analy updates of your callengues in Dublock. Click here to add intervorks. Click on a photo to see social network updates and analy updates of your callengues in Dublock. Click here to add intervorks. Concert to social network updates of your callengues in Dublock. Click here to add intervorks. MAIN ACT_POST LOAD ANIMATE PROGRAM QUICK NC OPR. DISPLA' PRG_OPER ENLARGE ON/OFF ON/OFF EDIT MONITOR CHANGI		SPINDLE M42 STOP TA0000
Cick on a photo to see social network updates and annu messages from this person. Concert to social intervork updates and annu messages from this person. Concert to social intervork updates of your collegares in Dubtock. Cick here to add intervorks. Image: Concert to social intervork updates of your collegares in Dubtock. Cick here to add intervorks. Image: Concert to social intervork updates of your collegares in Dubtock. Cick here to add intervorks. Image: Concert to social intervork updates of your collegares in Dubtock. Cick here to add intervorks. Image: Concert to social intervorks. Image: Concoccert to social intervorks. <td< td=""><td></td><td>M AXIS M STOP</td></td<>		M AXIS M STOP
Cick on a photo to see social network updates and annu messages from this person. Concert to social intervork updates and annu messages from this person. Concert to social intervork updates of your collegares in Dubtock. Cick here to add intervorks. Image: Concert to social intervork updates of your collegares in Dubtock. Cick here to add intervorks. Image: Concert to social intervork updates of your collegares in Dubtock. Cick here to add intervorks. Image: Concert to social intervork updates of your collegares in Dubtock. Cick here to add intervorks. Image: Concert to social intervorks. Image: Concoccert to social intervorks. <td< td=""><td></td><td>CD 335.0 SB</td></td<>		CD 335.0 SB
Click on a photo to see social network updates and enail messages from this person. Context to accula industria to show purples photos and activity updates of your colleagues in Duttock. Click here to add industrials. Context to accula industrials to show purples photos and activity updates of your colleagues in Duttock. Click here to add industrials.		
Chuck CLAMP OUTSIDE DIAMETER Chuck CLAMP OUTSIDE DIAMETER Chuck Clamper profer photos and activity updates and act		S U V
Click on a photo to see social network updates and enal messages from this person. Connect to social network updates and excitive updates of your colleagues in Duttock. Click here to add networks. Descent to social network updates and excitive updates of your colleagues in Duttock. Click here to add networks. Descent to social network updates and excitive updates of your colleagues in Duttock. Click here to add networks. Descent to social network updates and excitive updates and excitive updates of your colleagues in Duttock. Click here to add networks. Descent to social network updates and excitive updates of your colleagues in Duttock. Click here to add networks. Descent to social network updates and excitive updates of your colleagues in Duttock. Click here to add networks. Descent to social network updates and excitive updates of your colleagues in Duttock. Click here to add networks. Descent to social network updates and excitive updates of your colleagues in Duttock. Click here to add networks. Descent to social network updates and excitive updates of your colleagues in Duttock. Click here to add networks. Descent to social network updates and excitive updates of your colleagues in Duttock. Click here to add networks. Descent to social network updates and excitive updates of your colleagues in Duttock. Click here to add networks. Descent to social network updates and excitive updates of your colleagues in Duttock. Click here to add networks. Descent to social network updates and excitive updates of your colleagues in Duttock. Click here to add networks. Descent to social network updates and excitive updates of your colleagues in Duttock. Click here to add networks. Descent to social network updates and excitive updates of your colleagues in Duttock. Click here to add networks. Descent to social network updates and excitive updates of your colleagues in Duttock. Click here to add networks. Descent to social network updates and excitive updates of your colleagues in Duttock. Click here to a		Fr 0.00
Click on a photo to see social network updates and enal messages from this person. Connect to social network updates and excitive updates of your colleagues in Duttock. Click here to add networks. Descent to social network updates and excitive updates of your colleagues in Duttock. Click here to add networks. Descent to social network updates and excitive updates of your colleagues in Duttock. Click here to add networks. Descent to social network updates and excitive updates and excitive updates of your colleagues in Duttock. Click here to add networks. Descent to social network updates and excitive updates of your colleagues in Duttock. Click here to add networks. Descent to social network updates and excitive updates of your colleagues in Duttock. Click here to add networks. Descent to social network updates and excitive updates of your colleagues in Duttock. Click here to add networks. Descent to social network updates and excitive updates of your colleagues in Duttock. Click here to add networks. Descent to social network updates and excitive updates of your colleagues in Duttock. Click here to add networks. Descent to social network updates and excitive updates of your colleagues in Duttock. Click here to add networks. Descent to social network updates and excitive updates of your colleagues in Duttock. Click here to add networks. Descent to social network updates and excitive updates of your colleagues in Duttock. Click here to add networks. Descent to social network updates and excitive updates of your colleagues in Duttock. Click here to add networks. Descent to social network updates and excitive updates of your colleagues in Duttock. Click here to add networks. Descent to social network updates and excitive updates of your colleagues in Duttock. Click here to add networks. Descent to social network updates and excitive updates of your colleagues in Duttock. Click here to add networks. Descent to social network updates and excitive updates of your colleagues in Duttock. Click here to a		
Click on a photo to see social network updates and enal messages from this person. Connect to social network updates and excitive updates of your colleagues in Duttock. Click here to add networks. Descent to social network updates and excitive updates of your colleagues in Duttock. Click here to add networks. Descent to social network updates and excitive updates of your colleagues in Duttock. Click here to add networks. Descent to social network updates and excitive updates and excitive updates of your colleagues in Duttock. Click here to add networks. Descent to social network updates and excitive updates of your colleagues in Duttock. Click here to add networks. Descent to social network updates and excitive updates of your colleagues in Duttock. Click here to add networks. Descent to social network updates and excitive updates of your colleagues in Duttock. Click here to add networks. Descent to social network updates and excitive updates of your colleagues in Duttock. Click here to add networks. Descent to social network updates and excitive updates of your colleagues in Duttock. Click here to add networks. Descent to social network updates and excitive updates of your colleagues in Duttock. Click here to add networks. Descent to social network updates and excitive updates of your colleagues in Duttock. Click here to add networks. Descent to social network updates and excitive updates of your colleagues in Duttock. Click here to add networks. Descent to social network updates and excitive updates of your colleagues in Duttock. Click here to add networks. Descent to social network updates and excitive updates of your colleagues in Duttock. Click here to add networks. Descent to social network updates and excitive updates of your colleagues in Duttock. Click here to add networks. Descent to social network updates and excitive updates of your colleagues in Duttock. Click here to add networks. Descent to social network updates and excitive updates of your colleagues in Duttock. Click here to a		
Contract to social networks to show purfile photos and activity updates of your callesgues in Outlook. Click here to add networks. Image: Contract to social networks to show purfile photos and activity updates of your callesgues in Outlook. Click here to add networks. Image: Contract to social networks to show purfile photos and activity updates of your callesgues in Outlook. Click here to add networks. Image: Contract to social networks to show purfile photos and activity updates of your callesgues in Outlook. Click here to add networks. Image: Contract to social networks to show purfile photos and activity updates of your callesgues in Outlook. Click here to add networks. Image: Contract to social networks to show purfile photos and activity updates of your callesgues in Outlook. Click here to add networks. Image: Contract to social networks		CHUCK CLAMP OUTSIDE DIAMET
Contract to social networks to show putfile photos and activity updates of your callesgues in Outbook. Click here to add networks. Image: Contract to social networks to show putfile photos and activity updates of your callesgues in Outbook. Click here to add networks. Image: Contract to social networks to show putfile photos and activity updates of your callesgues in Outbook. Click here to add networks. Image: Contract to social networks to show putfile photos and activity updates of your callesgues in Outbook. Click here to add networks. Image: Contract to social networks to show putfile photos and activity updates of your callesgues in Outbook. Click here to add networks. Image: Contract to social networks to show putfile photos and activity updates of your callesgues in Outbook. Click here to add networks. Image: Contract to social networks	n 1976 - La calada la característica da cala cala cana fora del cana d	
Image: State of the state o		
crebice1277@gmail.com Christopher Relson	and a series in the series provide and a series provide and a series of your consequence of your consequen	
		PRG_OPER ENLARGE ON/OFF ON/OFF EDIT MONITOR CHAN
Applications Engineer Mu	crosson1277@gmail.com Chistopher Rosson Applications Engineer M	<







- 3 Using the application continued
 - 3.4 Stopping and closing the application

To stop the application monitoring simply click on the stop button or to close the application simply click on the close button

		S.T.M	I	0	H <u>T</u> -I	?	C1	Caps Lock	2014/07/31 12:54:37
AUTC	OPERATI	ON	TEST	.MIN		A-TURRET			
2288	ALARM-B	User	reserv	e code	1 'OVER	LOAD '			
MAIN	PROGRAM	I				1inch		N	1
MAI	N PROGRAM	И							(1/5)
		OVER 1	240			ACT POSIT	DISTANCE	TARGET	
	JACM[1]='		JAD		XA	-26.507	1 0.0000	-26.50	71
2 VL	001[332]		Without a Mark		ZA	-12.180			02
				Notifier - 1.0.0.			-DX	0.0	000
м	12	MAIN	SETTING	SS LOGGIN	G ABOUT	MONITOR	OFF		
		LAT	HE API					-	
			EMAIL T	O SEND TO	help@anywh	ere com			00000
					Interior and the			5	
			EMA	LSUBJECT	okuma alarm			SB	0
								2000) OSP
								V	0
								Fr 0	.0000
			M		SAVE M		CLOSE		
					one			TSIDE DIA	
1						CHUCK	CLAMP	ISIDE DIA	
					,				





- 3 Using the application continued
 - 3.5 Errors and logging

All application errors and events are tracked and logged. You can view the running log by simply clicking on the log tab. You can also view the history of logs by navigating to the application's root directory and clicking on the log error.txt file

