NIKON METROLOGY | VISION BEYOND PRECISION





WELCOME!

Introducing InSight L100

Alex Lucas,

Sales Development Manager

Today's Agenda

Benefits of Laser Scanning

Nikon Metrology's CMM Scanning Portfolio

The All New InSight L100


L100 in Action – Turbine Blade Demonstration

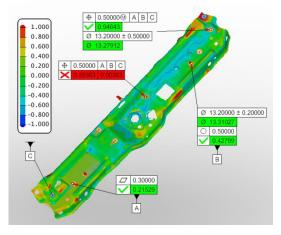
Laser Scanning Accuracy

L100 in Action – Sheet Metal Demonstration

Questions & Answers










Benefits of Laser scanning





Better insights in deviations earlier




Facilitate communication with other parties



Increase inspection productivity



Reduce expenses





Correctly measure soft and fragile components

CMM Scanner Portfolio – The Market Leader





InSight L100

The latest generation of Nikon Metrology CMM Scanning technology and a direct replacement for older LC60Dx scanners. The L100 offers unparalleled productivity and accuracy for nearly any application



LC15Dx

The only CMM laser scanner offering accuracy comparable to a touchprobe. Designed for small and detailed parts with tight tolerances.



LC60Dx

The entry-level model in the LC line scanner range. Based on an older generation platform, the LC60Dx offers excellent performance on a variety of parts and materials but it's productivity and accuracy lag



XC65Dx & XC65Dx-LS

The ultimate scanner for feature inspection. The multi-laser line scanner captures features, edges and freeform surfaces in a single scan. The long stand-off version is optimized for deep pockets and hard-to-reach areas

InSight L100 Key Features






L100 Demonstration – Turbine Blade Scanning





L100 Demonstration – Turbine Blade Scanning





CMM Scanner Probing Error

What is Probing Error?

Probing error determines the level of uncertainty expected when measuring form using a single probe head position.

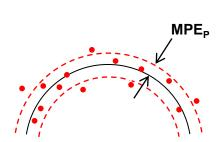
How is Probing Error Calculated?

- Measure a ceramic sphere using a single probe head position.
- Use the point cloud data to fit a sphere.
- The single sigma value of the sphere fit is the probing error.

	L100	LC15Dx	LC60Dx	XC65Dx	XC65Dx-LS
MPE _P	6.5	1.9	9.0	12.0	15.0

Values in µm, 1 sigma









CMM Scanner Multi-Stylus Test

Nikon

What is the Multi-Stylus Test?

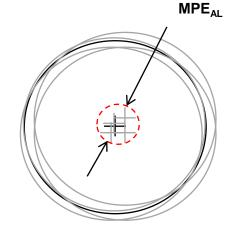
The multi-stylus test determines the level of uncertainty expected when measuring location using multiple probe head positions.

How is the Multi-Stylus Test Performed?

- Measure the same ceramic sphere using five different probe head positions.
- The 3D deviation between all 5 sphere centers is the Multi-Stylus Error

	L100	LC15Dx	LC60Dx	XC65Dx	XC65Dx-LS
MPE _{al}	6.0	3.9	9.0	12.0	15.0










Access



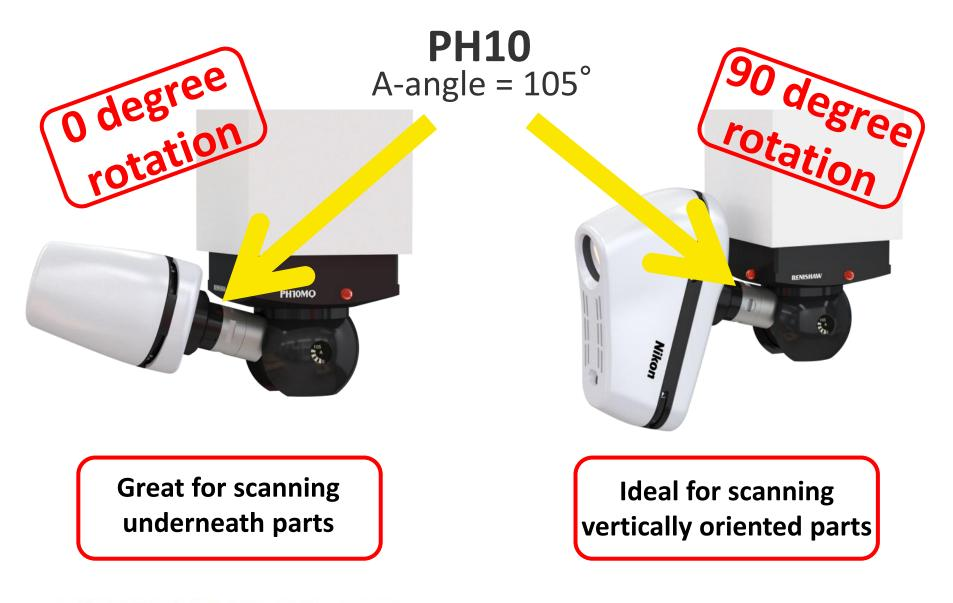
L100 Demonstration – Sheet Metal Inspection






Better Accessibility for Difficult to Reach Areas





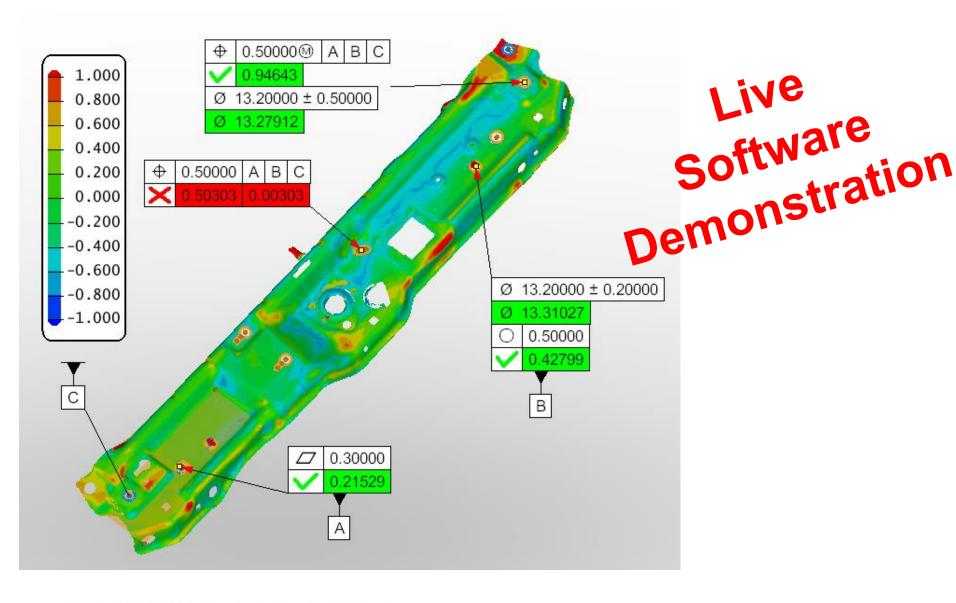
L100 Demonstration – Sheet Metal Inspection





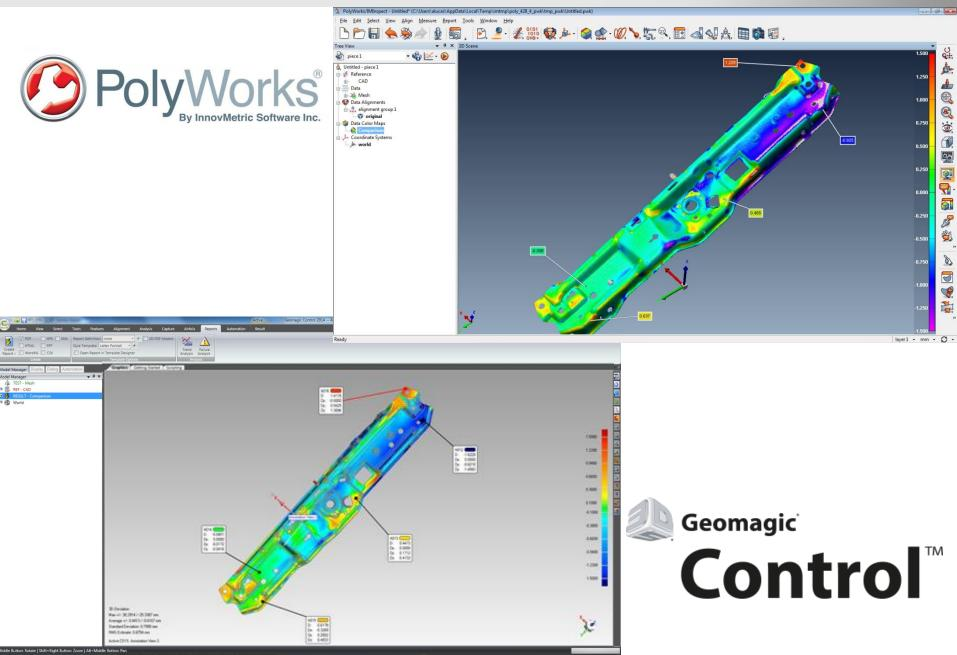
L100 Demonstration – Sheet Metal Inspection





Software Compatibility





InSight L100 In Summary





Most productive laser line scanner ...

... without compromising on accuracy

Market leading material handling

Excellent part accessibility

Simple programming

NIKON METROLOGY | VISION BEYOND PRECISION



Thank you for attending!

Introducing the all new InSight L100

Alex Lucas, Sales Development Manager

Phone: 800-552-6684 Email: sales.nm-us@nikon.com Web: nikonmetrology.com

