

GRADE

PK_1

Includes 88

Flash Cards!

C

green

Alphabet, Colors, Numbers, and Shapes

Master Early Learning Skills!

Perfect for Home and School!

A Kelley Wingate Publication

blue

Alphabet, Colors, Numbers, and Shapes

Alphabet

Recognizing the Letters Aa......4 Recognizing the Letters Bb.....5 Recognizing the Letters Dd7 Recognizing the Letters Ee......8 Recognizing the Letters Ff......9 Recognizing the Letters Gg10 Recognizing the Letters Hh 11 Recognizing the Letters li12 Recognizing the Letters Jj13 Recognizing the Letters Kk14 Recognizing the Letters Ll......15 Recognizing the Letters Mm16 Recognizing the Letters Nn17 Recognizing the Letters Oo18 Recognizing the Letters Pp......19 Recognizing the Letters Qg 20 Recognizing the Letters Rr......21 Recognizing the Letters Uu......24 Recognizing the Letters Ww......26 Recognizing the Letters Xx......27 Recognizing the Letters Zz 29 Writing the Alphabet......31 Writing the Letters a-h......32 Writing the Letters i-p......33 Writing the Letters q-z 34 Writing the Letters A-H......35 Writing the Letters I-P...... 36 Writing the Letters Q-Z......37 **Recognizing Lowercase Letters ...38 Recognizing Uppercase Letters...39** Dot-to-Dot Lowercase Alphabet 40 Dot-to-Dot Uppercase Alphabet41 **Recognizing Beginning Sounds ...42 Recognizing Beginning Letters.....44**

Table of Contents

Colors	
Learning the Color Red	46
Learning the Color Blue	48
Learning the Color Orange	50
Learning the Color Yellow	52
Learning the Color Green	54
Learning the Color Brown	56
Learning the Color Black	58
Learning the Color Gray	60
Learning the Color Purple	62
Learning the Color Pink	64
Reviewing Colors	66
Reading Color Words	70

Numbers

Recognizing the Number 1.....74 Recognizing the Number 2......75 Recognizing the Number 3......76 Recognizing the Number 4..........77 Recognizing the Number 5......78 Recognizing the Number 6.....79 Recognizing the Number 7 80 Recognizing the Number 8......81 Recognizing the Number 9......82 Recognizing the Number 10...... 83 Matching Numerals to Number Words......84 Recognizing Number Words 85 Counting Numbers 1-587 Counting Numbers 6–10......93 Counting Numbers 1–10 98 Writing Numbers 1-5 100 Writing Numbers 6-10..... 101 Ordering Numbers...... 102 Sums through 5..... 103 Sums through 10..... 105

Shapes

Recognizing a Circle and	
Writing Its Name	107
Tracing Circles	108
Recognizing Circles	109
Recognizing a Square and	
Writing Its Name	111


Recognizing Squares	113
Recognizing a Rectangle and	
Writing Its Name	115
Tracing Rectangles	116
Recognizing Rectangles	117
Recognizing a Triangle and	
Writing Its Name	119
Tracing Triangles	120
Recognizing Triangles	121
Recognizing Shapes	123
Reviewing Shapes	127

Tracing Squares112

© 2009, Carson-Dellosa Publishing Company, Inc., Greensboro, North Carolina 27425. The purchase of this material entitles the buyer to reproduce worksheets and activities for classroom use only—not for commercial resale. Reproduction of these materials for an entire school or district is prohibited. No part of this book may be reproduced (except as noted above), stored in a retrieval system, or transmitted in any form or by any means (mechanically, electronically, recording, etc.) without the prior written consent of Carson-Dellosa Publishing Co., Inc.

Printed in the USA • All rights reserved.

Ideas for How to Use This Book




This book was developed to help children master basic early learning skills. These skills form the foundation for learning. The stronger their foundation in the basics, the easier children will be able to progress through more challenging tasks.

All children learn at their own rate; therefore, introduce concepts to children when developmentally appropriate. In addition, provide opportunities for hands-on learning to reinforce the skills covered within the activity pages.

At the back of this book are removable flash cards to use for basic skill practice and enrichment activities. Pull the flash cards out and cut them apart.


The following are just a few ideas for how to use these flash cards. It is recommended that you begin each activity using only a few cards. Gradually introduce cards as children become more proficient. It is also suggested that you repeat these activities with children.


- Using the 26 uppercase alphabet cards, have children place the cards in alphabetical order. Guide them to say each letter. Remove some of the letters and have children replace the missing letters.
- Work with children to match each of the 26 lowercase alphabet cards with the correct uppercase alphabet card. Discuss similarities and differences between each set of letters.
 Encourage children to look at the images on the back of each card. Discuss the beginning sound and other words that start with the same sound.



Ideas for How to Use This Book

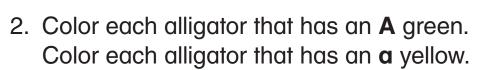
- Using the numeral flash cards, have children put the numerals in order. Encourage them to match the number word flash cards to the correct numeral flash cards. Provide objects such as leaves, large pasta, or craft sticks for children to count. Have them make groups of objects to match each number. Work with children to use words such as *more* and *less* to describe the groups.
- Set out groups of objects and have children count them. Then, have them place the correct number card and number word card next to each group. Ask what the number would be if you added a certain number of objects to the group. Model adding that number of objects to the group and then counting the new group of objects to check the answer. Repeat this activity by adding different amounts of objects to the groups.
- Have children trace the numbers and letters on the numeral and letter flash cards with their fingers. After doing this a few times, encourage them to write a matching numeral or letter on a sheet of paper.
- Discuss shapes with children by looking at the two sets of shape flash cards. Encourage them to find similarities and differences between the shapes. Ask them to find objects around the room that are the same shapes.
- Invite children to name the colors found on the colorful shape flash cards. Ask them to match the color words to the correct colorful shape card. Play a game where you show a color word card to them. They should search for objects around the room that are the same color.

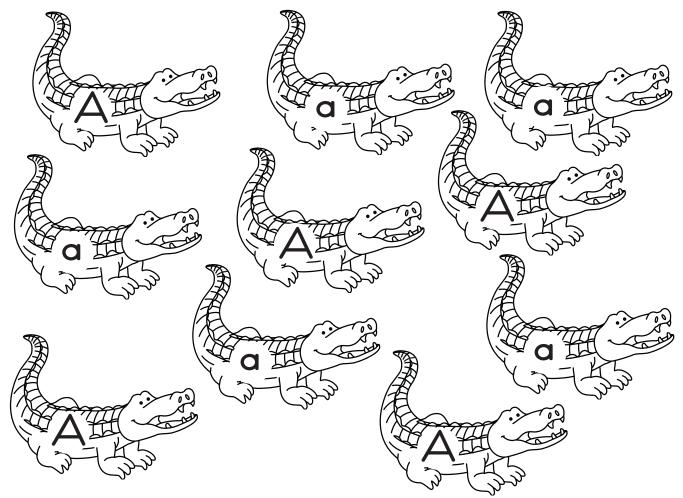




Recognizing the Letters Aa

I. Trace the uppercase $\boldsymbol{\mathsf{A}}$ and the lowercase $\boldsymbol{\mathsf{a}}$ with your pencil.



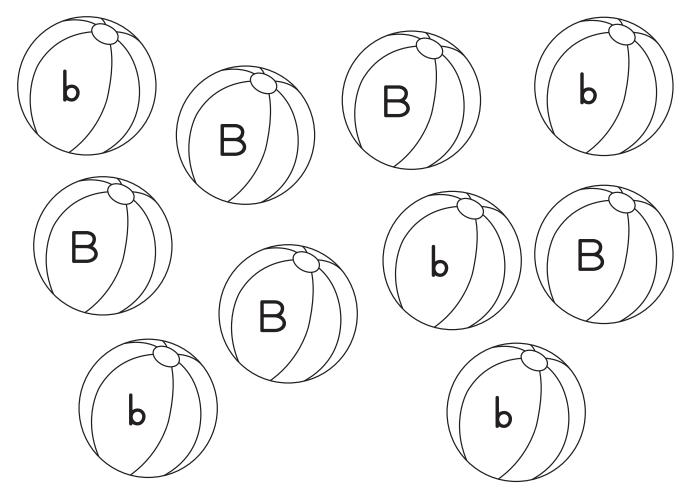


Recognizing the Letters Bb

I. Trace the uppercase ${\bf B}$ and the lowercase ${\bf b}$ with your pencil.

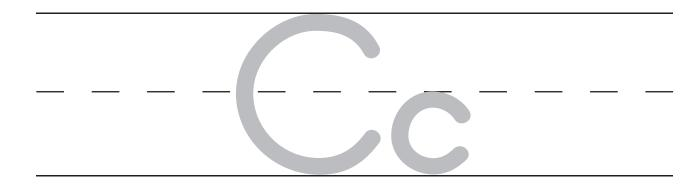


Color each ball that has a **B** red.
Color each ball that has a **b** orange.




Recognizing the Letters Cc

I. Trace the uppercase ${\bm C}$ and the lowercase ${\bm c}$ with your pencil.

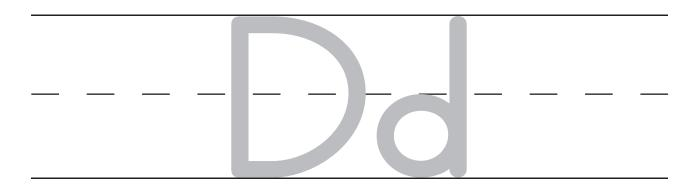


Color each cat that has a C brown.
Color each cat that has a c black.




Recognizing the Letters Dd

I. Trace the uppercase **D** and the lowercase **d** with your pencil.




2. Color each dog if it has a **D** or **d**.

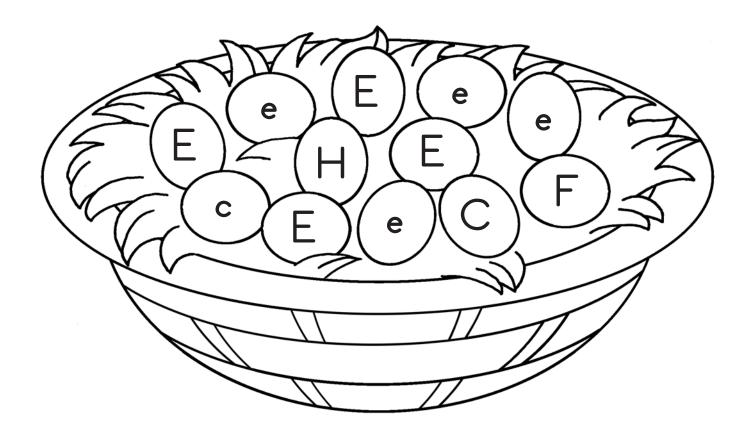


Recognizing the Letters Ee

I. Trace the uppercase ${\bf E}$ and the lowercase ${\bf e}$ with your pencil.



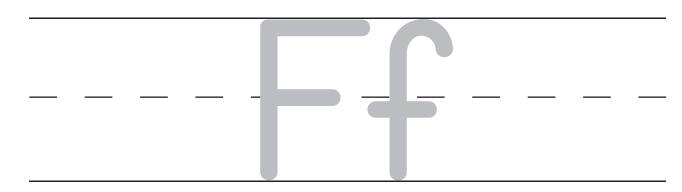
2. Find all of the eggs with **E** or **e**. Color them brown.



Recognizing the Letters Ff

I. Trace the uppercase **F** and the lowercase **f** with your pencil.

.




2. Circle the letters that are the same as the first letter in each row.

F	E	F	F	D	E	F	F
f	f	b	f	f	I	f	Р
F	F	F	Κ	L	F	F	F
f	h	f	f	f	е	f	f

Recognizing the Letters Gg

I. Trace the uppercase **G** and the lowercase **g** with your pencil.

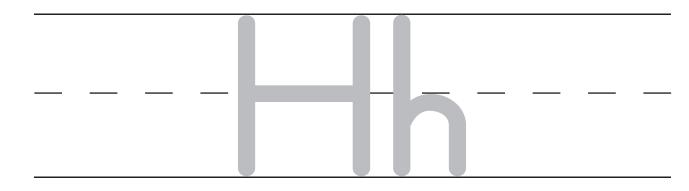


2. Circle the letters that are the same as the first letter in each row.

G	D	G	0	G	G	D	G
g	g	g	р	b	g	0	g
G	R	G	G	G	С	G	G
g	g	j	g	9	р	g	g

Recognizing the Letters Hh

I. Trace the uppercase ${\bf H}$ and the lowercase ${\bf h}$ with your pencil.



Color each heart red if it has an H.
Color each heart blue if it has an h.

