

Amcil Limited ABN 57 073 990 735 Level 21, 101 Collins St Melbourne VIC 3000 T 03 9650 9911 F 03 9650 9100 invest@amcil.com.au amcil.com.au

26 August 2020

The Manager ASX Market Announcements Australian Securities Exchange Exchange Centre Level 4 20 Bridge Street Sydney NSW 2000

Electronic Lodgement

AMCIL Limited Statutory Annual Report, Annual Shareholder Review, Notice of Meeting and Proxy Form

Dear Sir / Madam

Please find attached the 2020 Statutory Annual Report, Annual Shareholder Review and Annual General Meeting Documentation being sent to shareholders.

Yours faithfully

Matthew Rowe Company Secretary

Authorised by the Company Secretary.



Annual Report 2020



A Focused Portfolio of Australian Equities

Contents

2 DIRECTORS' REPORT

- 2 5 Year Summary
- 3 About the Company
- 4 Review of Operations and Activities
- 11 Top 20 Investments
- 12 Board Members
- 15 Senior Executives
- 16 Remuneration Report
- 18 Non-audit Services
- 19 Auditor's Independence Declaration

20 FINANCIAL STATEMENTS

- 21 Income Statement
- 22 Statement of Comprehensive Income
- 23 Balance Sheet
- 24 Statement of Changes in Equity
- 26 Cash Flow Statement

27 NOTES TO THE FINANCIAL STATEMENTS

- 27 A. Understanding AMCIL's Financial Performance
- 30 B. Costs, Tax and Risk
- 34 C. Unrecognised Items
- 35 D. Balance Sheet Reconciliations
- 37 E. Income Statement Reconciliations
- 38 F. Further Information

40 DIRECTORS' DECLARATION

41 INDEPENDENT AUDIT REPORT

46 OTHER INFORMATION

- 46 Information About Shareholders
- 46 Major Shareholders
- 47 Substantial Shareholders
- 47 Transactions in Securities
- 48 Holdings of Securities
- 50 Major Transactions in the Investment Portfolio
- 50 Sub-underwriting
- 51 Share Capital Changes
- 52 Company Particulars
- 53 Shareholder Information

AMCIL MANAGES A FOCUSED PORTFOLIO COVERING LARGE AND SMALL COMPANIES IN THE AUSTRALIAN EQUITY MARKET. AS A RESULT, SMALL COMPANIES BY MARKET SIZE CAN HAVE AN EQUALLY IMPORTANT IMPACT ON PORTFOLIO RETURNS AS LARGER COMPANIES IN THE AUSTRALIAN MARKET.

Year in Summary

	2020	
Profit for the Year	\$6.0m	Down 15% from 2019
Total Fully Franked Dividend	2.5¢	7 cents total in 2019 including 3.5 cent special and interim dividend
Total Portfolio Return	7.6% Including franking*	S&P/ASX 200 Accumulation Index including franking* -6.6%
Total Shareholder Return	13.0%	Share price plus dividend including franking*
Management Expense Ratio	0.66%	0.72% in 2019
Total Portfolio	\$278.8m	Including cash at 30 June \$266.2 million in 2019

* Assumes a shareholder can take full advantage of the franking credits.

DIRECTORS' REPORT

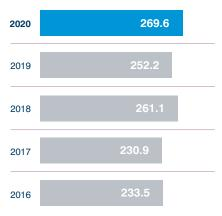
5 Year Summary

Profit After Tax (\$ Million)



Net Profit Per Share (Cents) 2020 2.2 2019 2.60 2018 2.39 2017 2.09 2016 3.10

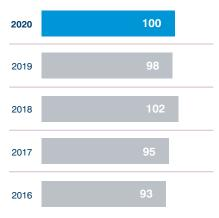
Investments at Market Value (\$ Million)^(d)



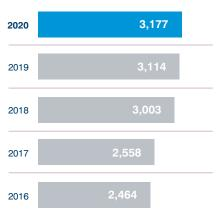
Dividends Per Share (Cents)^(a)



Net Asset Backing Per Share (Cents)^(c)



Number of Shareholders (30 June)



Notes

(a) 2019 final dividend carried 4.29 cents attributable 'LIC gain' per share, 2019 interim: 1.43 cents, 2018: 2.76 cents, 2017: 2.1 cents, 2016: nil.

(b) Includes 3.5 cents dividend paid in February 2019.

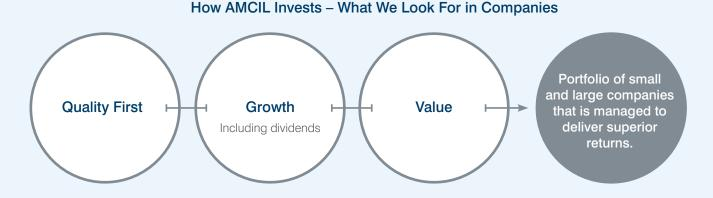
(c) Net asset backing per share based on year-end data before the provision for the final (and where applicable, special) dividend. The figures do not include a provision for capital gains tax that would apply if all securities held as non-current investments had been sold at balance date as Directors do not intend to dispose of the portfolio.

(d) Excludes cash.

About the Company

AMCIL manages a focused portfolio covering large and small companies in the Australian equity market. As a result, small companies by market size can have an equally important impact on portfolio returns as larger companies in the Australian market.





We seek to create a diversified portfolio of quality companies which are likely to sustainably grow their earnings and dividends over a medium to long term timeframe.

Our assessment of quality includes criteria such as the board and management, financial position, pricing power as well as some key financial metrics such as return on capital employed, return on equity, the level of gearing in the balance sheet, margins and free cash flow. The structure of the industry and a company's competitive position in its industry are also important indicators of quality. Linked to this assessment of quality is the ability of companies to grow earnings over time, which ultimately should produce good dividend and capital growth.

As a long term investor, Environmental, Social and Governance (ESG) analysis is integrated into AMCIL's investment framework:

 AMCIL will seek to invest in companies that have strong governance and risk management processes that include environmental and social risks.

Approach to Investing

- The remuneration structures proposed and used by the boards of the companies in which AMCIL invests are assessed as we are seeking remuneration plans and outcomes that align with AMCIL's (and AMCIL's own investors) interests as long term shareholders.
- AMCIL supports engagement with its investee companies on these issues, and will vote as shareholders accordingly.

Recognising value is also an important aspect of AMCIL's investment approach. Our assessment of value tries to reflect the opportunity a business has to prosper and thrive over the medium to long term.

Given the focused nature of the portfolio, AMCIL is more active in managing the holdings. Our preference is that positions will be held for the long term. However, in managing the risk in the portfolio, the Company is prepared to scale back or exit holdings completely if the investment case alters markedly, the position becomes too large in the portfolio or share prices become excessively high. In managing the portfolio in this way, we believe AMCIL can offer investors returns in excess of the S&P/ASX 200 over the long term.

Given the greater concentration of the portfolio, there may be periods when the performance of AMCIL can vary quite markedly from the Index. The objective is to deliver outperformance over the medium to long term.

From time to time, the Company also uses options written against some of its investments and a small trading portfolio to generate additional income.

The other important feature to note is AMCIL's dividend policy of maximising the distribution of available franking credits each year. As a result, the amount of fully franked dividends are likely to fluctuate from year to year.

Profit and Dividend

The full year profit was \$6.0 million, down 15.0 per cent from \$7.0 million in the previous corresponding period.

Investment income was \$7.2 million, down from \$9.2 million as adjustments were made to the portfolio and some companies deferred or reduced dividends in the uncertain markets. The corresponding period last year also included a special dividend from BHP.

Partially offsetting this decline was a positive contribution from the options and trading portfolios as the Company took advantage of increased market volatility. Income from these portfolios was \$1.3 million compared with a loss of \$0.1 million in the corresponding period last year.

In line with Company's policy to distribute all available franking credits at the end of each financial year, the dividend was 2.5 cents per share fully franked. Last financial year, dividends were 7 cents per share. This included a special dividend of 1.5 cents per share fully franked and an interim dividend of 2.0 cents per share fully franked. There was no special or interim dividend paid for the financial year.

Management Expense Ratio

AMCIL's management expense ratio is 0.66 per cent which is an improvement on last year's figure of 0.72 per cent. AMCIL's portfolio is managed internally and does not charge portfolio performance fees which leads to lower costs for shareholders. The management expense ratio compares favourably with the average fees charged by managed funds with a similar investment focus and size as AMCIL. For retail investors, these fees can typically be in excess of 1 per cent and can also include additional performance fees. This is an important consideration for investors as many funds often quote their performance returns before fees and costs.

Portfolio Returns

The societal and business environments in Australia and across the world have been dominated by the COVID-19 pandemic since the start of the 2020 calendar year. This produced a volatile investment market in the second half of the financial year and impacted a wide range of companies (Figure 1).

In the face of this market disruption, AMCIL delivered a positive portfolio return of 7.6 per cent, including franking, over the 12 months to 30 June 2020 (it is appropriate to add franking credits to total returns, given AMCIL's dividend policy seeks to maximise the distribution of franking credits, including those arising from taxable realised gains).

In contrast, the S&P/ASX 200 Accumulation Index returned negative 6.6 per cent, including franking, over this period (Figure 2). This result reinforces our investment approach, in what has been a challenging period.



The outperformance for the financial year can be attributed to the healthy exposure of the portfolio to large companies such as CSL, James Hardie Industries, Wesfarmers and Xero. Smaller companies that also contributed to performance were Objective Corporation, Macquarie Telecom Group (which is a new holding in the portfolio this year), Carsales.com, NEXTDC, Breville Group and Wellcom Group (which was taken over during the year). In particular, Objective Corporation and Macquarie Telecom Group (both of which are not included in an Index), more than doubled their share prices over the past 12 months as investors became attracted to these companies given their long term growth potential. AMCIL's performance was also assisted by its relatively small exposure to the major banks and real estate companies, which were down heavily over the financial year (Figure 3).

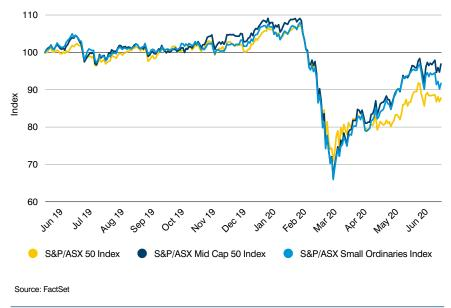
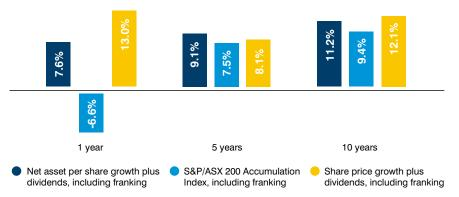


Figure 1: Performance of S&P/ASX 50 Leaders, Small Ordinaries and Mid Cap 50 Indices Over the Financial Year

Figure 2: Portfolio and Share Price Performance – Per Annum Returns to 30 June 2020, Including Franking Credits*



* Assumes an investor can take full advantage of the franking credits. AMCIL's portfolio return is also calculated after management fees, income tax and capital gains tax on realised sales of investments. It should be noted that Index returns for the market do not include management expenses or tax.



Review of Operations and Activities

continued

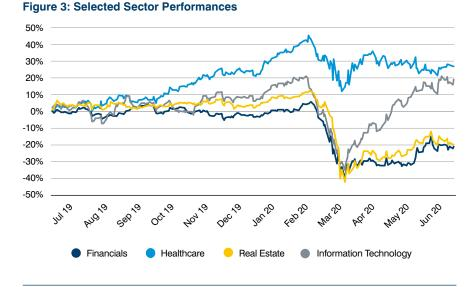
AMCIL's investment approach is to have a concentrated portfolio of high-quality companies that is very different to the S&P/ASX 200 Index (Figure 4) and expected to deliver above-market growth over the long term. As a result, there will be periods when the performance of AMCIL can vary quite markedly from the Index (Figure 5). Noting the difference in annual returns from the Index, the key objective is to deliver a sustained outperformance over the medium to long term. The long term performance of the portfolio, which is more in line with the Company's investment timeframes, was 11.2 per cent per annum for the 10 years to 30 June 2020, ahead of the Index return of 9.4 per cent per annum (these returns include the full benefit of franking).

Adjustments to the Portfolio

AMCIL has maintained its focus on strengthening the quality of the portfolio over the financial year and having more concentrated exposures to companies that fit its investment criteria. This has been an ongoing process over the last two years, which has meant the number of holdings in the portfolio has been reduced from 46 to the current number of 33 over this period.

The focus on quality has been particularly aimed at ensuring the business models of the companies AMCIL invests in have a long term sustainable competitive advantage and financial risk is low given their strong balance sheets. In this context, we increased our holding in Wesfarmers and reintroduced Woolworths Group back into the portfolio. A number of new companies were also added to the portfolio throughout the financial year. This included, Goodman Group, Macquarie Telecom Group, Cleanaway Waste Management, APA Group, REA Group and ASX. Recent market volatility also produced opportunities to participate in attractively priced equity raisings in Cochlear, Auckland International Airport, Reece, Ramsay Health Care, Oil Search and Qube Holdings.

Major sales over the financial year included Westpac, Reliance Worldwide Corporation, Sonic Healthcare, AUB Group and Lifestyle Communities.





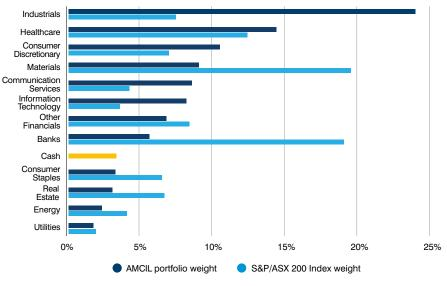
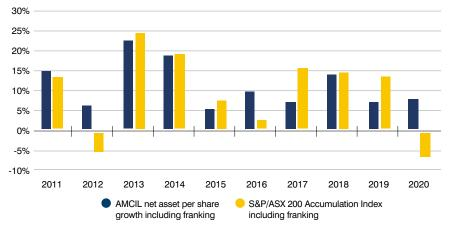


Figure 5: Performance Each Financial Year of AMCIL Including Dividends and Franking Credits Versus the S&P/ASX 200 Accumulation Index with Franking*



* Assumes an investor can take full advantage of the franking credits



Review of Operations and Activities

continued



Share Price

The share price was trading at a discount of 6.4 per cent to the net asset backing (before tax on unrealised gains) at 30 June 2020, compared with a discount of 10.4 per cent at the end of the prior financial year. The share price return for the 12 months to 30 June 2020 of 13.0 per cent (including franking) was ahead of the portfolio return of 7.6 per cent (including franking) for this period.

Importantly, over a long term 10-year period, the share price return has performed well against the portfolio return, with the share price up 12.1 per cent per annum to 30 June 2020 versus the portfolio which was up 11.2 per cent per annum over this period (both figures include franking).

Figure 7 outlines the benefit of compound returns and the value of AMCIL's investment approach. It shows the total share price return (including dividends and the full benefit of franking credits) from an investment of \$1,000 in AMCIL shares over a 10-year period relative to the return from the ASX 200 Accumulation Index, including franking credits.

Moving Forward

Business conditions are very likely to remain subdued as the pathway out of the economic environment brought on by the COVID-19 pandemic continues to be very unclear. However, with other asset classes delivering low returns, Australian equities are likely to remain attractive, even though valuations are high (Figure 8).

From AMCIL's perspective, we are pleased with the composition of the portfolio, with holdings across a diversified range of industries and with attractive medium to long term growth prospects. Given this, we believe we can be patient, selectively adding to investments should value opportunities present themselves in quality companies during any further market dislocation.



Figure 6: Share Price Discount/Premium to Net Asset Backing per Share

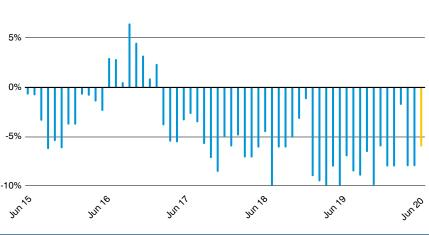
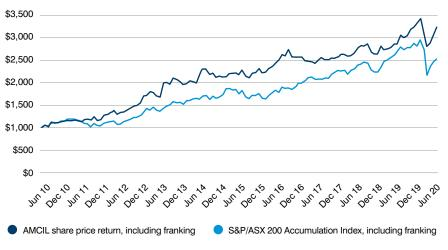


Figure 7: 10-year Share Price Return of AMCIL Including Dividends and the Full Benefit of Franking Credits



Note assumes the reinvestment of dividends. This chart calculates the benefit of franking credits at the time dividends are paid for both AMCIL and the Index. In practice there is a timing difference between receipt of the dividend and the realisation of the franking benefit in the following tax year.

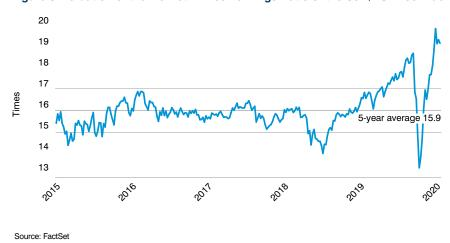


Figure 8: Valuation of the Market - Price Earnings Ratio of the S&P/ASX 200 Index

Review of Operations and Activities

continued

Financial Condition

The Company's financing consists predominantly of shareholders' funds.

Likely Developments

The Company intends to continue its investment activities in future years as it has done since recapitalisation. The results of these investment activities depend upon the performance of the companies and securities in which we invest. Their performance in turn depends on many economic factors (macro, which include economic growth rates, inflation, interest rates, exchange rates and taxation levels and micro which includes industry economics and competitive behaviour) and their approach to, and management of, material Environmental, Social and Governance ('ESG') risks.

The Directors do not believe it is possible or appropriate to make a prediction on the future course of markets or the performance of the Company's investments. Accordingly, Directors do not provide a forecast of the likely results of our activities. However, the Company's focus is on results over the medium to long term.

Capital Changes

As a result of the Company's Dividend Reinvestment Plan 3,937,545 new shares were issued at \$0.87 per share in August 2019.

The Company's buy-back facility remains open although no shares were bought back during the year.

The Company's contributed equity rose by \$3.4 million to \$189.6 million from \$186.2 million. At the close of the year the Company had 278.5 million shares on issue.

Dividends

Directors have declared a fully franked final dividend of 2.5 cents per share (3.5 cents final dividend, also fully franked, last year).

Dividends paid during the year ended 30 June 2020 were as follows:

	\$'000
Final dividend for the	
year ended 30 June 2019	
of 3.5 cents fully franked	
paid on 23 August 2019	9,611

Listed Investment Company Capital Gains

Listed Investment Companies (LIC) which make capital gains upon which tax is payable on the sale of investments held for more than one year are able to attach to their dividends a LIC capital gains amount which some shareholders are able to use to claim a tax deduction. This is called an 'LIC capital gain attributable part'. The purpose of this is to put shareholders in Listed Investment Companie on a similar footing with holders of managed investment trusts with respect to capital gains tax on the sale of underlying investments.

Tax legislation sets out the definition of a 'Listed Investment Company' which AMCIL satisfies. Furthermore, from time to time the Company sells securities out of the investment portfolio held for more than one year which may result in capital gains being made and tax being paid. The Company is therefore on occasion in a position to be able to make available to shareholders a LIC capital gain attributable part with our dividends. The announced final divided will not be sourced from capital gains and consequently no LIC gain is payable.

Significant Changes in the State of Affairs

Directors are not aware of any other significant changes in the operations of the Company, or the environment in which it operates, that will adversely affect the results in subsequent years.

Events Since Balance Date

The Directors are not aware of any other matters or circumstance not otherwise disclosed in the Financial Report or the Directors' Report which has arisen since the end of the financial year that has affected or may affect the operations, or the results of those operations, or the state of affairs of the Company in subsequent financial years.

Environmental Regulations

The Company's operations are such that they are not directly affected by any material environmental regulations.

Rounding of Amounts

The Company is of the kind referred to in the ASIC Corporations (Rounding in Financial/Directors' Reports) Instrument 2016/191, relating to the 'rounding off' of amounts in the Financial Report. Amounts in the Financial Report have been rounded off in accordance with that Instrument, to the nearest thousand dollars, or in certain cases, to the nearest dollar.

Top 20 Investments

As at 30 June 2020

Includes investments held in both the investment and trading portfolios.

Valued at Closing Prices at 30 June 2020

		Total Value \$ Million	% of the Portfolio
1	CSL	25.5	9.5
2	BHP	16.5	6.1
3	Wesfarmers	15.9	5.9
4	Mainfreight	12.5	4.6
5	Macquarie Group	12.1	4.5
6	Transurban Group	12.0	4.4
7	Macquarie Telecom Group	10.4	3.9
8	National Australia Bank	10.2	3.8
9	Carsales.com	9.0	3.3
10	Woolworths Group	8.9	3.3
11	Ramsay Health Care	8.9	3.3
12	James Hardie Industries	8.5	3.2
13	Goodman Group	8.5	3.1
14	ARB Corporation	7.5	2.8
15	Qube Holdings	7.1	2.6
16	Sydney Airport	7.0	2.6
17	Objective Corporation	6.8	2.5
18	Reece	6.4	2.4
19	Oil Search	6.4	2.4
20	Xero	6.3	2.3
Tota	al	206.3	

As a percentage of total portfolio value (excludes cash)

76.5%

Board Members

Bruce B Teele

Chairman and Non-Executive Director

BSc, BCom (Melb)

Chairman of the Investment Committee.

Mr Teele was elected to the Board in 2003 and appointed Chairman in 2004. He was formerly the Chairman of Australian Foundation Investment Company Limited (AFIC) and Djerriwarrh Investments Limited and the Executive Chairman of the JBWere Group.

Mark Freeman

Managing Director

BE, MBA, Grad Dip App Fin (Sec Inst), AMP (INSEAD) Member of the Investment Committee.

Mr Freeman became Chief Executive Officer and Managing Director in January 2018 having been Chief Investment Officer since joining the Company in February 2007. Prior to this he was a Partner with Goldman Sachs JBWere where he spent 12 years advising the investment companies on their investment and dealing activities. He has a deep knowledge and experience of investments markets and the Company's approaches, policies and processes. He is also Managing Director of AFIC, Djerriwarrh Investments Limited and Mirrabooka Investments Limited.

Ross E Barker

Non-Executive Director

BSc (Hons), MBA (Melb), F Fin Member of the Investment and Audit Committees.

Mr Barker has been a Director of the Company since May 1996 and was Managing Director from February 2001 to December 2017. Mr Barker transitioned to a Non-Executive Director in January 2018. He is also a Non-Executive Director of AFIC, Mirrabooka Investments Limited and AICS (Australian Investment Company Services Limited, a subsidiary of AFIC). He is Chairman of Melbourne Business School Ltd, and an Advisory Board member of the Faculty of Business and Economics at the University of Melbourne.

Roger G Brown

Independent Non-Executive Director

B.Eng, MBA

Member of the Investment Committee.

Mr Brown was appointed to the Board in February 2014. He has been the Non-Executive Chairman of ARB Corporation Limited since 2016. Mr Brown also held the position of Executive Chairman of the company from 1987 to 2016.

Mr Brown has wide experience as a CEO and Director and brings to the Company a wealth of knowledge from ARB Corporation's involvement in the automotive industry in Australia and overseas.

Michael J Hirst

Independent Non-Executive Director

B Com (Melb), SF Fin

Mr Hirst joined the Board in January 2019. He is a Director of GMHBA Limited, Health.com.au, GMHBA Services Limited and Deputy Chairman of Racing Victoria Limited. He was Managing Director and Chief Executive Officer of Bendigo and Adelaide Bank Ltd from 2009 to 2018. He previously held senior executive and management positions with Colonial Limited, Chase AMP Bank Limited and Westpac Banking Corporation. He is an honorary member of the Business Council of Australia.

Siobhan L McKenna

Independent Non-Executive Director

B.Ec. (Hons), MPHIL

Member of the Audit Committee.

Ms McKenna joined the Board in March 2016. She has a significant international background in strategy and policy in the public and private sectors. As an executive she has led consumer facing businesses in the media and digital sectors. She was a Commissioner of the Australian Productivity Commission and a Partner of McKinsey and Company. She is Chairman of Foxtel, Fox Sports and Australian News Channel, a Non-Executive Director of Woolworths Limited, and a Director of Nova Entertainment.

Rupert Myer AO

Independent Non-Executive Director

BCom (Hons) (Melb), MA (Cantab) Chairman of the Audit Committee and Member of the Investment Committee.

Mr Myer is a company Director and was appointed a Director in January 2000. Currently, he is Chairman of the Yulgilbar Group and a Director of eCargo Holdings Limited, Mutual Trust Pty Limited and Myer Family Investments Pty Ltd. Mr Myer was formerly Deputy Chairman of Myer Holdings Ltd, a Director of Diversified United Investments Limited and Healthscope Limited.

Jon Webster AM

Independent Non-Executive Director

BCom, LLB (Hons) LLM

Mr Webster was appointed to the Board in November 2016. Mr Webster is a consultant at Allens having been a partner of Allens practicing in the area of corporate law and governance for over 30 years and was a Board member of Allens for 12 years. He is a Trustee of the R E Ross Trust and a Director of Hillview Quarries Pty Ltd. He is a former Chairman of the Audit Committee of the Northern Land Council, Chairman of the Corporations Committee of the Law Council of Australia, a former Director of the Human Rights Law Centre and a former member of the ASX's Listings Advisory Panel and of the Federal Government's Consultative Group to the Corporations Law Simplification Task Force.

Board Members

Meetings of Directors

The number of meetings of the Company's Board of Directors and of each Board Committee held during the year ended 30 June 2020 and the numbers of meetings attended by each Director were:

	Board		Investment Committee		Audit Com	mittee
	Eligible		Eligible		Eligible	
	to Attend	Attended	to Attend	Attended	to Attend	Attended
BB Teele	12	11	18	17	-	-
RE Barker	12	12	18	17	3	3
RG Brown	12	10	18	16	-	-
RM Freeman	12	12	18	18	-	3#
SL McKenna	12	12	-	11#	3	3
MJ Hirst	12	12	-	15#	-	2#
RH Myer	12	11	18	16	3	3
JJ Webster	12	12	-	17#	3	3#

Attended meetings by invitation.

Insurance of Directors and Officers

During the financial year, the Company paid insurance premiums to insure the Directors and Officers named in this report to the extent allowable by law. The terms of the insurance contract preclude disclosure of further details.

Corporate Governance Statement

A copy of the Company's Corporate Governance Statement for the financial year ended 30 June 2020 can be found on the Company's website at:

amcil.com.au/Corporate-Governance.aspx

Senior Executives

Geoffrey N Driver

General Manager, Business Development and Investor Relations

B Ec, Grad Dip Finance, MAICD

Mr Driver joined the Company in January 2003. Previously, he was with National Australia Bank Ltd for 18 years in various roles covering business strategy, marketing, distribution, investor relations and business operations. Mr Driver was formerly Chairman of Trust for Nature (Victoria).

Andrew JB Porter

Chief Financial Officer

MA (Hons) (St And), FCA, MAICD

Mr Porter joined the Company in January 2005. He is a Chartered Accountant and has had over 24 years' experience in accounting and financial management both in the United Kingdom with Andersen Consulting and Credit Suisse First Boston, and in Australia where he was Regional Chief Operating Officer for the Corporate and Investment Banking Division of CSFB. He is the immediate former Chair of The Group of 100 (G100), the peak body for CFOs and remains on the Board, is a Director of the Auditing and Assurance Standards Board (AUASB) and a Director of the Anglican Foundation.

Matthew Rowe

Company Secretary

BA (Hons), MSc Corp Gov, FGIA, FCIS

Mr Rowe joined the Company in July 2016. He is a Chartered Secretary with over 15 years of experience in corporate governance with a particular focus in listed investment companies. He was previously a corporate governance adviser at a professional services firm which included acting as Company Secretary for three ASX listed companies. Prior to that he was the Company Secretarial Manager for a funds management company based in the United Kingdom.

Remuneration Report

(a) Principles Used to Determine Nature and Amount of Remuneration

The constitution of AMCIL requires approval by the shareholders in general meeting of a maximum amount of remuneration to be allocated between Non-Executive Directors as they determine. In proposing the maximum amount for consideration in general meeting, and in determining the allocation, the Board takes account of the time demands made on Directors, together with such factors as the general level of fees paid to Australian corporate Directors. The amount of remuneration excludes amounts that were owing to them when the Directors retirement allowances were frozen at 31 December 2003. Shareholders approved an aggregate maximum amount of \$600,000 for the remuneration of Directors at the AGM in October 2012.

Directors hold office until such time as they retire, resign or are removed from office under the terms set out in the constitution of the Company.

AMCIL does not pay any performance based remuneration. Mr Freeman is made available as Managing Director of AMCIL by Australian Investment Company Services Ltd ('AICS'). As part of his remuneration arrangements with AICS, Mr Freeman receives an 'at risk' component which is based on performance, as do other Executives. The performance criteria include quantitative and qualitative assessments which include, amongst other things, the services that he has provided to AMCIL and for which AICS is paid.

The Directors and the Company have agreed to freeze Directors retirement benefits at the 31 December 2003 level. This frozen amount will be paid to the respective Directors when they ultimately retire, without further adjustment. The Company continues to pay SGC contributions on Directors' fees.

(b) Remuneration of Directors

Directors of the Company determine the fees of Directors within the aggregate limit established by shareholders in general meeting.

Details of the nature and amounts of each Director's remuneration in respect of the year to 30 June 2020 were as follows:

	Short Term	Employment	
			Total
	Fee/Base Salary	Superannuation	Remuneration
	\$	\$	\$
BB Teele – Chairman (Non-Executive)			
2020	116,895	11,105	128,000
2019	116,895	11,105	128,000
RE Barker – (Non-Executive)			
2020	58,447	5,553	64,000
2019	58,447	5,553	64,000
RG Brown – Director (Non-Executive)			
2020	58,447	5,553	64,000
2019	58,447	5,553	64,000
RM Freeman – Managing Director (Executive)			
2020	-	-	-
2019	-	-	-
MJ Hirst – Director (Non-Executive)(appointed 23 January 2019)			
2020	58,447	5,553	64,000
2019	25,501	2,423	27,924
SL McKenna – Director (Non-Executive)			
2020	58,447	5,553	64,000
2019	58,447	5,553	64,000
RH Myer – Director (Non-Executive)			
2020	58,447	5,553	64,000
2019	58,447	5,553	64,000
RB Santamaria – Director (Non-Executive)(retired 5 October 2018)			
2019	15,261	1,450	16,711
JJ Webster – Director (Non-Executive)			,
2020	58,447	5,553	64,000
2019	58,447	5,553	64,000
Total Remuneration: Directors	· · · · ·		
2020	467,577	44,423	512,000
2019	449,892	42,743	492,635

(c) Directors' Retirement Allowances

The Board proposed and shareholders approved at the 2004 AGM discontinuing the practice of paying Directors' retirement allowances.

The Directors' retirement allowance provided in past years was equal to the total emoluments that the Director received in the three years immediately preceding retirement, where a Director had held office for five or more years and a proportionate part for less than five years' service.

For relevant Directors in office at 31 December 2003, the amounts accrued as at that date will be paid to them upon their ultimate retirement. No further accruals of Directors' retiring allowances will be made after 31 December 2003. New Directors appointed to the Company, including Mr Teele who was re-appointed on 19 December 2003, will not be entitled to any Directors' retirement allowance.

The amounts payable to the respective current Directors who were in office at 31 December 2003, which will be paid when they retire, are set out below. These amounts were expensed in prior years as the retirement allowances accrued.

Amount Payable on Retirement

	\$
RE Barker	87,000
RH Myer	68,150
	155,150

Holdings of Securities Issued by the Company

As at 30 June 2020, Directors and Executives who held shares issued by the Company for their own benefit or who have an interest in holdings in the name of another party, and the total number of such securities, are as follows:

	Balance at 1 July 2019	Net Changes	Balance at 30 June 2020
BB Teele	48,166,901	1,847,240	50,014,141
RE Barker	4,836,957	24,914	4,861,871
RG Brown	1,418,762	57,076	1,475,838
RM Freeman	824,182	46,157	870,339
MJ Hirst	345,000	-	345,000
SL McKenna	678,263	27,287	705,550
RH Myer	1,255,465	144,535	1,400,000
JJ Webster	1,671,329	352,755	2,024,084
GN Driver	391,277	15,742	407,019
AJB Porter	51,632	2,077	53,709
MJ Rowe	4,114	994	5,108

It is the Company's policy that no AMCIL shares owned by Directors or Executives are held subject to margin loans.

(d) Executives

The Company has four executives, RM Freeman, Managing Director; GN Driver, General Manager – Business Development and Investor Relations; AJB Porter, Chief Financial Officer; and MJ Rowe who is Company Secretary (30 June 2019: four executives).

No remuneration is paid to the executives directly by AMCIL as their services are provided pursuant to an arrangement with AICS as outlined in the Notes to the Financial Statements. However, the Managing Director, General Manager – Business Development and Investor Relations, the Chief Financial Officer and the Company Secretary are all required to purchase AMCIL shares as part of their Annual Incentive Plans. All Executives purchased shares during the year under this Plan.

Non-audit Services

Details of non-audit services performed by the auditors may be found in Note F2 of the Financial Report.

The Board of Directors has considered the position and, in accordance with the advice received from the Audit Committee, is satisfied that the provision of the non-audit services is compatible with the general standard of independence for auditors imposed by the *Corporations Act 2001*. The Directors are satisfied that the provision of non-audit services by the auditor, as set out below, did not compromise the auditor independence requirements of the *Corporations Act 2001* for the following reasons:

- all non-audit services have been reviewed by the Audit Committee to ensure they do not impact the impartiality and objectivity of the auditor; and
- none of the services undermine the general principles relating to auditor independence as set out in the *Corporations Act 2001* including reviewing or auditing the auditor's own work, acting in management or a decision-making capacity for the Company, acting as advocate for the Company, or jointly sharing economic risk and rewards.

A copy of the Auditors' Independence Declaration is set out on page 19.

This report in relation to the financial year to 30 June 2020 is presented by the Directors of the Company in accordance with a resolution of Directors.

BB Teele Chairman

Melbourne 28 July 2020

Auditor's Independence Declaration

	Real Provide State of Control of	
pw		
PW	C	
	Auditor's Independence Declaration	
	As lead auditor for the audit of AMCIL Limited for the year ended 30 June 2020, I declare best of my knowledge and belief, there have been:	e that to the
	(a) no contraventions of the auditor independence requirements of the <i>Corporations A</i> relation to the audit; and	<i>ct 2001</i> in
	(b) no contraventions of any applicable code of professional conduct in relation to the a	audit.
	Nodia Carlin	
	Nadia Carlin	Melbourne
		28 July 2020
	PricewaterhouseCoopers, ABN 52 780 433 757 2 Riverside Quay, SOUTHBANK VIC 3006, GPO Box 1331, MELBOURNE VIC 3001 T: 61 3 8603 1000, F: 61 3 8603 1999, www.pwc.com.au	
	Liability limited by a scheme approved under Professional Standards Legislation.	

FINANCIAL STATEMENTS

20 FINANCIAL STATEMENTS

- 21 Income Statement
- 22 Statement of Comprehensive Income
- 23 Balance Sheet
- 24 Statement of Changes in Equity
- 26 Cash Flow Statement

27 NOTES TO THE FINANCIAL STATEMENTS

- 27 A. Understanding AMCIL's Financial Performance
- 27 A1. How AMCIL Manages Its Capital
- 27 A2. Investments Held and How They Are Measured
- 29 A3. Operating Income
- 29 A4. Dividends Paid
- 30 A5. Earnings Per Share

30 B. Costs, Tax and Risk

- 30 B1. Management Costs
- 31 B2. Tax
- 32 B3. Risk

34 C. Unrecognised Items

34 C1. Contingencies

35 D. Balance Sheet Reconciliations

- 35 D1. Current Assets Cash
- 35 D2. Credit Facilities
- 35 D3. Revaluation Reserve
- 36 D4. Realised Capital Gains Reserve
- 36 D5. Retained Profits
- 36 D6. Share Capital
- 37 E. Income Statement Reconciliations
- 37 E1. Reconciliation of Net Cash Flows From Operating Activities to Profit
- 37 E2. Tax Reconciliations
- 38 F. Further Information
- 38 F1. Related Parties
- 38 F2. Remuneration of Auditors
- 38 F3. Segment Reporting
- 39 F4. Summary of Other Accounting Policies

Income Statement

For the Year Ended 30 June 2020

		2020	2019
	Note	\$'000	\$'000
Dividends and distributions	A3	7,074	8,984
Revenue from deposits and bank bills		104	199
Other revenue		54	10
Total revenue		7,232	9,193
Net gains/(losses) on trading portfolio	A3	393	(376)
Income/(losses) from options written portfolio	A3	857	251
Income from operating activities		8,482	9,068
Finance costs		(98)	(63)
Administration expenses	B1	(1,797)	(1,846)
Profit before income tax expense		6,587	7,159
Income tax expense	B2, E2	(624)	(144)
Profit for the year		5,963	7,015
		Cents	Cents
Basic earnings per share	A5	2.15	2.60

This Income Statement should be read in conjunction with the accompanying notes.

Statement of Comprehensive Income

For the Year Ended 30 June 2020

	Year t	to 30 June 2020)	Year to 30 June 2019		
	Revenue ¹	Capital ¹	Total	Revenue	Capital	Total
	\$'000	\$'000	\$'000	\$'000	\$'000	\$'000
Profit for the year	5,963	-	5,963	7,015	-	7,015
Other comprehensive income						
Gains for the period	-	10,893	10,893	-	5,651	5,651
Tax on above	-	(3,317)	(3,317)	-	(1,298)	(1,298)
Total other comprehensive income	-	7,576	7,576	-	4,353	4,353
Total comprehensive income	5,963	7,576	13,539	7,015	4,353	11,368

1. 'Capital' includes realised or unrealised gains or losses (and the tax on those) on securities in the investment portfolio. Income in the form of distributions and dividends is recorded as 'revenue'. All other items, including expenses, are included in profit for the year, which is categorised under 'revenue'.

None of the items included in other comprehensive income will be recycled through the Income Statement.

This Statement of Comprehensive Income should be read in conjunction with the accompanying notes.

Balance Sheet

As at 30 June 2020

	Note	2020 \$'000	2019 \$'000
Current assets	Note	\$ 000	\$ 000
Cash	D1	9,190	13,988
Receivables		719	2,993
Total current assets		9,909	16,981
Non-current assets			
Deferred tax assets	E2	14	137
Investment portfolio	A2	269,617	253,395
Total non-current assets		269,631	253,532
Total assets		279,540	270,513
Current liabilities			
Payables		175	173
Tax payable		1,107	851
Options sold	A2	-	1,217
Total current liabilities		1,282	2,241
Non-current liabilities			
Deferred tax liabilities – investment portfolio	B2	23,363	20,718
Total non-current liabilities		23,363	20,718
Total liabilities		24,645	22,959
Net assets		254,895	247,554
Shareholders' equity			
Share capital	A1, D6	189,581	186,168
Revaluation reserve	A1, D3	40,075	36,784
Realised capital gains reserve	A1, D4	15,684	19,637
Retained profits	A1, D5	9,555	4,965
Total shareholders' equity		254,895	247,554

This Balance Sheet should be read in conjunction with the accompanying notes.

Statement of Changes in Equity

For the Year Ended 30 June 2020

		Share	Revaluation Reserve	Realised Capital Gains Reserve	Retained Profits	Total
Year Ended 30 June 2020	Note	Capital \$'000	\$'000	\$'000	\$'000	\$'000
Total equity at the beginning of the year		186,168	36,784	19,637	4,965	247,554
Dividends paid	A4	-	-	(8,238)	(1,373)	(9,611)
Shares issued under Dividend Reinvestment Plan	D6	3,426	-	-	-	3,426
Other share capital adjustments		(13)	-	-	-	(13)
Total transactions with shareholders		3,413	-	(8,238)	(1,373)	(6,198)
Profit for the year		-	-	-	5,963	5,963
Other comprehensive income (net of tax)						
Net gain for the period on investments		-	7,576	-	-	7,576
Other comprehensive income for the year		-	7,576	-	-	7,576
Transfer to realised capital gains reserve						
of realised gains on investments sold		-	(4,285)	4,285	-	-
Total equity at the end of the year		189,581	40,075	15,684	9,555	254,895

This Statement of Changes in Equity should be read in conjunction with the accompanying notes.

				Realised		
		Share	Revaluation	Capital	Retained	
		Capital	Reserve	Gains	Profits	Total
Year Ended 30 June 2019	Note	\$'000	\$'000	\$'000	\$'000	\$'000
Total equity at the beginning of the year		174,748	39,285	20,721	10,604	245,358
Dividends paid	A4	-	-	(7,938)	(12,654)	(20,592)
Shares issued under Dividend Reinvestment Plan	D6	7,149	-	-	-	7,149
Share issued under Share Purchase Plan	D6	4,319				4,319
Other share capital adjustments		(48)	-	-	-	(48)
Total transactions with shareholders		11,420	-	(7,938)	(12,654)	(9,172)
Profit for the year		-	-	-	7,015	7,015
Other comprehensive income (net of tax)						
Net gain for the period on investments		-	4,353	-	-	4,353
Other comprehensive income for the year		-	4,353	-	-	4,353
Transfer to realised capital gains reserve						
of realised gains on investments sold		-	(6,854)	6,854	-	-
Total equity at the end of the year		186,168	36,784	19,637	4,965	247,554

This Statement of Changes in Equity should be read in conjunction with the accompanying notes.

Cash Flow Statement

For the Year Ended 30 June 2020

	2020 \$'000	2019 \$'000
Note	Inflows/ (Outflows)	Inflows/ (Outflows)
Cash flows from operating activities		
Sales from trading portfolio	3,599	9,373
Purchases for trading portfolio	(2,560)	(10,596)
Interest received	104	199
Proceeds from entering into options in options written portfolio	1,154	1,621
Payment to close out options in options written portfolio	(1,514)	(1,214)
Dividends and distributions received	6,508	8,473
	7,291	7,856
Other receipts	54	10
Administration expenses	(1,797)	(1,923)
Finance costs paid	(98)	(64)
Income taxes paid	-	(1,435)
Net cash inflow/(outflow) from operating activities E1	5,450	4,444
Cash flows from investing activities		
Sales from investment portfolio	117,527	79,836
Purchases for investment portfolio	(120,662)	(60,028)
Tax paid on capital gains	(915)	(2,243)
Net cash inflow/(outflow) from investing activities	(4,050)	17,565
Cash flows from financing activities		
Shares issued	3,426	11,469
Share issue transaction costs	(13)	(48)
Net borrowings	-	(1,000)
Dividends paid	(9,611)	(20,592)
Net cash inflow/(outflow) from financing activities	(6,198)	(10,171)
Net increase/(decrease) in cash held	(4,798)	11,838
Cash at the beginning of the year	13,988	2,150
Cash at the end of the year D1	9,190	13,988

For the purpose of the cash flow statement, 'cash' includes cash and deposits held at call.

This Cash Flow Statement should be read in conjunction with the accompanying notes.

NOTES TO THE FINANCIAL STATEMENTS

A. Understanding AMCIL's Financial Performance

A1. How AMCIL Manages its Capital

AMCIL's objective is to provide shareholders with attractive total returns including strong capital growth over the medium to long term and to pay fully franked dividends.

AMCIL recognises that its capital will fluctuate with market conditions. In order to manage those fluctuations, the Board may adjust the amount of dividends paid, issue new shares, buy back the Company's shares or sell assets to settle any debt.

AMCIL's capital consists of its shareholders' equity plus any net borrowings. A summary of the balances in equity is provided below:

	2020 \$'000	2019 \$'000
Share capital	189,581	186,168
Revaluation reserve	40,075	36,784
Realised capital gains reserve	15,684	19,637
Retained profits	9,555	4,965
	254,895	247,554

Refer to Notes D3–D6 for a reconciliation of movement for each equity account from period to period.

A2. Investments Held and How They Are Measured

AMCIL has three portfolios of securities: the investment portfolio, the options written portfolio and the trading portfolio. Details of all holdings (except for specific option holdings) as at the end of the reporting period can be found at the end of the Annual Report.

The investment portfolio holds securities which the Company intends to retain on a long-term basis. The options written portfolio and trading portfolio are held for short-term trading only. The latter is relatively small in size when utilised. The options written portfolio can contain both call and put options and call options are only written over securities held in the investment portfolio.

The balance and composition of the investment portfolio was:

	2020	2019
	\$'000	\$'000
Equity instruments (at market value)	269,617	253,395
	269,617	253,395

The fair value (the price at which the option may be bought) at 30 June of the securities in the options written portfolio was:

	2020 \$'000	2019 \$'000
Call options	-	1,216
Put options	-	1
	-	1,217

There were no call or put options outstanding at the year end (2019: \$23.4 million call option exposure and \$0.5 million put option exposure).

\$7.7 million of shares are lodged with ASX Clear Pty Ltd as collateral for potential sold option positions written by the Company (2019: \$10.4 million). These shares are lodged with ASX Clear under the terms of ASX Clear Pty Ltd which require participants in the Exchange Traded Option market to lodge collateral, and are recorded as part of the Company's investment portfolio.

Notes to the Financial Statements

continued

How Investments Are Shown in the Financial Statements

The accounting standards set out the following hierarchy for fair value measurement:

Level 1: quoted prices in active markets for identical assets or liabilities.

Level 2: inputs other than quoted prices, which can be observed either directly (as prices) or indirectly (derived from prices).

Level 3: inputs for the asset or liabilities that are not based on observable market data.

All financial instruments held by AMCIL are classified as Level 1 (other than an immaterial amount of call or put options when written). Their fair values are initially measured at the costs of acquisition and then remeasured based on quoted market prices at the end of the reporting period.

Net Tangible Asset Backing Per Share

The Board regularly reviews the net asset backing per share both before and after provision for deferred tax on the unrealised gains in AMCIL's long-term investment portfolio. Deferred tax is calculated as set out in Note B2. The relevant amounts as at 30 June 2020 and 30 June 2019 were as follows:

	30 June 2020	30 June 2019
Net Tangible Asset Backing Per Share	\$	\$
Before tax	1.00	0.98
After tax	0.92	0.90

Equity Investments

The shares in the investment portfolio are designated under the accounting standards as financial assets measured at fair value through 'other comprehensive income' ('OCI'), because they are equity instruments held for long-term capital growth and dividend income, rather than to make a profit from their sale. This means that changes in the value of these shares during the reporting period are included in OCI in the Statement of Comprehensive Income. The cumulative change in value of the shares over time is then recorded in the revaluation reserve. On disposal, the amounts recorded in the revaluation reserve are transferred to the realised capital gains reserve.

Options

Options are classified as financial assets or liabilities at fair value through profit and loss and usually have an expiry date within 12 months from the date that they are sold. Options written are initially brought to account at the amount received upfront for entering into the contract (the premium) and subsequently revalued to current market value.

Securities Sold and How They Are Measured

Where securities are sold, any difference between the sale price and the cost is transferred from the revaluation reserve to the realised capital gains reserve and the amounts noted in the Statement of Changes in Equity. This means the Company is able to identify the realised gains out of which it can pay a 'Listed Investment Company' (LIC) gain as part of the dividend, which conveys certain taxation benefits to many of AMCIL's shareholders.

The realised gain or loss on options written is not recognised until the option expires, is exercised or is closed out. All unrealised gains or losses which represent movements in the market value of the options are recognised through the Income Statement.

During the period \$115.4 million (2019: \$75.7 million) of equity securities were sold. The cumulative gain on the sale of securities from the investment portfolio was \$4.3 million for the period after tax (2019: \$6.9 million). This has been transferred from the revaluation reserve to the realised capital gains reserve (see Statement of Changes in Equity). These sales were accounted for at the date of trade.

A3. Operating Income

The total income received from AMCIL's investments in 2020 is set out below.

	2020 \$'000	2019 \$'000
Dividends and distributions		
Dividends from securities held in investment portfolio at 30 June	5,148	7,668
Dividends from investment securities sold during the year	1,926	1,197
Dividends from trading securities sold during the year	-	119
	7,074	8,984

Dividends from listed securities are recognised as income when those securities are quoted in the market on an ex-distribution basis. Dividends from unlisted securities are recognised as income when they are received. Capital returns on ordinary shares are treated as an adjustment to the carrying value of the shares.

Trading Income and Non-Equity Investments

Net gains (before tax) on the trading and options portfolio are set out below.

	2020 \$'000	2019 \$'000
Net gains		
Net realised gains/(losses) from securities in trading portfolio	393	(471)
Net realised gains from options in trading portfolio	-	95
Realised gains on options written portfolio	857	863
Unrealised gains/(losses) on options written portfolio	-	(612)
	1,250	(125)

A4. Dividends Paid

The dividends paid and payable for the year ended 30 June 2020 are shown below:

	2020 \$'000	2019 \$'000
(a) Dividends Paid During The Year		
Final dividend for the year ended 30 June 2019 of 3.5 cents fully franked at 30 per cent, paid 23 August 2019 (2019: 4.25 cents fully franked at 30 per cent, paid on 24 August 2018)	9,611	11,114
No interim dividend for the year ended 30 June 2020 was paid (2019: interim dividend of 2.0 cents plus a special dividend of 1.5 cents, both fully franked at 30 per cent, paid 22 February 2019)	-	9,478
	9,611	20,592
(b) Franking Credits Balance on the franking account after allowing for tax payable in respect of the current year's profits and the receipt of dividends recognised as receivables	3,391	4,535
Impact on the franking account of dividends declared but not recognised as a liability at the end of the current financial year:	(2,984)	(4,119)
Net available	407	416
These franking account balances would allow AMCIL to frank additional dividend payments		
at a rate of 30 per cent (30 June 2019: 30 per cent) up to an amount of:	950	971

AMCIL's ability to continue to pay franked dividends is dependent upon the receipt of franked dividends from the trading and investment portfolios and on AMCIL paying tax.

Notes to the Financial Statements

continued

	2020 \$'000	2019 \$'000
(c) Dividends Declared After Balance Date		
Since the end of the year Directors have declared a final dividend of 2.5 cents per share fully franked		
at 30 per cent. The aggregate amount of the final dividend for the year to 30 June 2020 to be paid on		
27 August 2020, but not recognised as a liability at the end of the financial year is:	6,963	
(d) Listed Investment Company Capital Gain Account		
Balance of the Listed Investment Company (LIC) capital gain account	2,600	8,738
This equates to an attributable gain of	3,714	12,483

Distributed LIC capital gains may entitle certain shareholders to a deduction in their tax return, as set out in the dividend statement. LIC capital gains available for distribution are dependent on the disposal of investment portfolio holdings that qualify for LIC capital gains, or the receipt of LIC distributions from LIC securities held in the portfolios. None of the attributable gain is being paid out as part of the final dividend.

A5. Earnings Per Share

The table below shows the earnings per share based on the profit for the year:

	2020	2019
Basic Earnings Per Share	Number	Number
Weighted average number of ordinary shares used as the denominator	277,943,049	269,697,832
	\$'000	\$'000
Profit for the year	5,963	7,015
	Cents	Cents
Basic earnings per share	2.15	2.60

Dilution

As there are no options, convertible notes or other dilutive instruments on issue, diluted earnings per share is the same as basic earnings per share.

B. Costs, Tax and Risk

B1. Management Costs

The total management expenses for the period are as follows:

	2020	2019
	\$'000	\$'000
Administration fees paid to AICS	(839)	(906)
Other administration expenses	(958)	(940)
	(1,797)	(1,846)

Administration Fees Paid to AICS

Australian Investment Company Services Limited ('AICS') undertakes the day-to-day administration of AMCIL's investments and its operations, including financial reporting.

30

Other Administration Expenses

A major component of other administration expenses is Directors' remuneration. This has been summarised below:

		Post-	
	Short Term Benefits \$	employment Benefits \$	Total \$
2020		· · ·	
Directors	467,577	44,423	512,000
2019			
Directors	449,892	42,743	492,635

AMCIL recognises Directors' retirement allowances that have been crystallised as 'amounts payable'. There are no further retirement allowances that will need to be expensed.

Detailed remuneration disclosures are provided in the Remuneration Report.

The Company does not make loans to Directors.

B2. Tax

AMCIL's tax position, and how it accounts for tax, is explained here. Detailed reconciliations of tax accounting to the financial statements can be found in Note E2.

The income tax expense for the period is the tax payable on this financial year's taxable income, adjusted for any changes in deferred tax assets and liabilities attributable to temporary differences and for any unused tax losses. Deferred tax assets and liabilities (except for those related to the unrealised gains or losses in the investment portfolio) are offset, as all current and deferred taxes relate to the Australian Taxation Office and can legally be settled on a net basis. Deferred tax balances are calculated at the rate of 30 per cent (2019: 30 per cent).

A provision has been made for taxes on any unrealised gains or losses on securities valued at fair value through the Income Statement – i.e. the trading portfolio and the options written portfolio.

A provision also has to be made for any taxes that could arise on sale of securities in the investment portfolio, even though there is no intention to dispose of them. Where AMCIL disposes of such securities, tax is calculated according to the particular parcels allocated to the sale for tax purposes, offset against any capital losses carried forward.

Tax Expense

The income tax expense for the period is shown below:

(a) Reconciliation of Income Tax Expense to Prima Facie Tax Payable

	2020	2019
	\$'000	\$'000
Profit before income tax expense	6,587	7,159
Tax at the Australian company tax rate of 30 per cent (2019 – 30 per cent)	1,976	2,148
Tax offset for franked dividends received	(1,365)	(2,024)
Tax effect of sundry items either taxable in current year but not included in income or non-taxable	52	51
	663	175
Over provision in prior years	(39)	(31)
Total tax expense	624	144

Notes to the Financial Statements

continued

Deferred Tax Liabilities - Investment Portfolio

The accounting standards require us to recognise a deferred tax liability for the potential capital gains tax on the unrealised gain in the investment portfolio. This amount is shown in the Balance Sheet. However, the Board does not intend to sell the investment portfolio, so this tax liability is unlikely to arise at this amount. Any sale of securities would also be affected by any changes in capital gains tax legislation or tax rate applicable to such gains when they are sold.

	2020 \$'000	2019 \$'000
Deferred tax liabilities on unrealised gains in the investment portfolio	23,363	20,718
Opening balance at 1 July	20,718	22,290
Tax on realised gains (at 30 per cent)	(672)	(2,870)
Charged to OCI for ordinary securities on gains or losses for the period	3,317	1,298
	23,363	20,718

B3. Risk

Market Risk

Market risk is the risk that the fair value or future cash flows of a financial instrument will fluctuate because of changes in market prices. As a Listed Investment Company that invests in tradeable securities, AMCIL can never be free of market risk as it invests its capital in securities which are not risk free – the market price of these securities will fluctuate.

A general fall in market prices of 5 per cent and 10 per cent, if spread equally over all assets in the investment portfolio, would have led to a reduction in AMCIL's comprehensive income of \$9.4 million and \$18.9 million respectively, at a tax rate of 30 per cent (2019: \$8.9 million and \$17.7 million at a tax rate of 30 per cent).

AMCIL seeks to reduce market risk at the investment portfolio level by ensuring that it is not, in the opinion of the Investment Committee, overly exposed to one company or one particular sector of the market. The relative weightings of the individual securities and the relevant market sectors are reviewed by the Investment Committee and risk can be managed by reducing exposure where necessary. AMCIL does not have a minimum or maximum amount of the portfolio that can be invested in a single company or sector.

AMCIL's investment exposure by sector is as below:

	2020	2019
	%	%
Energy	2.28	4.62
Materials	8.97	13.18
Industrials	23.85	25.47
Consumer Discretionary	10.42	5.58
Consumer Staples	3.21	1.04
Banks	5.58	12.39
Other Financials (incl. property trusts)	9.77	10.32
Telecommunications	8.54	2.58
Healthcare	14.31	11.34
Information Technology	8.07	8.22
Utilities	1.70	0.00
Cash	3.30	5.26

There were three securities representing over 5 per cent of the combined investment and trading portfolio (including options) at 30 June 2020 – CSL (9.5 per cent), BHP (6.1 per cent) and Wesfarmers (5.9 per cent) (2019: CSL (6.7 per cent), BHP (5.7 per cent) and Mainfreight (5.1 per cent)).

AMCIL is not currently materially exposed to interest rate risk as the majority of its cash investments are in an over-night 'at call' account invested in cash management trusts which invest predominantly in securities with an A1+ rating and which are for fixed rates for short-term duration. AMCIL is also not directly materially exposed to currency risk as most of its investments are quoted in Australian dollars.

The writing of call options provides some protection against a fall in market prices as it generates income to partially compensate for a fall in capital values. Options are only written against securities that are held in the trading or investment portfolios although stock may be purchased on-market to meet call obligations.

Credit Risk

Credit risk is the risk that one party to a financial instrument will cause a financial loss for the other party by failing to discharge an obligation. AMCIL is exposed to credit risk from cash, receivables, securities in the trading portfolio and securities in the investment portfolio respectively. None of these assets are overdue. The risk in relation to each of these items is set out below.

Cash

All cash investments not held in a transactional account are invested in short-term deposits with Australia's 'big four' commercial banks or in cash management trusts which invest predominantly in securities with an A1+ rating. In the unlikely event of a bank default or default on the underlying securities in the cash trust, there is a risk of losing the cash deposits and any accrued unpaid interest.

Receivables

Outstanding settlements are on the terms operating in the securities industry, which usually require settlement within two days of the date of a transaction. Receivables are non-interest bearing and unsecured. In the event of a payment default, there is a risk of losing any difference between the price of the securities sold and the price of the recovered securities from the discontinued sale. Receivables also include dividends from securities that have passed the record date for the distribution but have not paid as at the current date.

Trading and Investment Portfolios

Converting and convertible notes or other interest-bearing securities that are not equity securities carry credit risk to the extent of their carrying value. This risk will be realised in the event of a shortfall on winding-up of the issuing companies.

Liquidity Risk

Liquidity risk is the risk that an entity will not be able to meet its financial liabilities.

AMCIL monitors its cash flow requirements daily. The Investment Committee also monitors the level of contingent payments on a regular basis by reference to known sales and purchases of securities, dividends and distributions to be paid or received, put options that may require AMCIL to purchase securities, and facilities that need to be repaid. AMCIL ensures that it has either cash or access to short-term borrowing facilities sufficient to meet these contingent payments.

AMCIL's inward cash flows depend upon the dividends received. Should these drop by a material amount, AMCIL would amend its outward cash flows accordingly. AMCIL's major cash outflows are the purchase of securities and dividends paid to shareholders, and both of these can be adjusted by the Board and management. Furthermore, the assets of AMCIL are largely in the form of readily tradeable securities which can be sold on-market if necessary.

Notes to the Financial Statements

continued

The table below analyses AMCIL's financial liabilities into relevant maturity groupings. The amounts disclosed in the table are the contractual undiscounted cash flows. Balances due within 12 months equal their carrying amounts as the impact of discounting is not significant.

	Less Than 6 Months \$'000	6–12 Months \$'000	Greater Than 1 Year \$'000	Total Contractual Cash Flows \$'000	Carrying Amount \$'000
30 June 2020					
Payables	175	-	-	175	175
	175	-	-	175	175
30 June 2019					
Payables	173	-	-	173	173
Options written*	499	-	-	499	1,217
	672	-	-	672	1,390

* In the case of call options, there are no contractual cash flows as if the option is exercised the contract will be settled in the securities over which the option is written. The contractual cash flows for put options written are the cash sums the Company will pay to acquire securities over which the options have been written, and it is assumed for purpose of the above disclosure that all options will be exercised (i.e. maximum cash outflow).

C. Unrecognised Items

Unrecognised items, such as contingencies, do not appear in the financial statements, usually because they do not meet the requirements for recognition. However, they have the potential to have a significant impact on the Company's financial position and performance.

C1. Contingencies

Directors are not aware of any material contingent liabilities or contingent assets other than those already disclosed elsewhere in the Financial Report.

Further notes to the financial statements are included here. It is grouped into three sections:

- D. Balance Sheet Reconciliations
- E. Income Statement Reconciliations
- F. Further Information

D. Balance Sheet Reconciliations

This section provides further information about the basis of calculation of line items in the financial statements.

D1. Current Assets - Cash

	2020	2019
	\$'000	\$'000
Cash at bank and in hand (including on-call)	9,190	13,988

Cash holdings yielded an average floating interest rate of 0.99 per cent (2019: 2.10 per cent). All cash investments are held in a transactional account or an over-night 'at call' account invested in cash management trusts which invest predominantly in short-term securities with an A1+ rating.

D2. Credit Facilities

The Company was party to agreements under which Commonwealth Bank of Australia would extend cash advance facilities.

	2020 \$'000	2019 \$'000
Commonwealth Bank of Australia – cash advance facility	10,000	10,000
Amount drawn down at 30 June	-	-
Undrawn facilities at 30 June	10,000	10,000

Repayment of facilities is done either through the use of cash received from distributions or the sale of securities, or by rolling existing facilities into new ones. Facilities when utilised are usually drawn down for no more than three months.

D3. Revaluation Reserve

	2020	2019
	\$'000	\$'000
Opening balance at 1 July 2019	36,784	39,285
Gains on investment portfolio	10,893	5,651
Deferred tax on above	(3,317)	(1,298)
Transfer to realised capital gains reserve for realised gains	(4,285)	(6,854)
	40,075	36,784

This reserve is used to record increments and decrements on the revaluation of the investment portfolio as described in accounting policy Note A2.

Notes to the Financial Statements

continued

D4. Realised Capital Gains Reserve

	2020 \$'000		2019 \$'000			
	Taxable Realised Gains	Difference Between Tax and Accounting		Taxable Realised Gains	Difference Between Tax and Accounting	
	(Net of Tax)	Costs	Total	(Net of Tax)	Costs	Total
Opening balance at 1 July	7,357	12,280	19,637	8,600	12,121	20,721
Dividends paid	(8,238)	-	(8,238)	(7,938)	-	(7,938)
Cumulative taxable realised (losses)/ gains for period	2,240	2,717	4,957	9,565	159	9,724
Tax on realised gains/(losses)	(672)	-	(672)	(2,870)	-	(2,870)
	687	14,997	15,684	7,357	12,280	19,637

This reserve records gains or losses after applicable taxation arising from disposal of securities in the investment portfolio as described in A2. The difference between tax and accounting costs is a result of realised gains or losses being accounted for on an average cost basis, whilst taxable gains or losses are made based on the specific cost of the actual stock sold – i.e. on a parcel selection basis. These differences also include non-taxable realised gains or losses, e.g. losses under off-market buy-backs.

D5. Retained Profits

	2020 \$'000	2019 \$'000
Opening balance at 1 July	4,965	10,604
Dividends paid	(1,373)	(12,654)
Profit for the year	5,963	7,015
	9,555	4,965

This reserve relates to past profits.

D6. Share Capital

			Number of Shares	Issue Price	Paid-up Capital
Date	Details	Notes	'000	\$	\$'000
30/6/2018	Balance		261,500		174,748
24/8/2018	Dividend Reinvestment Plan	i	4,284	0.91	3,899
7/11/2018	Share Purchase Plan	ii	5,023	0.86	4,319
22/2/2019	Dividend Reinvestment Plan	i	3,779	0.86	3,250
Various	Costs of issue		-		(48)
30/6/2019	Balance		274,586		186,168
23/8/2019	Dividend Reinvestment Plan	i	3,938	0.87	3,426
Various	Costs of issue		-		(13)
30/6/2020	Balance		278,524		189,581

 Shareholders elect to have all or part of their dividend payment reinvested in new ordinary shares under the Dividend Reinvestment Plan (DRP). The price of the new DRP shares is based on the average selling price of shares traded on the Australian Securities Exchange (ASX) and Chi-X in the five days after the shares begin trading ex-dividend.

ii. During the year ended 30 June 2019 the Company announced a Share Purchase Plan (SPP). The SPP issue price was set at a nil discount to the volume-weighted average price of AMCIL shares traded on the Australian Securities Exchange (ASX) and Chi-X over the five trading days up to, and including, the day on which the SPP offer was scheduled to close.

All shares have been fully paid, rank pari passu and have no par value.

E. Income Statement Reconciliations

E1. Reconciliation of Net Cash Flows From Operating Activities to Profit

	2020	2019
	\$'000	\$'000
Profit for the year	5,963	7,015
Sale from trading portfolio to investment portfolio	-	(847)
Increase/(decrease) in options written portfolio	(1,217)	157
Dividends received as securities under DRP investments	(368)	(492)
Decrease/(increase) in current receivables	2,274	4,077
 Less increase/(decrease) in receivables for investment portfolio 	(1,826)	(4,095)
Increase/(decrease) in deferred tax liabilities	2,768	(1,621)
- Less (increase)/decrease in deferred tax liability on investment portfolio	(2,645)	1,572
Increase/(decrease) in current payables	2	(80)
Increase/(decrease) in provision for tax payable	256	(614)
– Less CGT provision	(672)	(2,870)
 Add taxes paid on capital gains 	915	2,242
Net cash flows from operating activities	5,450	4,444

E2. Tax Reconciliations

	2020 \$'000	2019 \$'000
Tax Expense Composition		
Charge for tax payable relating to the current year	540	224
Over provision in prior years	(39)	(31)
(Increase)/decrease in deferred tax assets	123	(49)
	624	144
Amounts Recognised Directly Through Other Comprehensive Income		
Net movement in tax liabilities relating to capital gains tax on the movement in gains		
in the investment portfolio	3,317	1,298
	3,317	1,298

Deferred Tax Assets and Liabilities

The deferred tax balances are attributable to:

	2020	2019
	\$'000	\$'000
(a) Tax on unrealised gains or losses in the options written portfolio	-	184
(b) Provisions and expenses charged to the accounting profit which are not yet tax deductible	47	46
(c) Interest and dividend income receivable which is not assessable for tax until receipt	(33)	(93)
	14	137
Movements:		
Opening asset/(liability) balance at 1 July	137	88
Credited/(charged) to Income Statement	(123)	49
	14	137

Deferred tax assets arise when provisions and expenses have been charged but are not yet tax deductible. These assets are realised when the relevant items become tax deductible, as long as enough taxable income has been generated to claim the assets against, and as long as there are no changes to the tax legislation that affect AMCIL's ability to claim the deduction. As noted in B2, deferred tax assets and liabilities have been calculated at a rate of 30 per cent (2019: 30 per cent).

Notes to the Financial Statements

continued

F. Further Information

This section covers information that is not directly related to specific line items in the financial statements, including information about related party transactions, assets pledged as security and other statutory information.

F1. Related Parties

All transactions with deemed related parties were made on normal commercial terms and conditions and approved by independent Directors.

F2. Remuneration of Auditors

During the year the auditor earned the following remuneration:

	2020	2019
	\$	\$
PricewaterhouseCoopers		
Audit or review of financial reports	104,678	89,752
Non-audit services		
Taxation compliance services	9,264	9,039
Total remuneration	113,942	98,791

F3. Segment Reporting

Operating segments are reported in a manner consistent with the internal reporting used by the chief operating decision-maker. The Board, through its sub-committees, has been identified as the chief operating decision-maker, as it is responsible for allocating resources and assessing performance of the operating segments.

Description of Segments

The Board makes the strategic resource allocations for AMCIL. AMCIL has therefore determined the operating segments based on the reports reviewed by the Board, which are used to make strategic decisions.

The Board is responsible for AMCIL's entire portfolio of investments and considers the business to have a single operating segment. The Board's asset allocation decisions are based on a single, integrated investment strategy, and AMCIL's performance is evaluated on an overall basis.

Segment Information Provided to the Board

The internal reporting provided to the Board for AMCIL's assets, liabilities and performance is prepared on a consistent basis with the measurement and recognition principles of Australian Accounting Standards, except that net assets are reviewed both before and after the effects of capital gains tax on investments (as reported in AMCIL's Net Tangible Asset announcements to the ASX).

Other Segment Information

Revenues from external parties are derived from the receipt of dividend, distribution and interest income, and income arising on the trading portfolio and realised income from the options portfolio.

AMCIL is domiciled in Australia and most of AMCIL's income is derived from Australian entities or entities that maintain a listing in Australia. AMCIL has a diversified portfolio of investments, with no investment comprising more than 10 per cent of AMCIL's income, including realised income from the trading and options written portfolios (2019: two – BHP (13.8 per cent) and Westpac (10.2 per cent)).

F4. Summary of Other Accounting Policies

This general purpose Financial Report has been prepared in accordance with Australian Accounting Standards, Interpretations issued by the Australian Accounting Standards Board and the *Corporations Act 2001*. This Financial Report has been authorised for issue on 28 July 2020 in accordance with a resolution of the Board and is presented in the Australian currency. The Directors of AMCIL have the power to amend and reissue the Financial Report.

AMCIL has attempted to improve the transparency of its reporting by adopting 'plain English' where possible. Key 'plain English' phrases and their equivalent AASB terminology are as follows:

Phrase	AASB Terminology
Market value	Fair value for actively traded securities
Cash	Cash and cash equivalents
Share capital	Contributed equity
Options	Derivatives written over equity instruments that are valued at fair value through profit or loss

AMCIL complies with International Financial Reporting Standards (IFRS). AMCIL is a 'for profit' entity.

AMCIL has not applied any Australian Accounting Standards or AASB Interpretations that have been issued as at balance date but are not yet operative for the year ended 30 June 2020 ('the inoperative standards'). The impact of the inoperative standards has been assessed and the impact has been identified as not being material. AMCIL only intends to adopt inoperative standards at the date at which their adoption becomes mandatory.

Basis of Accounting

The financial statements are prepared using the valuation methods described in A2. All other items have been treated in accordance with the historical cost convention.

Fair Value of Financial Assets and Liabilities

The fair value of cash and cash equivalents, and non-interest bearing monetary financial assets and liabilities of AMCIL approximates their carrying value.

Rounding of Amounts

AMCIL is a company of the kind referred to in the ASIC Corporations (Rounding in Financial/Directors' Reports) Instrument 2016/191, relating to the 'rounding off' of amounts in the Financial Report. Amounts in the Financial Report have been rounded off in accordance with that Instrument, to the nearest thousand dollars, or in certain cases, to the nearest dollar.

DIRECTORS' DECLARATION

In the Directors' opinion:

- 1) the financial statements and notes set out on pages 21 to 39 are in accordance with the Corporations Act 2001 including:
 - a) complying with the Accounting Standards, the Corporations Regulations 2001 and other mandatory professional reporting requirements; and
 - b) giving a true and fair view of the Company's financial position as at 30 June 2020 and of its performance for the financial year ended on that date; and
- 2) there are reasonable grounds to believe that the Company will be able to pay its debts as and when they become due and payable.

Note F4 to the financial statements confirms that the financial statements also comply with International Financial Reporting Standards as issued by the International Accounting Standards Board.

This declaration is made in accordance with a resolution of the Directors.

This declaration has been made after receiving the declarations required to be made to the Directors by the Managing Director and the Chief Financial Officer regarding the financial statements in accordance with Section 295A of the *Corporations Act 2001* for the financial year ended 30 June 2020.

The declarations received were that, in the opinion of the Managing Director and the Chief Financial Officer to the best of their knowledge, the financial records of the Company have been properly maintained, that the financial statements comply with accounting standards and that they give a true and fair view.

BB Teele Chairman

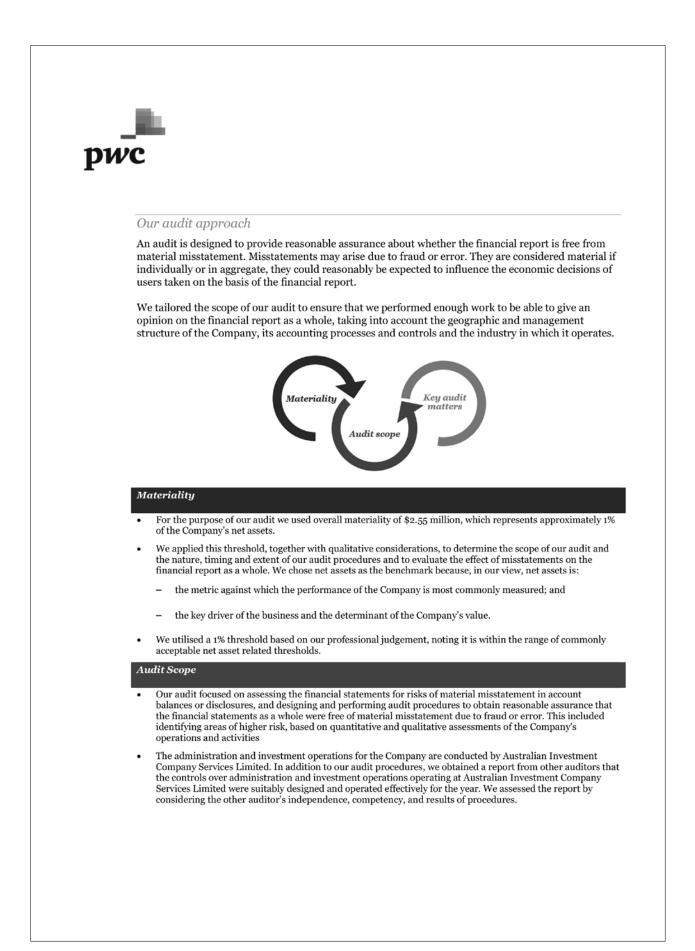
Melbourne 28 July 2020

INDEPENDENT AUDIT REPORT



INDEPENDENT AUDIT REPORT

continued



pwc

Key audit matters

Key audit matters are those matters that, in our professional judgement, were of most significance in our audit of the financial report for the current period. The key audit matters were addressed in the context of our audit of the financial report as a whole, and in forming our opinion thereon, and we do not provide a separate opinion on these matters. Further, any commentary on the outcomes of a particular audit procedure is made in that context. We communicated the key audit matters to the Audit Committee.

Key audit matter	How our audit addressed the key audit matter
Existence and valuation of Investment Portfolio Refer to note A2 \$269.6m	1) Performed an investment reconciliation of the investments balance from the opening investment balance, addition/subtraction of purchases, sales and other relevant transactions and agreeing back to the 30 June 2020 balance.
The Investment Portfolio consists mainly of listed Australian equities.	2) Obtained the purchases and sales listing for the year ended 30 June 2020, and
Whilst there is no significant judgement in determining the valuation of the Company's investments, investments represent a key measure of the Company's performance and comprise a significant proportion of total assets in the balance sheet. The fluctuations in investment valuation will also impact the realised and unrealised gains/(losses) recognised in the statement of comprehensive income, which also affects the deferred tax provisions. Given the pervasive nature investments have on the Company's key financial metrics, we determined the existence and valuation of investments to be a key audit matter.	 agreed a sample of purchases and sales to original contracts; and agreed a sample of original contracts to the purchases and sales listing. 3) Agreed all the investment quantity holdings at 30 June 2020 to third party registry sources. 4) Agreed all listed equities investment prices to third party market pricing sources.

INDEPENDENT AUDIT REPORT

continued



	Report on the remuneration report	
ended 30 June 2020. In our opinion, the remuneration report of AMCIL Limited for the year ended 30 June 2020 complexity section 300A of the Corporations Act 2001. Responsibilities The directors of the Company are responsible for the preparation and presentation of the remuneration report in accordance with section 300A of the Corporations Act 2001. Our responsible is to express an opinion on the remuneration report, based on our audit conducted in accordance we Australian Auditing Standards. PricewaterhouseCoopers Nadia Carlin Melboording		
with section 300A of the Corporations Act 2001. Responsibilities The directors of the Company are responsible for the preparation and presentation of the remuneration report in accordance with section 300A of the Corporations Act 2001. Our responsible is to express an opinion on the remuneration report, based on our audit conducted in accordance we Australian Auditing Standards. Proceeding Coopers Nadia Carlin Melboor		7 of the directors' report for the y
The directors of the Company are responsible for the preparation and presentation of the remuneration report in accordance with section 300A of the Corporations Act 2001. Our responsible is to express an opinion on the remuneration report, based on our audit conducted in accordance we Australian Auditing Standards. Processory PricewaterhouseCoopers Nadia Carlin Melboor		year ended 30 June 2020 compli
remuneration report in accordance with section 300A of <i>the Corporations Act 2001</i> . Our responsible is to express an opinion on the remuneration report, based on our audit conducted in accordance we Australian Auditing Standards. Proceeding Coopers Nadia Carlin Melboo	Responsibilities	
PricewaterhouseCoopers	remuneration report in accordance with section 300A of <i>the Corpo</i> is to express an opinion on the remuneration report, based on our a	rations Act 2001. Our responsib
Nadia Carlin Melboo	Promende ma cam	
Nadia Carlin Melboo	PricewaterhouseCoopers	
	Nodra Carlin	
Partner 28 July 2	Nadia Carlin	Melbou
	Partner	28 July 20

OTHER INFORMATION

Information About Shareholders

At 17 July 2020 there were 3,175 holdings of shares. These holdings were distributed in the following categories:

		% of Share
Size of Holding	Holdings	Capital
1 to 1,000	412	0.04
1,001 to 5,000	379	0.39
5,001 to 10,000	335	0.95
10,001 to 100,000	1,560	21.60
100,000 and over	489	77.03
		100%
Percentage held by the 20 largest holders	37.64%	
Average shareholding	87,724	

There were 303 shareholdings of less than a marketable parcel of \$500 (527 shares).

Voting Rights of Ordinary Shares

The Constitution provides for votes to be cast:

- i) on a show of hands, one vote for each shareholder; and
- ii) on a poll, one vote for each fully paid ordinary share.

Major Shareholders

The 20 largest registered shareholders of the Company's ordinary shares as at 17 July 2020 are noted below:

Rank	Name	Units	% Units
1	Bruce Teele	50,014,141	17.96
2	Djerriwarrh Investments Ltd	10,599,254	3.81
3	HSBC Custody Nominees (Australia) Limited	5,341,757	1.92
4	Invia Custodian Pty Limited < Terrence A Campbell Esq A/C>	4,948,768	1.78
5	Invia Custodian Pty Limited < Christine Joy Campbell A/C>	4,939,257	1.77
6	Ross Barker	4,861,871	1.75
7	Ancona Valley Holdings Pty Ltd < Roswell Super Fund A/C>	3,852,494	1.38
8	Invia Custodian Pty Limited < Fobsha Pty Ltd A/C>	2,510,000	0.90
9	Riga (QLD) Pty Ltd <krohn a="" c="" f="" family="" s=""></krohn>	2,132,347	0.77
10	Jonathan Webster	2,024,084	0.73
11	Prof Peter Glow + Mrs Roslyn Ann Glow	1,892,518	0.68
12	FFSF Asset Management Pty Ltd <ff a="" c="" fund="" super=""></ff>	1,518,253	0.55
13	Roger Brown	1,475,838	0.53
14	Gardiole Pty Ltd The RH Myer Super Fund	1,400,000	0.50
15	Somoke Pty Limited < Pulman Super Fund A/C>	1,383,781	0.50
16	Isomet Pty Ltd <cowan a="" c="" fund="" super=""></cowan>	1,263,688	0.45
17	Parsley Investments Pty Ltd < Paterson Superannuation A/C>	1,255,515	0.45
17	JDB Services Pty Ltd <rac &="" a="" brice="" c="" invest="" jd=""></rac>	1,231,293	0.44
19	Annieandjohnpaterson Foundation Ltd < Paterson Foundation A/C>	1,100,000	0.39
20	Somoke Pty Limited < Pulman Super Fund A/C>	1,088,944	0.39

Substantial Shareholders

The Company has been notified of substantial shareholdings as follows:

Holder	Number of Shares	Date Notified
Bruce B Teele	50,014,141*	26/08/2019

* Shareholding as per last substantial shareholding notification. Current shareholding reflected on page 46.

Transactions in Securities

During the year ended 30 June 2020, the Company recorded 592 transactions in securities. \$654,077 in brokerage (including GST) was paid or accrued for the year.

Holdings of Securities

At 30 June 2020

Details of the Company's portfolios are given below. The list should not, however, be used to evaluate portfolio performance or to determine the net asset backing per share (which is recorded each month on the toll free telephone service at 1800 780 784).

Code	Name	Principal Activity	Number Held 2019 '000	Number Held 2020 '000	Market Value 2020 \$'000
AIA	Auckland International Airport		0	604	3,721
APA	APA Group	Owns and operates energy infrastructure assets and businesses	0	429	4,776
ARB	ARB Corporation	Manufacturer and distributor of four-wheel drive vehicle accessories in Australia and internationally	310	415	7,454
ASX	ASX	Operates Australia's largest securities exchange	0	13	1,067
BHP	BHP Group	Diversified international resources company	355	460	16,477
BRG	Breville Group	Manufacturer and wholesaler of electrical consumer products	240	249	5,672
BXB	Brambles	Global provider of supply chain management and logistics solutions	445	550	5,979
CAR	Carsales.com	Owns and operates Australia's largest automotive classifieds business and invests in a number of international online automotive websites	507	507	8,994
CBA	Commonwealth Bank of Australia	Banking and wealth management services	128	78	5,415
СОН	Cochlear	Provides implantable hearing solutions, operating throughout the Americas, Europe and Asia Pacific. Its products include cochlear, bone conduction and acoustic implants	0	29	5,398
CSL	CSL	Global healthcare company that researches, develops, manufactures and markets products to treat and prevent serious human medical conditions	79	89	25,543
CWY	Cleanaway Waste Management	Australia's largest waste management provider focusing on solid waste, liquid waste, health and industrial waste services	0	2,565	5,643
EQT	EQT Holdings	Provider of private client, trustee, estate administration and funds management services	262	227	5,614
GMG	Goodman Group	Develops, owns, and manages industrial property and business space in Australia and overseas	0	570	8,465
IRE	IRESS	Technology company that provides software to the financial management industry	450	315	3,455
JHX	James Hardie Industries	Building materials company focused on fibre cement products, predominantly in the United States	416	310	8,531
MAQ	Macquarie Telecom Group	Provides voice and telecommunication services as well as data hosting and co-location services to businesses and government customers	0	236	10,384

Code	Name	Principal Activity	Number Held 2019 '000	Number Held 2020 '000	Market Value 2020 \$'000
MFT	Mainfreight (NZX listed)	Provider of managed warehousing and international and domestic freight forwarding services	329	340	12,526
MQG	Macquarie Group	Diversified financial services business operating in banking, financial advisory, investment and funds management services	85	102	12,076
NAB	National Australia Bank	Banking and wealth management services	460	557	10,150
NXT	NEXTDC	Owns and operates large scale data centres across Australia			5,928
OCL	Objective Corporation	Technology company that supplies software and services to the government and enterprise sectors	1,395	924	6,816
OSH	Oil Search	Oil and gas explorer, developer and producer with assets predominantly in PNG	925	2,005	6,356
QUB	Qube Holdings	Australia's leading provider of integrated import and export logistics services	2,407	2,426	7,060
REA	REA Group	Leading digital media business focusing on online property portals in Australia and overseas	0	41	4,428
REH	Reece	Distributor and retailer of plumbing, building and hardware supplies	575	701	6,440
RHC	Ramsay Health Care	Provider of healthcare services and the operation of hospitals and day surgery facilities in Asia Pacific, United Kingdom and France	74	135	8,947
SEK	Seek	Operator of employment classifieds websites in Australia and Asia with investments in the online education and training sector	277	283	6,184
SYD	Sydney Airport	Owns and operates the Sydney International Airport	804	1,229	6,966
TCL	Transurban Group	Developer and operator of toll roads in Australia and overseas	635	848	11,982
WES	Wesfarmers	Diversified conglomerate with retailing operations in department stores, home improvement and office supplies. The group also operates businesses involved in energy, chemicals, fertilisers and industrial and safety products	146	355	15,915
WOW	Woolworths Group	Operates general merchandise consumer stores and supermarkets in Australia and New Zealand	87	240	8,947
XRO	Xero	Develops accounting software for small and medium sized businesses in New Zealand, Australia, the United Kingdom and the United States	70	70	6,308
Total					269,617

Major Transactions in the Investment Portfolio

Acquisitions	Cost \$'000
Wesfarmers	8,291
Goodman Group	8,178
Woolworths Group	6,006
Macquarie Telecom Group	5,373
Cleanaway Waste Management	5,172

	Proceeds
Disposals	\$'000
Westpac [#]	10,336
Wellcom Group (takeover by Innocean Worldwide)#	7,605
Reliance Worldwide Corporation#	5,476
Sonic Healthcare#	5,321
AUB Group#	4,726
Lifestyle Communities [#]	4,561

Complete disposals from the portfolio.

New Companies Added to the Portfolio

Woolworths Group (re-entered) Goodman Group Macquarie Telecom Group Cleanaway Waste Management APA Group Cochlear REA Group Auckland International Airport ASX

Sub-underwriting

During the year the Company participated as a sub-underwriter in the following issues of securities:

Company	Underwritten By	Description	Amount Underwritten
Qube Holdings Limited	UBS AG/Merrill Lynch Equities	1 for 6.35 pro-rata accelerated entitlement offer for c. \$500 million	\$475,968

Share Capital Changes

		Price/
Date	Туре	Amount
23-Aug-19	DRP	\$0.87
22-Feb-19	DRP	\$0.86
7-Nov-18	Share Purchase Plan	\$0.86
24-Aug-18	DRP	\$0.91
24-Aug-17	DRP	\$0.88
25-Aug-16	DRP	\$0.95
4-Mar-16	Share Purchase Plan	\$0.83
25-Aug-15	DRP	\$0.85
18-Nov-14	Share Purchase Plan	\$0.86
26-Aug-14	DRP	\$0.94
8-Oct-13	Share Purchase Plan	\$0.85
27-Aug 13	DRP	\$0.87
5-Jan-11	Share Purchase Plan	\$0.64
27-Aug-10	DRP	\$0.60
11-Dec-09	Share Purchase Plan	\$0.64
27-Aug-09	DRP	\$0.59
15-Aug-08	DRP	\$0.62
27-Aug-07	DRP	\$0.75
Various	Exercise of options	\$0.50
23-Jan-04	Share issue	\$0.50
19-Dec-03	Capital consolidation 1 for 16	
15-Aug-03	Capital return	\$0.40
23-May-03	Capital return	\$0.40
11-Mar-03	Capital return	\$0.40
17-Jan-03	Capital return	\$0.32
18-Nov-02	Capital return	\$0.33
7-Apr-00	1-for-5 rights issue	\$2.00
24-Jan-00	Exercise of JBWere Option	\$2.00
10-Sep-99	DRP	\$2.54
2-Jun-99	1-for-3 rights issue	\$2.40
15-Mar-99	DRP	\$2.38
16-Sep-98	DRP	\$2.14
17-Jun-98	1-for-2 rights issue	\$2.00
27-Mar-98	DRP	\$2.17
12-Sep-97	Dividend Reinvestment Plan ('DRP')	\$1.95
18-Oct-96	Initial issue	\$2.00

Company Particulars

AMCIL Limited (AMCIL)

ABN 57 073 990 735

Directors

Bruce B Teele, Chairman Robert M Freeman, Managing Director Ross E Barker Roger G Brown Michael J Hirst Siobhan L McKenna Rupert Myer AO Jonathan J Webster AM

Company Secretaries

Matthew J Rowe Andrew JB Porter

Auditor

PricewaterhouseCoopers Chartered Accountants

Country of Incorporation

Australia

Registered Office and Mailing Address

Level 21, 101 Collins Street Melbourne, Victoria 3000

Contact Details

Telephone	(03) 9650 9911
Facsimile	(03) 9650 9100
Email	invest@amcil.com.au
Website	amcil.com.au

For enquiries regarding net asset backing (as advised each month to the Australian Securities Exchange):

Telephone 1800 780 784 (toll free)

Shareholder Information

Share Registrar

Computershare Investor Services Pty Ltd Yarra Falls 452 Johnston Street Abbotsford, Victoria 3067

Shareholder

Enquiry Line	1300 653 916
	+61 3 9415 4224 (from overseas)
Facsimile	+61 3 9473 2500
Website	investorcentre.com/contact

For all enquiries relating to shareholdings, dividends and related matters, please contact the share registrar as above.

Securities Exchange Code

AMH Ordinary shares

Annual General Meeting

Time	1.30pm
Date	Thursday 8 October 2020

Note the AGM will be a virtual meeting conducted online and via telephone. The subsequent interstate investor meetings will not be held this year.

A/\CIL



Annual Review 2020



A Focused Portfolio of Australian Equities

Contents Summarised Statement 2 5 Year Summary 19 of Changes in Equity 4 About the Company 20 Holdings of Securities 6 **Review of Operations** and Activities 23 Maior Transactions in the Investment Portfolio **Top 20 Investments** 16

- 17 Income Statement
- 18 Balance Sheet

- 24 Company Particulars
- 25 Shareholder Information

AMCIL MANAGES A FOCUSED PORTFOLIO COVERING LARGE AND SMALL COMPANIES IN THE AUSTRALIAN EQUITY MARKET. AS A RESULT, SMALL COMPANIES BY MARKET SIZE CAN HAVE AN EQUALLY IMPORTANT IMPACT ON PORTFOLIO RETURNS AS LARGER COMPANIES IN THE AUSTRALIAN MARKET.

Year in Summary

	2020	
Profit for the Year	\$6.0m	Down 15% from 2019
Total Fully Franked Dividend	2.5¢	7 cents total in 2019 including 3.5 cent special and interim dividend
Total Portfolio Return	7.6% Including franking*	S&P/ASX 200 Accumulation Index including franking* -6.6%
Total Shareholder Return	13.0%	Share price plus dividend including franking*
Management Expense Ratio	0.66%	0.72% in 2019
Total Portfolio	\$278.8m	Including cash at 30 June \$266.2 million in 2019

5 Year Summary

Profit After Tax (\$ Million)



Net Profit Per Share (Cents)



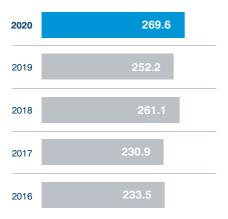
Dividends Per Share (Cents)^(a)



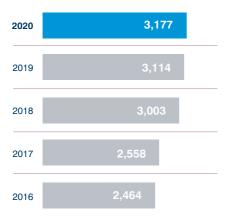
Net Asset Backing Per Share (Cents)^(c)



Investments at Market Value (\$ Million)^(d)



Number of Shareholders (30 June)



Notes

- (a) 2019 final dividend carried 4.29 cents attributable 'LIC gain' per share, 2019 interim: 1.43 cents, 2018: 2.76 cents, 2017: 2.1 cents, 2016: nil.
- (b) Includes 3.5 cents dividend paid in February 2019.
- (c) Net asset backing per share based on year-end data before the provision for the final (and where applicable, special) dividend. The figures do not include a provision for capital gains tax that would apply if all securities held as non-current investments had been sold at balance date as Directors do not intend to dispose of the portfolio.
- (d) Excludes cash.

About the Company

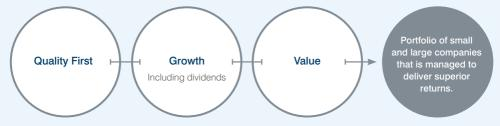
AMCIL manages a focused portfolio covering large and small companies in the Australian equity market. As a result, small companies by market size can have an equally important impact on portfolio returns as larger companies in the Australian market.

Investment Objectives

Attractive returns through strong capital growth in the portfolio over the medium to long term.

The generation of fully franked dividends.

How AMCIL Invests - What We Look For in Companies



We seek to create a diversified portfolio of quality companies which are likely to sustainably grow their earnings and dividends over a medium to long term timeframe.

Our assessment of quality includes criteria such as the board and management, financial position, pricing power as well as some key financial metrics such as return on capital employed, return on equity, the level of gearing in the balance sheet, margins and free cash flow. The structure of the industry and a company's competitive position in its industry are also important indicators of quality. Linked to this assessment of quality is the ability of companies to grow earnings over time, which ultimately should produce good dividend and capital growth.

As a long term investor, Environmental, Social and Governance (ESG) analysis is integrated into AMCIL's investment framework:

- AMCIL will seek to invest in companies that have strong governance and risk management processes that include environmental and social risks.
- The remuneration structures proposed and used by the boards of the companies in which AMCIL invests are assessed as we are seeking remuneration plans and outcomes that align with AMCIL's (and AMCIL's own investors') interests as long term shareholders.
- AMCIL supports engagement with its investee companies on these issues, and will vote as shareholders accordingly.

Recognising value is also an important aspect of AMCIL's investment approach. Our assessment of value tries to reflect the opportunity a business has to prosper and thrive over the medium to long term.

Given the focused nature of the portfolio, AMCIL is more active in managing the holdings. Our preference is that positions will be held for the long term. However, in managing the risk in the portfolio, the Company is prepared to scale back or exit holdings completely if the investment case alters markedly, the position becomes too large in the portfolio or share prices become excessively high. In managing the portfolio in this way, we believe AMCIL can offer investors returns in excess of the S&P/ASX 200 over the long term.

Given the greater concentration of the portfolio, there may be periods when the performance of AMCIL can vary quite markedly from the Index. The objective is to deliver outperformance over the medium to long term.

From time to time, the Company also uses options written against some of its investments and a small trading portfolio to generate additional income.

The other important feature to note is AMCIL's dividend policy of maximising the distribution of available franking credits each year. As a result, the amount of fully franked dividends are likely to fluctuate from year to year.

Review of Operations and Activities

Profit and Dividend

The full year profit was \$6.0 million, down 15.0 per cent from \$7.0 million in the previous corresponding period.

Investment income was \$7.2 million, down from \$9.2 million as adjustments were made to the portfolio and some companies deferred or reduced dividends in the uncertain markets. The corresponding period last year also included a special dividend from BHP.

Partially offsetting this decline was a positive contribution from the options and trading portfolios as the Company took advantage of increased market volatility. Income from these portfolios was \$1.3 million compared with a loss of \$0.1 million in the corresponding period last year.

In line with Company's policy to distribute all available franking credits at the end of each financial year, the dividend was 2.5 cents per share fully franked. Last financial year, dividends were 7 cents per share. This included a special dividend of 1.5 cents per share fully franked and an interim dividend of 2.0 cents per share fully franked. There was no special or interim dividend paid for the financial year.



Management Expense Ratio

AMCIL's management expense ratio is 0.66 per cent which is an improvement on last year's figure of 0.72 per cent. AMCIL's portfolio is managed internally and does not charge portfolio performance fees which leads to lower costs for shareholders.

The management expense ratio compares favourably with the average fees charged by managed funds with a similar investment focus and size as AMCIL. For retail investors, these fees can typically be in excess of 1 per cent and can also include additional performance fees. This is an important consideration for investors as many funds often quote their performance returns before fees and costs.

Portfolio Returns

The societal and business environments in Australia and across the world have been dominated by the COVID-19 pandemic since the start of the 2020 calendar year. This produced a volatile investment market in the second half of the financial year and impacted a wide range of companies (Figure 1).

In the face of this market disruption, AMCIL delivered a positive portfolio return of 7.6 per cent, including franking, over the 12 months to 30 June 2020 (it is appropriate to add franking credits to total returns, given AMCIL's dividend policy seeks to maximise the distribution of franking credits, including those arising from taxable realised gains).



Review of Operations and Activities

continued

In contrast, the S&P/ASX 200 Accumulation Index returned negative 6.6 per cent, including franking, over this period (Figure 2). This result reinforces our investment approach, in what has been a challenging period.

The outperformance for the financial year can be attributed to the healthy exposure of the portfolio to large companies such as CSL, James Hardie Industries, Wesfarmers and Xero. Smaller companies that also contributed to performance were Objective Corporation, Macquarie Telecom Group (which is a new holding in the portfolio this year), Carsales.com, NEXTDC, Breville Group and Wellcom Group (which was taken over during the year). In particular, Objective Corporation and Macquarie Telecom Group (both of which are not included in an Index), more than doubled their share prices over the past 12 months as investors became attracted to these companies given their long term growth potential. AMCIL's performance was also assisted by its relatively small exposure to the major banks and real estate companies, which were down heavily over the financial year (Figure 3).



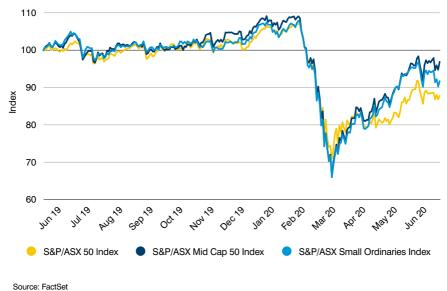
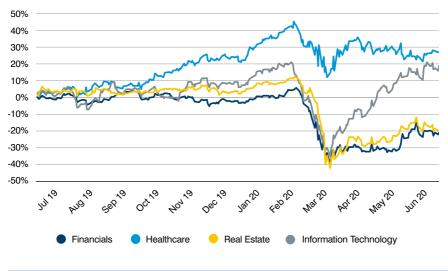




Figure 2: Portfolio and Share Price Performance – Per Annum Returns to 30 June 2020, Including Franking Credits*

* Assumes an investor can take full advantage of the franking credits. AMCIL's portfolio return is also calculated after management fees, income tax and capital gains tax on realised sales of investments. It should be noted that Index returns for the market do not include management expenses or tax.

Figure 3: Selected Sector Performances



Review of Operations and Activities

continued

AMCIL's investment approach is to have a concentrated portfolio of high-quality companies that is very different to the S&P/ASX 200 Index (Figure 4) and expected to deliver above-market growth over the long term. As a result, there will be periods when the performance of AMCIL can vary guite markedly from the Index (Figure 5). Noting the difference in annual returns from the Index, the key objective is to deliver a sustained outperformance over the medium to long term. The long term performance of the portfolio, which is more in line with the Company's investment timeframes, was 11.2 per cent per annum for the 10 years to 30 June 2020, ahead of the Index return of 9.4 per cent per annum (these returns include the full benefit of franking).

Adjustments to the Portfolio

AMCIL has maintained its focus on strengthening the quality of the portfolio over the financial year and having more concentrated exposures to companies that fit its investment criteria. This has been an ongoing process over the last two years, which has meant the number of holdings in the portfolio has been reduced from 46 to the current number of 33 over this period. The focus on quality has been particularly aimed at ensuring the business models of the companies AMCIL invests in have a long term sustainable competitive advantage and financial risk is low given their strong balance sheets. In this context, we increased our holding in Wesfarmers and reintroduced Woolworths Group back into the portfolio. A number of new companies were also added to the portfolio throughout the financial year. This included, Goodman Group, Macquarie Telecom Group, Cleanaway Waste Management, APA Group, REA Group and ASX. Recent market volatility also produced opportunities to participate in attractively priced equity raisings in Cochlear, Auckland International Airport, Reece, Ramsav Health Care, Oil Search and Qube Holdings.

Major sales over the financial year included Westpac, Reliance Worldwide Corporation, Sonic Healthcare, AUB Group and Lifestyle Communities.

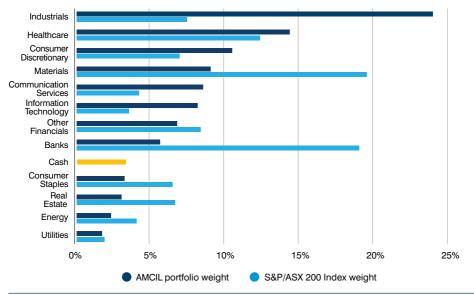
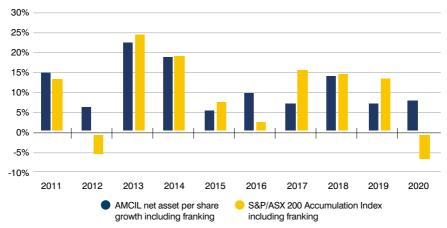


Figure 4: Investment by Sector and the Portfolio's Variance from the S&P/ASX 200 Index as at 30 June 2020





* Assumes an investor can take full advantage of the franking credits.

Review of Operations and Activities

continued

Share Price

The share price was trading at a discount of 6.4 per cent to the net asset backing (before tax on unrealised gains) at 30 June 2020, compared with a discount of 10.4 per cent at the end of the prior financial year. The share price return for the 12 months to 30 June 2020 of 13.0 per cent (including franking) was ahead of the portfolio return of 7.6 per cent (including franking) for this period.

Importantly, over a long term 10-year period, the share price return has performed well against the portfolio return, with the share price up 12.1 per cent per annum to 30 June 2020 versus the portfolio which was up 11.2 per cent per annum over this period (both figures include franking).

Figure 7 outlines the benefit of compound returns and the value of AMCIL's investment approach. It shows the total share price return (including dividends and the full benefit of franking credits) from an investment of \$1,000 in AMCIL shares over a 10-year period relative to the return from the ASX 200 Accumulation Index, including franking credits.



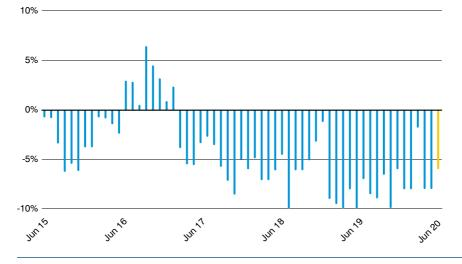
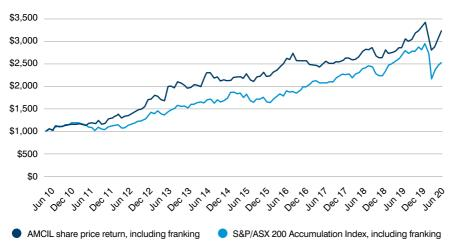


Figure 6: Share Price Discount/Premium to Net Asset Backing per Share

Figure 7: 10-year Share Price Return of AMCIL Including Dividends and the Full Benefit of Franking Credits



Note assumes the reinvestment of dividends. This chart calculates the benefit of franking credits at the time dividends are paid for both AMCIL and the Index. In practice there is a timing difference between receipt of the dividend and the realisation of the franking benefit in the following tax year.



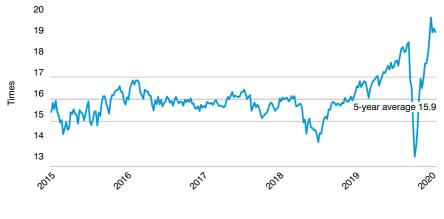
Review of Operations and Activities



Moving Forward

Business conditions are very likely to remain subdued as the pathway out of the economic environment brought on by the COVID-19 pandemic continues to be very unclear. However, with other asset classes delivering low returns, Australian equities are likely to remain attractive, even though valuations are high (Figure 8). From AMCIL's perspective, we are pleased with the composition of the portfolio, with holdings across a diversified range of industries and with attractive medium to long term growth prospects. Given this, we believe we can be patient, selectively adding to investments should value opportunities present themselves in quality companies during any further market dislocation.

Figure 8: Valuation of the Market – Price Earnings Ratio of the S&P/ASX 200 Index



Source: FactSet

Top 20 Investments

As at 30 June 2020

Includes investments held in both the investment and trading portfolios.

Valued at Closing Prices at 30 June 2020

		Total Value \$ Million	% of the Portfolio
1	CSL	25.5	9.5
2	BHP	16.5	6.1
3	Wesfarmers	15.9	5.9
4	Mainfreight	12.5	4.6
5	Macquarie Group	12.1	4.5
6	Transurban Group	12.0	4.4
7	Macquarie Telecom Group	10.4	3.9
8	National Australia Bank	10.2	3.8
9	Carsales.com	9.0	3.3
10	Woolworths Group	8.9	3.3
11	Ramsay Health Care	8.9	3.3
12	James Hardie Industries	8.5	3.2
13	Goodman Group	8.5	3.1
14	ARB Corporation	7.5	2.8
15	Qube Holdings	7.1	2.6
16	Sydney Airport	7.0	2.6
17	Objective Corporation	6.8	2.5
18	Reece	6.4	2.4
19	Oil Search	6.4	2.4
20	Xero	6.3	2.3
Tota	al	206.3	

Income Statement

For the Year Ended 30 June 2020

	2020 \$'000	2019 \$'000
Dividends and distributions	7,074	8,984
Revenue from deposits and bank bills	104	199
Net gains/(losses) on trading portfolio	393	(376)
Income from options written portfolio	857	251
Other revenue	54	10
Total income	8,482	9,068
Finance costs	(98)	(63)
Administration expenses	(1,797)	(1,846)
Profit before income tax	6,587	7,159
Income tax expense	(624)	(144)
Profit for the year	5,963	7,015
	Cents	Cents
Profit for the year per share	2.15	2.60

Balance Sheet

As at 30 June 2020

	2020 \$'000	2019 \$'000
Current assets		
Cash	9,190	13,988
Receivables	719	2,993
Total current assets	9,909	16,981
Non-current assets		
Deferred tax assets	14	137
Investment portfolio	269,617	253,395
Total non-current assets	269,631	253,532
Total assets	279,540	270,513
	210,040	270,010
Current liabilities		
Payables	175	173
Tax payable	1,107	851
Options sold	-	1,217
Total current liabilities	1,282	2,241
Non-current liabilities		
Deferred tax liabilities – investment portfolio	23,363	20,718
Total non-current liabilities	23,363	20,718
Total liabilities	24,645	22,959
Net assets	254,895	247,554
	,	,
Shareholders' equity		
Share capital	189,581	186,168
Revaluation reserve	40,075	36,784
Realised capital gains reserve	15,684	19,637
Retained profits	9,555	4,965
Total shareholders' equity	254,895	247,554

Summarised Statement of Changes in Equity

For the Year Ended 30 June 2020

	2020 \$'000	2019 \$'000
Total equity at the beginning of the year	247,554	245,358
Dividends paid	(9,611)	(20,592)
Shares issued – Dividend Reinvestment Plan	3,426	7,149
 Share Purchase Plan 	-	4,319
Costs of share issues	(13)	(48)
Total transactions with shareholders	(6,198)	(9,172)
Profit for the year	5,963	7,015
Revaluation of investment portfolio	10,893	5,651
Provision for tax on revaluation	(3,317)	(1,298)
Revaluation of investment portfolio (after tax)	7,576	4,353
Total comprehensive income for the year	13,539	11,368
Realised gains on securities sold	4,957	9,724
Tax expense on realised gains on securities sold	(672)	(2,870)
Net realised gains on securities sold	4,285	6,854
Transfer from revaluation reserve to realised gains reserve	(4,285)	(6,854)
Total equity at the end of the year	254,895	247,554

A full set of AMCIL's accounts are available on the Company's website.

Holdings of Securities

At 30 June 2020

Details of the Company's portfolios are given below. The list should not, however, be used to evaluate portfolio performance or to determine the net asset backing per share (which is recorded each month on the toll free telephone service at 1800 780 784).

Code	Name	Principal Activity	Number Held 2019 '000	Number Held 2020 '000	Market Value 2020 \$'000
AIA	Auckland International Airport	Owner and operator of New Zealand's largest airport. It operates through the following segments: aeronautical, retail and property	0	604	3,721
APA	APA Group	Owns and operates energy infrastructure assets and businesses	0	429	4,776
ARB	ARB Corporation	Manufacturer and distributor of four-wheel drive vehicle accessories in Australia and internationally	310	415	7,454
ASX	ASX	Operates Australia's largest securities exchange	0	13	1,067
BHP	BHP Group	Diversified international resources company	355	460	16,477
BRG	Breville Group	Manufacturer and wholesaler of electrical consumer products	240	249	5,672
BXB	Brambles	Global provider of supply chain management and logistics solutions	445	550	5,979
CAR	Carsales.com	Owns and operates Australia's largest automotive classifieds business and invests in a number of international online automotive websites	507	507	8,994
CBA	Commonwealth Bank of Australia	Banking and wealth management services	128	78	5,415
СОН	Cochlear	Provides implantable hearing solutions, operating throughout the Americas, Europe and Asia Pacific. Its products include cochlear, bone conduction and acoustic implants	0	29	5,398
CSL	CSL	Global healthcare company that researches, develops, manufactures and markets products to treat and prevent serious human medical conditions	79	89	25,543

Code	Name	Principal Activity	Number Held 2019 '000	Number Held 2020 '000	Market Value 2020 \$'000
CWY	Cleanaway Waste Management	Australia's largest waste management provider focusing on solid waste, liquid waste, health and industrial waste services	0	2,565	5,643
EQT	EQT Holdings	Provider of private client, trustee, estate administration and funds management services	262	227	5,614
GMG	Goodman Group	Develops, owns and manages industrial property and business space in Australia and overseas	0	570	8,465
IRE	IRESS	Technology company that provides software to the financial management industry	450	315	3,455
JHX	James Hardie Industries	Building materials company focused on fibre cement products, predominantly in the United States	416	310	8,531
MAQ	Macquarie Telecom Group	Provides voice and telecommunication services as well as data hosting and co-location services to businesses and government customers	0	236	10,384
MFT	Mainfreight (NZX listed)	Provider of managed warehousing and international and domestic freight forwarding services	329	340	12,526
MQG	Macquarie Group	Diversified financial services business operating in banking, financial advisory, investment and funds management services	85	102	12,076
NAB	National Australia Bank	Banking and wealth management services	460	557	10,150
NXT	NEXTDC	Owns and operates large scale data centres across Australia	725	600	5,928
OCL	Objective Corporation	Technology company that supplies software and services to the government and enterprise sectors	1,395	924	6,816
OSH	Oil Search	Oil and gas explorer, developer and producer with assets predominantly in PNG	925	2,005	6,356

Holdings of Securities

At 30 June 2020 continued

Code	Name	Principal Activity	Number Held 2019 '000	Number Held 2020 '000	Market Value 2020 \$'000
QUB	Qube Holdings	Australia's leading provider of integrated import and export logistics services	2,407	2,426	7,060
REA	REA Group	Leading digital media business focusing on online property portals in Australia and overseas	0	41	4,428
REH	Reece	Distributor and retailer of plumbing, building and hardware supplies	575	701	6,440
RHC	Ramsay Health Care	Provider of healthcare services and the operation of hospitals and day surgery facilities in Asia Pacific, United Kingdom and France	74	135	8,947
SEK	Seek	Operator of employment classifieds websites in Australia and Asia with investments in the online education and training sector	277	283	6,184
SYD	Sydney Airport	Owns and operates the Sydney International Airport	804	1,229	6,966
TCL	Transurban Group	Developer and operator of toll roads in Australia and overseas	635	848	11,982
WES	Wesfarmers	Diversified conglomerate with retailing operations in department stores, home improvement and office supplies. The group also operates businesses involved in energy, chemicals, fertilisers and industrial and safety products	146	355	15,915
WOW	Woolworths Group	Operates general merchandise consumer stores and supermarkets in Australia and New Zealand	87	240	8,947
XRO	Xero	Develops accounting software for small and medium sized businesses in New Zealand, Australia, the United Kingdom and the United States	70	70	6,308
Total			_		269,617

Major Transactions in the Investment Portfolio

	Cost
Acquisitions	\$'000
Wesfarmers	8,291
Goodman Group	8,178
Woolworths Group	6,006
Macquarie Telecom Group	5,373
Cleanaway Waste Management	5,172

Disposals	Proceeds \$'000
Westpac [#]	10,336
Wellcom Group (takeover by Innocean Worldwide)#	7,605
Reliance Worldwide Corporation#	5,476
Sonic Healthcare [#]	5,321
AUB Group [#]	4,726
Lifestyle Communities#	4,561

Complete disposals from the portfolio.

New Companies Added to the Portfolio

Woolworths Group (re-entered) Goodman Group Macquarie Telecom Group Cleanaway Waste Management APA Group Cochlear REA Group Auckland International Airport ASX

Company Particulars

AMCIL Limited (AMCIL)

ABN 57 073 990 735

Directors

Bruce B Teele, Chairman Robert M Freeman, Managing Director Ross E Barker Roger G Brown Michael J Hirst Siobhan L McKenna Rupert Myer AO Jonathan J Webster AM

Company Secretaries

Matthew J Rowe Andrew JB Porter

Auditor

PricewaterhouseCoopers Chartered Accountants

Country of Incorporation

Australia

Registered Office and Mailing Address

Level 21, 101 Collins Street Melbourne, Victoria 3000

Contact Details

Telephone	(03) 9650 9911
Facsimile	(03) 9650 9100
Email	invest@amcil.com.au
Website	amcil.com.au

For enquiries regarding net asset backing (as advised each month to the Australian Securities Exchange):

Telephone 1800 780 784 (toll free)

Shareholder Information

Share Registrar

Computershare Investor Services Pty Ltd Yarra Falls 452 Johnston Street Abbotsford, Victoria 3067

Shareholder

Enquiry Line	1300 653 916
	+61 3 9415 4224
	(from overseas)
Facsimile	+61 3 9473 2500
Website	investorcentre.com/contact

For all enquiries relating to shareholdings, dividends and related matters, please contact the share registrar as above.

Securities Exchange Code

AMH Ordinary shares

Annual General Meeting

Time1.30pmDateThursday 8 October 2020

Note the AGM will be a virtual meeting conducted online and via telephone. The subsequent interstate investor meetings will not be held this year.

AMCIL

Design: MDM Investorcom Printed on environmentally friendly paper



Notice of Annual General Meeting 2020



A Focused Portfolio of Australian Equities



Dear Shareholders,

On behalf of the Board of AMCIL Limited (AMCIL) I confirm that the Company's 25th Annual General Meeting (AGM) will be held on **Thursday 8 October 2020 commencing at 1.30pm (AEDT)**. Attached is our Notice of Meeting that sets out the business of the AGM.

In light of the COVID-19 pandemic, and the uncertainty surrounding a physical meeting, this year our AGM will be a virtual one and will take place via an online platform. There will not be a physical meeting venue for shareholders to attend. The Federal Treasurer has issued a Determination that permits companies to hold fully virtual annual general meetings. Whilst the Directors and I look forward to the opportunity to speak to fellow shareholders at the AGM, and the shareholder presentations we usually do around Australia, the health and safety of our employees, shareholders and the wider community is paramount. You will find details of our virtual meeting format in the attached Notice of Meeting, together with various methods for you to vote, ask questions and otherwise participate in the meeting.

To give shareholders a reasonable opportunity to participate without being physically present in the same place, all shareholders and proxyholders will be able to participate in the AGM via the online platform or telephone:



Via the online platform https://web.lumiagm.com/ using code **373 833 630** or by using the Lumi AGM app, which is available by downloading the app from the Apple App Store or Google Play Store.

Using an online platform via a computer, mobile phone or iPad/tablet device with internet access you will be able to join and participate in the meeting.

Shareholders and proxyholders will have the ability to vote and ask questions in real time during the AGM and to hear all of the discussion via the online platform, subject to connectivity of your device. You will need to provide your shareholder details (including your SRN or HIN and postcode) to be verified as a shareholder. Proxy holders will need to phone the Computershare call centre 1 hour before the meeting to obtain their login details.



Via telephone

To join via the teleconference, please use the details below:

Telephone: **1800 175 864** (free call within Australia) **130** +61 2 8373 3550 (outside Australia) Con

1300 212 365 (mobile, free call within Australia) Conference ID: **6386402**

Shareholders and proxyholders will be able to listen into the presentation and discussion and ask questions via telephone. Participants cannot vote using the teleconference facility.

The Company encourages all shareholders to submit a proxy vote ahead of the meeting, this can be done using the paper form or online via investorvote.com.au.

Questions may also be asked in advance of the meeting via email to agm@amcil.com.au. The question form is included with this Notice of Meeting.

A detailed guide on how to participate virtually is set out in the Online Meeting Guide enclosed. This Guide explains how you can ensure your browser is compatible with the online platform, as well as a step-by-step guide to successfully log in and navigate the site.

This Guide will be lodged with the ASX and is also available on our website amcil.com.au.

We look forward to your virtual attendance and being able to resume our face-to-face shareholder presentations as soon as it is safe to do so.

Yours sincerely

Bruce Teele Chairman

BUSINESS OF THE MEETING

The Annual General Meeting of AMCIL Limited, ABN: 57 073 990 735 ('Company') will be held at: 1.30pm (AEDT) on Thursday 8 October 2020.

Shareholders are requested to participate in the AGM virtually via our online AGM platform or via the appointment of a proxy. Further information on how to participate virtually is set out in this Notice and the Online Meeting Guide.

The Company has determined that, for the purpose of voting at the meeting, shares will be taken to be held by those persons recorded on the Company's register at **7.00pm (AEDT) on Tuesday 6 October 2020**.

1. Financial Statements and Reports

To consider the Directors' Report, Financial Statements and Independent Audit Report for the financial year ended 30 June 2020.

(Please note that no resolution will be required to be passed on this matter.)

2. Adoption of Remuneration Report

To consider and, if thought fit, to pass the following resolution (as an ordinary resolution):

"That the Remuneration Report for the financial year ended 30 June 2020 be adopted."

(Please note that the vote on this item is advisory only.)

3. and 4. Re-election of Directors

To consider and, if thought fit, to pass the following resolution (as an ordinary resolution):

- 3 "That Mr Roger Brown, a Director retiring from office in accordance with Rule 46 of the Constitution, being eligible is re-elected as a Director of the Company."
- 4 "That Mr Jon Webster, a Director retiring from office in accordance with Rule 46 of the Constitution, being eligible is re-elected as a Director of the Company."

By Order of the Board

Matthew Rowe Company Secretary 26 August 2020

EXPLANATORY NOTES

The Explanatory Notes below provide additional information regarding the items of business proposed for the Annual General Meeting.

IMPORTANT: Shareholders are urged to direct their proxy how to vote by clearly marking the relevant box for each item on the proxy form.

Please ensure that your properly completed proxy form reaches the share registry by the deadline of 1.30pm (AEDT) on Tuesday 6 October 2020.

1. Financial Statements and Reports

During this item there will be an opportunity for shareholders to ask questions and comment on the Directors' Report, Financial Statements and Independent Audit Report for the financial year ended 30 June 2020. No resolution will be required to be passed on this matter.

Shareholders who have not elected to receive a hard copy of the Company's 2020 Annual Report can view or download it from the Company's website at:

amcil.com.au/our-company #Companyreports

2. Adoption of Remuneration Report

Board recommendation and undirected proxies: The Board recommends that shareholders vote in FAVOUR of Item 2. The Chairman of the Annual General meeting intends to vote undirected proxies in FAVOUR of Item 2.

During this item there will be a reasonable opportunity for shareholders at the meeting to comment on and ask questions about the Remuneration Report which can be found in the Company's 2020 Annual Report.

Voting Exclusions on Item 2

Pursuant to sections 250BD and 250R of the *Corporations Act 2001* (Cth), votes may not be cast, and the Company will disregard any votes cast, on the resolution proposed in item 2 ('Resolution 2'):

- by or on behalf of any member of the key management personnel of the Company, which includes the directors, (a 'KMP member') whose remuneration details are included in the Remuneration Report, or any of their closely related parties, regardless of the capacity in which the votes are cast; or
- by any person who is a KMP member as at the time Resolution 2 is voted on at the Annual General Meeting, or any of their closely related parties, as a proxy,

unless the votes are cast as a proxy for a person who is entitled to vote on Resolution 2:

- in accordance with a direction in the proxy appointment; or
- by the Chairman of the Annual General Meeting in accordance with an express authorisation in the proxy appointment to cast the votes even if Resolution 2 is connected directly or indirectly with the remuneration of a KMP member.

If the Chairman of the Annual General Meeting is appointed, or taken to be appointed, as a proxy, the shareholder can direct the Chairman to vote for or against, or to abstain from voting on, Resolution 2 by marking the appropriate box opposite Item 2 on the proxy form.

Pursuant to sections 250BD(2) and 250R(5) of the *Corporations Act 2001*, if the Chairman of the meeting is a proxy and the relevant shareholder does not mark any of the boxes opposite Item 2, the relevant shareholder will be expressly authorising the Chairman to exercise the proxy in relation to Item 2.

For the purposes of these voting exclusions:

A 'closely related party' of a KMP member means (1) a spouse or child of the KMP member, (2) a child of the KMP member's spouse, (3) a dependant of the KMP member or of the KMP member's spouse, (4) anyone else who is one of the KMP member's family and may be expected to influence the KMP member, or be influenced by the KMP member, in the KMP member's dealings with the Company, or (5) a company the KMP member controls.

The Company will also apply these voting exclusions to persons appointed as attorney by a shareholder to attend and vote at the Annual General Meeting under a power of attorney, as if they were appointed as a proxy.

Items 3. and 4. Re-Election of Directors

Board recommendation and undirected proxies: The Board (with the exception of each Director in relation to their own re-election) recommends that shareholders vote in FAVOUR of Items 3 and 4. The Chairman of the Annual General Meeting intends to vote undirected proxies in FAVOUR of Item 3 and 4.

Mr Roger Brown and Mr Jon Webster were re-elected and elected respectively as Directors by shareholders at the 2017 AGM. As such they are required to seek re-election by shareholders at this AGM. Their biographical details are set out below:

Roger G Brown

Independent Non-Executive Director. Member of the Investment Committee. B.Eng, MBA

Mr Brown was appointed to the Board in February 2014. He has been the Non-Executive Chairman of ARB Corporation Limited since 2016. Mr Brown also held the position of Executive Chairman of the company from 1987 to 2016.

Mr Brown has wide experience as a CEO and Director and brings to the Company a wealth of knowledge from ARB Corporation's involvement in the automotive industry in Australia and overseas.

Jon Webster AM

Independent Non-Executive Director. BCom, LLB (Hons) LLM

Mr Webster was appointed to the Board in November 2016. Mr Webster is a consultant at Allens having been a partner of Allens practicing in the area of mergers and acquisitions for over 30 years and was a Board member of Allens for 12 years. He is a Trustee of the R E Ross Trust and a Director of Hillview Quarries Pty Ltd. He is a former Director of the Human Rights Law Centre, former Chairman of the Audit Committee of the Northern Land Council, Chairman of the Corporations Committee of the Law Council of Australia, a former member of the ASX's Listings Advisory Panel and of the Federal Government's Consultative Group to the Corporations Law Simplification Task Force.

Further information regarding the Company's Corporate Governance arrangements and the Board's role can be found on the Company's website at:

amcil.com.au/corporate-governance

SHAREHOLDER INFORMATION

All Resolutions Will Be By Poll

As shareholders are asked to participate virtually in the meeting, in accordance with the Treasurer's Determination each resolution considered at the meeting will be conducted by a poll.

Participating at the AGM

Shareholders are invited to participate in the AGM by:

Online Platform: Shareholders and proxyholders will be able to participate in the AGM online in real time using a computer, mobile phone or iPad/ tablet device with internet access. You will need to provide your shareholder details (including your SRN or HIN and postcode) to be verified as a shareholder.

Proxyholders: Accessing the Online Platform

To receive your username and password, please contact Computershare Investor Services on +61394154024 during the online registration period which will open 1 hour before the start of the meeting

You can access the AGM online via https://web.lumiagm.com/ using code **373 833 630** or by using the Lumi AGM app, which is available by downloading the app from the Apple App Store or Google Play Store.

Participating in the AGM online enables shareholders to listen to the AGM live, ask questions and cast direct votes at the appropriate times during the meeting, subject to the connectivity of your device. More information regarding participation in the meeting online is detailed in the Online Meeting Guide enclosed and available on our website amcil.com.au. **Telephone:** Shareholders and proxyholders will also be able to dial into the meeting to listen in to the presentation and discussion live and ask questions on the phone.

To join via the teleconference, please use the details below:

Telephone:

1800 175 864 (free call within Australia)

1300 212 365 (mobile, free call within Australia)

+61 2 8373 3550 (outside Australia)

Conference ID:

6386402

Joining the Conference Call:

- 1. In the 10 minutes prior to the call start time, call the appropriate dial-in number.
- Enter the Event Plus passcode
 6386402, followed by the pound or # key and leave any information requested after the tone. You will be joined automatically to the conference. During the call you can indicate if you would like to ask a question by pressing (*1) on your telephone keypad and wait for your name to be announced.

International Dial-In Numbers will be available via the Company's website.

As Shareholders attending by telephone will be unable to participate virtually and vote at the AGM they are encouraged to appoint a proxy by using the proxy form.

Voting Options for the AGM

- Direct voting via the online AGM platform during the AGM.
- Appointing a proxy.

Direct Voting Via Online AGM Platform – During The AGM

In accordance with the Treasurer's Determination and clause 41(e) of the Company's Constitution ('Constitution'), the Directors have determined that at the AGM, a shareholder who is entitled to vote on a resolution at the AGM is entitled to a direct vote in respect of that resolution and have approved the use of the online AGM platform as the means by which shareholders can deliver their direct vote in real time during the AGM.

Shareholders can participate in the AGM via the online AGM platform and will be able to vote directly through the online platform in real time. Shareholders and proxyholders can vote directly online at any time between the start of the AGM at 1.30pm (AEST) and the closure of voting as announced by the Chairman during the Meeting.

More information regarding direct voting during the AGM is detailed in the Online Meeting Guide enclosed and available on our website amcil.com.au.

Proxies

- A shareholder entitled to attend and vote at this meeting is entitled to appoint not more than two proxies (who need not be members of the Company) to attend, vote and speak in the shareholder's place and to join in any demand for a poll.
- A shareholder who appoints two proxies may specify a proportion or number of the shareholder's votes each proxy is appointed to exercise. Where no such specification is made, each proxy may exercise half of the votes (any fractions of votes resulting from this are disregarded).
- 3. Proxy forms may be lodged online by visiting investorvote.com.au or by scanning the QR Code on the proxy form with a mobile device.
- 4. Relevant custodians may lodge their proxy forms online by visiting intermediaryonline.com

- Proxy forms and any authorities (or certified copies of those authorities) under which they are signed may also be delivered by mail or by fax to the Company's Share Registry (see details below) no later than 48 hours before the meeting, being 1.30pm (AEDT) on Tuesday 6 October 2020. Further details are on the proxy form.
- 6. A proxy need not vote in that capacity on a poll (unless the proxy is the Chairman of the meeting). However, if the proxy's appointment specifies the way to vote on a resolution, and the proxy decides to vote in that capacity on that resolution, the proxy must vote the way specified (subject to the other provisions of this Notice, including the voting exclusions noted above).
- 7. In certain circumstances the Chairman of the meeting will be taken to have been appointed as the proxy of the relevant shareholder in respect of the meeting or the poll on that resolution even if the shareholder has not expressly appointed the Chairman of the meeting as their proxy. This will occur where:
 - an appointment of a proxy specifies the way the proxy is to vote on a particular resolution; and
 - the appointed proxy is not the Chairman of the meeting; and
 - at the meeting, a poll is called on the resolution; and
 - either of the following apply:
 - if a record of attendance is made for the AGM-the proxy is not recorded as attending; or
 - the proxy does not vote on the resolution.

Corporate Representatives

A body corporate which is a shareholder, or which has been appointed as a proxy, may appoint an individual to act as its representative at the meeting. Evidence of the appointment of a corporate representative must comply with section 250D of the *Corporations Act 2001* and be lodged with the Company before the AGM.

Attorneys

A shareholder may appoint an attorney to vote on their behalf. To be effective for the meeting, the instrument effecting the appointment (or a certified copy of it) must be received by the deadline for the receipt of proxy forms (see above), being no later than 48 hours before the meeting.

Questions from Shareholders

Shareholders who are unable to attend the meeting or who prefer to register questions in advance are invited to use the question form included with their proxy form or via email agm@amcil.com. au. The deadline for receipt of questions by email to be considered at the AGM is 24 September 2020. During the course of the meeting, the Chairman will endeavour to address the themes most frequently raised in the submitted question forms. Please note that individual responses will not be sent to shareholders.

Share Registry

The Company's Share Registry details are as follows:

Computershare Investor Services Pty Limited

Street Address

Yarra Falls 452 Johnston Street Abbotsford Victoria 3067

Postal Address

GPO Box 242 Melbourne Victoria 3001

Telephone

1300 653 916 (within Australia) +61 3 9415 4224 (outside Australia)

Facsimile

1800 783 447 (within Australia) +61 3 9473 2555 (outside Australia)

Internet

investorcentre.com/contact

AMCIL



ABN 57 073 990 735

Need assistance?



Phone: 1300 653 916 (within Australia) +61 3 9415 4224 (outside Australia)

Online: www.investorcentre.com/contact

АМН MR SAM SAMPLE **FLAT 123 123 SAMPLE STREET** THE SAMPLE HILL SAMPLE ESTATE SAMPLEVILLE VIC 3030



YOUR VOTE IS IMPORTANT

For your proxy appointment to be effective it must be received by 1:30pm (AEDT) Tuesday 6 October 2020.

Proxy Form

How to Vote on Items of Business

All your securities will be voted in accordance with your directions. Each resolution considered at the meeting will be conducted by a poll.

APPOINTMENT OF PROXY

Voting 100% of your holding: Direct your proxy how to vote by marking one of the boxes opposite each item of business. If you do not mark a box your proxy may vote or abstain as they choose (to the extent permitted by law). If you mark more than one box on an item your vote will be invalid on that item.

Voting a portion of your holding: Indicate a portion of your voting rights by inserting the percentage or number of securities you wish to vote in the For, Against or Abstain box or boxes. The sum of the votes cast must not exceed your voting entitlement or 100%.

Appointing a second proxy: You are entitled to appoint up to two proxies to attend the meeting and vote on a poll. If you appoint two proxies you must specify the percentage of votes or number of securities for each proxy, otherwise each proxy may exercise half of the votes. When appointing a second proxy write both names and the percentage of votes or number of securities for each in Step 1 overleaf.

A proxy need not be a securityholder of the Company.

SIGNING INSTRUCTIONS FOR POSTAL FORMS

Individual: Where the holding is in one name, the securityholder must sign.

Joint Holding: Where the holding is in more than one name, all of the securityholders should sign.

Power of Attorney: If you have not already lodged the Power of Attorney with the registry, please attach a certified photocopy of the Power of Attorney to this form when you return it.

Companies: Where the company has a Sole Director who is also the Sole Company Secretary, this form must be signed by that person. If the company (pursuant to section 204A of the Corporations Act 2001) does not have a Company Secretary, a Sole Director can also sign alone. Otherwise this form must be signed by a Director jointly with either another Director or a Company Secretary. Please sign in the appropriate place to indicate the office held. Delete titles as applicable.

Lodge your Proxy Form:

XX

Online:

Lodge your vote online at

www.investorvote.com.au using your secure access information or use your mobile device to scan the personalised QR code.

Your secure access information is



Control Number: 999999 SRN/HIN: 19999999999 **PIN: 99999**

For Intermediary Online subscribers (custodians) go to www.intermediaryonline.com

By Mail:

Computershare Investor Services Pty Limited GPO Box 242 Melbourne VIC 3001 Australia

By Fax:

1800 783 447 within Australia or +61 3 9473 2555 outside Australia



PLEASE NOTE: For security reasons it is important that you keep your SRN/HIN confidential.

MR SAM SAMPLE FLAT 123 123 SAMPLE STREET THE SAMPLE HILL SAMPLE ESTATE SAMPLEVILLE VIC 3030	this box an the space t sponsored number co	address. If incorrect, mark d make the correction in o the left. Shareholders by a broker (reference mmences with 'X') should r broker of any changes.	I 9999999999 IND	
Proxy Form		Please ma	ark 🗶 to indicate your directions	5
	/ to vote on your behalf AMCIL LIMITED hereby appoir	nt	→	(
the Chairman of the meeting			if you have selected the Chairman of the meeting. Do not insert your own name(s	
or body corporate is named, the Ci resolution (as applicable) on my/ou to the extent permitted by law, as th on Thursday 8 October 2020 Chairman to vote undirected prov favour of each item of business, the Chairman authorised to exercise proxy (or the Chairman of the meet permitted by law) to exercise my/ou	nairman of the meeting, as my/our proxy r behalf, including to vote in accordance he proxy sees fit), at the Annual General and at any adjournment or postponemer ties in favour: I/We acknowledge that the o the extent permitted by law. proxies on remuneration related matt ing becomes my/our proxy by default), I/	to act generally at the me with the following direction Meeting of AMCIL Lim at of that meeting. The Chairman of the mee ters: If I/we have appoint we expressly authorise the the item is connected direction.	a poll on a given resolution, or if no individual leeting or in relation to a poll on the given ons (or if no directions have been given, and lited to be held virtually at 1.30pm (AEDT) eting intends to vote undirected proxies in ted the Chairman of the meeting as my/our the Chairman of the meeting (to the extent rectly or indirectly with the remuneration of a ting.)
STEP 2 Items of Busine	PLEASE NOTE: If you mar behalf on a show of hands of	k the Abstain box for an item or a poll and your votes will no	n, you are directing your proxy not to vote on your ot be counted in computing the required majority. For Asgin st Angtain	-
Item 2 Adoption of Remuneration	n Report			
Item 3 Re-election of Director -	Mr Roger Brown			
Item 4 Re-election of Director -	Mr Jon Webster			

Board recommendations and undirected proxies: The Board recommends shareholders vote in favour of each item of business. The Chairman of the meeting intends to vote undirected proxies in favour of each item of business, to the extent permitted by law.

Individual or Shareholder 1	Shareholder 2		Shareholder 3
Sole Director and Sole Company Secretary	Director	Contact	Director/Company Secretary
Contact		Contact Daytime	1 1
Name		_ Telephone	Date/ /







MR SAM SAMPLE FLAT 123 123 SAMPLE STREET THE SAMPLE HILL SAMPLE ESTATE SAMPLEVILLE VIC 3030



Questions from Shareholders

The Annual General Meeting (AGM) of AMCIL Limited will be held virtually at 1.30pm (AEDT) on Thursday 8 October 2020. Shareholders who are unable to attend the meeting, or who prefer to register questions in advance, are invited to submit any questions they have by completing and returning this form.

Please return your completed question form to our Share Registrar, Computershare Investor Services Pty Limited, GPO Box 242, Melbourne VIC 3001, or by facsimile to 1800 783 447 (outside Australia +61 3 9473 2555) by Thursday 24 September 2020. The envelope provided for the return of your proxy form may also be used for this purpose.

You may also submit written questions to the auditor if the questions are relevant to the content of the auditor's report or the conduct of the audit of the financial statements to be considered at the AGM.

We will endeavour, during the course of the AGM, to address the themes most frequently raised in the submitted question forms. Please note that individual responses will not be sent to shareholders.

Question(s):	Please mark $[X]$ if it is a question directed to the auditor
1	
2	
3	
4	

Online Meeting Guide

Getting Started

If you choose to participate online you will be able to view a live webcast of the meeting, ask the Directors questions online and submit your votes in real time and you will need to either:

a) Visit https://web.lumiagm.com on your smartphone, tablet or computer. You will need the latest versions of Chrome, Safari, Internet Explorer 11, Edge and Firefox. Please ensure your browser is compatible; or

b) Download the Lumi AGM app from the Apple App or Google Play Stores by searching for Lumi AGM.



To participate in the meeting, you will be required to enter the unique 9 digit Meeting ID provided above.



2

To proceed into the meeting, you will need to read and accept the Terms and Conditions.

COURT OF COURSE	OR	Terms & C	enting it is important that ma & Consolitant To Consolitant to the Roos
		DECLINE	ACCE

Computershare

To register as a securityholder, select 'I have a login' and enter your username (SRN or HIN) and password (postcode or country code).



Once logged in, you will see the home page, which displays the meeting documents and information on the meeting. Icons will be displayed in different areas, depending on the device you are using. 3 If you are a visitor, select 'I am a guest' and enter your name and email details. Please note, visitors will not be able to ask questions or vote at the meeting.



View the webcast

To view proceedings you must tap the broadcast arrow and/or slides of the meeting will appear after approx. 30 seconds*. Toggle between the up or down arrow arrow to view another screen.

(*Dependant on the speed of your internet)



P	Broadcast	^	The broadcast bar allows you to view and listen to the proceedings
i			Home page icon, displays meeting information
R i			Questions icon, used to ask questions
ıl.			Voting icon, used to vote. Only visible when the chairman opens poll



Computershare

C To Vote

When the Chairman declares the poll open:

- A voting icon i will appear on your device and the Meeting Resolutions will be displayed.
- To vote tap one of the voting options. Your response will be highlighted.
- To change your vote, simply press a different option to override.

The number of items you have voted or yet to vote on, is displayed at the top of the screen.

Votes may be changed up to the time the chairman closes the poll.

To Ask Questions

Tap on the Questions icon \blacksquare to submit a question, type your question in the chat box at the bottom of the screen and then select the send icon \blacksquare .

Confirmation that your message has been received will appear.

=	123-458-78		=	123-456-7		-	123-456-789	
							i	-
For	Against	Abstain	For	Against	Abstain			
ancel			Cancel					
	an 2: Approve th ation Report	he	Remuner	n 2: Approve t ation Report ste received	he			
For	Against	Abstain	For	Against	Abstain			
incel			Cancel					
	on 3: Appoint Cl stor of the Com		as a Direc	n 3: Appoint C stor of the Con ste received	harles Sinclair apany			
or	Against	Abstain	For	Against	Abstain			
			Cancel					
	n 4: Appoint R	obert Smith as a		n 4: Appoint R of the Compan Company	obert Smith as a		Can you advise on revenue projections for the upcoming year ?	g
1	- H1	8	i (10		k	Invatcant	

On some devices, to vote, you may need to minimise the webcast by selecting the arrow in the broadcast bar, audio will still be available. To return to the webcast after voting, select the arrow again.

For Assistance

If you require assistance prior to or during the Meeting, please call +61 3 9415 4024



Computershare

COUNTRY CODES Select your country code from the list below and enter it into the **password** field.

ABW ARUBA AFG AFGHANISTAN AGO ANGOLA AIA ANGUILLA **ALA** ALAND ISLANDS ALB ALBANIA **AND** ANDORRA **ANT** NETHERLANDS ANTILLES **ARE** UNITED ARAB EMIRATES **ARG** ARGENTINA ARM ARMENIA **ASM** AMERICAN SAMOA ATA ANTARCTICA **ATF** FRENCH SOUTHERN TERRITORIES ATG ANTIGUA AND BARBUDA AUS AUSTRALIA AUT AUSTRIA AZE AZERBAIJAN BDI BURUNDI BEL BELGIUM BEN BENIN **BFA** BURKINA FASO BGD BANGLADESH BGR BULGARIA BHR BAHRAIN BHS BAHAMAS **BIH** BOSNIA & HERZEGOVINA **BLM** ST BARTHELEMY **BLR** BELARUS **BLZ** BELIZE BMU BERMUDA BOL BOLIVIA BRA BRAZIL BRB BARBADOS BRN BRUNEI DARUSSALAM BTN BHUTAN BUR BURMA BVT BOUVET ISLAND BWA BOTSWANA **BLR** BELARUS **CAF** CENTRAL AFRICAN REPUBLIC CAN CANADA **CCK** COCOS (KEELING) **ISLANDS CHE** SWITZERLAND CHL CHILE CHN CHINA **CIV** COTE D'IVOIRE CMR CAMEROON **COD** CONGO DEMOCRATIC REPUBLIC OF COG CONGO PEOPLES **REPUBLIC OF COK** COOK ISLANDS COL COLOMBIA **COM** COMOROS

CPV CAPE VERDE CRI COSTA RICA CUB CUBA **CXR** CHRISTMAS ISLAND **CYM** CAYMAN ISLANDS **CYP** CYPRUS **CZE** CZECH REPUBLIC DEU GERMANY DJI DJIBOUTI DMA DOMINICA **DNK** DENMARK **DOM** DOMINICAN REPUBLIC DZA ALGERIA ECU ECUADOR EGY EGYPT ERI ERITREA **ESH** WESTERN SAHARA ESP SPAIN EST ESTONIA ETH ETHIOPIA FIN FINLAND FJI FIJI FLK FALKLAND ISLANDS (MALVINAS) FRA FRANCE FRO FAROE ISLANDS FSM MICRONESIA GAB GABON **GBR** UNITED KINGDOM GEO GEORGIA **GGY** GUERNSEY GHA GHANA **GIB** GIBRALTAR GIN GUINEA **GLP** GUADELOUPE **GMB** GAMBIA **GNB** GUINEA-BISSAU **GNQ** EQUATORIAL GUINEA **GRC** GREECE **GRD** GRENADA **GRL** GREENLAND **GTM** GUATEMALA **GUF** FRENCH GUIANA GUM GUAM GUY GUYANA HKG HONG KONG HMD HEARD AND MCDONALD ISLANDS HND HONDURAS HRV CROATIA HTI HAITI HUN HUNGARY IDN INDONESIA IMN ISLE OF MAN IND INDIA IOT BRITISH INDIAN OCEAN NER NIGER TERRITORY IRL IRELAND IRN IRAN ISLAMIC REPUBLIC OF IRQ IRAQ ISL ICELAND

ISM BRITISH ISLES **ISR** ISRAEL ITA ITALY JAM JAMAICA **JEY** JERSEY JOR JORDAN JPN JAPAN KAZ KAZAKHSTAN KEN KENYA KGZ KYRGYZSTAN KHM CAMBODIA KIR KIRIBATI **KNA** ST KITTS AND NEVIS KOR KOREA REPUBLIC OF **KWT** KUWAIT LAO LAO PDR LBN LEBANON LBR LIBERIA LBY LIBYAN ARAB JAMAHIRIYA LCA ST LUCIA LIE LIECHTENSTEIN LKA SRI LANKA LSO LESOTHO LTU LITHUANIA LUX LUXEMBOURG LVA LATVIA MAC MACAO **MAF** ST MARTIN MAR MOROCCO MCO MONACO MDA MOLDOVA REPUBLIC OF MDG MADAGASCAR **MDV** MALDIVES MEX MEXICO MHL MARSHALL ISLANDS **MKD** MACEDONIA FORMER YUGOSLAV REP MLI MALI MLT MALTA **MMR** MYANMAR **MNE** MONTENEGRO MNG MONGOLIA **MNP** NORTHERN MARIANA **ISLANDS** MOZ MOZAMBIQUE MRT MAURITANIA MSR MONTSERRAT MTQ MARTINIQUE MUS MAURITIUS MWI MALAWI MYS MALAYSIA MYT MAYOTTE NAM NAMIBIA NCL NEW CALEDONIA NFK NORFOLK ISLAND NGA NIGERIA NIC NICARAGUA NIU NIUE NLD NETHERLANDS NOR NORWAY

NPL NEPAL NRU NAURU NZL NEW ZEALAND OMN OMAN **PAK** PAKISTAN PAN PANAMA **PCN** PITCAIRN ISLANDS PER PERU PHL PHILIPPINES PLW PALAU PNG PAPUA NEW GUINEA POL POLAND **PRI** PUERTO RICO **PRK** KOREA DEM PEOPLES **REPUBLIC OF PRT** PORTUGAL **PRY** PARAGUAY PSE PALESTINIAN **TERRITORY OCCUPIED PYF** FRENCH POLYNESIA **QAT** QATAR REU REUNION ROU ROMANIA **RUS** RUSSIAN FEDERATION RWA RWANDA SAU SAUDI ARABIA KINGDOM OF SCG SERBIA AND MONTENEGRO SDN SUDAN SEN SENEGAL SGP SINGAPORE SGS STH GEORGIA & STH SANDWICH ISL SHN ST HELENA SJM SVALBARD & JAN MAYEN **SLB** SOLOMON ISLANDS **SLE** SIERRA LEONE SLV EL SALVADOR **SMR** SAN MARINO SOM SOMALIA **SPM** ST PIERRE AND MIQUELON SRB SERBIA STP SAO TOME AND PRINCIPE SUR SURINAME SVK SLOVAKIA SVN SLOVENIA SWE SWEDEN SWZ SWAZILAND SYC SEYCHELLES SYR SYRIAN ARAB REPUBLIC TCA TURKS AND CAICOS ISLANDS TCD CHAD TGO TOGO THA THAILAND TJK TAJIKISTAN TKL TOKELAU

TKM	TURKMENISTAN
	EAST TIMOR
	DEMOCRATIC REP OF
TMP	EAST TIMOR
TON	TONGA
TT0	TRINIDAD & TOBAGO
TUN	TUNISIA
TUR	TURKEY
TUV	TUVALU
TWN	TAIWAN
	TANZANIA UNITED
	REPUBLIC OF
UGA	UGANDA
	UKRAINE
UMI	UNITED STATES MINOR
	OUTLYING
URY	URUGUAY UNITED STATES OF
USA	UNITED STATES OF
	AMERICA
UZB	UZBEKISTAN
	HOLY SEE (VATICAN
	CITY STATE)
	ST VINCENT & THE
	GRENADINES
VEN	VENEZUELA
VGB	BRITISH VIRGIN
	ISLANDS
	US VIRGIN ISLANDS
VNM	VIETNAM
VUT	VANUATU
	WALLIS AND FUTUNA
	SAMOA
	YEMEN
	YEMEN DEMOCRATIC
YUG	YUGOSLAVIA SOCIALIST
	FED REP
ZAF	SOUTH AFRICA
ZAR	ZAIRE ZAMBIA
ZMB	Zambia

ZWE ZIMBABWE

4

