An Introduction to Modern GPU Architecture

Ashu Rege Director of Developer Technology





- Evolution of GPUs
- Computing Revolution
- Stream Processing
- Architecture details of modern GPUs

Evolution of GPUs

Evolution of GPUs (1995-1999)

- 1995 NV1
- 1997 Riva 128 (NV3), DX3
- 1998 Riva TNT (NV4), DX5
 - 32 bit color, 24 bit Z, 8 bit stencil
 - Dual texture, bilinear filtering
 - 2 pixels per clock (ppc)
- 1999 Riva TNT2 (NV5), DX6
 - Faster TNT
 - 128b memory interface
 - 32 MB memory
 - The chip that would not die $\ensuremath{\textcircled{\odot}}$



Virtua Fighter (SEGA Corporation) NV1 50K triangles/sec 1M pixel ops/sec 1M transistors 16-bit color Nearest filtering

1995

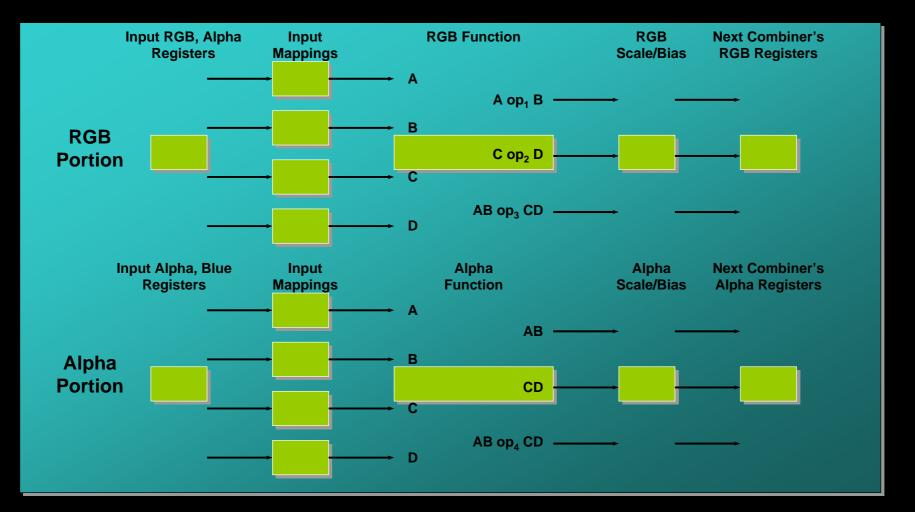
Evolution of GPUs (Fixed Function)

- GeForce 256 (NV10)
- DirectX 7.0
- Hardware T&L
- Cubemaps
- DOT3 bump mapping
 - Register combiners
- 2x Anisotropic filtering
- Trilinear filtering
- DXT texture compression
- 4 ppc
- Term "GPU" introduced



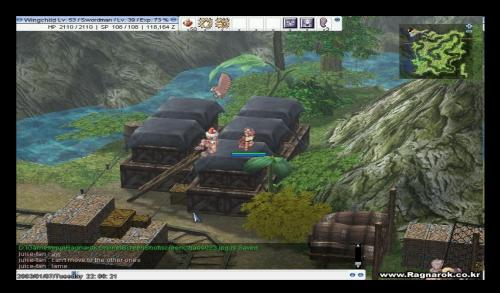
Deus Ex (Eidos/Ion Storm) NV10 15M triangles/sec 480M pixel ops/sec 23M transistors 32-bit color Trilinear filtering

NV10 – Register Combiners



Evolution of GPUs (Shader Model 1.0)

- GeForce 3 (NV20)
 - NV2A Xbox GPU
- DirectX 8.0
- Vertex and Pixel Shaders
- 3D Textures
- Hardware Shadow Maps
- 8x Anisotropic filtering
- Multisample AA (MSAA)
- 4 ppc



Ragnarok Online (Atari/Gravity) NV20 100M triangles/sec 1G pixel ops/sec 57M transistors Vertex/Pixel shaders MSAA

2001

Evolution of GPUs (Shader Model 2.0)

- GeForce FX Series (NV3x)
- DirectX 9.0
- Floating Point and "Long" Vertex and Pixel Shaders
- Shader Model 2.0
 - 256 vertex ops
 - 32 tex + 64 arith pixel ops
- Shader Model 2.0a
 - 256 vertex ops
 - Up to 512 ops
- Shading Languages
 - HLSL, Cg, GLSL



Dawn Demo (NVIDIA) NV30 200M triangles/sec 2G pixel ops/sec 125M transistors Shader Model 2.0a

Evolution of GPUs (Shader Model 3.0)

- GeForce 6 Series (NV4x)
- DirectX 9.0c
- Shader Model 3.0
- Dynamic Flow Control in Vertex and Pixel Shaders¹
 - Branching, Looping, Predication, ...
- Vertex Texture Fetch
- High Dynamic Range (HDR)
 - 64 bit render target
 - FP16x4 Texture Filtering and Blending

¹Some flow control first introduced in SM2.0a



Far Cry HDR (Ubisoft/Crytek)

NV40 600M triangles/sec 12.8G pixel ops/sec 220M transistors Shader Model 3.0 Rotated Grid MSAA 16x Aniso, SLI 2004

Far Cry – No HDR/HDR Comparison



Evolution of GPUs (Shader Model 4.0)

- GeForce 8 Series (G8x)
- DirectX 10.0
 - Shader Model 4.0
 - Geometry Shaders
 - No "caps bits"
 - Unified Shaders
- New Driver Model in Vista
- CUDA based GPU computing
- GPUs become true *computing* processors measured in GFLOPS



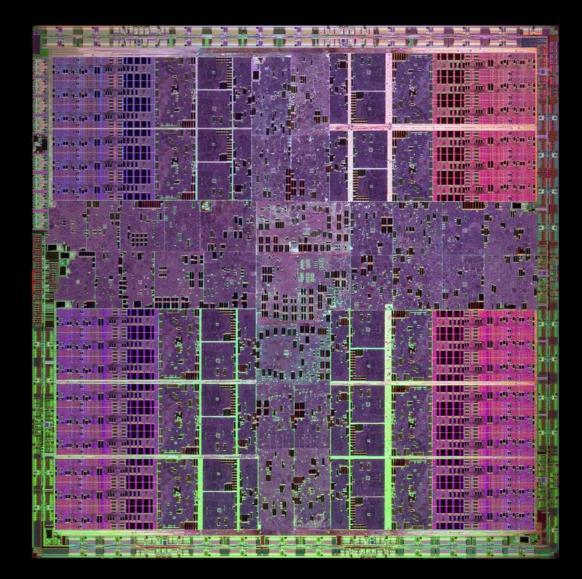
Crysis (EA/Crytek) G80 Unified Shader Cores w/ Stream Processors 681M transistors 681M transistors Shader Model 4.0 8x MSAA, CSAA

2006



As Of Today...

- GeForce GTX 280 (GT200)
- DX10
- 1.4 billion transistors
- 576 mm² in 65nm CMOS
- 240 stream processors
- 933 GFLOPS peak
- 1.3GHz processor clock
- 1GB DRAM
- 512 pin DRAM interface
- 142 GB/s peak



Stunning Graphics Realism

Lush, Rich Worlds



Incredible Physics Effects

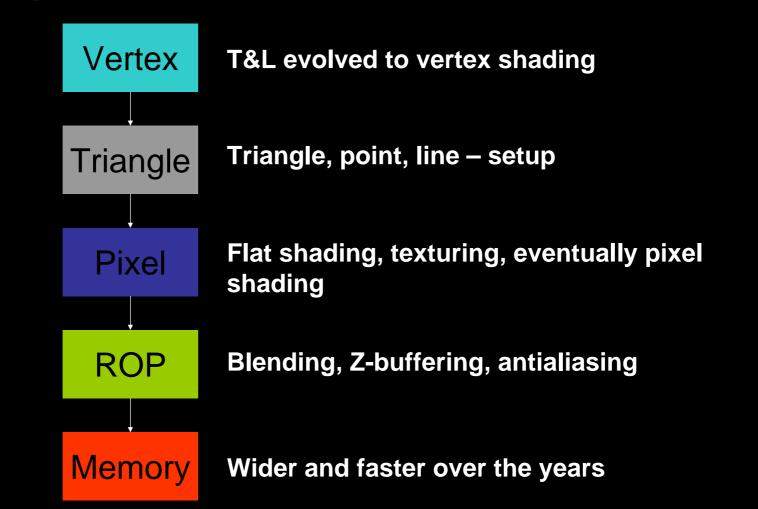
Core of the Definitive Gaming Platform

What Is Behind This Computing Revolution?

- Unified Scalar Shader Architecture
- Highly Data Parallel Stream Processing
- Next, let's try to understand what these terms mean...

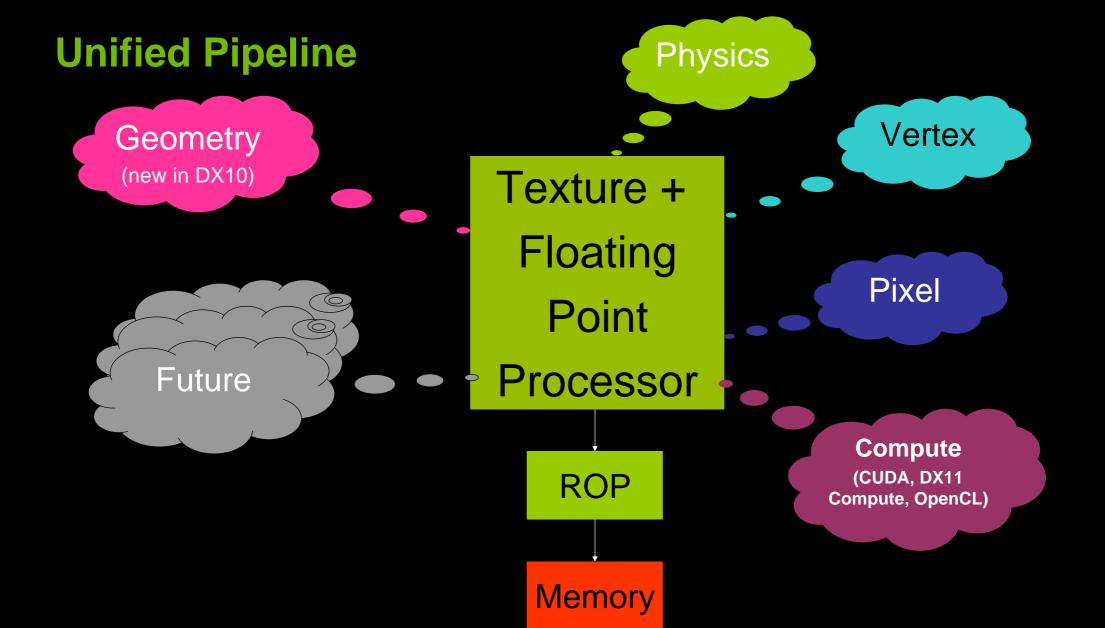
Unified Scalar Shader Architecture

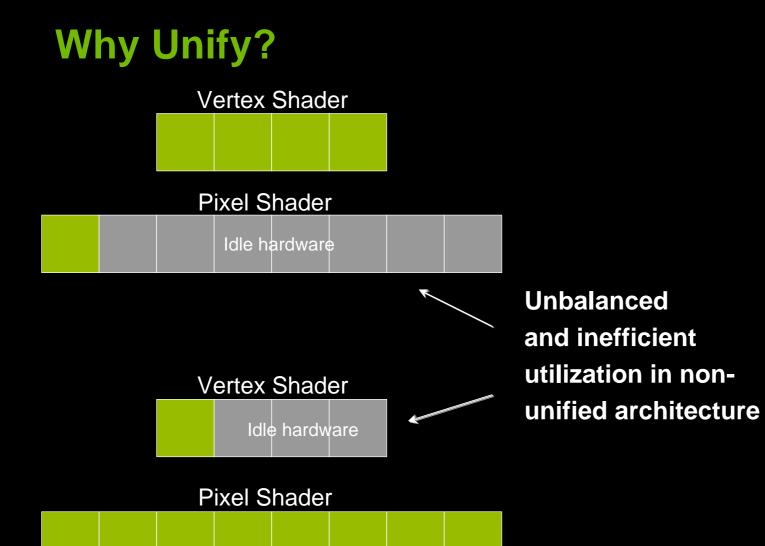
Graphics Pipelines For Last 20 Years *Processor per function*



Shaders in Direct3D

- DirectX 9: Vertex Shader, Pixel Shader
- DirectX 10: Vertex Shader, Geometry Shader, Pixel Shader
- DirectX 11: Vertex Shader, Hull Shader, Domain Shader, Geometry Shader, Pixel Shader, Compute Shader
- Observation: All of these shaders require the same basic functionality: Texturing (or Data Loads) and Math Ops.





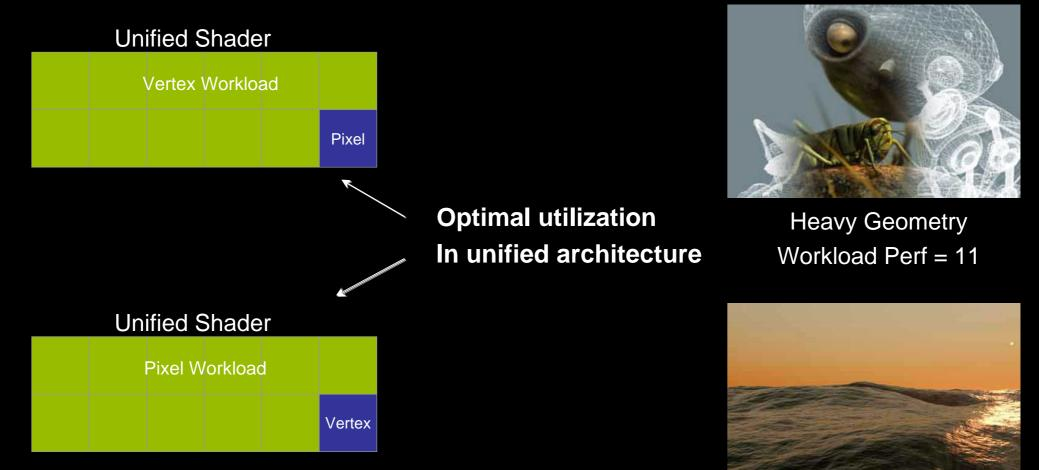


Heavy Geometry Workload Perf = 4



Heavy Pixel Workload Perf = 8

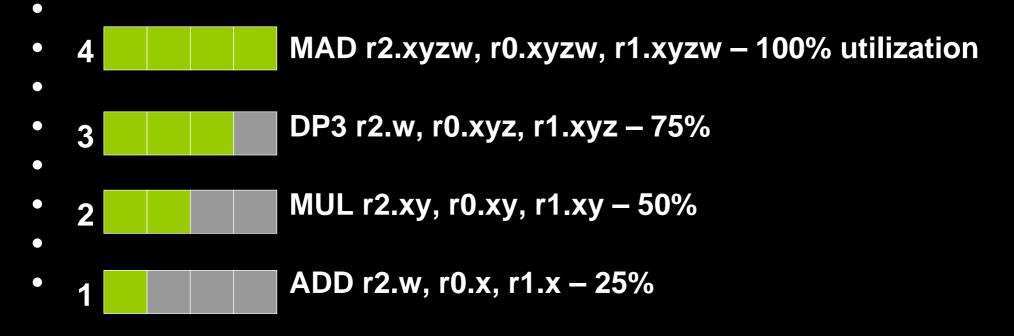




Heavy Pixel Workload Perf = 11

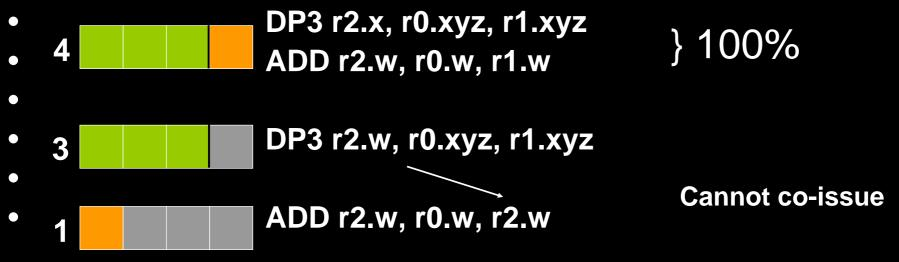
Why Scalar Instruction Shader (1)

• Vector ALU – efficiency varies



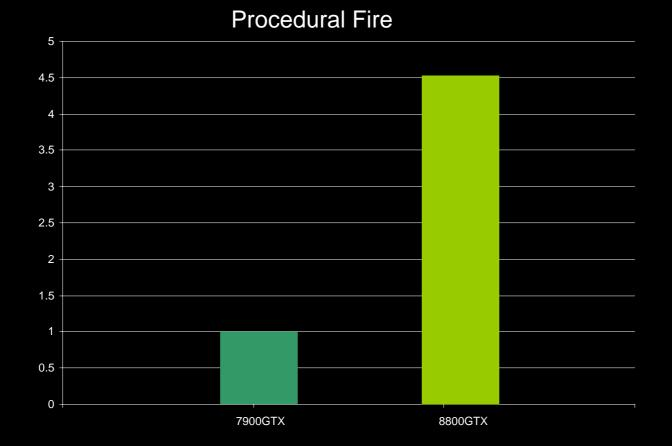
Why Scalar Instruction Shader (2)

• Vector ALU with co-issue – better but not perfect



- Vector/VLIW architecture More compiler work required
- G8x, GT200: scalar always 100% efficient, simple to compile
- Up to 2x effective throughput advantage relative to vector

Complex Shader Performance on Scalar Arch. *Procedural Perlin Noise Fire*

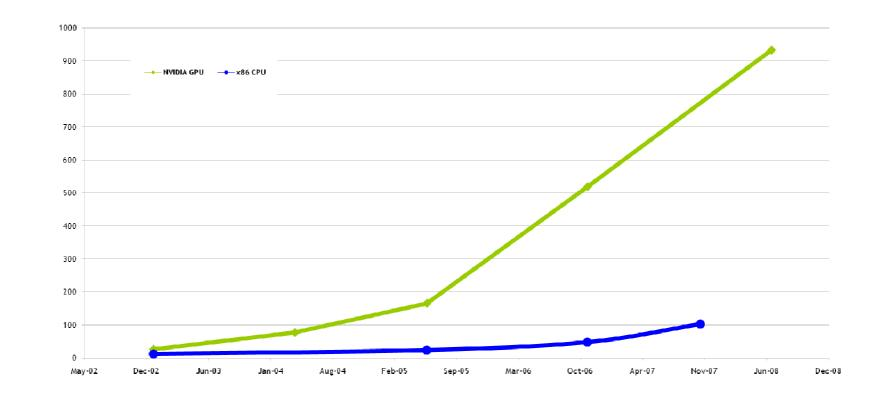


Conclusion

 Build a *unified* architecture with *scalar* cores where all shader operations are done on the same processors

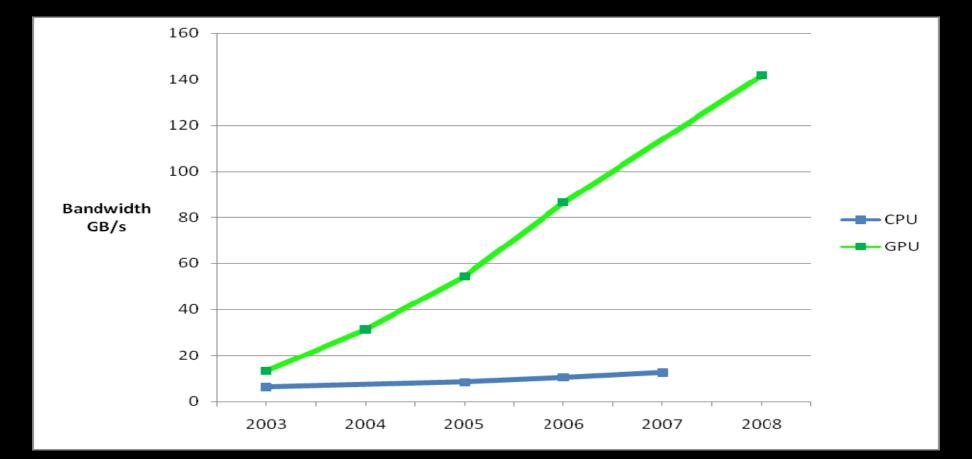
Stream Processing

The Supercomputing Revolution (1)



Peak GFLOP/s

The Supercomputing Revolution (2)



What Accounts For This Difference?

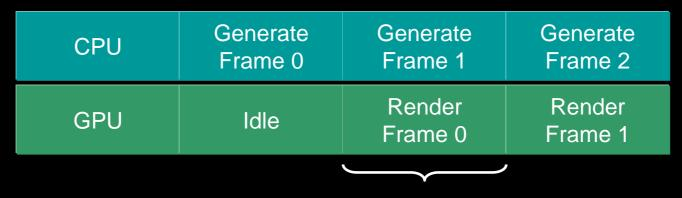
- Need to understand how CPUs and GPUs differ
 - Latency Intolerance versus Latency Tolerance
 - Task Parallelism versus Data Parallelism
 - Multi-threaded Cores versus SIMT (Single Instruction Multiple Thread) Cores
 - 10s of Threads versus 10,000s of Threads

Latency and Throughput

- "Latency is a *time delay* between the moment something is initiated, and the moment one of its effects begins or becomes detectable"
 - For example, the time delay between a request for texture reading and texture data returns
- Throughput is the amount of work done in a given amount of time
 - For example, how many triangles processed per second
- CPUs are low latency low throughput processors
- GPUs are high latency high throughput processors

Latency (1)

- GPUs are designed for tasks that can tolerate latency
 - Example: Graphics in a game (simplified scenario):



Latency between frame generation and rendering (order of milliseconds)

• To be efficient, GPUs must have *high throughput*, i.e. processing millions of pixels in a single frame

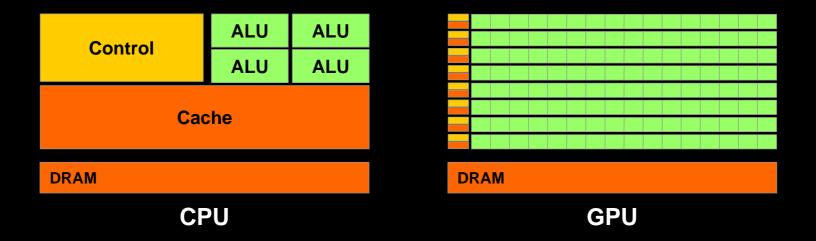


• CPUs are designed to minimize latency

- Example: Mouse or keyboard input
- Caches are needed to minimize latency
- CPUs are designed to maximize running operations out of cache
 - Instruction pre-fetch
 - Out-of-order execution, flow control
- → CPUs *need* a large cache, GPUs do not
 - GPUs can dedicate more of the transistor area to computation horsepower

CPU versus GPU Transistor Allocation

 GPUs can have more ALUs for the same sized chip and therefore run many more threads of computation



• Modern GPUs run 10,000s of threads concurrently

Managing Threads On A GPU

• How do we:

- Avoid synchronization issues between so many threads?
- Dispatch, schedule, cache, and context switch 10,000s of threads?
- Program 10,000s of threads?
- Design GPUs to run specific types of threads:
 - Independent of each other no synchronization issues
 - SIMD (Single Instruction Multiple Data) threads minimize thread management
 - Reduce hardware overhead for scheduling, caching etc.
 - Program blocks of threads (e.g. one pixel shader per draw call, or group of pixels)
- Any problems which can be solved with this type of computation?

Data Parallel Problems

- Plenty of problems fall into this category (luckily ③)
 - Graphics, image & video processing, physics, scientific computing, ...
- This type of parallelism is called *data parallelism*
- And GPUs are the perfect solution for them!
 - In fact the more the data, the more efficient GPUs become at these algorithms
 - Bonus: You can relatively easily add more processing cores to a GPU and increase the throughput

Parallelism in CPUs v. GPUs

- CPUs use task parallelism
 - Multiple tasks map to multiple threads
 - Tasks run different instructions
 - 10s of relatively heavyweight threads run on 10s of cores
 - Each thread managed and scheduled explicitly
 - Each thread has to be individually programmed

- GPUs use *data parallelism*
 - SIMD model (Single Instruction Multiple Data)
 - Same instruction on different data
 - 10,000s of lightweight threads on 100s of cores
 - Threads are managed and scheduled by hardware
 - Programming done for batches of threads (e.g. one pixel shader per group of pixels, or draw call)

Stream Processing

• What we just described:

- Given a (typically large) set of data ("stream")
- Run the same series of operations ("kernel" or "shader") on all of the data (SIMD)
- GPUs use various optimizations to improve throughput:
 - Some on-chip memory and local caches to reduce bandwidth to external memory
 - Batch groups of threads to minimize incoherent memory access
 - Bad access patterns will lead to higher latency and/or thread stalls.
 - Eliminate unnecessary operations by exiting or killing threads
 - Example: Z-Culling and Early-Z to kill pixels which will not be displayed

To Summarize

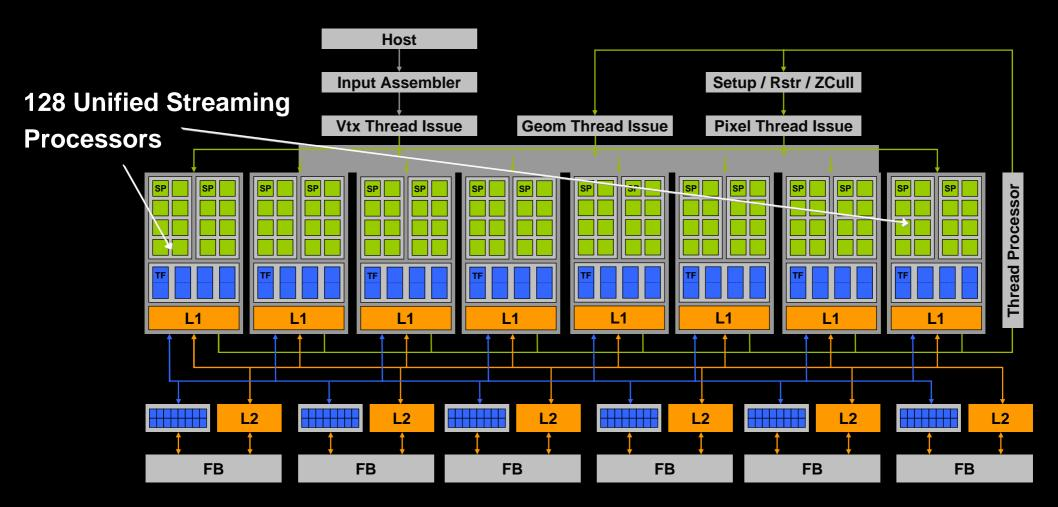
- GPUs use stream processing to achieve high throughput
 - GPUs designed to solve problems that tolerate high latencies
 - High latency tolerance → Lower cache requirements
 - Less transistor area for cache → More area for computing units
 - More computing units \rightarrow 10,000s of SIMD threads and high throughput
 - GPUs win 🕲
- Additionally:
 - Threads managed by hardware → You are not required to write code for each thread and manage them yourself
 - Easier to increase parallelism by adding more processors
- So, fundamental unit of a modern GPU is a stream processor...

G80 and GT200 Streaming Processor Architecture

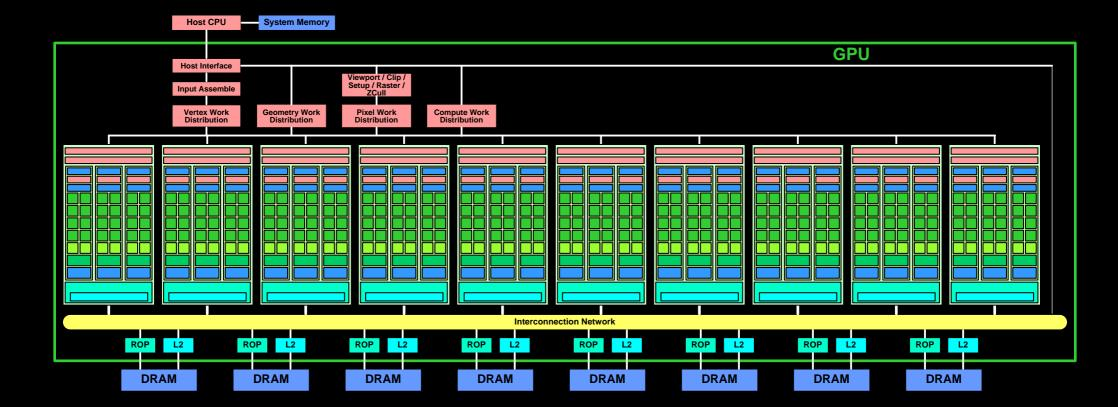
Building a Programmable GPU

- The future of high throughput computing is programmable stream processing
- So build the architecture around the unified scalar stream processing cores
- GeForce 8800 GTX (G80) was the first GPU architecture built with this new paradigm

G80 Replaces The Pipeline Model



GT200 Adds More Processing Power



8800GTX (high-end G80)

16 Stream Multiprocessors

• Each one contains 8 unified streaming processors – 128 in total

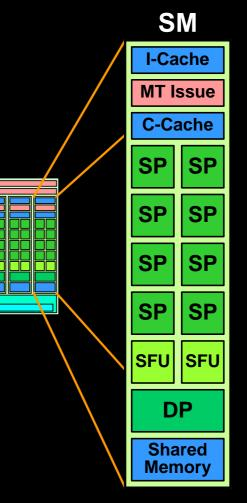
GTX280 (high-end GT200)

24 Stream Multiprocessors

• Each one contains 8 unified streaming processors – 240 in total

Inside a Stream Multiprocessor (SM)

- Scalar register-based ISA
- Multithreaded Instruction Unit
 - Up to 1024 concurrent threads
 - Hardware thread scheduling
 - In-order issue
- 8 SP: Thread Processors
 - IEEE 754 32-bit floating point
 - 32-bit and 64-bit integer
 - 16K 32-bit registers
- 2 SFU: Special Function Units
 - sin, cos, log, exp
- Double Precision Unit
 - IEEE 754 64-bit floating point
 - Fused multiply-add
- 16KB Shared Memory



Multiprocessor Programming Model

- Workloads are partitioned into blocks of threads among multiprocessors
 - a block runs to completion
 - a block doesn't run until resources are available
- Allocation of hardware resources
 - shared memory is partitioned among blocks
 - registers are partitioned among threads
- Hardware thread scheduling
 - any thread not waiting for something can run
 - context switching is free every cycle

Memory Hierarchy of G80 and GT200

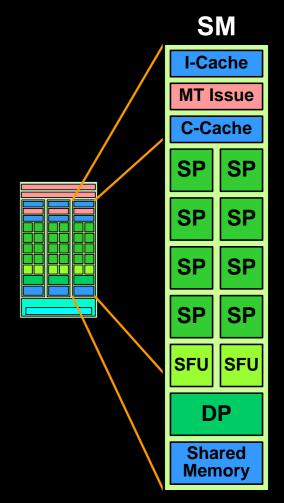
- SM can directly access device memory (video memory)
 - Not cached
 - Read & write
 - GT200: 140 GB/s peak
- SM can access device memory via texture unit
 - Cached
 - Read-only, for textures and constants
 - GT200: 48 GTexels/s peak
- On-chip shared memory shared among threads in an SM
 - important for communication amongst threads
 - provides low-latency temporary storage
 - G80 & GT200: 16KB per SM

Performance Per Millimeter

- For GPU, performance == throughput
 - Cache are limited in the memory hierarchy
- Strategy: hide latency with computation, not cache
 - Heavy multithreading
 - Switch to another group of threads when the current group is waiting for memory access
- Implication: need large number of threads to hide latency
 - Occupancy: typically 128 threads/SM minimum
 - Maximum 1024 threads/SM on GT200 (total 1024 * 24 = 24,576 threads)
- Strategy: Single Instruction Multiple Thread (SIMT)

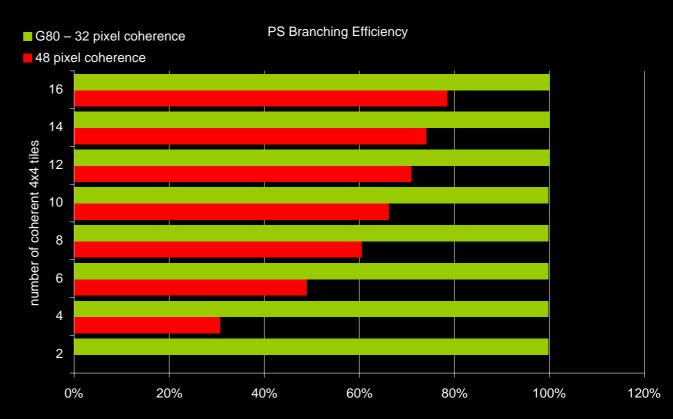
SIMT Thread Execution

- Group 32 threads (vertices, pixels or primitives) into warps
 - Threads in warp execute same instruction at a time
 - Shared instruction fetch/dispatch
 - Hardware automatically handles divergence (branches)
- Warps are the primitive unit of scheduling
 - Pick 1 of 24 warps for each instruction slot
- SIMT execution is an implementation choice
 - Shared control logic leaves more space for ALUs
 - Largely invisible to programmer



Shader Branching Performance

- G8x/G9x/GT200 branch efficiency is 32 threads (1 warp)
- If threads diverge, both sides of branch will execute on all 32
- More efficient compared to architecture with branch efficiency of 48 threads

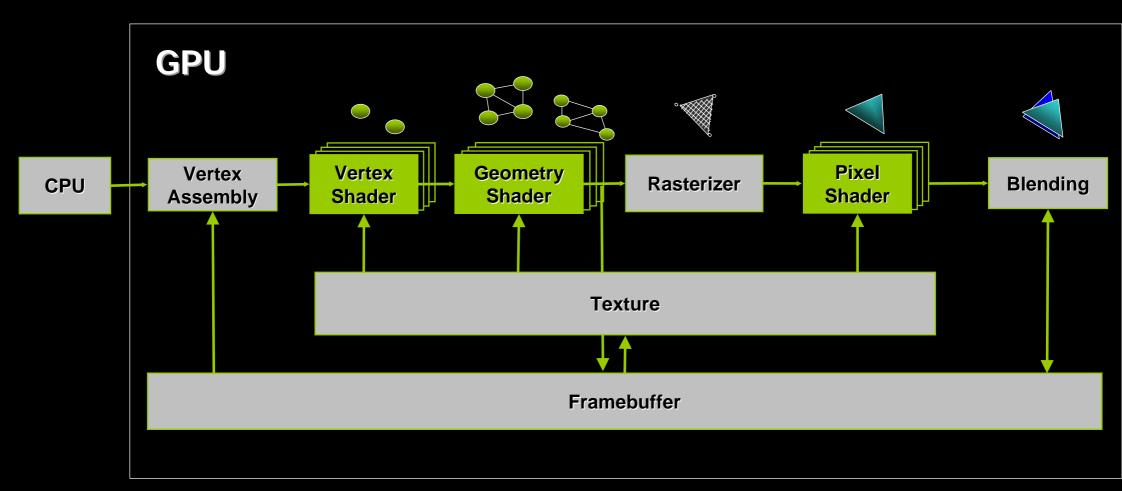


Conclusion: G80 and GT200 Streaming Processor Architecture

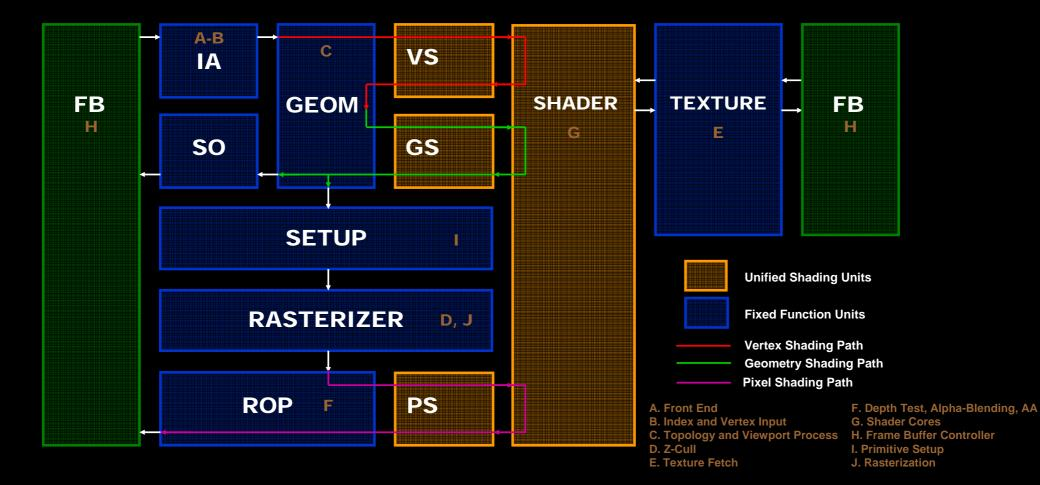
- Execute in blocks can maximally exploits data parallelism
 - Minimize incoherent memory access
 - Adding more ALU yields better performance
- Performs data processing in SIMT fashion
 - Group 32 threads into warps
 - Threads in warp execute same instruction at a time
- Thread scheduling is automatically handled by hardware
 - Context switching is free (every cycle)
 - Transparent scalability. Easy for programming
- Memory latency is covered by large number of in-flight threads
 - Cache is mainly used for read-only memory access (texture, constants).

Stream Processing for Graphics

DX10 Graphics Pipeline (Logical View)



DX10 API Mapped To GPU



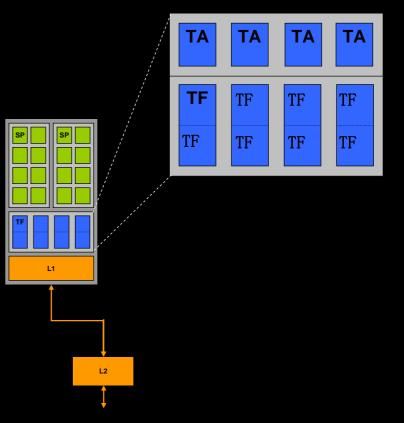
Texturing

• G80

- Every 2 SMs connect to a TMU (Texture Mapping Unit)
- 8 TMUs in total

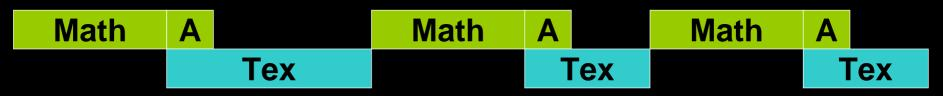
• GT200

- Every 3 SMs connect to a TMU
- 10 TMUs in total
- Each TMU contains 4 TA (Texture Addressing) and 8 TF (Texture Filtering)
 - TA:TF = 1:2, allowing full-speed FP16 bilinear filtering and free 2xAF



Decoupled shader & texture pipelines

• G7x Architecture



• G8x and later Architecture

Math	Α	Math	Α	Ma	th	Α	
		Tex	T	ex		-	Гех

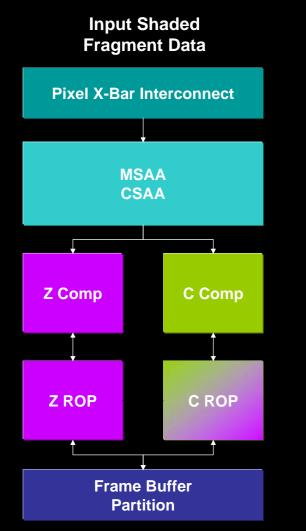
• Cover texture latency with thousands of threads in flight

Texture Filtering Quality 16xAF, 7900GTX vs. 8800GTX

NVIDIA 7900 GTX

NVIDIA 8800 GTX and after

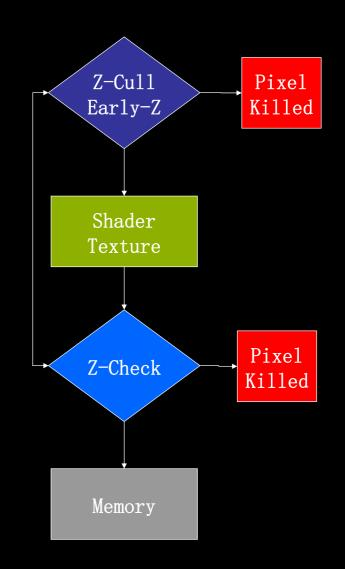
Detail of a single ROP pixel pipeline



- INT8, FP16 & FP32 formats Support
- Up to 16x Multisampling
- AA with HDR
- Color & Z Compression (2x)
- Multiple Render Targets (8)

ROP Unit in GPU: Early Z

- Z-Buffer removes pixels not visible
- Z-Culling removes regions of non-visible pixels @ high rate
- Early-Z removes individual pixel quads (2x2) before they are processed



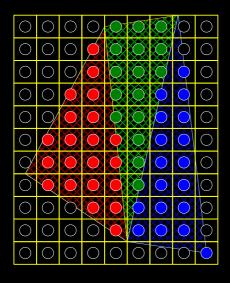
Next Generation Antialiasing

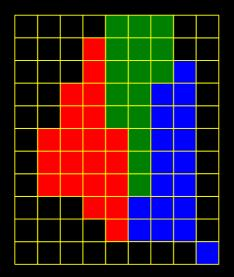
- High Quality AA with incredible performance
- Highest Quality AA
- AA with HDR
- Coverage Sampling AA (CSAA)



Review: Aliased Rendering

- Only one sample per pixel
 - Coverage, Color, Depth and Stencil
- Precisely evaluated, but under-sampled





Triangle Geometry

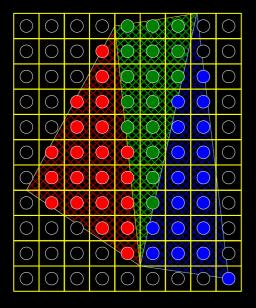
Aliased

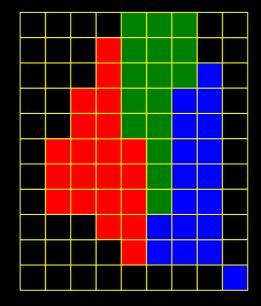
Anti-Aliasing Fundamentals

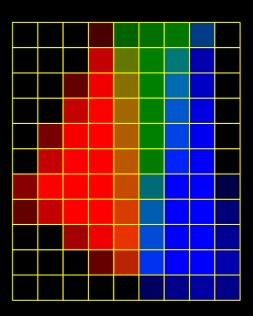
- Pixels in an image need to represent finite areas from the scene description, not just infinitely small sample points
- Ideal anti-aliasing would be a smooth convolution over the pixel area
 - Too expensive for general scenes
- So we approximate by taking many samples
- The more samples the better

Anti-Aliasing

 Anti-aliasing properly accounts for the contribution of all the primitives that intersect a pixel







Triangle Geometry

Aliased

Anti-Aliased

Supersampling

- Store a color and depth value for each sub-sample at every pixel. Calculate unique color and depth values at every sub-sample for every pixel of every drawn triangle
- Strengths
 - Robust image quality by brute force
- Weaknesses
 - Inefficient: Expensive pixel shaders and texture fetches are executed for every sub-sample; wasteful because color results within a pixel are nearly identical

Multisampling (SGI, 1993)

- Store a unique color and depth value for each sub-sample for each pixel, but re-use <u>one calculated color</u> for all color subsamples for a polygon
- Strengths
 - Only one color value calculated per pixel per triangle
 - Z and stencil evaluated precisely; interpenetrations and bulkheads handled correctly
- Weaknesses
 - Memory footprint N times larger than 1x
 - Expensive to extend to 8x quality and beyond

Motivation for CSAA

- Multisampling evolved from $1 \rightarrow 2 \rightarrow 4$ samples
- Beyond 4 sub-samples, storage cost increases faster than the image quality improves
- Even more true with HDR
 - 64b and 128b per color sub-sample!
- For the vast majority of edge pixels, 2 colors are enough
 - What matters is more detailed coverage information

Coverage Sampled Antialiasing

- Compute and store boolean coverage at 16 sub-samples
- Compress the redundant color and depth/stencil information into the memory footprint and bandwidth of 4 or 8 multisamples
- Performance of 4xMSAA with 16x quality

CSAA Quality Levels

Quality Level:	4x	8x	8xQ	16x	16xQ
Texture/Shader Samples	1	1	1	1	1
Stored Color/Z Samples	4	4	8	4	8
Coverage Samples	4	8	8	16	16

Half Life 2



Shadow Edges in FEAR



FEAR - Monolith

FEAR 4x



FEAR 16x



Higher Quality Object Edges

FEAR - Monolith

Summary of CSAA Advantages

- Only need to traverse the scene once
- Small, fixed video memory footprint
- Handles inter-penetrating objects
- Pixel shaders are only run where color detail is needed
- 16x stored positional coverage

<u>16x quality for ~4x performance</u>

GPU beyond Graphics

CUDA

A scalable parallel programming model and software environment for parallel computing

Minimal extensions to familiar C/C++ environment

Heterogeneous serial-parallel programming model

The Democratization of Parallel Computing

GPUs and CUDA bring parallel computing to the masses

- Over 100M CUDA-capable GPUs sold to date
- 60K CUDA developers
- A "developer kit" (i.e. GPU) costs ~\$200 (for 500 GFLOPS)

• Data-parallel supercomputers are everywhere!

- CUDA makes this power accessible
- We're already seeing innovations in data-parallel computing

Massively parallel computing has become a commodity technology!

More about CUDA at Seminar "Parallel Computing with CUDA"

Questions?