# An Introduction to Person Centered Thinking: *Making a Difference Now*



Anne Roehl
Institute on Community Integration

University of Minnesota

# Today's Objectives

- 1. Become familiar with the general principles and values of person-centered methods
- Learn the key concepts of Person-Centered Thinking(PCT) and how the approach differs from Person-Centered Planning
- 3. Review some PCT skills
- 4. Learn about future training opportunities

# What is "person centered"?

- What does it mean to you?
- What comes to your mind when you hear the words "person centered?"
- What do you expect to see? Or not see?



## Seven Person-Centered Myths

- 1. "We're already doing it"
- 2. Person-centered planning means asking the person, "What do you want?"
- 3. Person-Centeredness means a person getting everything they want
- 4. A good plan means a good life

# Seven Person-Centered Myths

- Person-Centeredness applies to only one type of disability
- 6. Person-Centeredness only applies to those working with people who receive services
- 7. Person-centered planning is a planning process that can be done separate from more significant organizational change

#### 5 Foundational Beliefs

#### Common to all Person Centered approaches:

- 1. Essential questions are:
  - Who is this person?
  - What is important to him/her?
- 2. Person-Centeredness aims to change common patterns of community life
  - Stimulate community hospitality
  - Enlist community members in assisting focus people to define and work toward a desirable future

## 5 Foundational Beliefs, continued

- 3. Person-Centeredness fundamentally challenges practices that separate people and perpetuate controlling relationships
- 4. Honest Person-Centered Planning can only come from respect for the dignity and completeness of the focus person
- Assisting people to define and pursue a desirable future tests one's clarity, commitment and courage

# It's NOT the setting

A community LIFE and a HOME

is more than a "community residence"

## We want a system where -

The people who <u>use</u> the service (with the support of their families)

- Tell us how they want to live
- Make use of public resources to have the life they want (or as close as we can determine)
- Get the support they need to make the first two happen

## We want a system where -

The people who provide the service

- Are empowered to make a difference
- Use public resources wisely
- Get the support they need to make the first two happen!

## We want a system where -

- Everyone feels heard
- Change is possible for people and for the systems that serve them

#### Framework for Accomplishment

- John and Connie O'Brien, 1989
  - √ 5 Valued Experiences
  - ✓ The Purposes of Human Services

# 5 Valued Experiences

- 1. Personal relationships
- 2. Sharing places & activities
- 3. Contributing
- 4. Making choices
- Being treated with respect and having valued social role

#### The Purposes of Human Services\*

- 1. To help people discover and move toward a desirable personal future
- To offer help in ways that keep or give valued experiences now
- 3. To strengthen community competence

\* Framework for Accomplishment John O'Brien and Connie O'Brien

#### Valued Roles

There's no comprehensive list of valued social roles, but it's easy to recognize a person who has not found one

#### A father, about his 9 year old daughter...

"My dreams for Margaret are no different than those for my other children. I hope that someday she may be a

- friend
- wife
- mother
- colleague
- Taxpayer
- ANYTHING but a client."

# Gambling study – Pioneer Press

Researchers need to do more to identify why people with developmental disabilities may be more vulnerable to gambling problems than other people with low incomes.

Winning at the games seems to be less important than the atmosphere at the casinos. "It seems that socialization is most important to them," Farrell said.

# Gambling study – Pioneer Press

"They are treated like kings and queens when they walk in the door and they are treated as if they are no different than anyone else."

The challenge in treating and preventing gambling problems will be to find other activities that do the same thing, he said."

-- reported in St. Paul Pioneer Press, Oct. 18, 1998

#### It's what we all want!

 So -- why don't we ALWAYS feel focused on and at work on what John and Connie O'Brien created?

# How do we want things to be?

- We might know, want and believe in person-centered values – but HOW are our agencies and systems organized?
- What if person-centered ways were MORE of our Standard Operating Procedures?

# Planning vs. Thinking

- Person Centered Planning Approaches
  - Focused on events
  - Action Planning
- Person Centered Thinking
  - Everyday ways of thinking
  - Impacts now <u>and</u> creates a foundation for future change/action planning
  - Impacts organizations and systems

# Person-Centered Planning

Dr. King said,

"I have a dream."

He did not say,

"I have an annual plan and quarterly goals and objectives."

# Person Centered Planning

The term "Person-Centered Planning" refers to:

A family of approaches

to organizing and guiding community change
in alliance with people with disabilities
and their families and friends

John O'Brien and Herbert Lovett Finding a Way Toward Everyday Lives

#### Person Centered Approaches - Examples

- Personal Futures Planning
- MAPS planning methods
- PATH
- Discovery
- Essential Lifestyle Planning
- A Picture of a Life
- WRAP
- Motivational Interviewing

### Personal Futures Planning:

Maps for the Journey: Personal Profile

### PFP format: MAPS (school-age)

- 1. What is the individual's history?
- 2. What is your dream for the individual?
- 3. What is your nightmare?
- 4. Who is the individual?
- 5. What are the individual's strengths, gifts, and abilities?
- 6. What are the individual's needs?
- 7. What would the individual's ideal day at school look like and what must be done to make it happen?

#### PFP Format: Whole Life Planning

- Developed for transition-age students (Boston: employment RTC)
- Same maps, except "Ideal Job" added
- Available from www.trninc.com

#### **PATH**

#### **Planning Alternative Tomorrows with Hope**

#### Steps:

Situate yourself in a very positive future,
Picture it clearly,
Then think backwards

#### The Discovery Process

- An approach for discovering a meaningful career
- Strengths-focused exploration
- Real work experience

# Essential Lifestyle Planning (ELP)

- Originally developed for people with "challenging reputations" by Michael Smull and colleagues
- Good plans are easily accessible and reflect what is important to the person and what others think is important for them
- Discovers core values (not superficial choices) and how a person wants to live

#### Person Centered Approaches - Examples

- Personal Futures Planning
- MAPS planning methods
- PATH
- Discovery
- Essential Lifestyle Planning
- A Picture of a Life
- WRAP
- Motivational Interviewing

#### The Pitfall

- ANY "person-centered" approach can be used in an agency-centered or systemcentered way
- It's not the approach as much as the values and the thinking driving it

# **Quality Person Centered Planning**

There is no "right planning method" for all people and all situations. A quality plan is:

- a promise to listen
- a promise to act on what is heard
- a promise to be honest
- a promise to KEEP discovering and honoring what's important to people.

#### Person Centered Thinking

- Michael Smull: visiting states 5 years later and they are using the same 5 people as good models So, how do we "scale up?"
- "We need an increase not in person centered planning but in person-centered THINKING"
- This approach that allows for change at every level so that more people are impacted in meaningful ways

#### How is Person Centered Thinking different?

- Powerful tools for discovery at level of the person
- Focus on the "now"
- Also acknowledges we can't be providing person centered support without engaging in person centered processes ourselves

# Why this approach in Minnesota?

#### It's a method that:

- Provides a "common language"
- Promotes service planning and delivery that empowers people who receive services and their families
- Enhances the state's capacity improve the service system (allows us to SHAPE current and future changes)

#### The Basic Approach

Person Centered Thinking leads to Person Centered Practices which lead to Person Centered Organizations which create Person Centered Systems that support Person Directed Lives!

#### This work is about –

# Helping people get better lives

Not just better plans...

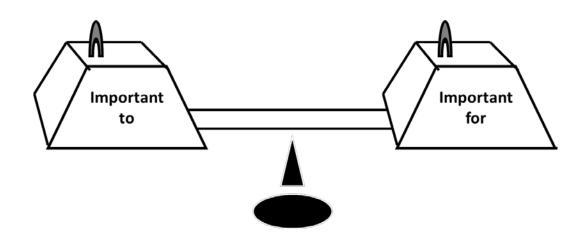
## Person Centered Thinking

- A deliberate method to see the whole person, and not focus "fixing what is wrong"
- Set of tools that convey the core belief that all people have gifts to share
- A set of skills that result in teams keeping the focus on the person who needs support – not agency or turf issues
- A way to discover, describe and assure the desired life of the person who is supported

# Person Centered Thinking THE CORE CONCEPT

# Core Concept

- Important to and
- Important for



# Important to -

Those things in life which help us be *satisfied*, *content*, *comforted and happy*. It includes:

- People to be with/relationships
- Things to do
- Places to go
- Rituals or routines
- Rhythm or pace of life
- Things to have

## Important to -

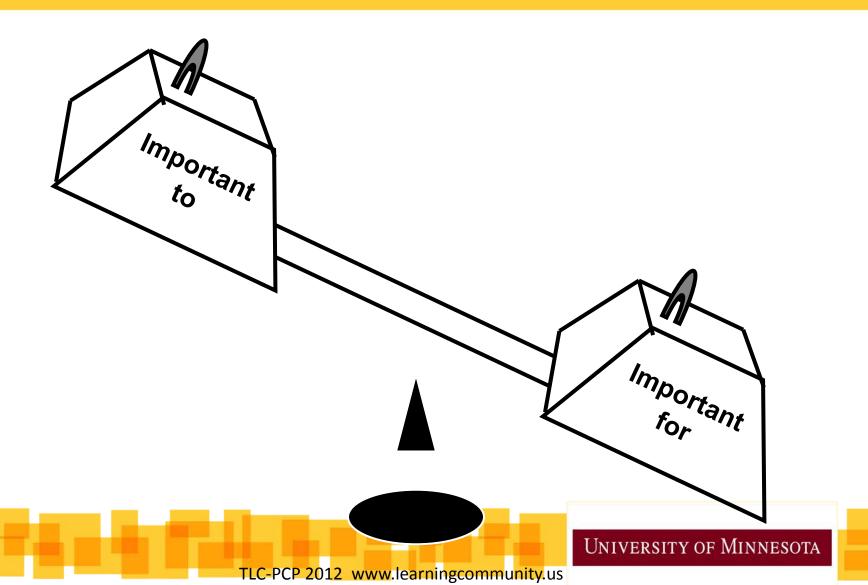
- What is important to a person includes only what people are "saying"
  - with their words
  - with their behavior
- When words and behavior are in conflict, listen to the behavior
- Includes what matters most, by the person's definition

# Important for -

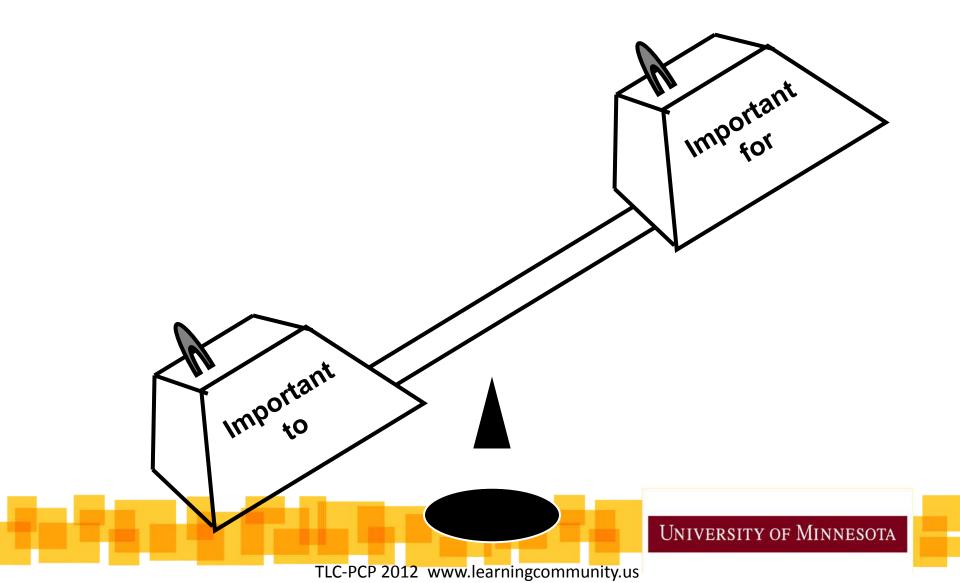
This includes only those things that we need to keep in mind regarding:

- 1. Issues of health or safety
  - Physical health and safety, including wellness and prevention
  - Emotional health and safety, including support needed
- 2. What others see as important to help the person be a valued member of their community

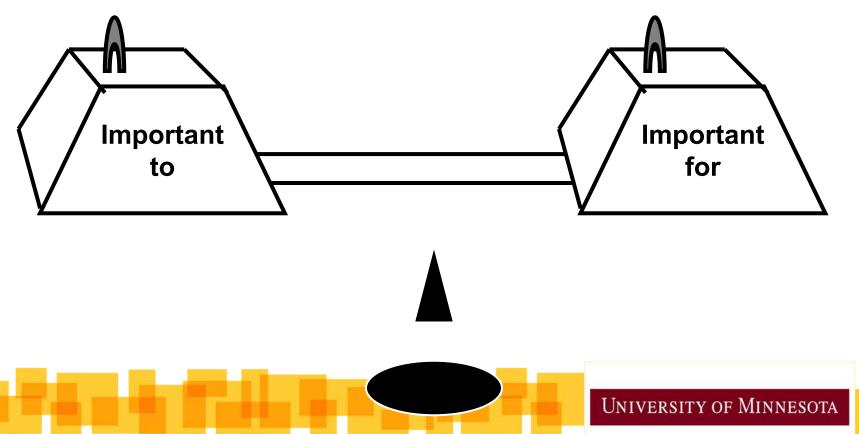
# Health and Safety Dictate Lifestyle



# All Choice No Responsibility



## **Balance**



TLC-PCP 2012 www.learningcommunity.us

# Finding a Balance

- If something is important for us and is also important to us, we will do it
- If something important for us is not important to us, we have no interest in doing it
- If we want people to attend to what is important for them there has to be an aspect of it that is important to them

# Balancing Important TO and FOR

- Sequence matters: learning about what matters the most to the person first (a critical aspect)
- It is not about either/or: paying attention to health, safety and valued social roles is critical, but alone it is insufficient if not in the context of "important TO"

# Balancing Important TO and FOR

- Risk management techniques currently often focus on assuring safety or health at the cost of what creates satisfaction for the person
- We need to change our frame of reference to believe that both can co-exist

# Finding the Balance

- We all make tradeoffs between the many different things that are important to us.
  - Some people may love living in a particular place. And are willing to make the tradeoff when living there means a longer commute to the work they love.

# Finding the Balance

- We also make tradeoffs between what is important to us and what is important for us. These tradeoffs can be temporary OR long term solutions.
  - Expressing personal opinions and speaking my mind is important to me, but not swearing in front of my neighbors is important for me

# Person Centered Thinking Skills TOOLS TO HELP FIND BALANCE

# Tools for asking "What do we know?" Before jumping to "What do we do?"

If I had an hour to save the world, I'd spend 55 minutes defining the problem.

-Albert Einstein



# Defining the problem (or goal)

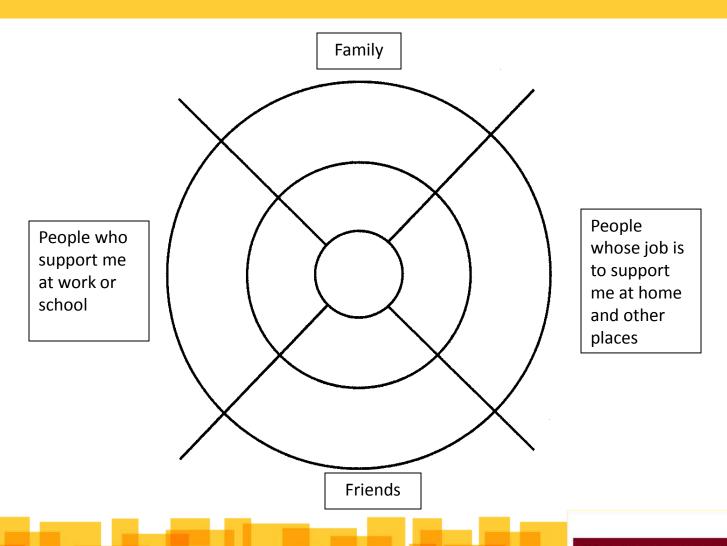
The more time you spend defining the problem...

the better the solution

## Discovery/Learning Tools

- Relationship Maps
- Rituals and Routines
- Good Day/Bad Day
- 2 minute drill
- Communication Chart
- Reputations

# The "Relationship Map"



University of Minnesota



#### **Anne's Morning Ritual**

**6:15am**: Alarm rings, or our son wakes us earlier. My husband, Jesse, rises to make coffee (organic, french press). *I snuggle in bed with our son*, who bed-bombed us earlier or comes in when he hears alarm. We snooze if he's tired, or talk about the day.

**6:20-6:30am**: Jesse returns and when we hear him coming, we put the covers over our head. We all spend a few minutes together before heading downstairs (playing peak-a-boo, somersaults on the bed, backrubs...depending on son's mood and energy level).

**6:30-6:40**: Brush my teeth (Neem fluoride-free toothpaste, lukewarm water). Jesse gives Lincoln his pre-meal supplement and I put in the video Lincoln chooses after he uses bathroom.

**6:40**: I Shower (organic, all natural products during and after). Wash face, hair, body. Towel off in the shower, apply lotion and put on my cozy, warm, thick organic cotton bathrobe. Brush hair.

#### Anne's Morning Ritual, continued

**7:00**: Check in on Linc's routine, finish breakfast and/or mealtime supplements as needed

**7:10-7:30**: Get dressed (put on eyeliner about ½ the time). Cue and support Lincoln to get PJ's off and dress for the day. *Talk about day and who will pick him up that night*. If Jesse is doing some of this, I check my e-mail on my phone. Have Lincoln finish breakfast.

**7:35-7:50**: Grab breakfast for the road for myself (organic fruit, Kind Bar), pack up my laptop and lunch. Collect Lincoln's things (e.g. iPad, food, etc.). Cue and support Lincoln to use the bathroom. Wash his face, apply lotion (chemical free) and brush teeth (Fluoride-free Neem toothpaste)

**7:55-8:00**: Get jackets on. Put shoes on at the door. Grab water & bags. *Kiss husband goodbye*. Leave to get Lincoln to therapy and me to work (e.g. sit in traffic!).

#### **Example: Organizing Discovery Information**

#### **Morning Ritual**

All natural products, organic foods



Spending time with son, talking about the schedule for the day

#### **Important To**

- Buying products that reflect my values
- Minimizing disruption (Headaches, behavior and sleep issues)

Preparing son for the day Setting him up for a good day



University of Minnesota

#### Other Rituals

- Going to Bed
- Transition
- Birthday
- Cultural/Holiday

- Spiritual
- Vacation
- Comfort
- Celebration

# **Bad Day** University of Minnesota

## Anne's Good Day/Bad Day

#### Good Day

- Smooth morning routine for my kids
- Less traffic than expected!
- Full Schedule
- Meetings start on time, stay on task
- Trainers are on time and prepared to go...technologically & personally
- Supplies are prepared in advance
- I remembered my lunch and have a green smoothie
- Training & it makes a difference: people get a lot out of it and see how they can use the skills
- Creating new trainings

#### **Bad Day**

- No sleep the night before and/or my son has a hard morning
- Doing data entry/LONG meetings
- Technology doesn't work
- Home late, lots of "after hours" work or lots of driving after long day of training
- I've forgotten something critical to an event, meeting or for myself
- I have an "off day" and struggle to explain exercises clearly or deliver training in an engaging way
- Emergency requests for University of Minnesota information when improved the control of the co

# Sorting: Example

What is important TO me?

Good Day	Bad Day		
Trainers are on time and	Data Entry;		Making a meaningful impact
prepared	Long Meetings	I	Being Efficient – time with family
People see	<u> </u>		
how they can use the skills	After hours work or lots of driving		

# Sorting: Example

What can others do to SUPPORT me?

Good Day	Bad Day		
Trainers are on time and	Data Entry;		Help manage logistics and keep things organized
prepared People see	Long Meetings		Stay on time; keep meetings purposeful and short
how they can use the skills	After hours work or lots of driving		

#### 2 Minute Drill —alone or in combination

- Imagine that you have just been hired by a company that prides itself in supporting its employees.
- They want to know what are the key things that you find helpful in having a good day
- You want to give them an overview, a summary in 2 minutes of what they need to know to support you successfully.
- What would you say? How would you include what's important to & for you?

#### **Communication Chart**

What is happening	I Do	It Means	You Should

#### **Communication Chart for Rhonda**

What is Happening	Rhonda does	We Think It Means	And We Should
You are pushing Rhonda	Locks her chair	I don't want to go there	Figure out with Rhonda where she wants to go
Rhonda is at the front door	Kicks the door	I want to go out	Help her outside (unless there is too much pollen, about to rain, etc.)
Rhonda has stopped eating	Catches your eye, pulls down napkin	I'm done eating	Take leftovers away now
You didn't remove her food	Rhonda sweeps the food off her tray	I told you I was finished and you didn't listen	Clean up and do better next time

#### Positive Introductions

- Introducing people using
  - What is this person's positive reputation?
  - What do people like and admire?

#### **Reputations:**

#### 3 Steps to Learn From & Address Negative Reputations

Positive Reputation	List of Mild Negatives
1st Step	
Is there something about the negative that is actually a positive?	List of mild negatives  Think thru one negative at a time

#### **Important TO me**

#### 2<sup>nd</sup> Step

Is there something about the negative that tells us something about what is important to your partner?

#### **How to best Support Me**

#### 3<sup>rd</sup> Step

If a negative is actually a negative at times: ask what do others need to know or do to support your partner at this time?

#### **Everyday Learning Tools**

- Learning Logs
- Working/Not working (a.k.a. Makes Sense/Doesn't Make Sense)
- 4 + 1 Questions

## Working/Not Working

#### Focus in on a specific issue or area of life Helps you dig deeper

- Negotiation tool
  - All must feel listened to accurately reflect perspectives
  - Start with common ground
  - Remain unconditionally constructive
  - Done in partnership

## Working/Not Working

- A Bridge to action planning
  - What needs to be maintained/enhanced?
  - What needs to change?

#### What works/ What doesn't work/ makes sense make sense Person's perspective USE THIS USE THIS INFORMATION INFORMATION TO BUILD THE TO BUILD THE Disoureements G A FOR THINGS FOR THINGS THAT NEED TO THAT ARE TO CHANGE STAY THE SAME

TLC-PCP 2012 www.learningcommunity.us

#### After a Change in Seizure Medication...

	6
The	Learning Communit

#### What works/makes sense

#### What doesn't work/make sense

**Nothing** 

- We think she's dizzy and afraid of falling
- She can't walk as well as she did before the new medicine
- She's often angry

- She doesn't have seizures
- Generic medicine is less expensive than brand name medication

- She is getting aggressive
- She's not herself no longer a sweet person
- She's afraid to walk, seems fearful of falling
- Behaviors started after changing seizure med from brand name to generic – We think the generic isn't working like the brand name did

#### 4+1

What have you tried?	What have you learned?	What are you pleased about? 3	What are you concerned about?
In this section write down what you have tried.	Write what you learned from your efforts.	Write here what you liked about what you tried.	Write here the challenges you encountered.
What did you do?		What went well?	What didn't you like about what
When did you do it?		What worked for you?	you tried?
			What didn't work for you?

+1 – Given your learning what will you do next?

## **Management Tools**

- Donut clarification of roles
- Matching staff skills to activities

#### **The Donut Sort:**

Defining Staff Roles and Responsibilities



## A Matching Profile

For each Person – what are . . .

Supports wanted and needed	Skills needed	Personality Characteristics Needed	Shared Common Interests (would be nice to have)

#### This work is about –

# Helping people get better lives

Not just better plans...

# Person Centered Thinking (PCT)

- PCT is a 2-day, interactive training
- Learning the skills and practice using them in scenarios and on yourself
- Register into a One Day Intro or the 2-day PCT at:
  - rtc.umn.edu/pctp/training/

#### **Thank You!**

# If you want to know more about us or our trainings, feel free to contact me! Anne Roehl

Research and Training Center on Community Living
Institute on Community Integration
University of Minnesota

612-310-4661 or vand0202@umn.edu

**PCT Registration:** 

http://rtc.umn.edu/pctp/training/