


An Introduction to Successful Grant Writing

This training was developed by the Project 10: Transition Education Network, a special project funded by the Florida Department of Education, Division of Public Schools, Bureau of Exceptional Education and Student Services, through federal assistance under the Individuals with Disabilities Education Act (IDEA), Part B.



- Describe the steps for developing a grant proposal
- Explain the components of basic grant applications
- Distinguish the common elements of winning grant proposals
- Identify resources related to grant writing and grant opportunities





Sylvie McGee/ All For A Good Cause Consulting- 1995



"Failing to plan is planning to fail." - Alan Lakein





What is the problem we are addressing?





Who else is addressing, and what are the gaps in how it is being addressed?





How are we proposing to address the problem?





How will things be different/will the problem be solved or improved, when you are done?





How will you know that you are succeeding?





What do you need in order to try to solve the problem?





What resources do you already have? From whom?





What are the qualifications and experience that make your program the right one to take on this work?





Are there problems or barriers that you can foresee? How will you overcome them?





"Success is neither magical nor mysterious. Success is the natural consequence of consistently applying the basic fundamentals."

-Jim Rohn





Sylvie McGee/ All For A Good Cause Consulting (1995)

1. Cover Letter





2. Proposal Summary





3. Introduction to the Organization



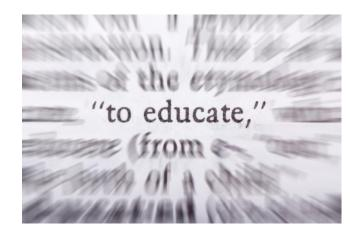


4. Statement of Problem or Need






5. Project Goals & Objectives





6. Methods & Schedule





7. Evaluation Criteria & Process





8. Budget







Ten Common Elements found in Winning Proposals

Gary A. Carnow, Ed.D., Alhambra School District, L.A., CA



1. Have clearly defined needs & describe how those needs were identified





2. Describe what kids & teachers will do





3. Present the material in a logical manner





4. Are written in positive terms





5. Do not overuse educational jargon



6. Present detailed budgets that match the proposed program





7. Give something back





8. Follow all the guidelines specified in the Request for Proposal

1. Cover Letter Requesting Funding that includes: (Developed by Applicant)
 Name of applying entity (must be a school district)
 Name of Contact Person which includes address, phone and fax number and email address
 Name of Fiscal Contact which includes address, phone and fax number and email address
 Name and address of fiscal agent who will be receiving check
 Amount of funding requested (maximum - \$1500.00)
 Name and signature(s) of accountable officer of funds.
2. Chart that identifies areas of strength and examples (page 2 of application packet)
3. Chart indicating products to be developed and/or disseminated (page 5 of application packet)
4. Action Plan that includes: (pages 6 and 7 of application packet)
Priority 1: Dissemination of Information to be a broad audience
Priority 2: Actions to support continuous improvement
 Priority 3: Identification of Priority Activity that correlates to one or more of the State Performance Plan transition related indicators (1- Graduation Rate; 2-Dropout Rate; 3-IEP Compliance; 14-Student Outcomes)



9. Are professional looking

10. Are not too short or too long







Do not get discouraged if you get a rejection from a possible funding source.

READ the grantor's guidelines & instruction carefully

- Keep your goals realistic
- Have a reasonable, detailed budget
- If possible, cite research that supports the program for which you are requesting funding



Clarity in communicating your ideas is very important

Proofread!





Ideas should be innovative, creative, & educational





Is your project replicable? Sustainable?

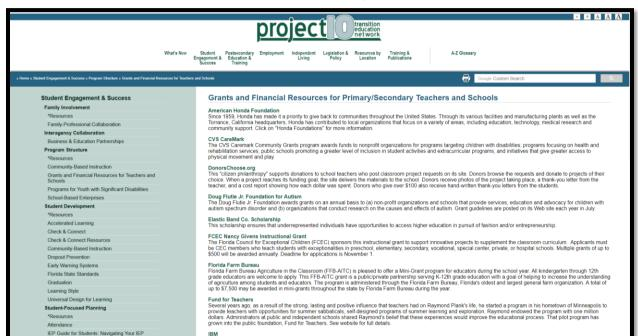




Project 10 Resources

Grants for Classrooms/Schools:

http://project10.info/DPage.php?ID=166



IBM realizes the power and importance of education. IBM is working to raise student achievement and enhance academic productivity to support thriving communities around the globe through major initiatives such as Reinventing Education, the IBM KidSmart Early Learning Program, and IBM MentorPlace. Kids in Need

Person-Centered Planning (PCP)

Self-Advocacy & Self-Determination

Stand Up For Me

Kids In Need Teacher Grants provide K-12 educators with funding to provide innovative learning opportunities for their students. The Kids In Need Foundation helps to engage



National Funding Resources

- Edutopia <u>http://www.edutopia.org/grants-</u> <u>and-resources</u>
- Federal Grants Wire <u>http://www.federalgrantswire.com/</u>
- Fundsnet Services
 <u>http://www.fundsnetservices.com/</u>
- GrantsAlert.com <u>www.grantsalert.com</u>
- Grants.gov
 <u>www.grants.gov</u>

- Kresge Foundation <u>https://kresge.org/opportunities</u>
- National Education Association <u>http://www.neafoundation.org/pag</u> <u>es/grants-to-educators/</u>
 - U.S. Department of Education http://www2.ed.gov/fund/grantsapply.html
- W.K. Kellogg Foundation <u>www.wkkf.org</u>



State Funding Resources

- ABLE Trust <u>http://www.abletrust.org/grant-information</u>
- Consortium of Florida Education Foundations <u>https://educationfoundationsfl.org/how-it-works</u>
- Florida Department of Education, Grant Seeking Resources <u>http://www.fldoe.org/finance/contracts-grants-procurement/grants-management/</u>
- Helios Education Foundation <u>http://www.helios.org/how-we-work/how-we-partner</u>





Questions and Thank You!

Questions, concerns, or recommendations?

Thank you for your attendance and input today!



Presenters Contact Information

Jordan T. Knab & Lisa Friedman-Chavez

Project 10: Transition Education Network

Principal Investigator and Co-Director, and Region 5 Transition Representative

Email: JKnab@usfsp.edu & LFChavez@usfsp.edu

Telephone: (813) 361-1076 & (786) 417-3904



Updated February 2018