



Table of Contents

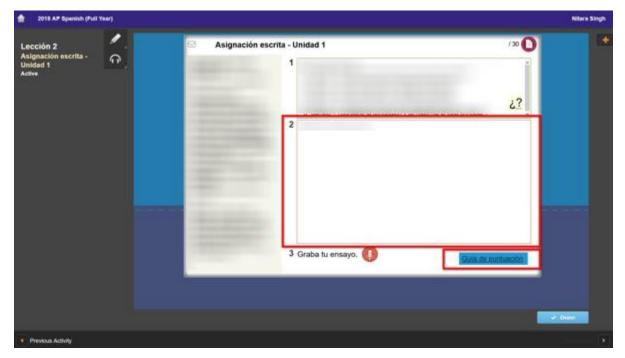
Writing Assignments	1
Speaking Assignments	3
Assessments	5

Throughout the AP World Language course, you will be asked to respond with writing assignments or speaking assignments to demonstrate mastery. These assignments will then be graded by your educator.


In the following example, you will see both a writing and speaking task within the same activity, although they can appear in separate activities.

Writing Assignments

For writing assignments, you are given a box to type your response(s). Typically evaluation rubrics are included, providing guidance on what you should include in your response(s).



For special characters, begin typing into the text box and the keyboard icon appears at the top right.

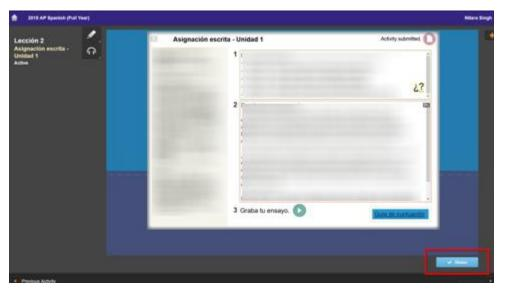


When you are ready to submit your work, you must click the red submit button at the top right of the screen to officially record you response(s).

2018 AP Speece Put	(Veer)				Nitera Singh
Lección 2 Axignación escrita - Unidad 1 Azites	6	Asignación eso	crita - Unidad 1 1	/×O	•
		-		2?	
		10.004	2 ·		
		1000			
		1.00			
			3 Graba tu ensayo. 🕥	Date in particular	
				-	
Protoce Activity					

Once it has been clicked, you will see the message "Activity submitted" letting you know your response(s) have been successfully saved for teacher grading.

Asignación escrita - Unidad 1		Activity submitted.
Asignación escrita Puntos: 30	1	*



To move to the next activity, you will click the blue **Done** button located at the bottom right of the screen.

Speaking Assignments

For speaking assignments, the browser may request permission to record audio. Allow the recording to utilize this feature in the course.			
	Inttps://r02.qf.qa.edgenuity.com/Player/ Image: Stage.fueleducation.com Image: Stage.fueleducation.com Image: Microphone to share: Image: Microphone Array (2- Realtek Audio) Image: Microphone Array (2- Realtek Audio)		

To record audio, follow these steps:

1. Click the red microphone and speak your response into their microphone.



2. Click the stop button to save the recording. Listen to your response and record again if needed.



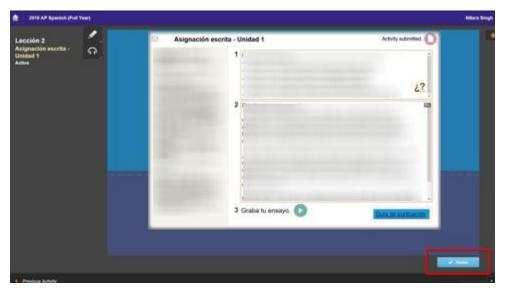
Once saved, the icon changes to a green play button.
lrían estar afectando r
nes. or la concelación
nsayo.

Click the red submit button at the top right of the screen when you are ready to submit your work. This will officially record your response(s).

2018 AP Speciel (For	t Year)		Mileis Singh
Lección 2 Axtgnación escrita - Unidad 1 Active	c	Asignación escrita - Unidad 1	×0
		2	22
		3 Graba tu ensayo	
Pressue Activity			

Once it has been clicked, you will see the message "Activity submitted" letting you know your response(s) have been successfully saved for teacher grading.

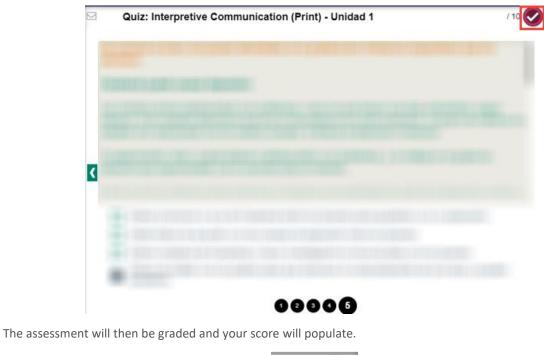
Asignación escrit	a - Unidad 1	Activity submitted.
Asignación escrita Puntos: 30	1	×



To move to the next activity, you will click the blue **Done** button located at the bottom right of the screen.

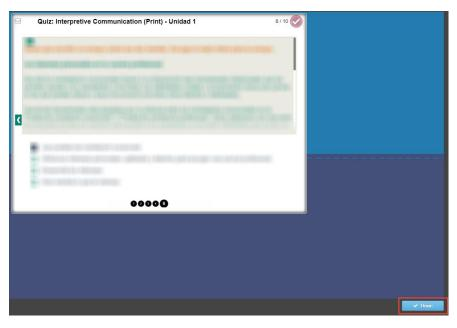
Assessments

Once you have completed the assessment, you must click the red submit button at the top right of the screen to officially record your answers.



8 / 10 🚫

AP World Languages: Student Activity Submittal



To move to the next activity, you will click the blue **Done** button located at the bottom right of the screen.