

AN UNRIVALED EXPERIENCE[™]

APPLYING FOR A EUROPEAN DIGITAL PASSENGER LOCATOR FORM (DPLF) TO ENTER ITALY BY CRUISE SHIP



CONTENTS

Introduction and Important Information	3
Accessing the European Digital Passenger Locator Form (dPLF)	4
Pre-application Information	5
Creating an Account	6
Registration Form Email	9
Completing the dPLF – Before you begin (Privacy Notice)	11
Completing the dPLF – Cruise Ship / Pleasure Craft Information	12
Completing the dPLF – Personal Information	17
Completing the dPLF – Permanent Address	18
Completing the dPLF – Temporary Address	19
Completing the dPLF – Emergency Contact Information	20
Completing the dPLF – Declaration	21
Submission of the dPLF	24

INTRODUCTION

The following guide is designed to assist you with completing the European Digital Passenger Locator Form (dPLF) which travelers coming to Italy from abroad must complete as required by the Italian government.

The dPLF is an online form that asks the individual to provide information about themselves, and their travel plans. The dPLF is used by public health authorities to facilitate contact tracing in case travelers are exposed to an infectious disease during their travel by plane, ship (cruise/ferry), rail, bus, or automobile. Information that travelers provide in dPLFs can be used by public health authorities in destination countries to rapidly contact travelers, with the goal of protecting the health of travelers' and their contacts, as well as preventing further disease spread.

The dPLF form is a digital document that comes with a QR code. This must be presented at the Italian border (in print or digital form) to enter the country.

IMPORTANT INFORMATION

All passengers wishing to enter Italy, via all means of transportation, will be required to complete the dPLF (https://app.euplf.eu), prior to entering the country.

One form must be completed for each adult passenger.

The dPLF must be presented at the border when entering the country in digital or printed form, along with certification of molecular or antigenic testing carried out within 72 hours prior to entry (48 hours if traveling from the UK and Northern Ireland and British Isles) and the EU Digital COVID Certificate issued following successful vaccination against SARS-CoV-2 or a certification issued by the local health authorities following a vaccination validated by the European Medicines Agency (EMA).

ACCESSING THE EUROPEAN DIGITAL PASSENGER LOCATOR FORM (DPLF)

Go to https://app.euplf.eu/#/

Review all information on the home page, including in the "Travelling Protocols" drop-down section for Italy.

Click "Start Here" to begin the process.

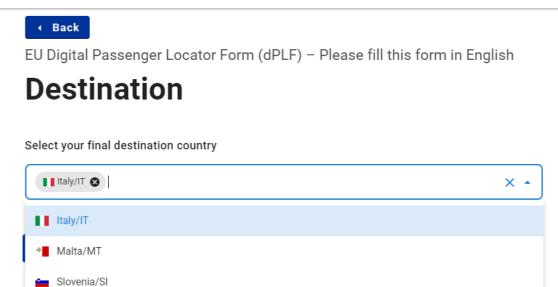
Welcome to EU PLF!
Start Here >
TRAVELLING PROTOCOLS
This section provides information about the travelling protocols of each country. Please click on the country you are travelling to in order to read its protocol.

Italy	~
Malta	~
Slovenia	~

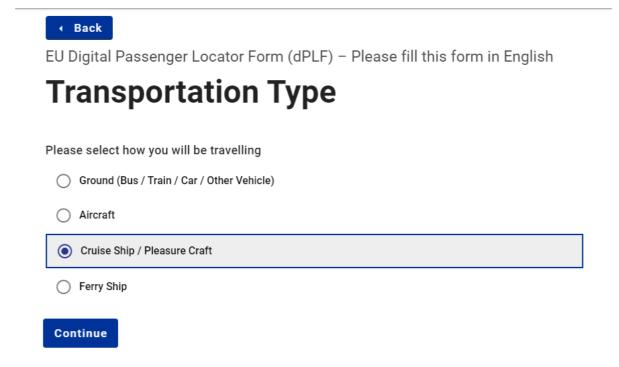
EUROPEAN DIGITAL PASSENGER LOCATOR FORM (dPLF)

PRE-APPLICATION INFORMATION

On the "Destination" page select "Italy" as the final destination country and press "Continue".



On the "Transportation Type" page check "Cruise Ship / Pleasure Craft" and press "Continue".



PRE-APPLICATION INFORMATION

On the "Before you begin" page:

Check the box to indicate that you will completely, correctly, and truthfully complete the form

Review the "Privacy Notice"

Check the box to indicate that you have read the "Privacy Notice"

Click "Continue to login".

(Note you will be asked to complete this page again later in the process).

[ITALY] Privacy Notice	
Our contact details	
Name: Direzione Generale della Prevenzione – Ministero della Salute	
Address: Viale Giorgio Ribotta, 5, 00144 Roma Italia	
E-mail: <u>coordinamento.usmafsasn@sanita.it</u>	
The type of personal information we collect	
We currently collect and process the following information: Travelers and individuals related to transport	
· Main personal information: full name, contact details (permanent address and temporary address details, ph	one

✓ I have read the Privacy Notice

You have to login in order to complete your submission. Please click on the button below in order to get redirected to an account, you will have first to register

Continue to login

CREATING AN ACCOUNT

To apply for a dPLF travelers need to create their own account.

On the "Login" page click the red "Register" button (unless you have previously created an account).

• Back

EU Digital Passenger Locator Form (dPLF)

Login

Travellers must **register** to the EU dPLF web application by providing a valid email address and a password. Travellers will receive a confirmation email in the email address they provided. To validate and complete the registration travellers must click on the link sent to the declared email address.

Click here for more information about the registration process	~
Email	
Password	
The password should contain at least 6 characters	
Login Register	Reset Password

<u>On the "Register" page advise your contact email and create a password</u>. Keep this information somewhere safe so you can log back into the application after submitted (note you will lose all information if you navigate away from application before submitting).

CREATING AN ACCOUNT

Back

EU Digital Passenger Locator Form (dPLF)

Register

Email

test@example.com

Password

•••••

The password should contain at least 6 characters

Confirm Password

•••••

The password should contain at least 6 characters

Register

You should now receive an email from no-reply@euplf.eu. If it is not in your inbox please check your spam/junk folders.

To verify your email address, click the link provided in the email.

Verify	your account t	o euplf.eu					
EP	EU-PLF - euplf.eu To	<no-reply@e< td=""><td>euplf.eu></td><td></td><td></td><th></th><td></td></no-reply@e<>	euplf.eu>				
Dear Pass	enger,			+			
email/eyJ AP6WJH1	o verify your email ac raWQiOiJldXBsZi5ldS -mCbe8UlrllmsQAgE0 v4AvgFghFo1ZUmNm	IsInR5cCl6lkpX DjfpfjAmiVsYTP	VCIsImFsZyl6 KORyUcSDTp	UCRX7e1GfA	eyJzdWliOiJsYX MLBgur6oFAx7	UyeUBjcnVpc2Ut /gsmqaJtmpM ti	tY29ubmVjde ZMPJjjt5QVv
 EU dPLF		1	t	~			

You will now be returned to the application "Login" page.

Enter your email and password, then click "Login". EU Digital Passenger Locator Form (dPLF)

Login

Travellers must **register** to the EU dPLF web application by providing a valid email address and a password. Travellers will receive a confirmation email in the email address they provided. To validate and complete the registration travellers must click on the link sent to the declared email address.

Click here for more information about the registration process

 \sim

Email

test@sample.com

Login

Password

•••••

The password should contain at least 6 characters

→

Register

Reset Password

COMPLETING THE DPLF – BEFORE YOU BEGIN (PRIVACY NOTICE)

You will again be taken to the "Before you begin page" where you should again: Check the box to indicate that you will completely, correctly, and truthfully complete the form

Review the "Privacy Notice"

Check the box to indicate that you have read the "Privacy Notice" Click "Continue"

• Back

EU Digital Passenger Locator Form (dPLF) - Please fill this form in English

Before you begin

I will fill out and submit the form completely, correctly, and truthfully.





CRUISE SHIP / PLEASURE CRAFTINFORMATION

For this section you will need to (much of the information can be found on your cruise documentation):

Advise the Shipping / Pleasure Craft Company as "**Regent Seven Seas Cruises**" Ship "**Seven Seas Splendor**"

Advise the EMBARKATION country "Greece", port "Piraeus, GRPIR" and date " November 11, 2021 "and time "1400 " of the sailing.

• Back

EU Digital Passenger Locator Form (dPLF) – Please fill this form in English

Cruise Ship / Pleasure Craft Information

Please fill in the details of your cruise

 $\hfill\square$ Please check if you are a member of the cruise ship / pleasure craft crew

Shipping / Pleasure Craft Company

REGENT SEVEN SEAS CRUISES

Name of Ship

SEVEN SEAS SPLENDOR

IMO / Registration no. (Optional)

Embarkation Country / Place

🔚 Greece/GR 😣

× •

Port of Embarkation

Piraeus/GRPIR

× •

Date/time of embarkation

2021-11-11 14:00

Timezone: Europe/Athens (UTC+03:00) $\, imes\,$

Advise the DISEMBARKATION country, port and date and time of the port of the sailing. The port is not on the dPLF database so advise "OTHER" and then type in the port "**Miami USA**" in the free text box Date: December 7, 2021 Time:6AM

End of Cruise Disembarkation Date	
2021-12-07 06:00 🖛	Timezone: Europe/Rome (UTC+02:00) 🗙
End of Cruise Port of Disembarkation This field is required	n
	<u>ـ</u>
Int	OTHER
Ple	Alassio (SV)/ITALS
4	Alghero (SS)/ITAHO
C	Ancona/ITAOI
A	nzio — Nettuno (RM)/ITANZ
	Arbatax/ITATX

"Intermediate" ports: (Prior to arrival in Italy)

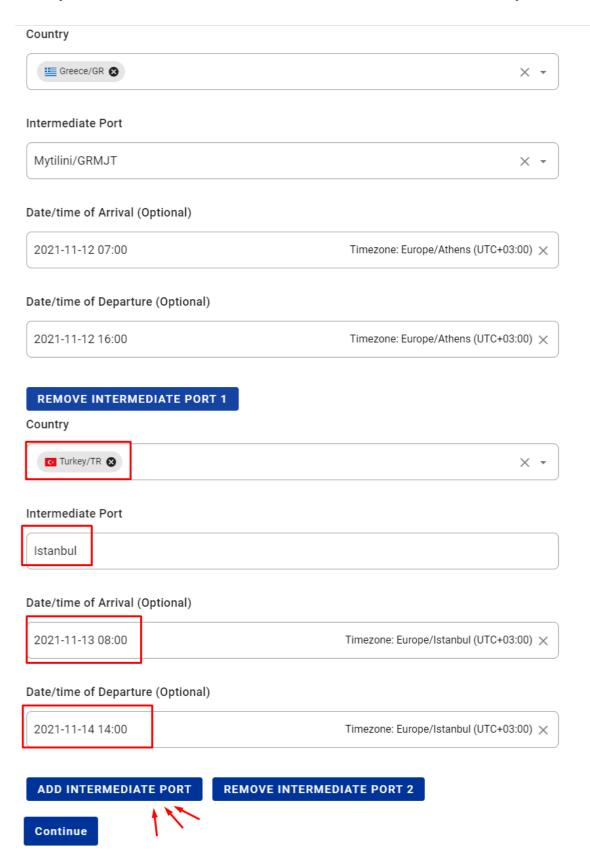
Advise the country, port, date, and times of all ports visited on the cruise(except the embarkation and disembarkation port).

To advise a new port click "Add Intermediate Port" Greece-Mytilini/GRMJT – November 12, 2021" 7am - 16:00

OTHER × • Miami USA Intermediate Ports Please enter all the intermediate ports. Country 🔚 Greece/GR 😣 × • Intermediate Port Mytilini/GRMJT × • Date/time of Arrival (Optional) 2021-11-12 07:00 Timezone: Europe/Athens (UTC+03:00) \times Date/time of Departure (Optional) 2021-11-12 16:00 Timezone: Europe/Athens (UTC+03:00) \times ADD INTERMEDIATE PORT **REMOVE INTERMEDIATE PORT 1** Continue

End of Cruise Port of Disembarkation

Turkey-Istanbul November 13 arrive 8am- November 14thdepart 14:00



Turkey - Ephesus November 15 arrive 11am depart 20:00

Country Countr	× •
ntermediate Port	
Istanbul	
Date/time of Arrival (Optional)	
2021-11-13 08:00	Timezone: Europe/Istanbul (UTC+03:00) $ imes$
Date/time of Departure (Optional)	
2021-11-14 14:00	Timezone: Europe/Istanbul (UTC+03:00) $ imes$
	× •
Intermediate Port	
Ephesus	
Date/time of Arrival (Optional)	
2021-11-15 11:00	Timezone: Europe/Istanbul (UTC+03:00) $ imes$
Date/time of Departure (Optional)	
2021-11-15 20:00	Timezone: Europe/Istanbul (UTC+03:00) 🗙
ADD INTERMEDIATE PORT RE	MOVE INTERMEDIATE PORT 3

Once all ports are advised, click "Continue".

PERSONAL INFORMATION

Personal Information Last (family) name This field is required First (given) name This field is required	For this section you will need to: Advise your last name Advise your first name Advise your date of birth Advise your primary telephone number (EG. +1604 5551234) Your email address should
Sex (Optional)	 already be populated All other information requested is optional
Female	Click " Continue "
O ther	
Date of Birth This field is required and should contain a valid date	_
Type of ID Document used for travel (Optional)	
ID Card	
O Passport	
ID Card Number (Optional)	
Phone number(s) where you can be reached if needed.	
Primary Telephone Number Enter a plus sign (+) followed by your country code and your phone number, e.g. +306989123456.	
+16042223333	
Other Telephone Number (Optional) Enter a plus sign (+) followed by your country code and your phone number, e.g. +306989123456.	
Email Address Enter your username/mailbox name followed by the @ symbol and the domain name, e.g. jsmith@example.com.	

Continue

× -

PERMANENT ADDRESS

EU Digital Passenger Locator Form (dPLF) – Please fill this form in English

Permanent Address

Please fill in the address of your permanent residence

Country

- Canada/CA 😣

State / Province (Optional)

Select State / Province

City

Vancouver

ZIP / Postal Code

V6E 4P9

Street

W PENDER ST #604

Street Number / House number

1201

Apartment Number (Optional)

Please check if your temporary address is the same with your permanent address

If, in the next 14 days, you will not be staying at the permanent address you declared, fill the places where you will (if you are a visitor, write only the first place where you will be staying)

Previously Visited Countries

If, in the 14 days before the beginning of the cruise, you have stayed in a country (not transit) other than your permanent address, declare below the countries/cities where you stayed

ADD PREVIOUSLY VISITED COUNTRY



For this section you will need to advise the following details of your <u>permanentaddress:</u> **Country City Zip/Postal code Street House number**

Leave **unchecked** the box asking "if your temporary address is the same withyour permanent address".

If you are visiting any other countries 14 days before your cruise begins (non-transit) other than the one in your permanent address, click "Previously visited country" and advise those countries you have or will visit.

TEMPORARY ADDRESS

Under "Address Type" click "Cruise Ship / Pleasure Craft" from the dropdown box.

Temporary Address(es) in visiting Country

If, in the next 14 days after the end of the cruise, you will not be staying at the permanent address y in the previous step, fill the places where you will be staying.

Temporary Address 1

Address Type

Cruise Ship / Pleasure Craft	•
Name of Ship	
Seven Seas Splendor	
Cabin Number (Optional)	
ADD TEMPORARY ADDRES	s

Continue

Advise the name of the ship you will be sailing on. Seven Seas Splendor

COMPLETING THE DPLF – EMERGENCY CONTACT INFORMATION

This section is optional where you can advise details of an emergency contact.

	0	0	0	0	0
tion	Transportation Type	Before you begin	Travel Information	Personal Information	Permanent Address Temporary
	+ Back				
			1. 1		form in English
	Emerg	ency C	ontact	Informa	tion
		an reach you durin	g your trip.		
	Last (family) nar	ne (Optional)			
	First (given) nan	ne (Ontional)			
	r = sr (grren) han	ie (opnone)			1
	Country (Option	aD.			
	Country (options	21)			
	City (Optional)				
	C.				
	Select city				•
		umber (Optional) •) followed by your co	untry code and you	r phone number, e.g. +3	06989123456.
		1		S	
Oth	er Telephone Nu	mber (Optional)			
Ente	r a plus sign (+) foi	lowed by your coun	try code and your	phone number, e.g. +	106989123456.
					3
_					
	ail Address (Opti				
Ente	r your usemame/m	valibox name follow	ed by the @ symb	ol and the domain na	ne, e.g. jsmith@example.com.
_					

DECLARATION

Your date of birth will already be populated but will need to advise: Place (town/city) of birth (free text box) Country of birth Province or State (if required) Citizenship (if required)

Advise all countries that you will or have visited in the 14 days before you enter Italy

GREECE, TURKEY

Advise the region that you will enter Italy for the first time (this may require you to find out the region of Italy the first Italian port of call is in) **SICILIA** Check the box of the list that the country you are traveling from is grouped

EU Digital Passenger Locator Form (dPLF)						
O estination	✓ Transportation Type	Sefore you begin	O Travel Information	Personal Information	Permanent Address	Temporary Address(e
	+ Back					
	EU Digital Pas	senger Locat	or Form (dPLF)) – Please fill this	s form in Englisł	ı
	Declar	ation				
	Declaration accor	ding the art. 50 c	of DPCM 02/03/21	to enter Italy		
	Date of Birth					
	1989-05-10					
	Place of Birth					
	Country of birth					
						•
	Citizenship					
	I am aware I shall art. 46 and 47 D.F		ecution if any stat	ement to a public off	ficer is found to be f	alse, pursuant to

Travelling from a Country of the List? <u>Check in which List is your departure country</u>
C List C (EU/EEA/Israel)
 List D (Albania, Saudi Arabia, Armenia, Australia, Azerbaijan, Bosnia and Herzegovina, Brunei, Canada, United Arab Emirates, Japan, Jordan, Lebanon, Kosovo, Moldova, Montenegro, New Zealand, Qatar, United Kingdom of Great Britain and Northern Ireland(including Gibraltar, the Isle of Man, Channel Islands and British bases on the island of Cyprus and excluding territories not belonging to the European continent), Republic of Korea, Republic of North Macedonia, Serbia, Singapore, United States of America, Ukraine, Taiwan, Hong Kong and Macao Special Administrative Regions)
C List E
Only one of the following can be selected
I'm in one of the exemptions provided by the art. 51 of the DPCM of 02/03/21
I will present a valid certificate of A preformed rapid antigen or molecular test with a negative result for SARS-CoV-2 infection Completion of the full vaccination cycle with an EMA-approved vaccine
I will present a valid certificate of a preformed rapid antigen or molecular test with a negative result for SARS-CoV-2 infection AND I will undergo to 5 days of self-isolation and take another molecular or antigen swab test at the end self-isolation
I'm coming from Canada , Japan and US and I will present a valid certificate of: • A preformed rapid antigen or molecular test with a negative result for SARS-CoV-2 infection • Completion of the full vaccination cycle with an EMA-approved vaccine or recovery from COVID-19 with concomitant cessation of prescribed isolation following SARS-CoV-2 infection
Preview Submit

Once you have checked the box where your country is grouped (a list is displayed on the form), a new section will appear regarding documentation required to enter Italy. CANADIANS AND AMERICANS - LIST D

If you are traveling from a List C Country check:

Pleas	se select one of the choices below
0	I'm in one of the exemptions provided by the art. 51 of the DPCM of 02/03/21
۲	 I will present a valid certificate of: completion of the full vaccination cycle with an EMA-approved vaccine at least from 14 days ago recovery from COVID-19, with concomitant cessation of prescribed isolation following SARS-CoV-2 infection a performed a rapid antigenic or molecular test with a negative result for SARS-CoV-2 within 48 hours prior to entry into the country

If you are traveling from a List D country EXCEPT **Canada, Japan and United States** select:

I will present a valid certificate of

- A preformed rapid antigen or molecular test with a negative result for SARS-CoV-2 infection
 - · Completion of the full vaccination cycle with an EMA-approved vaccine

If you are traveling from Canada, Japan and United States select:

I'm coming from Canada, Japan and US and I will present a valid certificate of:

 A preformed rapid antigen or molecular test with a negative result for SARS-CoV-2 infection
 Completion of the full vaccination cycle with an EMA-approved vaccine or recovery from COVID-19 with concomitant cessation of prescribed isolation following SARS-CoV-2 infection

Once all information is complete click "Submit"

SUBMISSION OF THE DPLF

Once submitted, you should receive an email in your inbox advising a successful submission of the dPLF.

If you click on the link provided in the email you can view print/download the specific dPLF and unique QR code.

You can log on to <u>https://app.euplf.eu/#/</u> at any time up to the specified date of entry into Italy and make amends to your submission if required.

Take a printout AND show the form digitally when you enter Italy.