

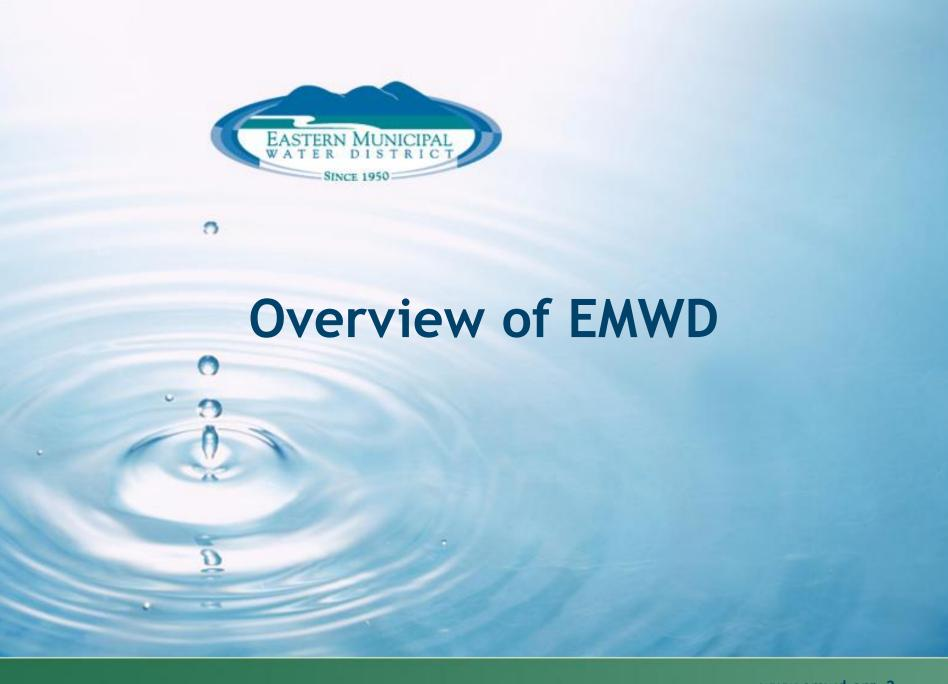
EASTERN MUNICIPAL WATER DISTRICT

AquaSel™ Brine Concentration Pilot Project Update

Patrick Girvin - GE Power and Water

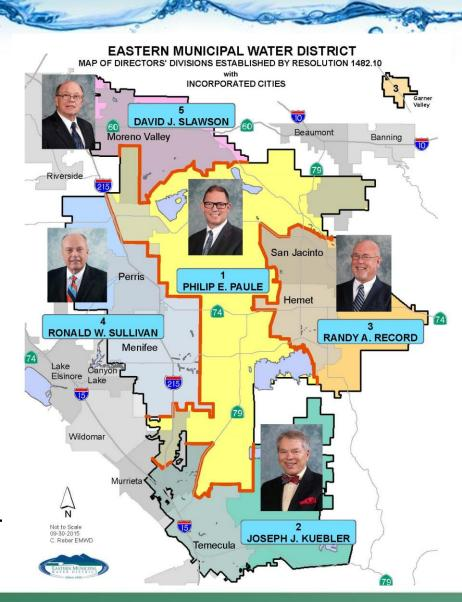
Graham Juby, P.E., Ph.D - Carollo Engineers

Jeff Wall, P.E. - Eastern Municipal Water District



About EMWD

- Established in 1950
- Unique agency, serving:
 - Water/wastewater/recycled
 - Wholesale and retail
- One of more than 600 water purveyors in California
- Five district-elected board members
- More than 600 employees
- Annual operating budget of \$262 million
- Five year capital program of \$484 million



EMWD's Service Area

EASTERN MUNICIPAL WATER DISTRICT

- 555 square miles
- Population: 785,000
- Seven cities and the unincorporated areas of western Riverside County
- One of 26 member agencies of The Metropolitan Water District of Southern California (MWD)



EMWD Services



Potable Drinking Water

- Approx. 142,000 accounts
- 94,528 AF sold in 2014/2015
 - Imported water from the Bay Delta and Colorado River
 - Groundwater wells (managed basin)
 - Menifee and Perris brackish groundwater desalters

Wastewater

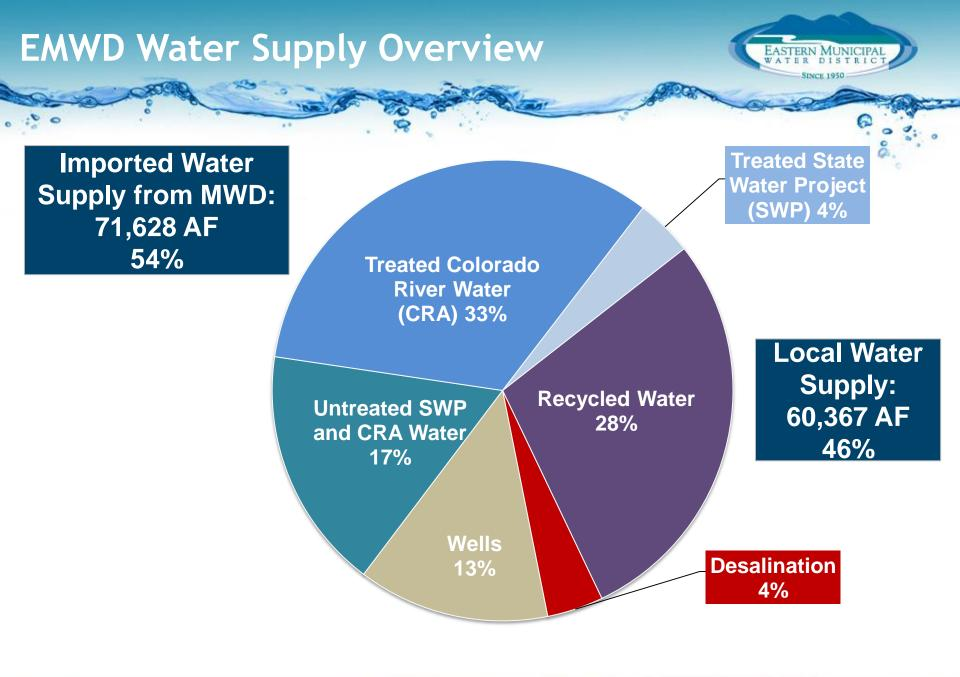
- Approx. 237,000 accounts
- 4 regional water reclamation facilities
 - Treating 45 million gallons/day (MGD)

Recycled water

- o Approx. 300 accounts
- o 38,900 AF sold in 2014
- 10,800 acres of agriculture irrigation

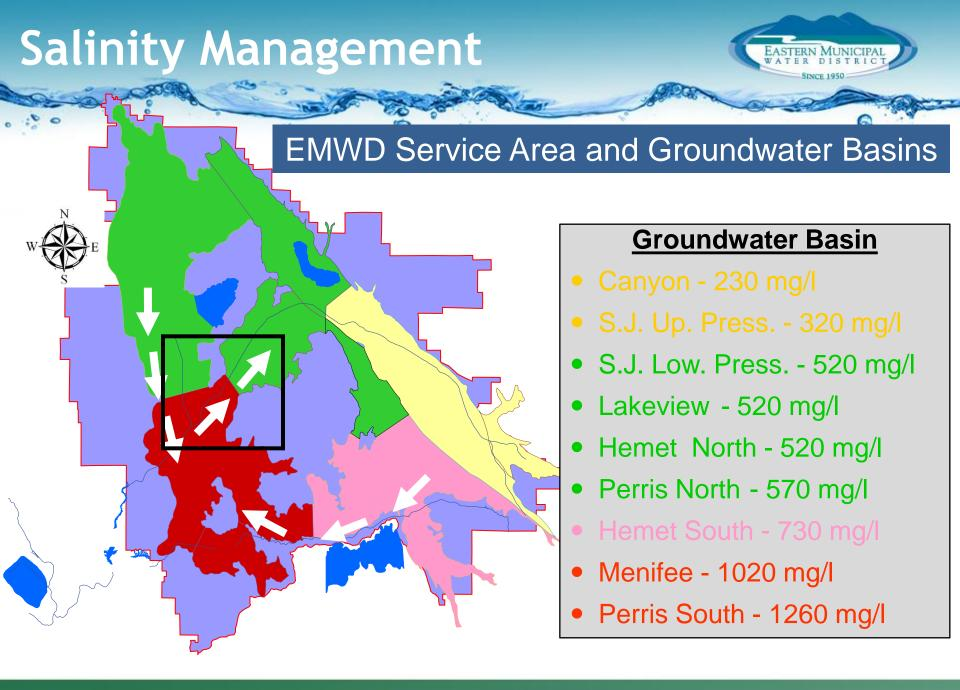








EMWD's Brackish Groundwater Desalination Program



EMWD's Desalination Program

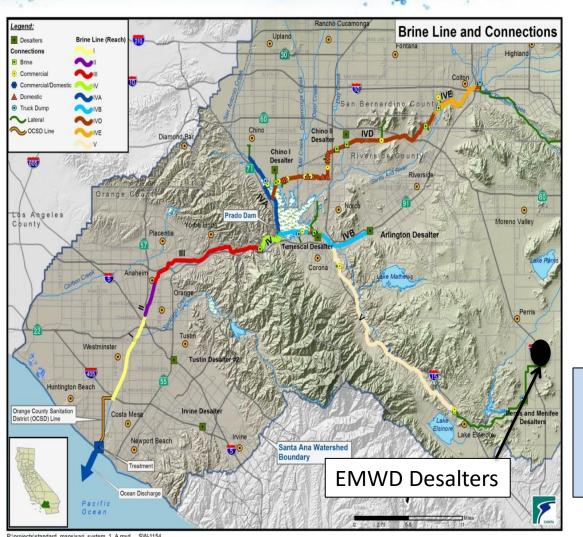


- **Brackish Groundwater Production Wells**
- Desalter Feed Pipelines
- **Treatment Facilities**
 - Menifee Desalter (3.1 MGD)
 - Perris I Desalter (5.6 MGD)
 - Perris II Desalter (future)
- **Brine Disposal**
 - Inland Empire Brine Line
 - On-site recovery (future)



Brine Disposal Options





- Constructed by a Five Agency Joint Powers Authority
- Pipeline is 70 miles long
- Capacity is 32.6 MGD
- Supports Six Desalters and Industrial Dischargers Including EMWD's Perris and Menifee Desalters
- EMWD has 5.9 MGD Pipeline Capacity and is currently using about 2.3 MGD
- Purchased Cost for Pipeline Capacity ~ \$3.75M/MG
 - \$8.6M Total
- Cost for O&M \$1.05M/year



EMWD's AquaSel™ Brine Concentration Pilot Project

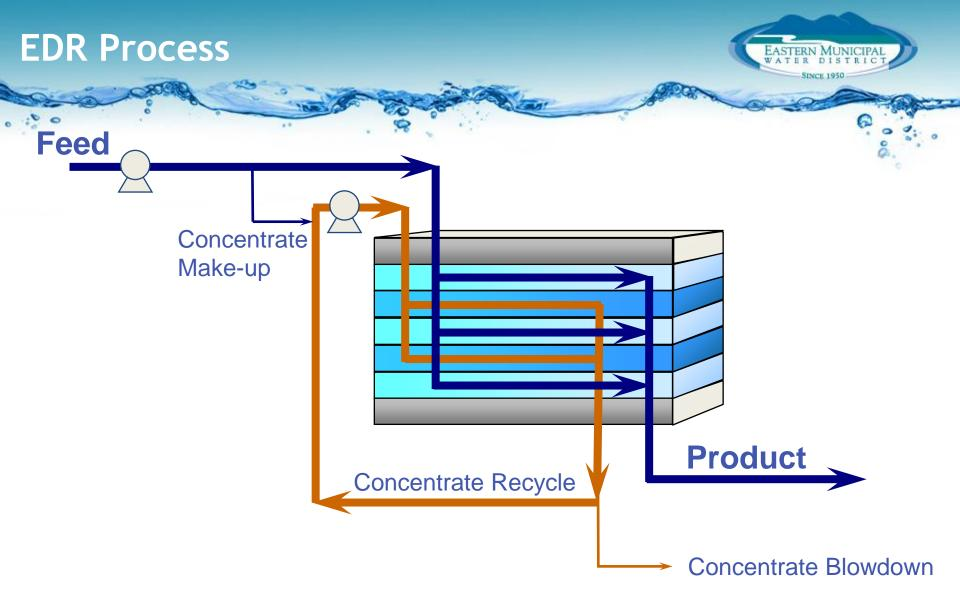
AquaSel™ Brine Recovery Technology

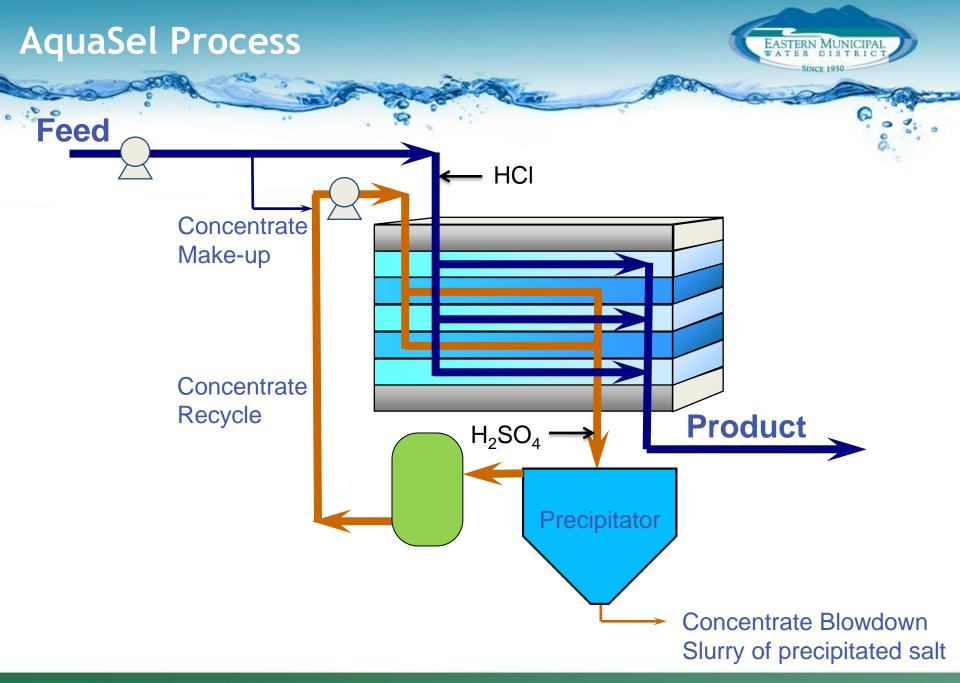


- Improves desalting efficiency from 75% to 95%
- Completed a six month pilot test in August 2015
- Promising operational performance:
 - 1,700 hours of operation
 - 320 hours of continuous run-time
- Achieved 95% overall water recovery from brackish groundwater
- Total pilot project cost \$512,000
 - MWD's Foundational Action Program funding \$192,000
 - USBR funding \$131,000
 - Also providing technical support (current peer review).









Pilot System Water Quality



0	0	INEXO EX
Parameter	Units	Value
RO Recovery		75%
Calcium	mg/l	1079
Magnesium	mg/l	260.6
Sodium	mg/l	774
Potassium	mg/l	25.7
Strontium	mg/l	6.1
Barium	mg/l	0.75
Ammonia	mg/l	< 0.5
Bicarbonate	mg/l	809
Sulfate	mg/l	489
Chloride	mg/l	2,953
Fluoride	mg/l	0.61
Nitrate	mg/l	97
Total PO ₄	mg/l	4.1
Silica (total)	mg/l	154
Total Hardness	CaCO ₃	3,772
TDS	mg/l	~6,500 – 7,500
Conductivity	uS/cm	10,500
рН		7.4

Pilot Feed (Desalter Brine)



Parameter	Value	
TDS (mg/l)	< 2,000 - 2,200	
Conductivity (uS/cm)	3,300	

Site Photos





EDR Pilot Container

Precipitator

EDR Stack (inside container)

Precipitator

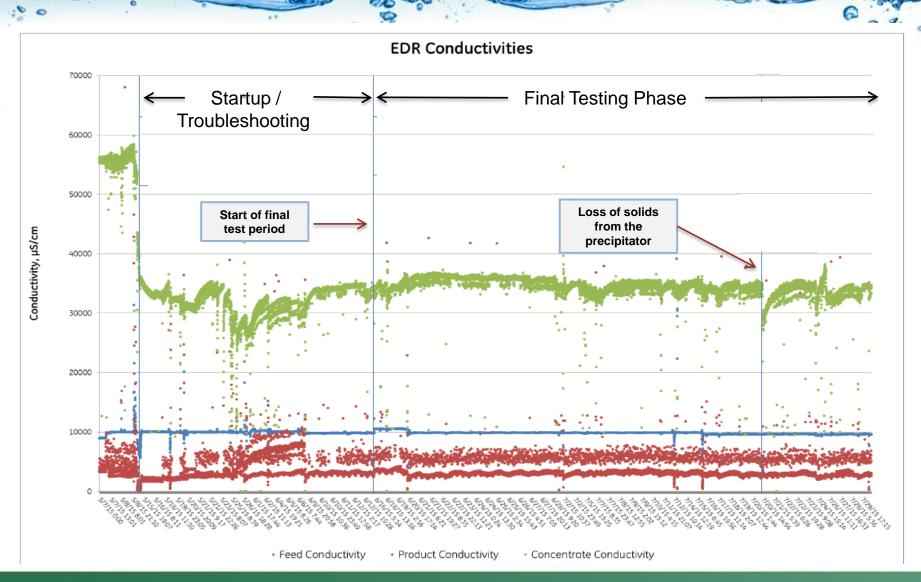
EASTERN MUNICIPAL WATER DISTRICT SINCE 1950

- Designed for controlled gypsum precipitation
- Continuous mixing zone maintains solids in solution vs. settling in bottom of precipitator
- Operates at reduced pH
 - O H₂SO₄ added
- Monitored daily for solids loading
- Purged on a periodic basis to maintain chemistry



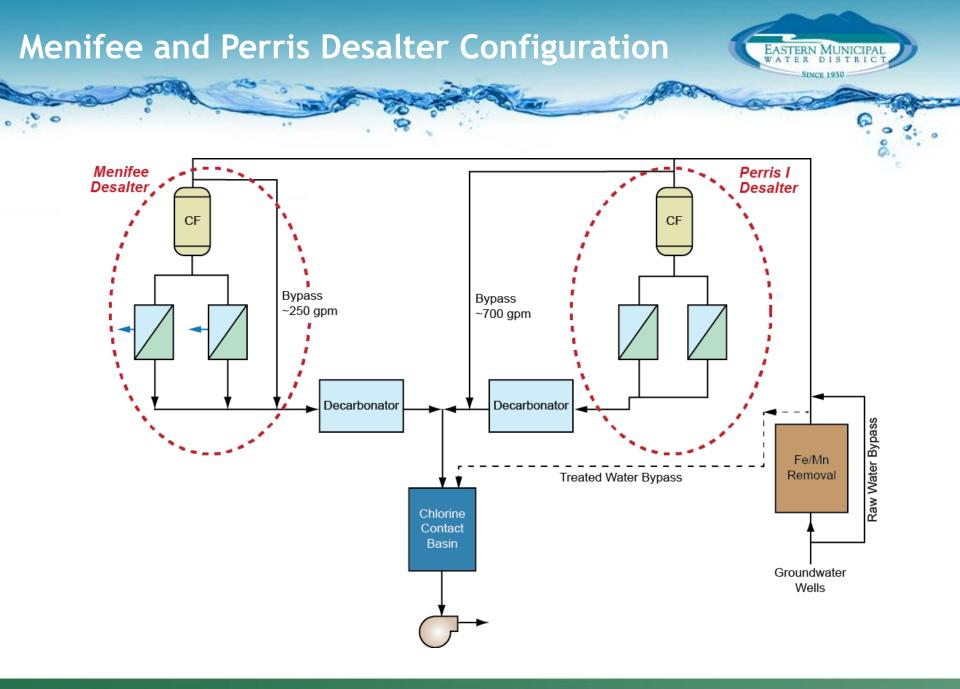
Pilot Plant Performance Overview

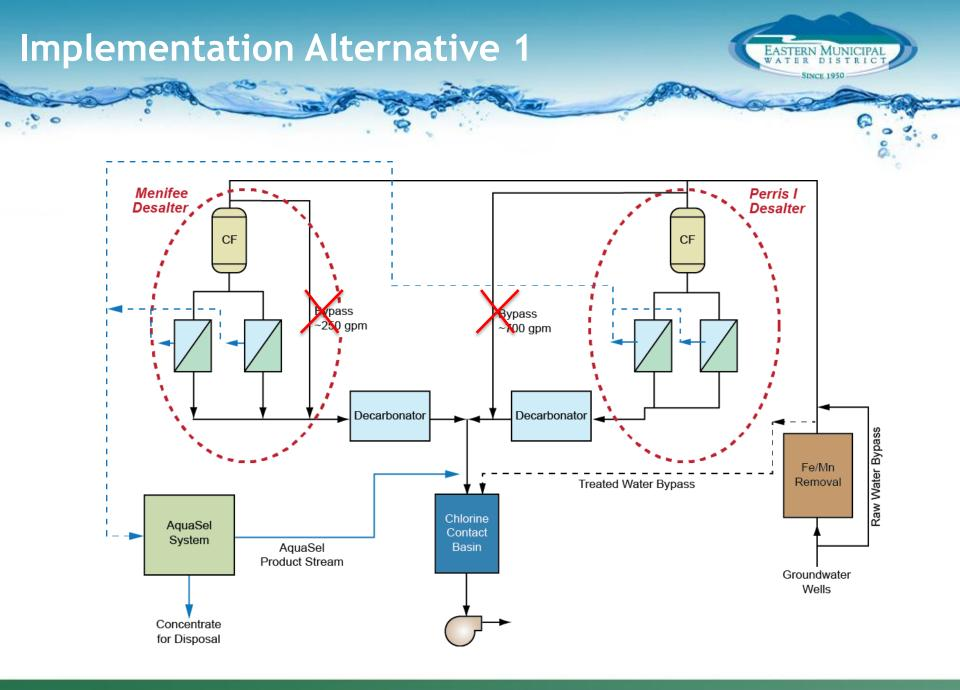






Alternatives for Integrating AquaSel™ with EMWD's Desalters





Results - Alternative 1

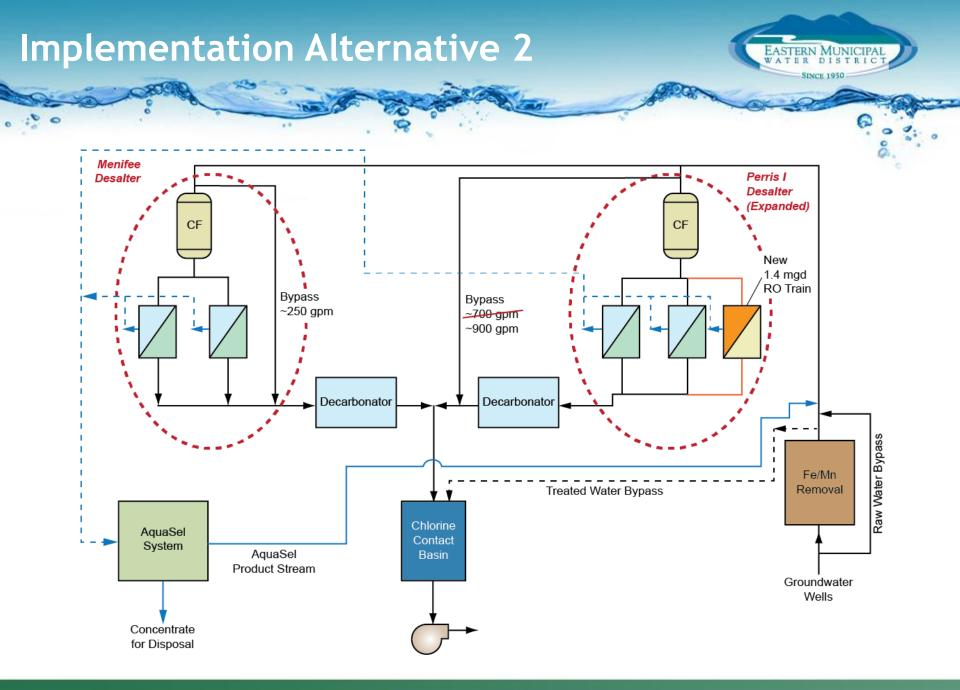




Parameter	Avg. Desalter Blended Product	With AquaSel Only	
TDS	570	748	•
Alkalinity	48	95	
Calcium	62	76	
Bicarbonate	57	120	
Hardness	205	270	•
Silica	13	37	
Sodium	110	185	



- AquaSel quality similar to existing well water bypass (~ 950 gpm)
- "New" water = 383 gpm (618 AFY)



Results - Alternative 2

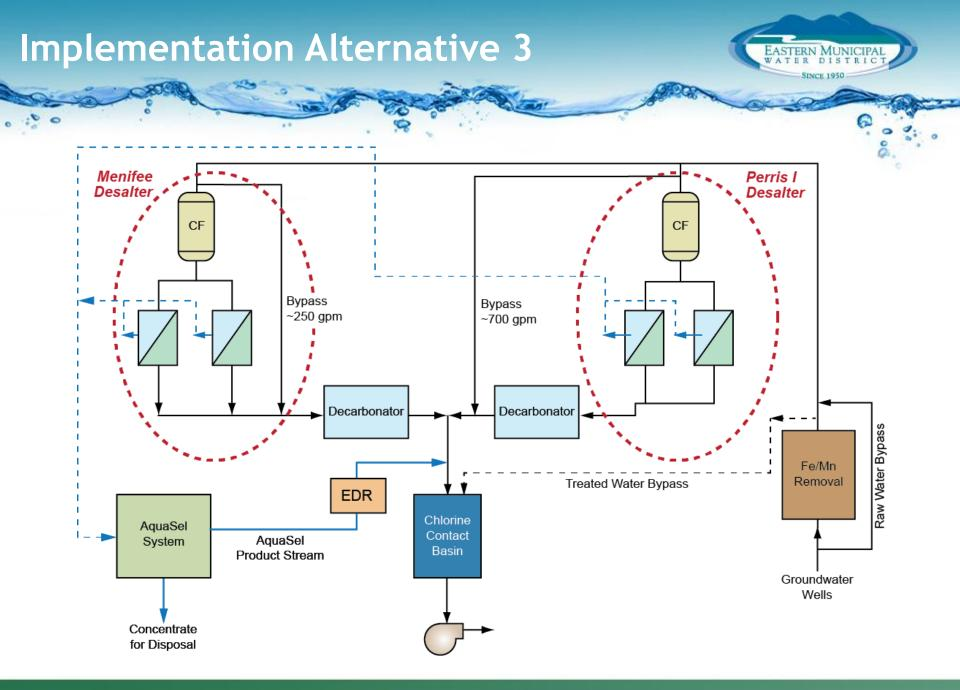


Existing	Alt 1	Alt 2
----------	-------	-------

Parameter	Avg. Desalter Blended Product	With AquaSel Only	With AquaSel & New RO Train
TDS	570	748	580
Alkalinity	48	95	50
Calcium	62	76	62
Bicarbonate	57	120	58
Hardness	205	270	215
Silica	13	37	?
Sodium	110	185	110



Most new water production <u>but</u>
 not feasible due to silica



Results - Alternative 3





Parameter	Avg. Desalter Blended Product	With AquaSel Only	With AquaSel & New EDR
TDS	570	748	610
Alkalinity	48	95	58
Calcium	62	76	66
Bicarbonate	57	120	70
Hardness	205	270	220
Silica	13	37	20
Sodium	110	185	120



- AquaSel quality similar to existing well water bypass
- "New" water = 1,116 gpm (1,800 AFY)

Comparison of Alternatives



	Alternative 1 Direct Blend to Distribution System	Alternative 2 New R.O/Train	Alternative 3 New EDR Train
"New" Production (AFY)	618	2,060	1,829
Fatal Flaw *	No	Yes (Silica)	No
Finished Water Quality	Higher TDS	S imilar	Similar
Capital Cost	-	\$2 M more	\$2.5 M more
Annual O&M Cost	-	~\\$0.3 M more	~ \$0.35 M more
Relative Overall Cost	Highest	/ Lowest	2 nd Lowest

^{*} Increased concentration of silica returned to the feed water for the Menifee and Perris Desalters in Alternative 2 would result in reduced water production from the desalters.

Ongoing Analysis

EASTERN MUNICIPAL WATER DISTRICT SINCE 1950

- Right-sizing the precipitator for improved performance
- Evaluate best filtration method for recirculating feed to EDR
- Balance hydraulic flow
- Review options for blending
- Size a "demonstration plant" and prepare cost estimate
- Determine the best layout and return on investment (ROI) for a full scale plant





Next Steps



 Complete pilot study analyses and develop plans for a potential demonstration project February 2016

- Site layout
- Cost estimates
- Present final pilot study analyses and recommendations for a single full-size EDR module (100 gpm) demonstration project

March 2016

Pursue additional funding

On-going

Acknowledgements



GE W&PT

Matt Reeve, Carl Hopkins, Ken Irwin, Bryan de Souza

Carollo Engineers

Andrew Weisner

U.S. Bureau of Reclamation

Bill Steele, Andrew Tiffenbach, Saied Delagah, Katie Guerra

Metropolitan Water District of Southern California

Stacy , Don Bentley

• Eastern Municipal Water District

- Khos Ghaderi, Director of Water Operations
- Phil Lancaster, Water Production Manager
- John Dotinga, Matt O'Brien, Tim Parker, Jim Ulrich, Andrew Rozenstraten



EASTERN MUNICIPAL WATER DISTRICT

Contact Information

Patrick Girvin, GE Power and Water Patrick.Girvin@ge.com

Graham Juby, Carollo Engineers
GJGjuby@carollo.com

Jeff Wall, Eastern Municipal Water District wallj@emwd.org

www.emwd.org