









Architecture Portfolio

Hanan Chikh Mousa



Hanan Chikh Mousa

M. hananmousa55@gmail.com **C**. (917)-603-0158 Brooklyn, NY 11209

Summary

- To obtain a position that will enable me to utilize my strong organizational skills, and ability to work well with others.
- Ambitious student pursuing architectural technology degree eager to contribute developed knowledge in architecture role. Skilled in making 3D model and Drafting in different software settings. Adaptable and driven with strong work ethic and ability to thrive in team-based or individually motivated settings.

Skills

- Microsoft Office (Word, Excel, PowerPoint)
- Fluent in English and Arabic
- Photoshop
- InDesign
- Illustrator
- AutoCAD
- Rhino
- Lumion
- 3D Max
- Revit

Education and Training

Bachelor Degree New York City College of Technology 300 Jay St, Brooklyn, NY 11201 Architectural Technology, 2020

- Dean's List Honore [2016]
- 3.4 GPA

Experience

United Nations

Internship Student | New York, NY 07/2019 to 09/2019

- Attend meetings
- Write reports about the meeting
- Organize files.
- Gathered data and entered information into computer system.

Law Office

Front Desk Receptionist | Brooklyn, NY 07/2015 to 08/2015

- Answered phones, responded to client inquiries and transferred calls to appropriate staff members.
- Greet visitors and clients as they walk into the office.
- Sending faxes Organize the files.

Pediatrician office


Front Desk Receptionist | Brooklyn, NY 04/2013 to 08/2013


- Front Desk duties Greeting incoming patients, direct ing them in person or by phone to the proper area.
- Collecting patient information
- Sending faxes Organize the files.

CONTENTS

ı	BRIDGE	4-9
Ш	COMMIRCIAL BUILDING	10-15
Ш	BOWLING ALLY	16- 23
IV	HOSTEL	24- 33
٧	MIXED USE BUILDING	34- 41
VI	HOUSE	42-45
VII	UPCYCLE GALLERY	46-49

BRIDGE

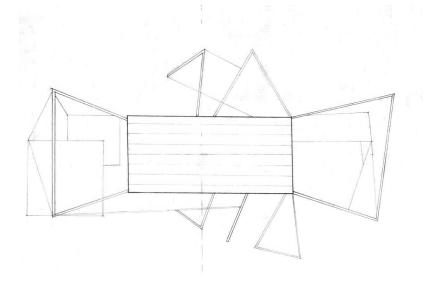




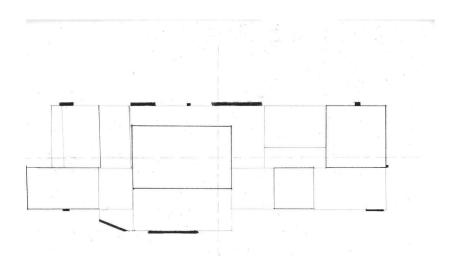
ON My collage gave me an inspiration to focus on planes, lines and volume, so I did a 3D abstract study models. Then I combined the three languages into one developed model which integrates linear, planar and vol- umetric language to create the spatial conditions in the sequence generated in my collage.

I used 1/4 scale to build my bridge. I used the idea of rotation from my collage to give my model a design. My bridge has two floors that connect in multiple directions. The planes have slopes. They are going up and down. Also there are lines around the bridge and twos squares on both sides. There is a lounge in the middle of the bridge. Some sides are closed to focus more on the view from the other sides. Also when we have light there can be shade and shadow going through the bridge.

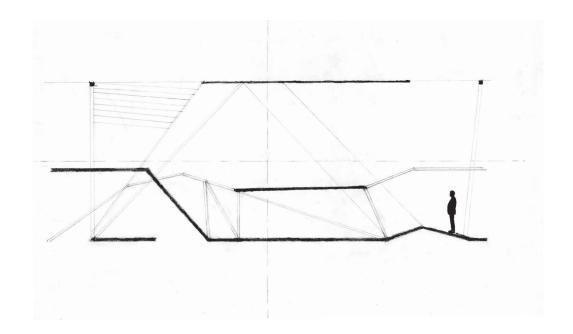




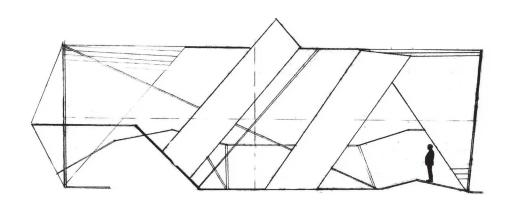
TOP VIEW




FLOOR PLAN



SECTION













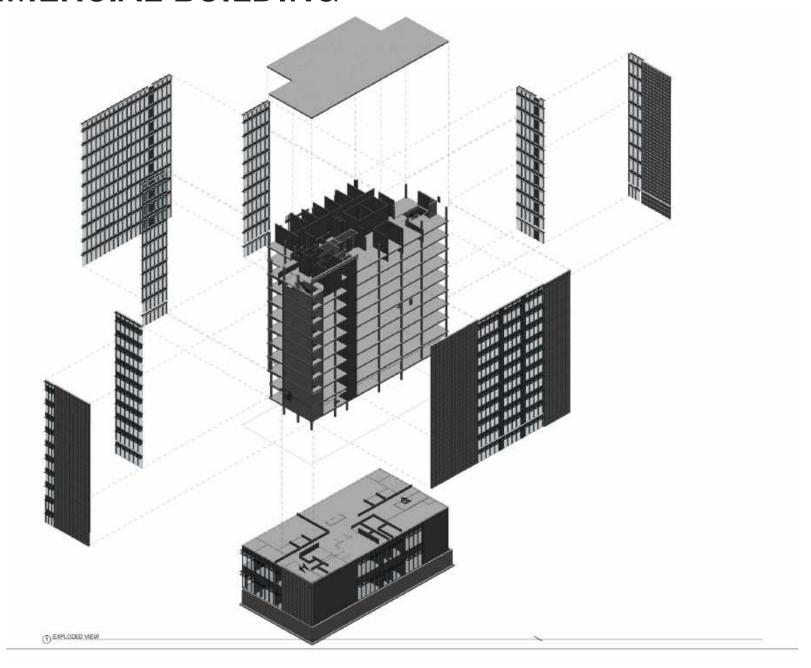


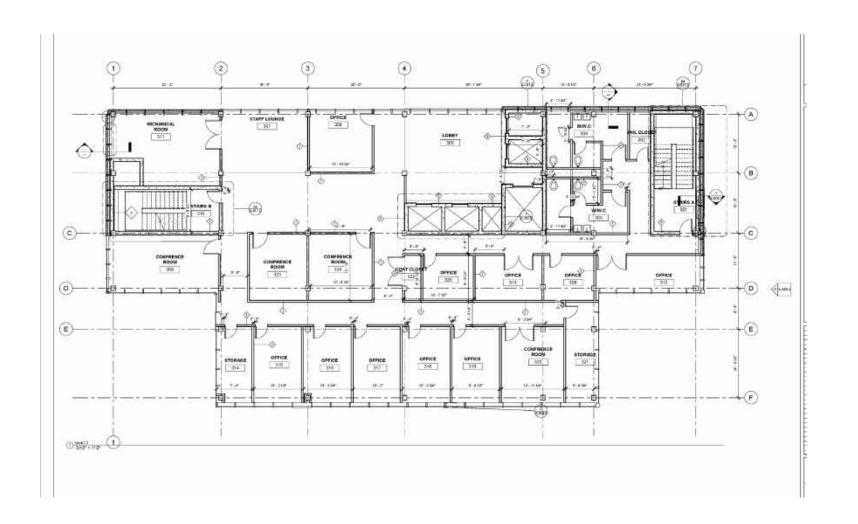


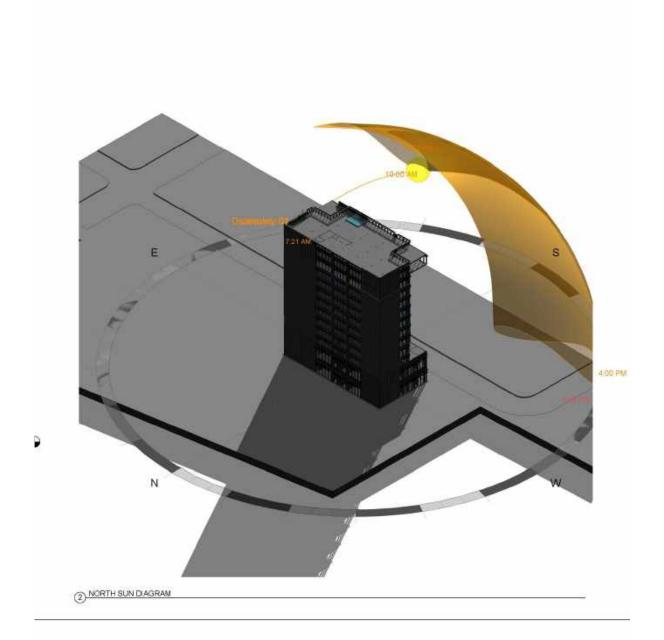




COMMERCIAL BUILDING

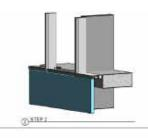




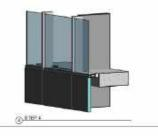


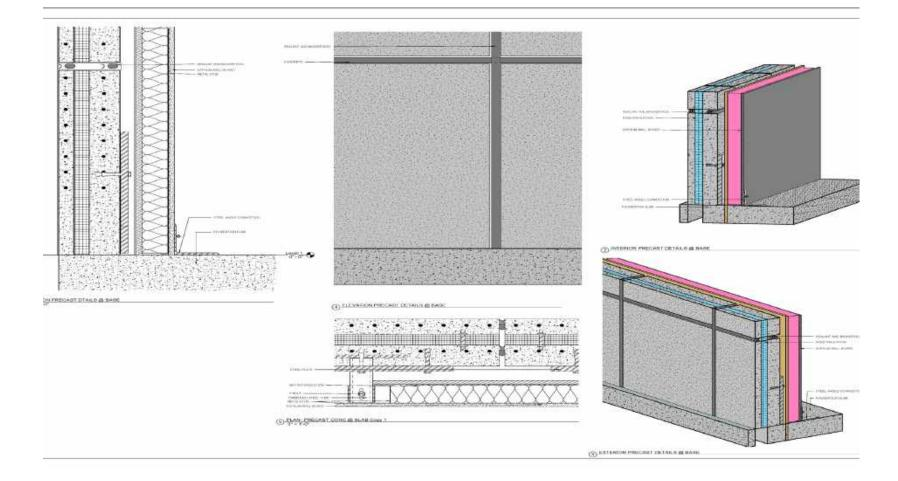
F E	D C B A	A B © D	E) F	
	Lavel 52 S		- 131-0. Q	
	- Lent 11 ← 122 → •			
	Level 30 O			
	(cont.)		105-0, Q	
	-10000		Green	
	Cowil C		10007 G	⊕ EAST SUNDAGRAM
	West o			(MC)
	1 1 1 1 1 1 1 1 1 1 1 1 1 1 1 1 1 1 1		Lavel 4 &	
	- 4mm2 G		Unit 7 6	
	0-10-0-10-0-10-0-10-0-10-0-10-0-10-0-1		\$ 5 C	
fign	TORCURETTO FOUR MICH.	② WANT ELEVATION 302° + 7-0	TO ECHAPATA	W
		₩ 302° • 1-0°		
			•	WEST SUNDIAGRAM













	Sheet List
Sheet	
Number	Sheet Name
G-100.00	COVER SHEET
G-101.00	ADA DIAGRAMS
G-102.00	SITE PLAN
S-100.0	FOUNDATION PLAN
S-101.0	GROUND/ TYP FLOOR FRAMING PLAN
S-102.0	3D VIEW OF CONCRETE FRAME
A-100.0	GROUND/TYP FLOOR PLAN
A-101.0	ENLARGED CORE PLANS GROUND/TYP FLOOR
A-102.0	FINISH PLAN- GROUND/TYP FLOOR
A-200.0	REFLECTED CEILING PLANS- GROUND/TYP FLOOR
A-300.0	OVERALL ELEVATIONS NORTH
A-301.0	OVERALL ELEVATIONS SOUTH
A-302.0	OVERALL ELEVATIONS EAST AND WEST
A-400.0	3D EXPLODED BUILDING DIAGRAM
A-501.0	CURTAIN WALL DETAIL @ BASE
A-502.0	CURTAIN WALL DETAIL @ SLAB
A-503.0	CURTAIN WALL DETAIL @ ROOF
A-504.0	CURTAIN WALL ANALYSIS
A-505.0	ENLARGED PRECAST CONC ELEVATION + WALL SECTION
A-506.0	PRECAST CONCRETE WALL DETAIL @ BASE
A-600.	OUTLINE SPECIFICATIONS
A-500.0	ENLARGED CURTAIN WALL ELEVATION + WALL SECTION
A-507.0	PRECAST CONCRETE WALL DETAIL @ SLAB
A-508.0	PRECAST CONCRETE WALL DETAIL @ ROOF
A-509.0	PRECAST CONCRETE ANALYSIS
A-510.0	PARTITON TYPES
A-511.0	ENLARGED STAIR PLANS AND SECTIONS

A commerical Building has 12 levels. the first two levels have a shoping area. from 3-12 fllor have offices.-




Concept Models













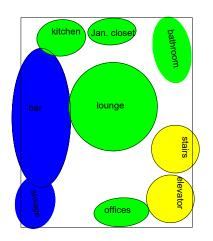


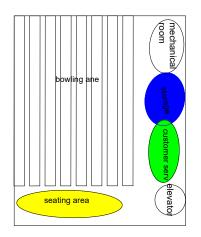


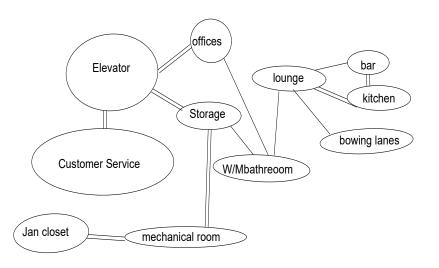


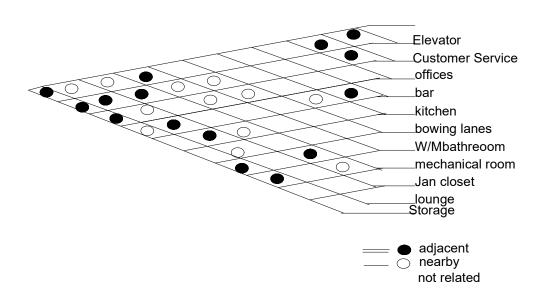


Programs









Final model



A bowling alley is a facility where the sport of bowling is played. Bowling alleys contain long and narrow synthetic or wooden lanes



FIRST FLOOR PLAN



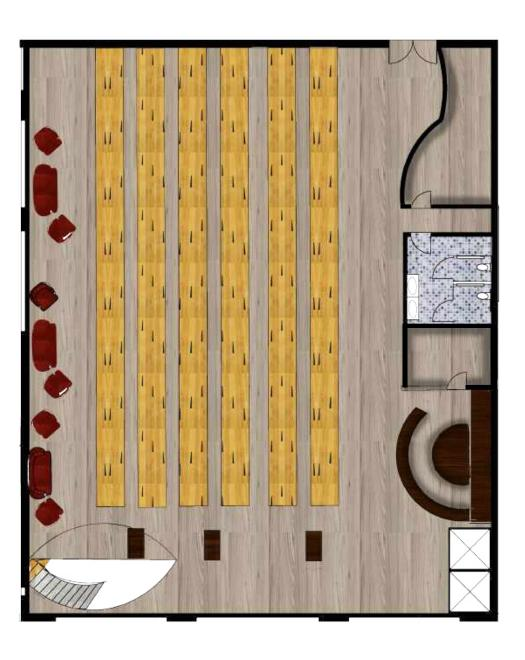








SECOND FLOOR PLAN

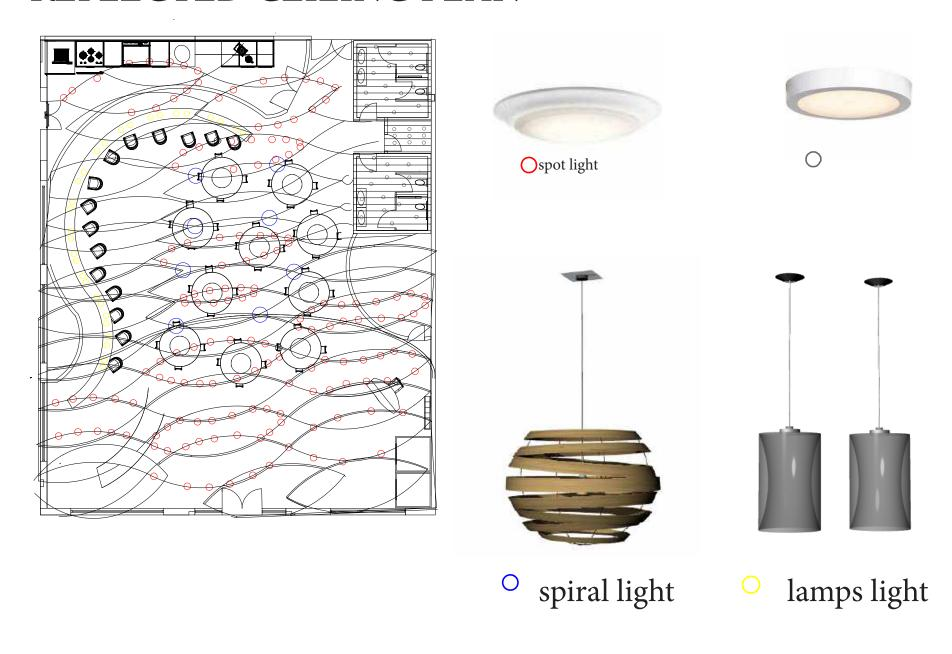








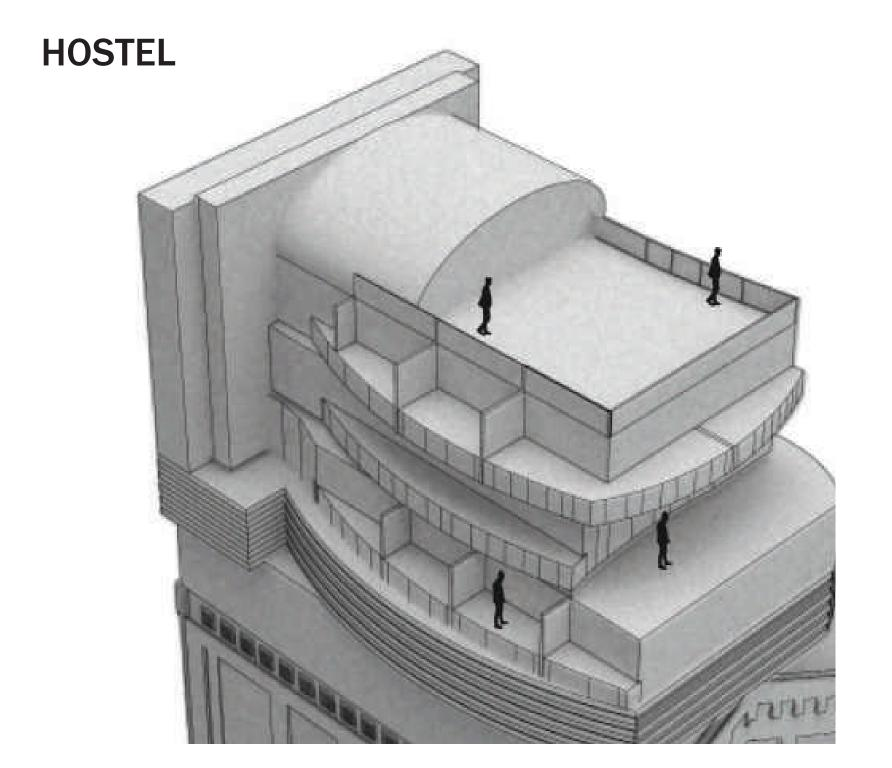


REFLECTED CEILING PLAN









Floor Plans of the lounge



















Second floor



8 Beds

6 Beds

4Beds

Storage

Room Types:

Per Flooor:

8 Bed : 4

6 Beds: 5

4 Beds: 1

Private; 0

Per Building

8 Beds : 4

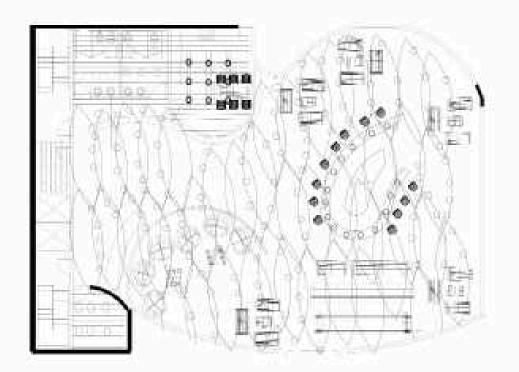
6 Beds: 5

4Beds; 9

Private: 12

Total Beds: 110

RCP of the lounge











typival private bedroom



Kitchen floor plan



Three plan-



Niction A





Section B



The hostel has 5 floors . the first floor is gathering area . the second , third and fourth floor have bedrooms also there are private bed rooms. the fivth floor has an open space.















MIXED USE BUILDING









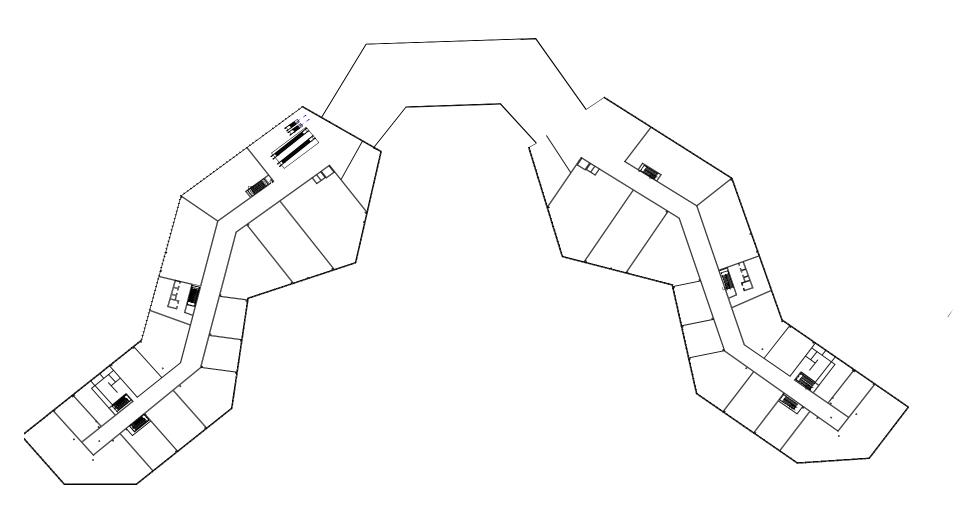


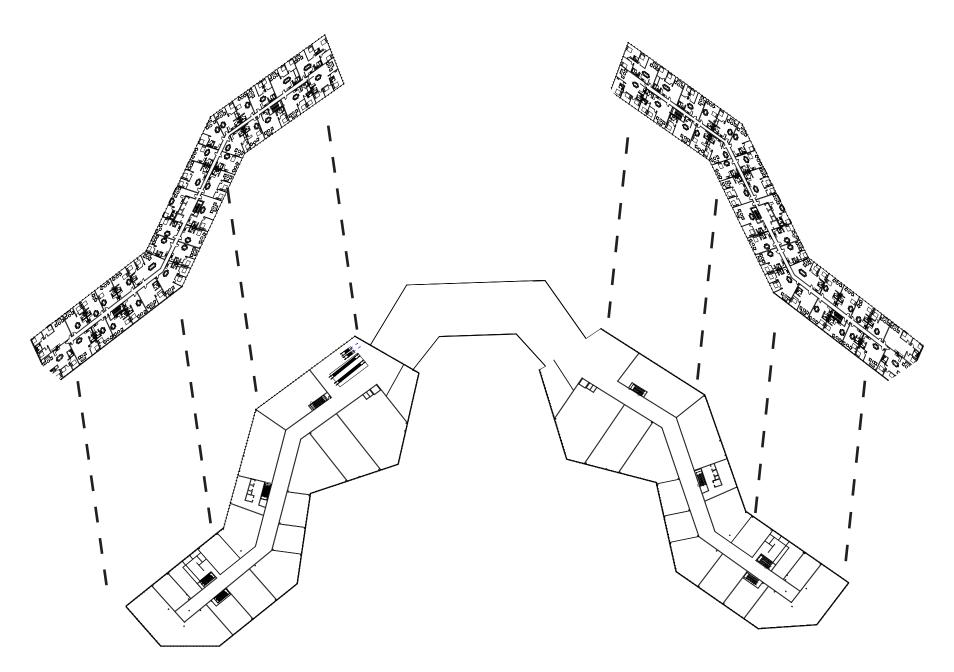




PROCESS









RESIDENTIAL FLOOR PLAN



Location Con-Ed Redevelopment, Manhattan, New York, 10016 - between: 37th and 41st Street



This project is a mixed use building. it has a shoping area in the first three floors. the upper levels have an apartments . there are two bedrooms apartment and three bedrooms apartments.



HOUSE






This house I added an exterior and interior materials. also I added furnture to give sense of reality.







UPCYCLE GALLERY


UPCYCLE GALLERY

- -FOR THE PROJET WE WERE GIVEN A BUDGET OF 200
- -THE ENVIORNMENT IN THE WORLD IS SUF-FERING, AND WE WANTED TO USE A MATE-RIAL THAT IS EASY TO ACCESS AND COST ALMOSST NO MONEY.
- -WATER BATTLE WAS OBJECT THAT WE CHOSE, SO WE DECIDED TO UPCYCLE THE WATER BOTTLES TO EXPAND THE LIFE OF THE PLASTIC BOTTLES.

IDEA











BUDGETING (TOTAL):

Plastic Bottle
Natural color dye
Threades Wire
Natural Disinfectant:
(Baking sods, Vineger, Lemon)
Others

FREE (Collect from st

