

### The Irwin Difference

For over 100 years, Irwin Seating Company's focus has been on meeting our customers' need for comfortable, stylish and reliable arena / stadium seating. We are proud of our heritage as an innovative, family-owned company who still manufactures products in the United States.

We understand that the unique design of each facility means what worked well on one project may not work for another. So we start by asking questions, listening closely to the answers and then tailoring a solution for your specific needs. Our experience and expertise will assist you in every phase of your project; from initial chair selection and budget evaluation to layout / design through chair installation and beyond.

We recognize the importance of stewardship and understand seating must be reliable, easy to maintain and comfortable for years to come. Our products embody this understanding with comfortable components that are virtually maintenance-free, the use of engineered, impact resistant polymers, heavy gauge steel or cast iron, and fabrics or vinyls that pass the industry's most stringent tests.

Our service is as strong and reliable as our seating. Every person at Irwin Seating Company is focused on meeting customer needs at every stage of the project. Finally, with our Midwest manufacturing plants, we can easily provide parts and restoration services to make sure everything stays functional for as long as your chairs and telescopic systems are in use.


Talk with your Irwin Seating representative today and experience the Irwin Difference.



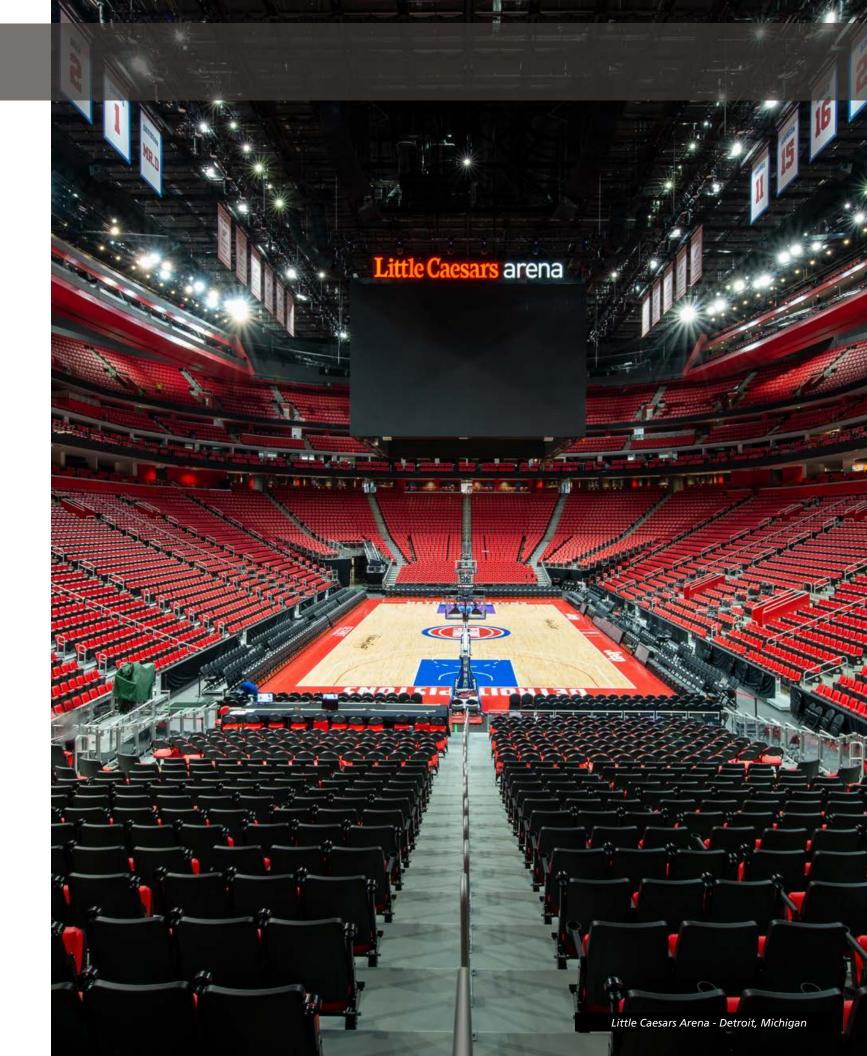
Golden 1 Center - Sacramento, California




O'Connell Center, University of Florida - Gainesville, Florida




Mosaic Stadium - Regina, Saskatchewan



# Prestige Telescopic Seating




Prestige telescopic seating from Irwin Seating Company provides patrons with premium chair components on telescoping stands. Our ability to provide our most popular backs and seats on telescopic equipment helps to create a continuity of design and provides patrons at court level with a more comfortable and memorable experience.






To accommodate most row rise and sight-line requirements, Prestige can be supplied with either forward-fold or nose-mount seating. The innovative design include a spring assist system that dampens the chair storage while assisting in deployment. This feature greatly reduces set-up and take-down times, while placing less physical stress on the crew.








The Prestige Seating System can be supplied with the VersaTract understructure, on demountable decks or on our dual rise system for the ultimate in change over efficiency. Prestige is available with VersaDeck, Smart Rails and a variety of armrest options. Contact your Irwin Seating representative to explore your design options.











4

## Integra

# us bankstadium I a station of the s

The Integra beam mount system sets the standard for functionality with a choice of manual or semi-automatic chair operation — both options reduce operation times and require minimal effort. For safety and ease of cleaning, the chair fold down mechanisms are supplied with an attractive and protective dust / debris cover. Integra is available with attractive upholstery upgrades as well as multiple armrest options including cupholders. An armless option is also available to maximize capacity.









# **Engineered Flexibility**

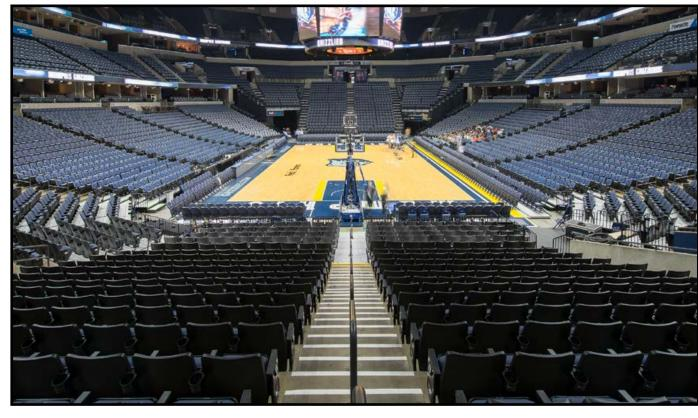


Our telescopic products are engineered to meet your requirements while helping to provide patrons with a safe and comfortable experience. Airlift portable units, elephant doors, low rise platforms, telescopic tunnels and demountable decks all help to maximize event capacity and reduce change-over times.










VersaDeck introduces an extruded aluminum perimeter frame for unparalleled strength and solid feel when walked on, and is available in a variety of decking options. The unique aluminum extrusion includes a Quick-Clamp feature allowing all deck related accessories such as railings to clamp quickly and easily for faster changeovers and reduced operating costs.










7

#### VersaTract Understructure



VersaTract is the most VERSAtile reTRACTable seating system available. This innovative telescoping seating system provides an incredibly stable walking surface and unmatched reliability. We're so confident in the design, materials and construction of VersaTract it's backed by the industry's best warranty - 10 YEARS!

What makes VersaTract so versatile? VersaTract uses many common components but load critical components such as row posts can be "scaled up" based on load calculations and the seating type selected. Row posts are a minimum 2" x 4" or 2" x 6" sizes depending on engineering factors.



Our power operated telescopic systems use a heavy-duty Integral Drive System (IDS) that applies the operating forces directly to the first row of the understructure. This unique design creates reliable, consistent and repeatable operation. IDS is also available with an optional steerable system that lets the operator make corrections when opening the unit up. Larger systems, individually operated sections and tapered section include a dual motor design to ensure smooth operation and proper alignment. The IDS System is available in 208/480V 3-phase or 120V single phase, U.L. Listed system.



The lower Integral Alignment System interlocks the adjacent wheel channels for true straight-line and repeatable operation, while preventing system failure.



Nylon glides (highlighted) and rollers make VersaTract a completely lubrication-free system, reducing cost of ownership while extending life cycle value.



Post columns use a minimum 2" x 4 or 2" x 6" structural tube, welded 360° to the 2" wide wheel channel.



Heavy triple formed 10-gauge cantilever arm increases strength to the deck system. Nylon pads prevent steel fatigue by eliminating metal to metal contact.



Deck supports include a unique dual purpose roller that provide support and alignment during operation.



Sway bracing is constructed using a minimum 1-1/2" 14-gauge square tubing and begins on row two.


9



Solara is a rail mount chair designed specifically for sporting venues. Solara's support structure is an engineered, glass-filled polymer for complete corrosion resistance. Solara is available with rail mount armrests and aisle end panels, integral armrests or armless. The Solara beam mount system can be floor or riser mounted.



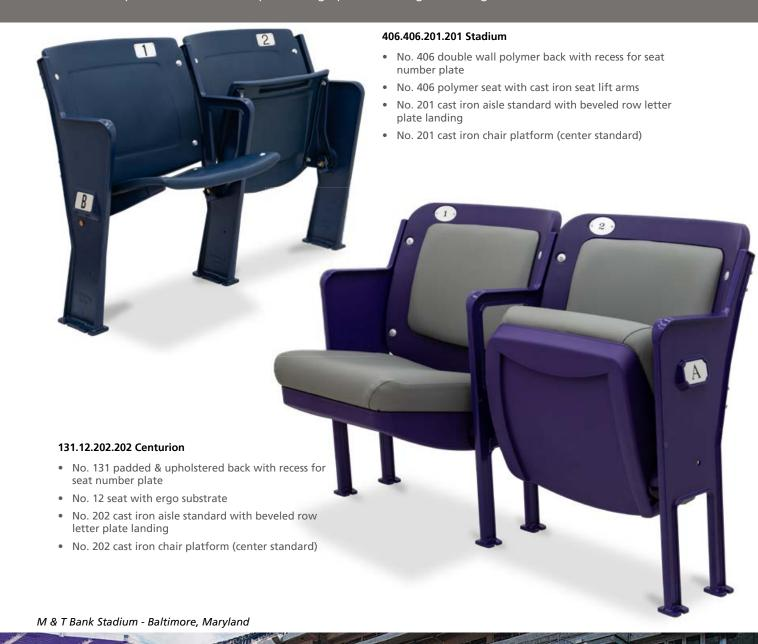
Churchill Downs - Louisville, Kentucky






standard)

The 406 & 408 stadium chairs features a blow molded polymer back and seat for use on the 201 or 202 cast iron chair platforms. These backs can be used with the No. 12 seat on the No. 35 cast platform. Aisle end standards can be provided with screen printed logo plates or integral cast logos.





#### 505 & 507 Stadium




- recess for seat number plate
- No. 507 non-upholstered polymer seat with cast iron seat lift arms
- No. 202 cast iron aisle standard with beveled row letter plate landing
- No. 202 cast iron chair platform (center standard)

A nostalgic design reminiscent of some of the great old ball parks of yesteryear. The 505 & 507 chairs are provided on cast iron standards and one piece blow molded polymer backs and seats which feature cast iron seat arms. The No. 239 back features three separate molded slats with a faux wood grain for a traditional aesthetic.







Patriot chairs feature blow molded polymer backs and steel standards. Patriot backs are available with an uphol-stered pad and can be used with an ergonomic blow molded seat on the No. 30 platform or the No. 12 seat on the No. 8 chair platform.

#### 31.53.36.30 Patriot

- Padded, semi-upholstered back with a 32" nominal height
- Padded, semi-upholstered seat with patented cam-driven seat lift mechanism
- No. 36 aisle end panel with laminate surfaced armrest
- No. 30 steel chair platform with polymer center armrests




30.12.8.8 Patriot

- Ergonomically designed polymer back with a 32" nominal height
- No. 12 seat with ergo substrate
- No. 8 open aisle end standard
- No. 8 steel chair platform with polymer armrests
- Row letter and seat number plates, 5-1/4" screen printed logo

UNLV, Thomas & Mack Center - Las Vegas, Nevada






The Citation is a versatile and durable chair that can be used indoors for both fixed and telescopic spectator seating or outdoors in a club section. The back is available with a tufted cover and an optional lumbar support structure for added comfort. Citation has a nominal back height of 34".



Clemson University, Littlejohn Coliseum - Clemson, South Carolina





Like the Citation, the popular Millennium back was refined in 2012 with a coordinating rear panel. It is available for indoor or outdoor use and can be provided with our innovative lumbar support system and tufted covers for a more refined appearance. Nominal back height for the Millennium is 34".



KFC YUM! Center - Louisville, Kentucky





Marquee backs feature an ergonomic, compound curved structure and 36" nominal back height for exceptional comfort. The No. 52 back is veneer surfaced, the No. 53 is fully upholstered, and the No. 51 is supplied with a polymer back panel. This model is often specified for use in suite or club areas.

#### 52.12.66.4 Marquee

- Compound curved wood rear panel with a tufted cover
- No. 12 seat with ergo cushion assembly
- No. 66 veneer surfaced aisle end standard with block front
- No. 4 chair platform with comfort curved maple armrests
- Row letter and seat number plates





- Polymer rear panel with a tufted cover
- No. 12 seat with ergo cushion assembly
- No. 18 cast iron aisle standard with 5-1/4" screen printed logo plate
- No. 12 chair platform with cupholder armrests
- Outdoor finish preparation and marine grade vinyl

Georgia Tech University, McCamish Pavilion - Atlanta, Georgia





Signature chairs are highly customizable with backs available in three heights and multiple tailoring options.

Signature backs can be used with our rocker platform for the ultimate in suite seating or outdoors on the No. 12 cast iron platform.



U.S. Bank Stadium - Minneapolis, Minnesota




• Row letter and seat number plates

## Film Room Seating

We have many options available for film room seating that accommodates large athletes in comfort and style.

# **Options & Accessories**







No. 92.4 ADA Aisle Standard







Flip-Up-Arm ADA Aisle Standard

Blow Molded Logo







Integral Cast Logo





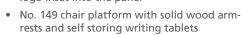
Senator / Centurion Snap-On Cupholder

71.12.79.149 Signature

• Polymer rear panel with a pleated cover over 3" foam and a 41" nominal height

Colorado State University - Fort Collins, Colorado

- No. 12 seat with ergo cushion assembly
- Veneer surfaced aisle end standard with team logo inset into the panel







Back heights & sizes shown are nominal and actual dimensions will vary based on back pitch and chair platform. Specifications, dimensions, chair models and color selections may change without notice, for the most up to date information contact your Irwin Seating Company sales manager or go to www.irwinseating.com. Color selections for many of the models shown in this catalog can be found at www.irwinseating.com.

Seating Division

3251 Fruit Ridge Ave. NW Grand Rapids, MI 49544 Phone: 866-464-7946 Fax: 616-574-7411 E-mail: sales@irwinseating.com www.irwinseating.com **Telescopic Division** 

610 East Cumberland Road Altamont, IL 62411 Phone: 618-483-6157 Fax: 618-483-5539



Irwin Seating Company is proud to print this brochure on Forest Stewardship Council certified paper. FSC certification ensures that the paper used here contains fiber from well-managed and responsibly harvested forests that meet strict environmental and socioeconomic standards.