# **Arm-based Computing Platform Solutions**

**Accelerating Your Arm Project Development** 

- Standard Hardware Solutions
- / AIM-Linux & AIM-Android Services
- / Integrated Peripherals
- / Trusty Ecosystem



# **Key Factors for Arm Business Success**

Advantech's Arm computing solutions provide an open and unified development platform that minimizes effort and increases resource efficiency when deploying Arm-based embedded applications. Advantech Arm computing platforms fulfill the requirements of power-optimized mobile devices and performance-optimized applications with a broad offering of Computer-on-Modules, single board, and box computer solutions based on the latest Arm technologies. This year, Advantech's Arm computing will roll out three new innovations to lead embedded Arm technologies into new arena:

- 1. The i.MX 8 series aims for next generation computing performance and targets new application markets like AI.
- 2. Developing a new standard: UIO20/40-Express, an expansion interface for extending various I/Os easily and quickly for different embedded applications.
- 3. We are announcing the Advantech AlM-Linux and AlM-Android, which provide unfiled BSP, modularized App Add-Ons, and SDKs for customers to accelerate their application development.



#### **Standardized Hardware Solutions**

- Computer on Module
- Single Board Computer
- Computer Box

#### AIM-Linux AIM-Android

#### **AIM-Linux & AIM-Android**

- Unified Embedded Platforms
- App Add-Ons & SDKs



#### **Integrated Peripherals**

- Wireless Modules
- Display Modules
- Storage Modules



#### **Trusty Ecosystem**

- Application Modules
- SW Components & Middleware

#### **Innovations of the Arm Computing Platform**



#### NXP i.MX 8

Empower embedded applications to the next generation



#### UI020/40-Express

Build systems for your vertical applications with speed



#### **AIM-Linux & AIM-Android**

Allied, industrial and modular software for embedded Linux and Android applications

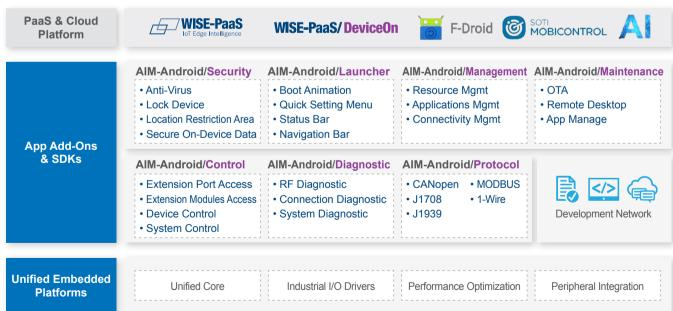
# **AIM-Linux & AIM-Android Services**

AIM (Allied, Industrial and Modular) forms the core of Advantech's Embedded Operation System Services for Linux and Android. AIM-Linux and AIM-Android were created to help our customers accelerate their software development on Arm-based platforms by providing a flexible and modular framework, targeting the foundations of industrial markets, and focusing on long-term BSP maintenance and longevity support. With AIM, Advantech provides you with a verified solid foundation (Unified Embedded Platforms) and industrial-focused value-added supports (App Add-Ons and SDKs) embedded Linux and Android that allow you to simply focus on your own vertical application development.

#### **AIM-Linux Services Landscape**

PaaS & Cloud **WISE-PaaS** WISE-PaaS/ DeviceOn arm PELION **Platform** AIM-Linux/Security AIM-Linux/Launcher AIM-Linux/Management AIM-Linux/Distribution Secure Boot Quick Boot
 Auto Run SNMP Yocto • Multi Boot • Splash Multi-Screen Control · License Management Debian • Boot Logo · Cipher SDK Screen Audio Path Control Realtime App Add-Ons AIM-Linux/DevelopSDK AIM-Linux/Diagnostic AIM-Linux/Protocol RF Diagnostic • CANopen • MODBUS Java • HTML5 Python · Connection Diagnostic • J1708 • 1-Wire **Development Network** • EdgeX Foundry • Go System Diagnostic • J1939 **Unified Embedded** Industrial I/O Drivers Unified Core Performance Optimization Peripheral Integration **Platforms** 

#### **AIM-Android Services Landscape**











#### **Unified Embedded Platforms**

To ally with you on development and long-term product maintenance, Advantech provided a reliable foundation including the "Unified Core following LTS kernel," "Platform Performance Optimization," and "Industrial I/O Drivers and Peripherals integration." With those unified add-on features, Advantech's AIM-Linux and AIM-Android offers users superior core size, performance, and I/O integration compared with standard BSP from SoC suppliers.

#### **Unified Core**

As the most important base for simplifying software development, the AIM core structure is unified and consistent for all hardware with the same SOC platform from Advantech.

#### **Performance Optimization**

Advantech will optimize hardware features and performance to make sure customers can always get the best user experience on their applications based on AIM-Linux and AIM-Android. We accelerate GPU performance via hardware and software integration and fine-tune LAN port performance to maximize data transmission.

#### **Industrial I/O Drivers**

Pre-integration most frequently uses industrial I/Os (CANbus, Ethernet, Digital I/O...) into AIM-Linux and AIM-Android BSP offerings to accelerate your embedded Linux and Android development.

#### **Peripheral Integration**

Wide-ranged peripherals such as WIFI, 4G modules, touch controllers, and LCDs are verified and integrated in AIM-Linux and AIM-Android to shorten the software integration process for customers.

#### **App Add-Ons & SDKs**

Advantech provides seven types of App Add-Ons and SDKs in both Linux and Android OS. They cover most embedded software features for different industrial scenarios and accelerate your application software development. Comprehensive documentation and highly efficient libraries are also ready for your implementation.

#### Launcher

The high flexibility launcher SDK provides a series of booting feature customizations, such as boot logo changes and splash screens definition.

AIM-Linux/Launcher AIM-Android/Launcher

#### **Distribution**

We offer many distributions, such as Yocto and Debian, which are available for your application development in a preferred environment.

AIM-Linux/Distribution

#### Management

We provide a series of utilities that enable system applications as well as resource monitoring and maintenance.

AIM-Linux/Management AIM-Android/Management

#### **Development SDK**

AIM-Linux integrates a series of popular development SDKs, such as Qt/HTML5/Java, to allow customer applications to run smoothly with those features.

AIM-Linux/DevelopSDK

#### **Diagnostic**

Complete diagnostic utilities of RF, connectivity, and hardware I/O features are ready for your leverage.

AIM-Linux/Diagnostic AIM-Android/Diagnostic

#### Maintenance

Different from standard Android BSP, AIM-Android enables OS OTA feature to update Android OS on several units through group management to setup your device in no time.

AIM-Android/Maintenance

#### **Protocol**

Integrated protocols transfer features for different vertical applications like CANopen and MODBUS.

AIM-Linux/Protocol AIM-Android/Protocol

#### **Security**

Several security boot features are verified and built-in to secure your device and application via intrusion detection or device lock by criterion.

AIM-Linux/Security AIM-Android/Security

#### Control

Convenient access is offered to control devices, extension ports, and modules under Android OS.

AIM-Android/Control

#### **AIM-Linux Roadmap**

V1.0

2018/12E

#### **App Add-Ons**

- Yocto 2.1
- Debian 8
- Security Boot
- Modbus
- CANopen

V2.0 2019/6E

#### **App Add-Ons**

- Yocto 2.4
- Debian 9
- EdgeX
- Multi-Screen Control
- · License Management

V3.0 2019/12E

#### **App Add-Ons**

- Yocto 2.5
- Debian 10
- SNMP Manger
- Data Services with EdgeX
- Cipher SDK

**Kernel V4.1** 

#### **Kernel V4.14 LTS**

**Kernel V5.X** 

#### **System Integration**

New Peripheral Module List
 New Display & Touch List

#### +Plus

- NXP i.MX 8
- Rockchip RK3288

#### +Plus

Rockchip RK3399

#### • NXP i.MX 6

- TI AM3352
- TI AM5728

#### **AIM-Android Roadmap**

V2.1

2018/12E

#### **App Add-Ons & SDKs**

- Software Development Kit 2.1
- System Property 2.1
- Customization Tool 2.1

#### V3.0 2019/6E

#### **App Add-Ons & SDKs**

- Software Development Kit 3.0
- System Property 3.0
- Customization Tool 3.0
- OTA
- Remote Desktop

#### V3.1 2019/12E

#### **App Add-Ons & SDKs**

- Software Development Kit 3.1
- System Property 3.1
- Customization Tool 3.1
- OTA
- Remote Desktop
- App Manage

#### **Android 6.0 Core**

#### **Android 8.0 Core**

#### **Android 8.0 Core**

#### **System Integration**

• New Peripheral Module List • New Display & Touch List

#### +Plus

- Intel Apollo Lake
  - Rockchip RK3288

#### +Plus

- NXP i.MX 8
- Rockchip RK3399

#### NXP i.MX 6


- Intel Bay Trail
- Intel Cherry Trail (AIM8)

## **Standardized Hardware Solutions**

Advantech has been working with Arm technology for over 10 years beginning with the Cortex-A8, A9 to A72 architecture. We believe standardizing the form factor is key to making arm technology more popular in the embedded market. With this concept in mind, Advantech launched the COM (Computer-on-Module), SBC (Single Board Computer) and System into the market to speed up the implementation of arm technology in embedded markets.

#### **Latest Platform: NXP i.MX 8 Solutions**

The i.MX 8 series SOCs are NXP's latest and first Armv8-A 64-bit application processors, featuring up to six Armv8-A cortex cores, and an additional two Cortex M4 cores. This new design delivers high performance advanced graphics, hardware based virtualization, and enhanced security with product longevity of 10-15 years and industrial-grade quality. The i.MX 8 series is ideal for AI, advanced graphics, machine vision, automotive, safety-critical, and other industrial applications.



#### **NXP i.MX 8 Offerings**

· Design review

· Consulting services



Longevity BSP

AIM-Linux & AIM-Android





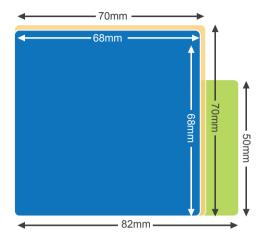


· WIFI, 4G module

· Storage module

#### SMARC 2.0 SMARC 2.0 **Qseven Qseven ROM-7720 ROM-5720 ROM-5620 ROM-7421** NXP i.MX 8 Cortex-A72 1.6GHz NXP i.MX 8M Cortex-A53 1.5GHz NXP i.MX 8X Cortex-A35 1.2GHz NXP i.MX 6 Cortex-A9 1GHz Dual Quad Max Quad/Dual cores Quad plus Plus/Quad plus Outstanding graphic performance Low power optimized performance Strong multimedia performance Strong image processing capability Designed for video analysis Designed for multimedia applications - Designed for industrial control and Designed for Kiosk and HMI automation applications

#### **Computer On Modules**



Computer On Module (COM) is a type of form factor which tightly integrates all main components on the CPU module and is open to working with different application I/O carrier boards made by the customers. The modularized design allows customers to build their own carrier boards for their unique applications and quickly serves their target markets.







RTX (Advantech) 68mm x 68mm

**Qseven** 70mm x 70mm

SMARC 82 mm x 50 mm

#### **Qseven**

Qseven is a standard COM form factor, which was defined by SGET and which has specified pinouts based on the high speed MXM system connector. Qseven focuses on handheld, HMI, and signage applications.



Compact





Fanless

Flexible

#### **SMARC**

Advantech joined the SGET consortium to contribute the definition of SMARC form factor. The new global standard under the brand name SMARC (Smart Mobility Architecture) is based on ULP-COM, a term which up until now was used for Ultra Low Power embedded applications.



Compact







Dual Lan

#### RTX

Advantech originally introduced the RTX 2.0 (Ruggedized Technology extended) which is a Arm-based standard platform designed for rugged applications such as military, logistics, and transportation.







Anti-oxidation

**TI Offerings** 

Wide Temperate



#### **NXP i.MX 6 Offerings**









SMARC	RTX	Qseven	RTX
ROM-5420	ROM-3420	ROM-7510	ROM-3310
NXP i.MX 6 Cortex-A9 1GHz Dual/ Quad cores Strong multimedia performance Designed for Kiosk and HMI	NXP i.MX 6 Cortex-A9 1GHz Dual/ Quad cores     Outstanding graphic performance     Designed for rugged applications	<ul> <li>TI Sitara AM5728 Cortex-A15 Dual cores</li> <li>Outstanding computing ability</li> <li>Designed for video surveillance applications</li> </ul>	<ul> <li>TI Sitara AM3352 Cortex-A8 1GHz Single core</li> <li>Wide range temperature and power input support</li> <li>Designed for automation and railway application</li> </ul>

# UIO20/40-Express

#### **Build Systems for Your Vertical Applications with Speed**

Different IoT applications require different computing performance, I/O interface, wireless connectivity, and software features. In order to meet rapid growth demand, Advantech released the UIO20/40-Express standard service model as the best solution. It includes a 2.5" core board, different UIO20/40 I/O expansion cards, compact design chassis, and AIM-Linux/ AIM-Android packages to help customers build up their Arm-based system with speed. UIO20/40-Express also provides "WISE-PaaS EdgeSense" and a "Device On" IoT cloud framework to move customer's current applications to IoT applications. UIO20/40-Express is the best tool for building up your Arm-based IoT solutions quickly and easily.

# Allinin. Annin'i

#### 2.5" Core Board



#### RSB-3430DL-MDA1E

- NXP i.MX 6 Dual-lite 1GHz
- 1 HDMI, Dual LVDS for full HD display
- 2 USB 2.0, 1 RS-232/422/485



#### RSB-3710CD-MDA1E

- NXP i.MX 8M Dual 1.5GHz
- 4K HDMI, Dual LVDS for 2K
- 2 USB 3.0, 1 RS-232/422/4855

#### **Vertical I/O Board**



RS-485 x 1, RS-232 x 1, GPI x 4, GPO x 4



#### **UIO-4032**

USB 2.0 x 2, RS-232 x 2,



#### **UIO-4034**

CAN x 1, RS-232 x 2

#### **Vertical Applicati**



#### **EPC-R3430**

for I/O Board UIO-4030



#### **EPC-R3432**

For I/O Board UIO-4032



#### **EPC-R3434**

For I/O Board UIO-4034



- 2.5" PICO-ITX core main board
- Unified edge I/O definition
- Complete wireless expansion



- Unified I/O expansion
- Vertical focused I/O expansion boards
- Reference design and customization service



- AIM-Linux and AIM-Android
- Up-to-date and longevity support BSP
- WISE-PaaS cloud connectivity enabled service

#### on System



#### **AIM-Linux & AIM-Android**



Efficient resource allocation



Accelerated development



Reliable foundation

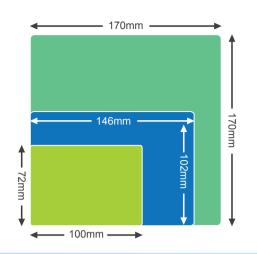
#### **WISE-PaaS/DeviceOn**



- Secure automated device onboarding
- Remote device monitoring and control
- Software over-the-air update

# **Target-Focused SBCs**

Advantech Arm-based Single Board Computers (SBC Computer) offer a range from 2.5 inches (100x72mm) to mini-ITX (170x170mm). Advantech embedded SBCs come with standard form factors, compact size, rich I/O, low power consumption design, and easy expansion capabilities. With the aforementioned benefits, Advantech SBC offerings will be the best choice for your embedded applications.





2.5" SBC

100mm x 72mm



3.5" SBC

146mm x 102mm



mini-ITX

170mm x 170mm

#### **Industry 4.0**





#### **RSB-4410**

- NXP i.MX 6 Cortex-A9 1GHZ Dual/Quad cores
- High resolution 3-display support
- Yocto Linux/Android support



#### **RSB-4411**

- NXP i.MX 6 Cortex-A9 1GHZ Dual/Quad cores
- High resolution 3-display support
- Yocto Linux/Android support



#### **RSB-4220**

- TI Sitara AM3352 Cortex-A8 1GHz Single Core
- Up to 5 COM and 4GPI/4PGO with Isolation
- Yocto Linux support



#### **RSB-4221**

- TI Sitara AM3358 Cortex-A8 1GHz Single Core
- Dual Ethernet and M.2 E-key for wireless connection
- Yocto Linux/Android support

#### Multimedia





#### **RSB-4680**

- Rockchip RK3288 Cortex-A17 1.6GHz Quad cores
- 4K display and rich I/O for device connection and control
- Debian Linux/Android support



#### **RSB-6410**

- NXP i.MX 6 Cortex-A9 1GHZ Dual/Quad cores
- Rich I/O for device connection and control
- Yocto Linux/Android support

#### **Network Connectivity**





#### **RSB-3410**

- NXP i.MX 6 Cortex-A9
   1GHz Dual Lite cores
- Dual mini-PCle slots for wireless connection
- Yocto Linux/Android support



#### RSB-3430

- NXP i.MX 6 Cortex-A9 1GHz Dual Lite cores
- Dual mini-PCle slots for wireless connection
- Yocto Linux/Android support

# **Optimized Box Solutions**

#### **UBC Box Series**

Arm-based UBC (Ubiquitous Box Computer) series and EPC-R series are designed to meet demands across vertical markets. With an optimized I/O configuration, it's easy to install UBC box computers in your factory, store, parking lot, elevator or wherever you want.

#### **Full Range of Plug-and-Play Solutions**

EPC-R4680 and EPC-R6410 are Arm-based signage boxes powered by multimedia enhanced processor with on-board DDR3 and eMMC. The high graphics performance and built-in signage player software help you plug-and-play your multimedia advertisements. UBC-330 and UBC-200 are the most compact box computer designed for automation and industrial control. With rich I/O up to 5 x COM ports, it brings all your devices together and can be controlled by a single host PC, which is cost effective and power-saving. EPC-RS210 and UBC-220 provide high speed network connectivity in a compact enclosure to make your multi-tasking applications smooth and quick. With maximum power consumption under 5 Watts, the Advantech Arm-based box computers are your ideal 24/7 computing systems.

#### **Industrial 4.0**

- Rich I/O for device control
- ESD/EMI protection/isolation
- Easy mounting/installation design



#### **UBC-330**

- TI Sitara AM3352 Cortex-A8 1GHz
- Sufficient I/O for device control
- Yocto Linux support





#### **UBC-200**

- NXP i.MX 6 Cortex-A9 1GHz Dual/Quad cores
- Ultra high speed Ethernet & wireless connectivity
- Yocto Linux/Android support

#### Multimedia

- Excellent graphic performance
- High resolution multi-display support
- Power saving technology



#### **EPC-R4680**

- Rockchip RK3288 Cortex-A17 1.6GHz Quad cores
- 4K display and rich I/O
- Android/Debian Linux suppot



#### **EPC-R6410**

- NXP i.MX 6 Cortex-A9 1GHz Dual/Quad cores
- Powerful multi-display capability, multiple I/O, and wireless connectivity
- Yocto Linux/Android support

#### **Networking**

- · High speed Giga Ethernet
- · Stable wireless connectivity
- Outstanding system performance for data transaction



#### **EPC-R3220**

- TI Sitara AM3352 Cortex-A8 800MHz
- Dual Ethernet and WiFi/4G solution ready for IOT application
- Yocto Linux support



#### **UBC-220**

- NXP i.MX 6 Cortex-A9 1GHz Dual Lite cores
- Sufficient I/O for device control
- Yocto Linux/Android support

# **Trusted Peripheral Integration**

Arm application development can be difficult due to peripheral integration, as well as driver support which is not so mature or well developed. Most engineers rely on open source drivers which are not thoroughly verified and may need to be modified in order to be integrated on different platforms. So to make things much easier, we streamlined the Arm platform integration process by consolidating compatible peripherals in the kernel source code and included detailed documentation for peripheral integration.



#### **Industrial Grade Reliable Peripherals**

Advantech offers high quality branded peripherals with longevity support, global warranty and rapid distribution, and customization flexibility. Industrial grade peripherals include display kits, RF modules, storage devices and expansion cards.



#### **Integrated Driver in Various OS**

To help users implement peripherals quickly, we pre-build drivers into a Linux kernel to save time in cross-compiling and driver porting. Drivers are verified in various OS environments including Linux and Android.



#### **Documentation for Driver Porting and Device Testing**

To help users integrate additional peripherals, we share our know-how of driver integration to help users porting drivers onto their own platforms. Additionally, we offer our test tools, commands and sample codes freely on the Advantech online forum, along with consultant services for those who would need help.



# WiFi Module WiFi/E

# **EWM-W142H01E**1750005885 RF Cable 1750000318 Antenna

#### WiFi/BT Combo Module



**EWM-W157H01E**1750007965-01 RF Cable
1750002842 Antenna

#### Cellular Module



**EWM-C117 series**1750007156-01 RF Cable
1750005865 Antenna

#### **GPS Module**



**EWM-G109H01E**1750006264 RF Cable

1750006264 RF Cable

#### Adapter



96PSA-A36W12R1

ADAPTER 100-240V 36W 12V 3A DC PLUG 90°

#### **Panels**



#### IDK-1115R-50XGA1

15" 1024 x 768 LED panel, 500 nits with 5W resistive touch



#### IDK-1115P-50XGA1E

15" 1024 x 768 LED panel, 500 nits with P-CAP touch



#### IDK-1107WR-40WVA1E

7" 800 x 480 LED panel, 400 nits with 4WR touch



#### 96LEDK-A070WV40NB1

7" 800 x 480 LED panel,400 nits w/o touch



#### IDK-1107WP-50WVA1E

7" 800 x 480 LED panel, 500 nits with P-CAP touch



#### 96LEDK-A190SX35NF1

19" 1280 x 1024 LED panel,350 nits w/o touch

# **Embedded Linux & Android Alliance**







#### **ELAA Features**

#### **Unified Architecture**

The ELAA Unified Development Platform provides a unified hardware and software architecture across different industrial embedded applications. Users can leverage resources from one project to another with minimized learning curves and effort.

#### **Longevity Support**

Provide hardware platform, kernel and firmware upgrades to members and customers during the whole SoC life cycle.

#### **Peripheral Integrated**

ELAA Unified Development Platform integrates multiple industrial peripherals verified on different OS and hardware platforms.

#### **Extensive Software Offerings**

Empowered by alliance members, ELAA provides extensive software offerings throughout various kinds of OS, kernels, drivers and industrial applications.

#### **Faster Time-to-market**

Pre-integrated hardware and software platform to accelerate the POC to MP cycle.

#### **Global Partner Eco-system**

Partners across the supply chain and geo-regions support customers' business development and expansion.



# Complete Arm-based Development Kit and Design-in Services for Compact Banknote Recycler

In the past, banknote recycling machines were only used in large businesses like banks so their size didn't really matter. However, as more and more stores and companies received fake notes, they started searching for small-sized functional banknote recycling machines to protect their own interests.

#### Solution

Advantech ROM-7420 is a cost-effective Computer-on-Module based on advanced Arm technology. It provides plenty of I/O and outstanding system performance to easily run the banknote identifier device which categorizes the notes by country or by value. The advanced graphic engine also helped distinguish fake notes by using a graphical analysis program developed by the banknote machine designer.

#### **Development Kit for Prototype**

Advantech offered a ROM-7420 development kit for a simple and quick way to evaluate performance. The development kit includes everything they need including a COM module and its corresponding carrier board, a 12V AC/DC power adapter, cables to connect peripherals, and an LED panel for display and touch panel development.

#### Advantech Design-in Service

During development, a fatal issue popped up and risked the launch schedule. Advantech jumped in without hesitation with a professional support team focused on software and hardware debugging. By providing timely support and onsite service, the customer was able to quickly resolve all issues and get the project back on track.



#### **ROM-7420**

- Qseven 1.2 Computer-on-Module
- NXP i.MX 6 Dual/Quad cores 1GHz
- DDR3 1 GB/2 GB; 4 GB e.MMC flash memory
- Rich I/O for device control
- 7-year longevity support



#### IDK-1107

- 7 inch high brightness LED
- 4-wire resistive touch
- Reliable touch assembly
- Standard 2-year warranty



# Rugged RTX Form-factor Solution for Railway Monitoring System

The railway systems in China have grown rapidly due to their convenience and widespread economic benefits. It is now the major public transportation system and serves millions of people every day. However, a total solution for data collection, processing and storage for the trains was still needed and data/network security and reliability issues presented a crucial challenge to overcome.

#### Solution

Advantech ROM-3420 is an ultra low power computer-on-module followed by RTX 2.0 form factor, which is specifically designed for ruggedized application with vibration-proof, anti-oxidation and anti-corrosion capabilities. It provided reliable core computing ability and steady network connectivity in the railway monitoring system and efficiently secured the data flow through Advantech built-in software API. Pairing with Advantech peripherals including SSD and WiFi 2.4GHz module, the industrial grade total solution facilitated data collection, processing and management in railway monitoring system and enhanced the smoothness and performance in its daily operation.

#### Rugged Form-factor with Wide Range Working Temperature

Advantech offered the ROM-3420 RTX module with four robust B2B connectors, SATA interface for data collection, and wide operating temperature features, which fulfilled the reliability requirement of a railway system that continuously operated in extreme environments in the southern and northern regions of China.



#### ROM-3420

- NXP Arm Cortex<sup>™</sup>-A9 i.MX6 Dual cores 1GHz high performance processor
- Onboard DDR3 1 GB memory / 4GB flash
- Supports wide range power input 5V~24V

#### **Carrier Board Solution Service**

In order to extend the usability of the module, Advantech tried to speed up the development of the carrier board by providing carrier board reference schematics, design guidelines, and checklists. As well as documentation, we shared our reference design including recommended transceiver and transmitter IC selection. After they finished the carrier board schematics, Advantech also helped to review/debug the system and provided additional production ideas to improve their time-to-market.



#### UIO20/40-Express Solutions for Citybike Service Station

Due to air pollution issues and the growth of short-distance commuters, there are more and more Citybike service stations being set up across China. Service stations have pressing computing needs: efficient power consumption and support for multiple I/Os for diverse functions — such as display, wireless connectivity. The cloud server and client framework are also required for status monitoring and gauging reactions between client sites and servers. However, it takes a lot of time to search for suitable solutions for end application integration.

#### Solution

Advantech provided a specific solution, including the 2.5" main boards, various UIO20/40-Express cards, and a compact chassis for this project. Besides hardware solution, we integrated AIM-Linux/Protocol, AIM-Linux/Launcher and WISE-PaaS/DeviceOn for remote management and configuration deployment. Advantech provided necessary hardware and software packages, to make sure the solutions were deployed simply, quickly and reliably.

#### UIO20/40-Express Solutions for Speedy System Development

RSB-3430 is powered by NXP i.MX 6 and supports LVDS and HDMI for display functions, M.2 and mini-PCIe w/ SIM for complete wireless connectivity, USB 2.0, RS-232/485 for a device control, and it can extend the I/O by UIO20/40-Express interface with our Express card. Advantech also integrates a compact chassis for making a complete box solution.

#### **Unified Software Services**

Advantech's AIM-Linux embedded software integrated Protocol and Launcher app add-ons simplify the edge box control communication and configuration of deployment. For device management, we offer WISE-PaaS/DeviceOn to implement the central management of devices, and remote power source function for switching to the solar power stock at night to reduce the total power consumption.



#### UIO20/40-Express: RSB-3430 + UIO-4032 + EPC-R3432

- NXP i.MX 6 Dual-lite cores 1GHz
- Dual LVDS for full HD display
- 1 HDMI, 2 USB 2.0, 4GPI, 4GPO, 1 GbE
- 1 RS-232/422/485, 1 RS-485, 1 RS-232

#### AIM-Linux/ Launcher

- Quick BootMulti Boot
- Boot Logo
- Auto Run

#### AIM-Linux/ Protocol

- CANopenJ1708
- J1939
- MODBUS
- Wire

#### WISE-PaaS/ DeviceOn

- Securely Instant Onboard
- Real-time Actions
- Visualized Operations



#### High Performance Computer on Module for LTE Signal Acquisition Application

People often crowd together at certain places for major festivals, national holidays, and celebrations. Guaranteeing signal quality and LTE connectivity for cell phones has become a special challenge for LTE service companies. The operators need to analyze the signals from timing domain to frequency domain by FFT skill, then sending vehicles with mobile base stations to secure LTE connectivity.

#### Solution

Advantech's ROM-7720 with NXP i.MX 8 CPU provides advanced edge computing performance. It's not only an Arm-based CPU with DSP for FFT calculation, but also includes AIM-Linux, new add-ons software features, which contain convenient API in maintenance development and remote control service. The ROM-7720 with an i.MX 8 heterogeneous processor provides stability, cost value, and operation performance highlights.

#### **Development Kit for Quick Evaluation**

Advantech provides a ROM-7720 development kit for an agile way to test and build prototypes. The development kit includes the ROM-7720 Qseven module, carrier board, and all I/O necessary cables, panels, daughter boards, and adapters. Except for the H/W, we also provide ready-to-use BSP and online development websites for assisting developers in evaluations.

#### AIM-Linux App Add-Ons

Advantech provides seven types of App Add-Ons and SDKs to cover most of the demands for Embedded Software Usage in Industrial Scenarios and accelerate your software development, such as complete diagnostic utilities of RF, connectivity, system information, and integrated protocols transition service for embedded application.



#### ROM-7720

- Qseven 2.1 Computer on Module
- NXP i.MX 8 QuadMax Processor
- LPDDR4 4GB, 16 GB eMMC Flash Memory
- 4K H.265 decoder, HD H.264 Encoder
- Yocto Linux and Android Support

#### AIM-Linux/Protocol

- CANopen MODBUS
  - Wire
- J1708
  J1939

#### AIM-Linux/Diagnostic

- RF Diagnostic
- Connection Diagnostic
- System Diagnostic

#### **Product Selection Guide**

#### Computer-on-Modules















Mode	el Name	ROM-3310	ROM-3420	ROM-5420 B1	ROM-5620	ROM-5720
Form Factor		RTX V2.0	RTX V2.0	SMARC V1.1	SMARC V2.0	SMARC V2.0
Processor System	CPU	TI AM3352 Cortex-A8 1 GHz	NXP Arm Cortex-A9 i.MX6 1 GHz	NXP Arm Cortex-A9 i.MX6 1 GHz	NXP Arm Cortex-A35 i.MX8X 1.2 GHz	NXP Arm Cortex-A53 i.MX8M 1.5 GHz
Memory	Technology	DDR3 800 MHz	DDR3 1066 MHz	DDR3 1066 MHz	LPDDR4 1200 MHz	LPDDR4 1866 MHz
	Capacity	On-board DDR3 512 MB	On-board DDR3 1 GB	On-board DDR3 1 GB	On-board LPDDR4 2 GB	On-board LPDDR4 2 GB
	Flash	4 GB eMMC NAND Flash for O.S. and 4 MB SPI NOR Flash for Advantech boot loader	4 GB eMMC NAND Flash for 0.S. and 4 MB SPI NOR Flash for Advantech boot loader	4 GB eMMC NAND Flash for O.S. and 4 MB SPI NOR Flash for Advantech boot loader	16 GB eMMC NAND Flash for 0.S. and 8MB QSPI NOR FLASH for Advantech boot loader	16 GB eMMC NAND Flash for O.S. and 8MB QSPI NOR FLASH for Advantech boot loader
	LVDS	-	1 x 24-bit LVDS, 1366 x 768 at 60Hz	1 x 24-bit LVDS, 1366 x 768 at 60Hz	2 x single channel LVDS*	-
	MIPI-DSI	-	-	-	2 x 4-lane MIPI DSI*	1 x 4-lane MIPI DSI
	HDMI	-	1920 x 1080 at 60Hz	1920 x 1080 at 60Hz	-	4096 x 2160 at 60 Hz
	Parallel RGB	1 x 24-bit TTL, 1366 x 768 at 60Hz	1 x 24-bit TTL, 1920 x 1200 at 60Hz	1 x 24-bit TTL, 1920 x 1200 at 60Hz	-	-
Graphics	VGA	-	-	-	-	-
	Graphics Engine	Direct3D Mobile, OGL-ES 1.1 and 2.0,0penVG 1.0, and OpenMax	2 x IPUs. OpenGL ES 2.0 for 3D, BitBIt for 2D and OpenVG 1.1	2 x IPUs. OpenGL ES 2.0 for 3D, BitBIt for 2D and OpenVG 1.1	Vivante GC7000 Lite	GC7000L/GC7000LVX
	H/W Video Codec	-	Decoder: MPEG-4 ASP, H.264 HP, H.263, MPEG-2 MP, MJPEG BP Encoder: MPEG-4 SP, H.264 BP, H.263, MJPEG BP	Decoder: MPEG-4 ASP, H.264 HP, H.263, MPEG-2 MP, MJPEG BP Encoder: MPEG-4 SP, H.264 BP, H.263, MJPEG BP	Decoder: HEVC/H.265(4Kp60), VP9(4Kp60), H.264(4Kp30), MPEG-2, MPEG-4p2, VC-1, VP8, RV9, AVS, MJPEG, H.263	Decoder: HEVC/H.265(4Kp60), VP9(4Kp60), H.264(4Kp30), MPEG-2, MPEG-4p2, VC-1, VP8, RV9, AVS, MJPEG, H.263
Ethernet	Chipset	TI AM3352 Integrated RGMII	NXP i.MX6 integrated RGMII	NXP i.MX6 integrated RGMII	2 x NXP i.MX8X Integrated RGMII	1 x NXP i.MX8M integrated RGMII 1 x RTL8119I PCIE GbE controller
	Speed	1 x 10/100/1000 Mbps	1 x 10/100/1000 Mbps	1 x 10/100/1000 Mbps	2 x 10/100/1000 Mbps	2 x 10/100/1000 Mbps
RTC		Yes	Yes	Yes	Yes	Yes
WatchDog Tim	er	1~6553s, default 60s, power on/off 1s	256-level timer interval, from 0 ~ 128 sec	256-level timer interval, from 0 ~ 128 sec	1~6553s, default 60s, power on/off 1s	1~6553s, default 60s, power on/off 1s
	PCIe	-	1 PCle 1x	1 PCle 1x	1 PCle 1x	1 PCle 1x
	SATA	-	1 SATA II	1 SATA II	-	-
	USB	1 USB 2.0, 1 USB 2.0 OTG	1 USB 2.0, 1 USB 2.0 OTG	1 USB 2.0, 1 USB 2.0 OTG	1 USB 3.0, 2 USB 2.0 OTG	2 USB 3.0, 4 USB 2.0, 1 USB 2.0 OTG
	Audio	I2S	128	I2S	2 x I2S	2 x I2S
	SPDIF	-	-	1	-	-
	SDI0	1	1	1	1	1
	Serial Port	4 UART (1 x 4-wire, 3 x 2-wire w/ 3.3V)	3 UART (3 x 4-wire w/ 3.3V)	4 UART (2 x 2-wire, 2 x 4-wire w/ 3.3V)	3 UART (1 x 4-wire, 2 x 2-wire)	4 UART (1 x 4-wire, 3 x 2-wire)
1/0	SPI	1	2	4	2	2
	CAN	2 x CAN bus 2.0 A/B	2 x CAN bus 2.0 A/B	2 x CAN bus 2.0 A/B	2	-
	GPI0	10	10	12	12	12
	120	1	4	5	4	4
	Camera Input	-	1 x 4-Lane MIPI CSI-2	1 x 4-Lane MIPI CSI-2	1 x 4-Lane MIPI CSI-2	1 x 4-Lane MIPI CSI-2 1 x 2 Lane MIPI CSI-2
	System Bus	-	Address: 26 bits Data: 16 bits	-	-	-
	Touch	-	-	-	-	-
	Keypad	-	-	-	-	-
Power	PWM Power Supply Voltage	5 ~ 24 V	5 ~ 24 V	3 ~ 5.25 V	Fixed 5V DC source and allow 3.3 V ~ 5.25 V operates directly from single level Lithium-ion cells	Fixed 5V DC source and allow 3.3 V ~ 5.25 V operates directly from single level Lithium-ion cells
	Power Consumption	2.11W (Max)	3.3W (Max)	3.4W (Max)	TBD	TBD
Environment	Operational Temperature	0 ~ 60 °C / -40 ~ 85 °C	0 ~ 60 °C / -40 ~ 85 °C	0 ~ 60 °C / -40 ~ 85 °C	0~60°C / -40~85°C	0~60°C / -40~85°C
Lavironnient	Operating Humidity	5%~95% Relative Humidity, non-condensing	5%~95% Relative Humidity, non-condensing	5%~95% Relative Humidity, non-condensing	5% ~ 95% Relative Humidity, non-condensing	5% ~ 95% Relative Humidity, non-condensing
Mechanical	Dimensions (W x D)	68 x 68 mm	68 x 68 mm	82 x 50 mm	82 x 50 mm	82 x 50 mm
Operating Syst	tem	Linux	Linux Android	Linux Android	Linux Android	Linux Android
Certifications		CE/FCC Class B	CE/FCC Class B	CE/FCC Class B	CE/FCC Class B	CE/FCC Class B









Model Name		ROM-7420 ROM-7421		ROM-7510	ROM-7720	
Form Factor		Qseven V1.2	Qseven V2.0	Qseven V2.0/2.1	Qseven V2.1	
Processor System	CPU	NXP Arm Cortex-A9 i.MX6 1 GHz	NXP Arm Cortex-A9 i.MX6 Plus 1 GHz	TI Sitara AM5728 Cortex-A15 1.5 GHz	NXP Arm Cortex-A72 i.MX8 1.6 GHz	
	Technology	DDR3 1066 MHz	DDR3 1066 MHz	DDR3L 1066 MHz	LPDDR4 1200 MHz	
Memory	Capacity	On-board DDR3 1 GB	On-board DDR3 1 GB/ 2 GB	On-board DDR3L 2 GB	On-board LPDDR4 4 GB	
	Flash	4 GB eMMC NAND Flash for O.S. and 4 MB SPI NOR Flash for Advantech boot loader	4 GB eMMC NAND Flash for O.S. and 4 MB SPI NOR Flash for Advantech boot loader	8 GB eMMC NAND Flash for O.S. and 4 MB SPI NOR Flash for Advantech boot loader	16 GB eMMC NAND Flash for O.S.and 32MB QSPI NOR FLASH for Advantech boot loader	
	LVDS	2 x 24-bit LVDS, 1366 x 768 for 1ch; 1920x1080 for 2ch at 60Hz	2 x 24-bit LVDS, 1366 x 768 for 1ch; 1920 x 1080 for 2ch at 60Hz	1 x Dual channel 24-bit LVDS, 1920 x 1200	2 x 24-bit LVDS, 1366 x 768 for 1ch; 1920x1080 for 2ch at 60Hz	
	MIPI-DSI	-	-	-	-	
	HDMI	1920 x 1080 at 60Hz	1920 x 1080 at 60Hz	1920 x 1080 at 60Hz	4096 x 2160 at 60Hz	
	Parallel RGB	-	-	-	-	
Graphics	VGA	1920 x 1080 at 60Hz	-	-	-	
	Graphics Engine	2 x IPUs. OpenGL ES 2.0 for 3D, BitBit for 2D and OpenVG 1.1	2 x IPUs. OpenGL ES 3.0 for 3D, BitBlt for 2D and OpenVG 1.1	2D-Graphics Accelerator (BB2D) Subsystem and Dual-Core PowerVR® SGX544™ 3D GPU	Vivante GC7000XS/VX	
	H/W Video Codec	Decoder: MPEG-4 ASP, H.264 HP, H.263, MPEG-2 MP, MJPEG BP Encoder: MPEG-4 SP, H.264 BP, H.263, MJPEG BP	Decoder: MPEG-4 ASP, H.264 HP, H.263, MPEG-2 MP, MJPEG BP Encoder: MPEG-4 SP, H.264 BP, H.263, MJPEG BP	Video Processing Engine (VPE)	Decoder: HEVC/H.265(4Kp60), VP9(4Kp60), H.264(4Kp30), MPEG-2, MPEG-4p2, VC-1, VP8, RV9, AVS, MJPEG, H.263	
Ethornot	Chipset	NXP i.MX6 integrated RGMII	NXP i.MX6 Plus integrated RGMII	TI Sitara integrated RGMII	NXP i.MX8 integrated RGMII	
Ethernet	Speed	1 x 10/100/1000 Mbps	1 x 10/100/1000 Mbps	1 x 10/100/1000 Mbps	1 x 10/100/1000 Mbps	
RTC		Yes	Yes	Yes	Yes	
WatchDog Tim	er	256-level timer interval, from 0 ~ 128 sec	1~6553s, default 60s, power on/off 1s	1~6553s, default 60s, power on/off 1s	1~6553s, default 60s, power on/off 1s	
	PCIe	1 PCle 1x	1 PCle 1x	2 PCle 1x	2 PCle 1x	
	SATA	1 SATA II	1 SATA II	1 SATA II	1 SATA III	
	USB	1 USB 2.0, 1 USB 2.0 OTG	4 USB 2.0, 1 USB 2.0 OTG	1 x USB3.0, 1 x USB 2.0 OTG, 4 x USB2.0 Host	3 USB 3.0, 1 USB 2.0 OTG	
	Audio	12S	I2S	128	128	
	SPDIF	-	-	-	-	
	SDI0	1	1	1	1	
	Serial Port	4 UART (4 x 2-wire w/ 3.3V)	2 UART (2 x 4-wire w/ 3.3V)	2 UART (2 x 4-wire w/ 3.3V)	2 UART (2 x 4-wire w/ 3.3V)	
1/0	SPI	1	1	1	1	
	CAN	2 x CAN bus 2.0 A/B	1 x CAN bus 2.0 A/B	1	1	
	GPI0	8	8	8	8	
	I2C	3	2	2	2	
	Camera Input	-	-	-	1 x 4-Lane MIPI CSI-2 1 x 2-Lane MIPI CSI-2	
	System Bus	-	-	-	-	
	Touch	-	-	-	-	
	Keypad	-	-	-	-	
	PWM	-	-	2	-	
Power	Power Supply Voltage	5V	5V	5V	5V	
	Power Consumption	3.4W (Max)	4W (Max)	10W (Burning)	TBD	
Environment	Operating Temperature	0~60 °C / -40~85 °C	0~60 °C / -40~85 °C	0~60 °C / -40~85 °C	0~60°C/-40~85°C	
Environment	Operating Humidity	5%~95% Relative Humidity, non-condensing	5%~95% Relative Humidity, non-condensing	5%~95% Relative Humidity, non-condensing	5% ~ 95% Relative Humidity, non-condensing	
Mechanical	Dimensions (W x D)	70 x 70 mm	70 x 70 mm	70 x 70 mm	70 x 70 mm	
Operating Syst	em	Linux Android	Linux Andorid	Linux	Linux	
Certifications		CE/FCC Class B	CE/FCC Class B	CE/FCC Class B	CE/FCC Class B	

#### Single Board Computers

#### NEW









Mode	l Name	RSB-3410	RSB-3430	RSB-4220	RSB-4221
Form Factor		2.5" SBC	2.5" SBC	3.5" SBC	3.5" SBC
Processor System	CPU	NXP Arm Cortex-A9 i.MX6 Dual-Lite 1 GHz	NXP Arm Cortex-A9 i.MX6 1 GHz	TI Sitara AM3352 Cortex-A8 1 GHz	TI Sitara AM3358 Cortex-A8 1 GHz
	Technology	DDR3 800 MHz	DDR3 1066 MHz	DDR3 800 MHz	DDR3 800 MHz
Memory	Capacity	On-board DDR3 1 GB	On-board DDR3 1 GB	On-board DDR3 512 MB	On board DDR3 1 GB
	Flash	4 GB eMMC NAND Flash for 0.S. and 4 MB SPI NOR Flash for Advantech boot loader	4 GB eMMC NAND Flash for 0.S. and 4 MB SPI NOR Flash for Advantech boot loader	4 GB eMMC NAND Flash for 0.S. and 4 MB SPI NOR Flash for Advantech boot loader	4 GB eMMC NAND Flash for O.S. and 4 MB SPI NOR Flash for Advantech boot loader
	LVDS	1 x 18/24-bit LVDS, up to 1366 x 768 at 60Hz	2 x 18/24-bit LVDS, 1366 x 768 for 1ch; 1920 x 1080 for 2ch at 60Hz	1 x 18-bit LVDS, 1366 x 768	1 x 18-bit LVDS, 1366 x 768
	HDMI	1920 x 1080 at 60Hz	1920 x 1080 at 60Hz	-	-
	VGA	-	-	-	-
Graphics	Graphics Engine	1 IPU. OpenGL ES 2.0 for 3D, BitBlt for 2D and OpenVG 1.1	2 IPUs. OpenGL ES 2.0 for 3D, BitBlt for 2D and OpenVG 1.1	Direct3D Mobile, OGL-ES 1.1 and 2.0,OpenVG 1.0, and OpenMax	Direct3D Mobile, OGL-ES 1.1 and 2.0, OpenVG 1.0 and OpenMax
	H/W Video Codec	Decoder: MPEG-4 ASP, H.264 HP, H.263, MPEG-2 MP, MJPEG BP Encoder: MPEG-4 SP, H.264 BP, H.263,MJPEG BP	Decoder: MPEG-4 ASP, H.264 HP, H.263, MPEG-2 MP, MJPEG BP Encoder: MPEG-4 SP, H.264 BP, H.263, MJPEG BP	-	-
Ethernet	Chipset	NXP i.MX6 integrated RGMII	NXP i.MX6 integrated RGMII	TI AM3352 integrated RGMII	TI AM3358 integrated RGMII
Linoinet	Speed	1 x 10/100/1000 Mbps	1 x 10/100/1000 Mbps	2 x 10/100/1000 Mbps	2 x 10/100/1000 Mbps
WatchDog Tim	er	1~6553s, default 60s, power on/off 1s	1~6553s, default 60s, power on/off 1s	1~6553s, default 60s, power on/off 1s	1~6553s, default 60s, power on/off 1s
	SATA	-	-	-	-
	SATA Power	-	-	-	-
	USB	1 x USB 2.0 Host, 1 x USB OTG	2 x USB 2.0 Type A, 4 x USB 2.0 in UIO 20	1 x USB 2.0 Host/OTG (Jumper selection)	2 x USB 2.0 Host Type A, 2 x USB 2.0 Host pin header
	Audio	-	1 x Line-out, 1 x Line-in via pin header	-	-
	SPDIF	-	-	-	-
	SDI0	1 x SD slot	-	1 x SD slot	1 x SD slot
1/0	Serial Port	1 x 4-wire RS-232	3 x 2 wires RS-232 in UIO 40 1 x 4 wires RSB-232/422/485, DB9	1 x 4-wire RS-232/422/485 and 4 x 2-wire RS-232	4 x 2-wire RS-232 by pin header 1 x 4-wire RS-232/422/485 by DB9
1/0	SPI	-	-	-	-
	CAN	-	1 CAN 2.0B in UIO 40 (share w/ UART)	1	1
	GPI0	-	12 GPIO, 4 GPIO in UIO 20 and 8 GPIO in UIO 40, 3.3V level	4 GPI/ 4 GPO w/ isolation	12 GPI0
	I2C	-	1 in UIO 40	1	1
	System Bus	-	-	-	-
	Touch	-	-	-	-
	Keypad Button	-	-		1 x Reset button
		1 Power LED	1 Green LED for the system power	1 x Reset button 1 Power LED	i x reset duttori
Indicator	LED	1 Programmable LED  2x mini PCle slot	1 Green LED (Programmable)	1 Programmable LED	-
	Mini PCle	(1 x half size, 1 x full size w/ USB signal ONLY)	1 x mini PCle slot (Only USB singal)	1 x mini PCle slot (Only USB singal)	-
Expansion	M.2	-	1 x M.2 slot Key E, Type 2230	-	1 x M.2
	SD Socket	1x SD slot	1 x Micro SD slot	1 x SD slot	1 x SD slot
	SIM	1x SIM slot	1 x SIM slot	-	-
Power	Power Supply Voltage	12 V	12 V	12~24V	12 V
	Power Type	DC-in	DC-in	2-pole lockable DC-in	2-pole lockable DC-in
	Power Consumption	4.4W (Max)	TBD	4W (Max)	4W (Max)
Environment -	Operating Temperature	0 ~ 60 °C	0 ~ 60 °C / -40 ~ 85 °C	0 ~ 60 °C/ -40 ~ 85 °C	0 ~ 60 °C
	Operating Humidity	5 ~ 95% Relative Humidity, non- condensing	5%~95% Relative Humidity, noncondensing	5 ~ 95% Relative Humidity, non-condensing	5%~95% Relative Humidity, non-condensing
Mechanical	Dimensions (W x D x H)	100 x 72 x 19 mm	100 x 72 x 20mm	146 x 102 x 16 mm	146 x 102 x 20 mm
Operating Syst	em	Linux Android	Linux Android	Linux	Linux Android
Certifications		CE/FCC Class B	CE/FCC Class B	CE/FCC Class B	CE/FCC Class B











Model	Name	RSB-4410	RSB-4411	RSB-4760	RSB-4680	RSB-6410
Form Factor		3.5" SBC	3.5" SBC	3.5" SBC	3.5" SBC	Mini-ITX SBC
Processor System	CPU	NXP Arm Cortex-A9 i.MX6 1 GHz	NXP Arm Cortex-A9 i.MX6 1 GHz	Qualcomm Snapdragon™ 410E APQ8016 Arm Cortex-A53 1.2 GHz	Rockchip Arm Cortex-A17 RK3288 Quad core 1.6 GHz	NXP Arm Cortex-A9 i.MX6 1 GHz
	Technology	DDR3 1066 MHz	DDR3 1066 MHz	LPDDR3 1066 MHz	DDR3L 1333 MHz	DDR3 1066 MHz
Memory	Capacity	On-board DDR3 1 GB	On-board DDR3 1 GB	On-board LPDDR3 1 GB/2 GB	On-board DDR3L 2 GB	On-board DDR3 1 GB/2 GB
	Flash	4 GB eMMC NAND Flash for O.S. and 4 MB SPI NOR Flash for Advantech boot loader	4 GB eMMC NAND Flash for 0.S. and 4 MB SPI NOR Flash for Advantech boot loader	8 GB eMMC NAND Flash for O.S. and 4 MB SPI NOR Flash for Advantech boot loader	8GB eMMC NAND Flash for O.S. and Advantech boot loader	8 GB eMMC NAND Flash for O.S. and 4 MB SPI NOR Flash for Advantech boot loader
	LVDS	1 x 18-bit LVDS, up to 1366 x 768 at 60Hz	1 x 18/24 bit LVDS, 1366 x 768 for 1ch; 1920 x 1080 for 2ch at 60Hz	-	1 x 18/24/30-bit LVDS, 1366 x 768 for 1ch; 1920 x 1080 for 2ch at 60Hz	1 x 18/24 bit LVDS, 1366 x 768 for 1ch; 1920 x 1080 for 2ch at 60Hz
	HDMI	1920 x 1080 at 60Hz	1920 x 1080 at 60Hz	1920 x 1080 at 60Hz	3840 x 2160 at 60Hz	1920 x 1080 at 60Hz
	VGA	1920 x 1080 at 60Hz	1920 x 1080 at 60Hz	-	1920 x 1200 at 60Hz	1920 x 1080 at 60Hz
Graphics	Graphics Engine	2 IPUs. OpenGL ES 2.0 for 3D, BitBlt for 2D and OpenVG 1.1	2 IPUs. OpenGL ES 2.0 for 3D, BitBlt for 2D and OpenVG 1.1	Adreno™ A306 3D graphics core	OpenGL,ES1.1/2.0/3.0, OpenCL1.1,DirectX11	2 IPUs. OpenGL ES 2.0 for 3D, BitBlt for 2D and OpenVG 1.1
	H/W Video Codec	Decoder: MPEG-4 ASP, H.264 HP, H.263, MPEG-2 MP, MJPEG BP Encoder: MPEG-4 SP, H.264 BP, H.263, MJPEG BP	Decoder: MPEG-4 ASP, H.264 HP, H.263, MPEG-2 MP, MJPEG BP Encoder: MPEG-4 SP, H.264 BP, H.263, MJPEG BP	Decoder: 30 fps 1080p (MPEG-4/H.264/H.263/DivX/ MPEG2/VC1/Soreson/VP8) Encoder: 30 fps 720p (H.264 Baseline/MPEG-4); 30 fps 1080p (MPEG-4/H.264/VP8/H.263)	Decoder: MPEG-1, MPEG-2, MPEG-4, H.263, H.264, AVS, VC-1, VP8, MVC, HEVC/H.265 decoder, 4k@60FPS Encoder: H.264 (BP@level4.0, MP, HP@level4.0), MVC and VP8	Decoder: MPEG-4 ASP, H.264 HP, H.263, MPEG-2 MP, MJPEG BP Encoder: MPEG-4 SP, H.264 BP, H.263, MJPEG BP
Ethernet	Chipset	NXP i.MX6 integrated RGMII	NXP i.MX6 integrated RGMII	Microchip LAN7500	TI DP83867	NXP i.MX6 integrated RGMII
WatchDog Time	Speed r	1 x 10/100/1000 Mbps 256-level timer interval from 0~128 sec	1 x 10/100/1000 Mbps 1~6553s, default 60s, power on/off 1s	1 x 10/100/1000 Mbps 1~6553s, default 60s, power on/off 1s	1 x 10/100/1000 Mbps 0~22s, default 22s	1 x 10/100/1000 Mbps 1~6553s, default 60s, power on/off 1s
	SATA	-	1	- power on/on 13	_	1
	SATA Power	-	1	-	-	1
	USB	1 x USB 2.0 Host 2 x USB 2.0 pin header	1 x USB OTG, 2 x USB Type A and 3 x USB pin header	2 x USB 2.0 Host 1 x micro USB OTG	1 x USB OTG, 2 x USB 2.0 Type A 3 x USB 2.0 pin header	6 x USB 2.0 Host
	Audio	1 x Line-out	1 x Line-out, 1 x Mic-in via pin header	1 x Line-out, 1 x Mic-in via pin header	1 x Line-out, 1 x Mic-in via pin header	1 x Line-out, 1 x Mic-in
	SPDIF	-		-	-	-
	SDI0	1 x SD slot	1 x SD slot	1 x SD slot	1 x Micro SD slot	1 x SD slot
1/0	Serial Port	2 x 2-wire RS-232 by pin header 1 x 4-wire RS-232 by DB9	2 x 2-wire RS-232 pin header 1 x 4-wire RS-232/422/485	1 x 4-wire RS-232/422/485	1 x 4-wire RS-232/485, DB9 1 x 2-wire RS-232/Debug port, pin header selected by jumper 4 x 4-wire RS-232, pin header	3 x 4-wire RS-232 and 1 x 4-wire RS-232/422/485
	SPI	-	1	1	1	-
	CAN	-	2	-	-	1
	GPI0	-	20 GPIO w/o Isolation via pin header	8 x GPIO via D-SUB 9 / 8 x GPIO via pin header (3.3V TTL level)	8 x GPIO via pin header (3.3V TTL level)	18 GPI0
	I2C	-	2	1	1	2
	System Bus	-	-	-	-	-
	Touch	-	-	-	-	-
	Keypad	-	-	-	-	-
	Button	1 x Reset button 1 Power LED	-	1 Green LED for system power	1 x Reset button 1 x Power button by pin header	1 x Reset button by pin header 1 x Power button by pin header
Indicator	LED	1 RF status LED	1 Power LED	1 Green LED for RF status	1 Green LED for system power	1 Green LED for system power
	Mini PCle	1 x mini PCle slot	1 x mini PCle slot	1 x mini PCle slot	1 x mini PCle slot	1 x mini PCle slot
Evnancion	M.2	-	1 x M.2 2230 Key E slot	1 x M.2 2230 Key E slot	1 x M.2 2230 Key E slot	1 x M.2 2230 Key E slot
Expansion	SD Socket	1 x SD slot	1 x SD slot	1 x SD slot	1 x Micro SD Slot	1 x SD slot
	SIM	1 x SIM slot	1 x SIM slot	1 x SIM slot	1 x SIM slot	1 x SIM slot
	Power Supply Voltage	12 V	12~24V	9~36V	12V	12 V
Power	Power Type	DC-in	DC-in	DC-in	DC-in	DC-in
	Power Consumption	5.6W (Max)	5.6W (Max)	6W (Max)	11.6W (Max)	9W (Max)
Environment	Operational Temperature	0 ~ 60°C / -40 ~ 85°C	0 ~ 60°C / -40 ~ 85°C	0 ~ 60 °C	0 ~ 60 °C	0 ~ 60 °C
	Operating Humidity	5 ~ 95% Relative Humidity, non-condensing	5 ~ 95% Relative Humidity, non-condensing	5 ~ 95% Relative Humidity, non-condensing	5 ~ 95% Relative Humidity, non-condensing	5 ~ 95% Relative Humidity, non-condensing
Mechanical	Dimensions (W x D x H)	146 x 102 x 20 mm	146 x 102 x 20 mm	146 x 102 x 20 mm	146 x 102 x 20 mm	170 x 170 x 35 mm
Operating Syste	m	Linux Android	Linux Android	Yocto Linux Android Debian Linux	Debian Linux Android	Linux Yocto Android
Certifications		CE/FCC Class B	CE/FCC Class B	CE/FCC Class B	CE/FCC Class B	CE/FCC Class B

Note: "-": means Not Applicable (N/A)

#### Embedded PCs









Mode	el Name	EPC-R4760	EPC-R4680	EPC-R6410
Barebone system	Description	Arm based Fan-less Barebone System	Arm based Fan-less Barebone System	Arm based Fan-less Barebone System
	Compatible Motherboard	RSB-4760	RSB-4680	RSB-6410
Processor System	Thermal Solution	Fanless	Fanless	Fanless
	CPU	Qualcomm Snapdragon™ 410E APQ8016 Arm	Rockchip Arm Cortex-A17 RK3288 Quad core 1.6 GHz	NXP Arm Cortex-A9 i.MX6 1 GHz
	BIOS	Cortex-A53 1.2 GHz Advantech boot loader	Advantech boot loader	Advantech boot loader
	Socket	On-board	On-board	On-board
Memory	Technology	LPDDR3 1066MHz	DDR3L 1333MHz	DDR3L 1333MHz
Wicilioi y	Max. Capacity	1 GB	2 GB	1 GB/2 GB
Graphics	Chipset Integrated	Adreno™ 306 GPU	Mali-T764 GPU processor with OpenGL ES3.0, OpenCL1.1 and DirectX11	2 IPUs. OpenGL ES 2.0 for 3D, BitBlt for 2D and OpenVG 1.1
Storage	On-board Storage	8GB eMMC NAND Flash for O.S. 4MB SPI NOR Flash for ADV.	8GB eMMC NAND Flash for O.S. and Advantech boot loader	8GB eMMC NAND Flash for O.S. 4MB SPI NOR Flash for ADV.
	mSATA Slot	-	-	-
	Interface	10/100/1000 Mbps	10/100/1000 Mbps	10/100/1000 Mbps
Ethernet	Controller	Microchip LAN7500	TI DP83867	NXP i.MX6 integrated RMII
	Connector	RJ45	RJ45	RJ45
Audio	Codec	PM8916	Realtek ALC5660	SGTL5000
	Mini-PCle	1 x Full-size	1 x Full-size	1 x Full-size
Internal	M.2	1 x M.2 Key E slot	1 x M.2 Key E slot	1 x M.2 Key E slot
expansion Slot	SIM slot	1	1	1 00 -1-4
	SD slot	1 x SD slot	1 x Micro SD slot	1 x SD slot
	DP++	-	-	-
	DP/HDMI	1 x HDMI	-	-
	VGA	-	-	-
	DVI	- 1 x 4-wire	-	2 x 4-wire RS-232
Front Panel	LAN	RS-232/422/485	4 x 4-wire RS-232	1 x debug port
	USB	2 USB 2.0	3 USB2.0	-
	Audio Jack	2 USB 2.U	3 0362.0	-
	Antenna (optional)	2 x antenna hole	3 x antenna hole	2 x antenna hole
	DP++	-	-	
	DP/HDMI	-	1x HDMI 2.0 up to 3840 x 2160	1
	VGA	-	1	1
	DVI	-	-	-
Rear Panel/	СОМ	-	1 x 4-wire RS-232/485 1 x 2-wire RS-232/Debug port	1 x 4-wire RS-232/485/422 1 x 4-wire RS-232
Side Panel	LAN	-	1	1
	USB	2 x USB2.0 Host	2 x USB2.0 Host 1 x USB2.0 OTG	6 x USB2.0 Host
	Audio Jack	-	1 x Line out 1 x Mic in	1 x Line out 1 x Mic in
	GPI0	-	8 x GPIO by DB9 CONN	6
	Antenna (optional)	3 x Antenna holes	2 x Antenna holes	2 x Antenna holes
	LED Indicators	1 Green LED for system power 1 Yellow LED for WLAN	1 Green LED for system power 1 Orange LED for WLAN	1 Green LED for system power
Miscellaneous	Switch	-	1 x Reset button 1 x Power button	1 x Reset button 1 x Power button
	Circular Cutouts	-	-	-
Mounting		Wall mount	Wall mount	Wall mount
	Power Voltage	9~36V	12V	12V
Power Requirements	Power Input Type (Inlet)	DC-in	DC-in	DC-in
	Consumption	TBD	11.6W (heavy loading burning)	9W (heavy loading burning)
Environment	Operating Temperature	0 ~ 40 °C	0 ~ 55 °C	0 ~ 55 °C
	Non-operating Temperature	-40 ~ 85 °C	-40 ~ 85 °C	-40 ~ 85 °C
	Humidity	5 ~ 95% Relative Humidity, non-condensing	5 ~ 95% Relative Humidity, non-condensing	5 ~ 95% Relative Humidity, non-condensing
	Vibration (5 ~ 500Hz)	IEC60068-2-64 random 2.0Grms IEC60068-2-6 sinusoidal 2.0G	IEC60068-2-64 random 2.0Grms IEC60068-2-6 sinusoidal 2.0G	IEC60068-2-64 random 2.0Grms IEC60068-2-6 sinusoidal 2.0G
	Shock	IEC60068-2-27 half-sine 10G/11ms	IEC60068-2-27 half-sine 10G/11ms	IEC60068-2-27 half-sine 10G/11ms
Certification		CE/FCC Class B CB/UL/CCC/BSMI	CE/FCC Class B CCC/BSMI	CE/FCC Class B CCC/BSMI
Physical Characteristics	Dimensions (W x H x D)	188 x 150 x 39 mm	190 x 150 x 43 mm	200 x 230 x 50 mm
Unaracteristics	Weight	1.2KG	0.95KG	2.26KG

#### **Box Computers**







Model Name		UBC-220	UBC-330	EPC-R3220	
Processor System	CPU	NXP Arm Cortex-A9 i.MX6 1 GHz	TI Sitara™ AM3352 Cortex-A8 1 GHz	TI Sitara™ AM3352 Cortex®-A8 800MHz	
	Technology	DDR3 800 MHz	DDR3 800 MHz	DDR3 800 MHz	
Memory	Capacity	On-board DDR3 1 GB	On-board DDR3 512 MB	On-board DDR3 1 GB	
	Flash	4 GB eMMC NAND Flash for O.S. and 4 MB SPI NOR Flash for Advantech boot loader	4 GB eMMC NAND Flash for O.S. and 4 MB SPI NOR Flash for Advantech boot loader	8 GB of eMMC NAND Flash for OS and 4 MB of SPI NOR Flash for Advantech boot loader	
	LVDS	1 x 24-bit LVDS, 1366 x 768 at 60Hz	-	-	
	HDMI	1920 x 1080 at 60Hz	-	-	
	VGA	-	-	-	
Graphics	Graphics Engine	1 x IPU. OpenGL ES 2.0 for 3D, BitBlt for 2D and OpenVG 1.1	-	-	
	H/W Video Codec	Decoder: MPEG-4 ASP, H.264 HP, H.263, MPEG-2 MP, MJPEG BP Encoder: MPEG-4 SP, H.264 BP, H.263,MJPEG BP	-	-	
Ethornot	Chipset	NXP i.MX6 integrated RGMII	TI AM3352 Integrated RGMII	TI AM3352 Integrated RGMII	
Ethernet	Speed	1 x 10/100/1000 Mbps	2 x 10/100/1000 Mbps	2 x 10/100/1000 Mbps	
Cellular	LTE	-	-	-	
WLAN	WIFI/BT	-	-	IEEE 802.11ac/a/b/g/n 2*2 WLAN+BT 5.0 (option)	
WatchDog Time	er	1~6553s, default 60s, power on/off 1s	1~6553s, default 60s, power on/off 1s	1~6553s, default 60s, power on/off 1s	
	USB	1 USB 2.0 Host	1 USB 2.0 Host	1 USB 2.0 OTG	
	Audio	-	-	-	
	SDI0	1 x SD slot	1 x SD slot	1 x micro SD slot	
1/0	Serial Port	1 x 4-wire RS-232	1 x 4-wire RS-232/422/485 4 x 2-wire RS-232	2 x 4-wire RS-232/485	
	GPI0	-	4 GPI/ 4 GPO w/ isolation	6	
	CANBus	-	1	-	
	12C	-	1	1	
	Button	-	1 x Reset button	1 x Reset button	
Indicator LED		1 Green LED for system power 1 Green LED for user to define	1 Green LED for system power 1 Green LED for RF status	1 LED for system power 3 LEDs for user to define	
	Mini PCle	2x mini PCle slot	1x mini PCle slot (Only USB Signal)	1x mini PCle slot (Only USB Signal)	
	SD Socket	1x SD slot	1 x SD slot	1 x Micro SD slot	
Expansion	SIM	1x SIM slot	-	1 x Nano SIM slot	
	Antenna Hole	1 x Antenna hole	1 x Antenna hole	4 x Antenna holes	
	Others	1x Internal antenna support	-	-	
	Power Supply Voltage	12V	12 V , 19 V , 24 V	12~24V	
Power	Power Type	DC-in	DC-in	2-pole lockable DC-in	
	Power Consumption	4.4W (Max)	3.3W (Max)	4.7W (Burning)	
Environment	Operational Temperature	0 ~ 60 °C	0 ~ 60 °C	-20 ~ 70 °C	
LIIVII OIIIIIEIIL	Operating Humidity	5%~95% Relative Humidity, non-condensing	5%~95% Relative Humidity, non-condensing	5 ~ 95% Relative Humidity, non-condensing	
	Dimensions (W x D x H)	120 x 89 x 30 mm	191 x 129 x 30 mm with metal plate 166 x 117 x 30 mm without metal plate	139 x 85 x 30 mm	
Mechanical	Mounting	Wall mount, DIN rail, VESA 75/100 by option	Wall mount, VESA 75/100, Flexible mount with two screw holes on the metal plate	Wall mount/DIN rail mount	
	Weight	215g	265g	TBD	
Operating Syst	em	Linux Android	Linux	Yocto Linux	
Certifications		CCC/CE/FCC/VCCI	CCC/CE/FCC Class B	CE/FCC/CCC/BSMI/SRRC	

#### Starter Kits



















# Memo

## Order in 3 Easy Steps







Please key in model name such as ROM-7720, RSB-3430, etc to find products.



#### Regional Service & Customization Centers

China Kunshan 86-512-5777-5666

Taiwan

Netherlands | Eindhoven 31-40-267-7000

Poland

33-1-4119-4666

48-22-31-51-100

Warsaw 00800-2426-8080

USA | Milpitas, CA | 1-408-519-3898

#### Worldwide Offices

#### Greater China

China

Toll Free Beijing Shanghai 800-810-0345 86-10-6298-4346 86-21-3632-1616 86-755-8212-4222 86-28-8545-0198 Shenzhen Chengdu Hong Kong 852-2720-5118

Taiwan

0800-777-111 886-2-2792-7818 886-4-2329-0371 Toll Free Taipei & IoT Campus Taichung 886-7-229-3600 Kaohsiung

Middle East and Africa

072-2410527

Asia

*Japan* Toll Free 0800-500-1055 Tokyo Osaka 81-3-6802-1021 81-6-6267-1887 81-0800-500-1055 Nagoya

080-363-9494 Toll Free Seoul

Singapore

65-6442-1000

Malaysia

Kuala Lumpur 60-3-7725-4188 Penang

Thailand

66-02-2488306-9 Bangkok

Hanoi 84-24-3399-1155

62-21-751-1939

Indonesia

Australia

Toll Free Melbourne 1300-308-531 61-3-9797-0100

91-80-2545-0206 Pune 91-94-2260-2349

Europe

Germany

Toll Free 00800-2426-8080/81 49-89-12599-0 49-2103-97-855-0

Paris

Italy

Milano 39-02-9544-961

Benelux & Nordics

Breda 31-76-523-3100

UK

Newcastle 44-0-191-262-4844 London 44-0-870-493-1433

Poland

Russia

Moscow St. Petersburg 8-800-555-01-50

Czech Republic

Ústí nad Orlicí 420-465-521-020

Ireland

353-91-792444 Oranmore

#### Americas

North America

1-888-576-9668 1-513-742-8895 1-408-519-3898 1-949-420-2500 1-815-434-8731

Brazil

0800-770-5355 55-11-5592-5367 São Paulo

Mexico

Toll Free Mexico City 1-800-467-2415 52-55-6275-2727

**ADVANTECH** 

#### www.advantech.com