
EMTEK\*





Polished Brass - Lifetime (US3)



French Antique (US7)



Oil Rubbed Bronze (US10B)



Satin Nickel (US15)



Pewter (US15A)



Flat Black (US19)



Polished Chrome (US26)



Brushed Stainless Steel (SS)



Flat Black Bronze Patina (FB)



Medium Bronze Patina (MB)



Tumbled White Bronze (TWB)

**Bronze Patina finishes** are living patina, designed to wear over time and change in appearance. The distressed appearance is what gives our bronze its character. Finish discoloration is not applicable to the warranty.



Unlacquered Brass



Satin Brass (US4)

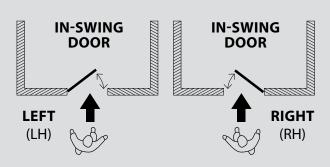
#### **Custom Finishes**

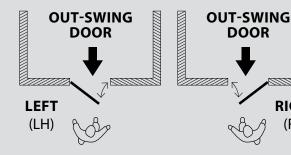
**Unlacquered Brass** available for any brass products that are currently offered in French Antique (US7), for additional \$18 NET upcharge.

**Satin Brass** is available for select Modern Brass products. This custom finish is produced locally in our California manufacturing facility and requires an additional 1-2 days to create.

Determining handing for door hardware is different than determining handing for carpentry (ordering and hanging doors). If you follow the standard carpentry rules for handing door hardware, instead of following the diagram below, there is good chance you may end up with a lock that is handed incorrectly. Please refer to the diagram below and if you have any questions, call Customer Service at (800) 356-2741.

#### HANDING OF DOOR IS ALWAYS DETERMINED FROM THE OUTSIDE





**RIGHT** 

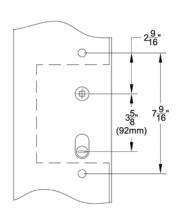
(RH)

## **EMTEK MULTI POINT LOCK TRIM FOR SWING PATIO DOORS**

CHOOSE TRIMSETS FROM 7 DOOR & LOCK CONFIGURATIONS, AVAILABLE BOTH KEYED AND NON-KEYED FUNCTIONS

#### >> To determine your Multi-Point Lock configuration:

- 1) Identify the manufacturer of your patio door and multi-point lock
- 2) Measure center-to-center hole spacing between lever and the cylinder
- 3) Check the lever position, is it above or below the cylinder?
- 4) Identify the type of cylinder used in the door, is it American or Euro Profile Cylinder?

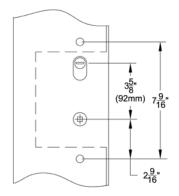


### **Door Configuration #1** 8-13

**PAGE** 

American Cylinder Hub Below Handle, 35/8" Center to Center

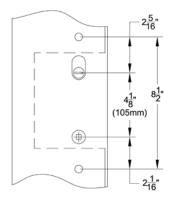
ref. Atrium®, G-U®, KML by Andersen®, Andersen®, Marvin Integrity®, Paddock Lockmaster™, Superior®



### **Door Configuration #2** ..... 14-19

American Cylinder Hub Above Handle, 35%" Center to Center

ref. BiltBest®, G-U®, Hurd® (Energy Saver), Andersen®

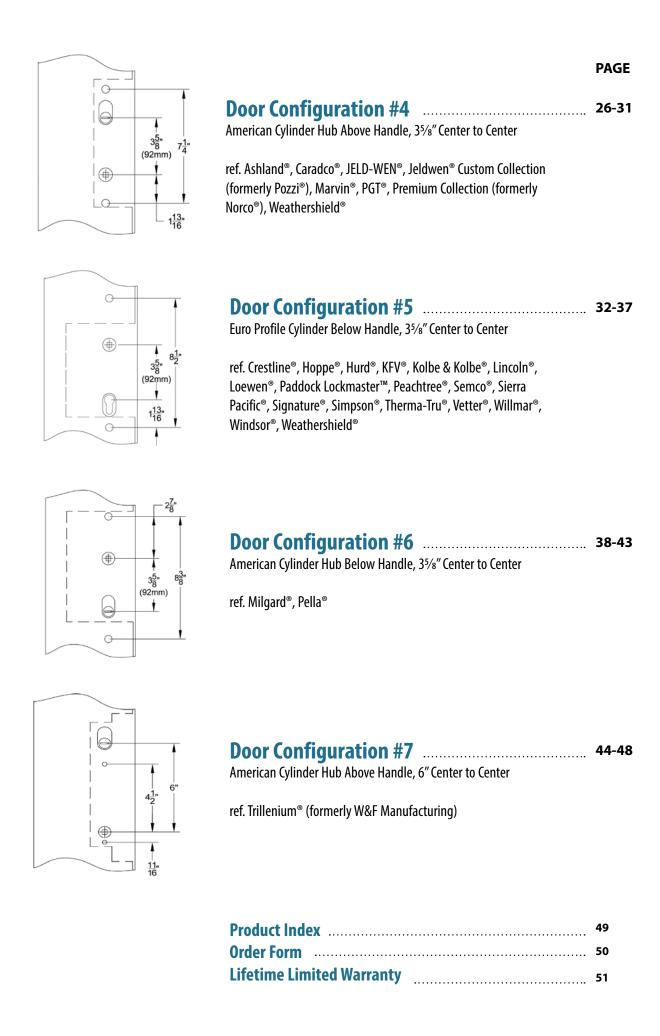


### Door Configuration #3 ...... 20-25

American Cylinder Hub Above Handle, 41/8" Center to Center

ref. Andersen®

3



Door Manufacturers listed under each configuration are for reference only and are subject to change. Some retro fitting may be necessary. Please carefully measure and identify your hardware using the diagrams and steps listed on page 3 and 4.

G-U® is a registered trademark of G-U Hardware, Inc. Paddock™ is a registered trademark of Yale® UK. Pella® is a registered trademark of Pella Corporation. Sierra Pacific Windows® is a registered trademark of Sierra Pacific Industries. Superior® is a registered trademark of Superior Engineered Products Corporation. Willmar® is a registered trademark of JELD-WEN of Canada Ltd. Andersen® is a registered trademark of Andersen Corporation. Trillenium® is a registered trademark of Endura Products, Inc. Eagle® is a registered trademark of Eagle Window and Door, Inc, BiltBest® is a registered trademark of BiltBest Windows and Patio Doors. Ashland® is a registered trademark of Ashland Products, Inc. Caradco®, JELD-WEN, Norco® and Pozzi® are registered trademarks of JELD-WEN Inc., Oregon, USA. Integrity® and Marvin® are registered trademarks of Marvin Windows and Doors. Milgard® is a registered trademark of Milgard Windows, Inc. Therma-Tru® is a registered trademark of Therma-Tru Doors®. HOPPE® is a registered trademark of HOPPE North America, Inc. Hurd® is a registered trademark of Hurd Millwork Company. Kolbe & Kolbe® is a registered trademark of Kolbe & Kolbe Millwork Company, Inc. Lincoln® is a registered trademark of Lincoln Wood Products, Inc. Loewen® is a registered trademark of Loewen Windows. PGT® is a registered trademark of PGT Industries. Peachtree® and Vetter® are registered trademark of The Peachtree Companies, Inc. Semco® is a registered trademark of Semling-Menke Co. Inc. Weathershield® is a registered trademark of Weathershield Mfg. Inc. KML by Andersen® is a registered trademark of KML by Andersen. Atrium® is a registered trademark of Atrium. KFV® is a registered trademark of KFV. Simpson® is a registered trademark of Simpson. Signature® is a registered trademark of Signature. Crestline® is a registered trademark of Crestline. Windsor® is a registered trademark of Windsor. With the exception of Paddock™, none of the aforementioned companies are affiliated with Emtek Products, Inc.

Terms: Net 30 Days on established credit.

**Shipping:** Emtek assembles all products to order in City of Industry, California. Orders typically ship within two business days. For shipments to customers located in the U.S. or Canada, Emtek ships freight prepaid via 3 day service. For shipments to customers located in Mexico, Emtek ships freight prepaid via UPS ground. For shipments to customers located outside of North America, Emtek ships freight prepaid to the U.S. location of the customer's freight forwarder via 3 day service.

If a reduced transit time is needed, shipments can be upgraded to 2nd Day Service or Next Day Service for a fee. Orders not shipping to the customer's place of business must ship via 2nd Day or Next Day Service, and additional charges will apply for shipments to a residential address. Emtek cannot use a customer's freight account for shipping charges.

Returned Goods: For your convenience, dealers can now process returns directly from the Emtek website. Go to www.emtek.com, click on "Dealer Site", and then select "Return Goods". Fill out the RGA form, and follow the link to generate a UPS call tag (terms and conditions apply – see the web site for details). A completed RGA form must accompany all packages for returned goods. Returns can only be accepted from, and any refunds made to, the Emtek dealer who originally purchased the product being returned. All returned goods are subject to a minimum 25% handling charge.

Minimum Order: There is no minimum order quantity. A \$10.00 net handling charge will be added to orders valued at less than \$50.00 net.

Patina Finishes: Sandcast and Lost Wax Cast Bronze products have hand applied patina finishes that will gracefully age showing highlights of the underlying bronze over time.

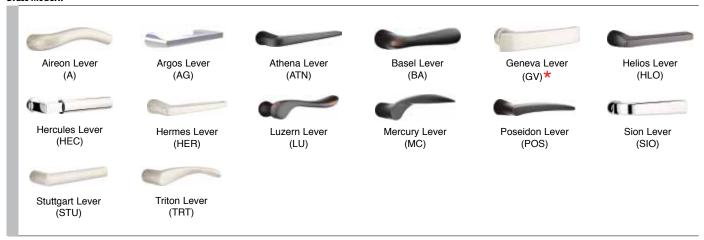
Prices: Prices are subject to change without prior notice. All prices listed are in U.S. funds.

Warranty: See the last page of this price book for warranty information.

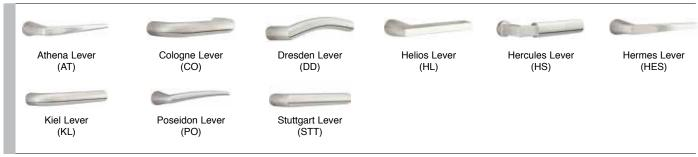
#### **Solid Brass**




#### **Brass Modern**



#### **Stainless Steel**



#### **Sandcast Bronze**



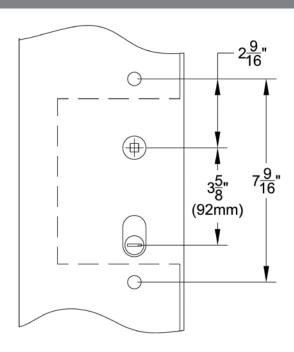
#### **Lost Wax Cast Bronze**



<sup>\*</sup> For Single Door Application Only.

American Cylinder Hub Below Handle 35/8" Center to Center

ref. Atrium®, G-U®, KML by Andersen®, Andersen® Marvin Integrity®, Paddock Lockmaster™, Superior®







BRASS PLATES, CONCORD STYLE	Product Code	Lever Style (LH/RH)	Finish	List Price
Sets with 1½" x 11" Plates		See Page 7 for	Polished Brass - Lifetime (US3)	\$194.00
Keyed with American Cylinder (Schlage® Keyway standard, Weiser® Keyway optional, rekeyable)	1171	Brass & Modern Brass Lever Options.	French Antique (US7)* Oil Rubbed Bronze (US10B) Satin Nickel (US15)	
Non-Keyed Passage	1172		Flat Black (US19) Pewter (US15A) Polished Chrome (US26)	
Non-Keyed American Style Thumbturn Inside	1173			
Non-Keyed Fixed Handle Outside, Operating Handle Inside	1174			
Dummy Pair	1175			
Sets with 2" x 10" Plates				
Keyed with American Cylinder (Schlage® Keyway standard, Weiser® Keyway optional, rekeyable)	1181			
Non-Keyed Passage	1182			
Non-Keyed American Style Thumbturn Inside	1183		* Unlacquered Brass finish available	
Non-Keyed Fixed Handle Outside, Operating Handle Inside	1184		with additional \$18 NET upcharge.	
Dummy Pair	1185			

**Handing required.** Key codes may be specified. Fit standard door thickness of 1¾", specify if different. Set includes Plates, Handles and Cylinders (where applicable). **Weiser®(WR5) Keyway:** Specify by adding "W" to the beginning of Product Code. No upcharge for cylinder substitution. Can be keyed into existing Weiser® system.





BRASS PLATES, MODERN STYLE	Product Code	Lever Style (LH/RH)	Finish	List Price
Sets with 1½" x 11" Plates		See Page 7 for Brass & Modern	Satin Brass (US4) Oil Rubbed Bronze (US10B)	\$194.00
Keyed with American Cylinder (Schlage® Keyway standard, Weiser® Keyway optional, rekeyable)	11A1	Brass Lever Options.	Satin Nickel (US15) Flat Black (US19)	
Non-Keyed Passage	11A2		Polished Chrome (US26)	
Non-Keyed American Style Thumbturn Inside	11A3			
Non-Keyed Fixed Handle Outside, Operating Handle Inside	11A4			
Dummy Pair	11A5			
Sets with 2" x 10" Plates				
Keyed with American Cylinder (Schlage® Keyway standard, Weiser® Keyway optional, rekeyable)	11B1			
Non-Keyed Passage	11B2			
Non-Keyed American Style Thumbturn Inside	11B3			
Non-Keyed Fixed Handle Outside, Operating Handle Inside	11B4			
Dummy Pair	11B5			



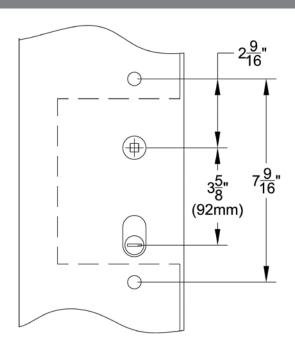


STAINLESS STEEL PLATES, MODERN STYLE	Product Code	Lever Style (LH/RH)	Finish	List Price
Sets with 11/2" x 11" Plates		See Page 7 for Stainless Steel	Stainless Steel (SS)	\$204.00
Keyed with American Cylinder (Schlage® Keyway standard, Weiser® Keyway optional, rekeyable)	11A1	Lever Options.		
Non-Keyed Passage	11A2			
Non-Keyed American Style Thumbturn Inside	11A3			
Non-Keyed Fixed Handle Outside, Operating Handle Inside	11A4			
Dummy Pair	11A5			
Sets with 2" x 10" Plates				
Keyed with American Cylinder (Schlage® Keyway standard, Weiser® Keyway optional, rekeyable)	11B1			
Non-Keyed Passage	11B2			
Non-Keyed American Style Thumbturn Inside	11B3			
Non-Keyed Fixed Handle Outside, Operating Handle Inside	11B4			
Dummy Pair	11B5			

**Handing required.** Key codes may be specified. Fit standard door thickness of 1¾", specify if different. Set includes Plates, Handles and Cylinders (where applicable). **Weiser® (WR5) Keyway:** Specify by adding "W" to the beginning of Product Code. No upcharge for cylinder substitution. Can be keyed into existing Weiser® system.

American Cylinder Hub Below Handle 35/8" Center to Center

ref. Atrium®, G-U®, KML by Andersen®, Andersen® Marvin Integrity®, Paddock Lockmaster™, Superior®







SANDCAST BRONZE PLATES, ARCHED STYLE	Product Code	Lever Style (LH/RH)	Finish	List Price
Sets with 1½" x 11" Plates		See Page 7 for	Flat Black Bronze (FB)	\$216.00
Keyed with American Cylinder (Schlage® Keyway standard, Weiser® Keyway optional, rekeyable)	1111	Sandcast Bronze Lever Options.	Medium Bronze (MB) Tumbled White Bronze (TWB)	
Non-Keyed Passage	1112			
Non-Keyed American Style Thumbturn Inside	1113			
Non-Keyed Fixed Handle Outside, Operating Handle Inside	1114	-		
Dummy Pair	1115			
Sets with 2" x 10" Plates				
Keyed with American Cylinder (Schlage® Keyway standard, Weiser® Keyway optional, rekeyable)	1121			
Non-Keyed Passage	1122			
Non-Keyed American Style Thumbturn Inside	1123			
Non-Keyed Fixed Handle Outside, Operating Handle Inside	1124			
Dummy Pair	1125			

**Handing required.** Key codes may be specified. Fit standard door thickness of 1¾", specify if different. Set includes Plates, Handles and Cylinders (where applicable). **Weiser®(WR5) Keyway:** Specify by adding "W" to the beginning of Product Code. No upcharge for cylinder substitution. Can be keyed into existing Weiser® system.





SANDCAST BRONZE PLATES, RECTANGULAR STYLE	Product Code	Lever Style (LH/RH)	Finish	List Price
Sets with 1½" x 11" Plates		See Page 7 for Sandcast Bronze	Flat Black Bronze (FB)	\$216.00
Keyed with American Cylinder (Schlage® Keyway standard, Weiser® Keyway optional, rekeyable)	1151	Lever Options.	Medium Bronze (MB) Tumbled White Bronze (TWB)	
Non-Keyed Passage	1152			
Non-Keyed American Style Thumbturn Inside	1153			
Non-Keyed Fixed Handle Outside, Operating Handle Inside	1154			
Dummy Pair	1155			
Sets with 2" x 10" Plates				
Keyed with American Cylinder (Schlage® Keyway standard, Weiser® Keyway optional, rekeyable)	1161			
Non-Keyed Passage	1162			
Non-Keyed American Style Thumbturn Inside	1163			
Non-Keyed Fixed Handle Outside, Operating Handle Inside	1164			
Dummy Pair	1165			




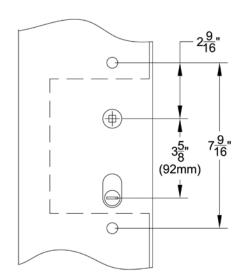


LOST WAX CAST BRONZE PLATES, TUSCANY STYLE	Product Code	Lever Style (LH/RH)	Finish	List Price
Sets with 11/2" x 11" Plates		See Page 7 for Lost	Flat Black Bronze (FB)	\$216.00
Keyed with American Cylinder (Schlage® Keyway standard, Weiser® Keyway optional, rekeyable)	1131	Wax Cast Bronze Lever Options.	Medium Bronze (MB)	
Non-Keyed Passage	1132			
Non-Keyed American Style Thumbturn Inside	1133			
Non-Keyed Fixed Handle Outside, Operating Handle Inside	1134			
Dummy Pair	1135			
Sets with 2" x 10" Plates		-		
Keyed with American Cylinder (Schlage® Keyway standard, Weiser® Keyway optional, rekeyable)	1141			
Non-Keyed Passage	1142	1		
Non-Keyed American Style Thumbturn Inside	1143	1		
Non-Keyed Fixed Handle Outside, Operating Handle Inside	1144	1		
Dummy Pair	1145			

**Handing required.** Key codes may be specified. Fit standard door thickness of 1¾", specify if different. Set includes Plates, Handles and Cylinders (where applicable). **Weiser® (WR5) Keyway:** Specify by adding "W" to the beginning of Product Code. No upcharge for cylinder substitution. Can be keyed into existing Weiser® system.

#### American Cylinder Below Handle 3 %" Center to Center





#### Keyed Plates with American Cylinder Includes non-keyed, thumbturn inside

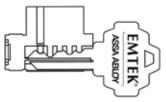
Standard Door Thickness: 15/8"~ 2"	Extended Door Thickness: 2"+ ~ 2¾"
Standard Components:	Extended Components:
Single Cylinder Tailpiece	Long Single Cylinder Tailpiece
• 3 ¾" Steel Spindle	• 4 1/2" Steel Spindle
• 2" Rosette Screws	• 2 ½" Rosette Screws
• 1 ½" Rosette Screws for 1 %" thick door	• 2" Rosette Screws for 2" - 2 1/8" thick door

Non-Keyed Plates Includes non-keyed passage, fixed handle out/operating handle in, and dummy (uses screws only)

Standard Door Thickness: 15%"~ 2"	Extended Door Thickness: 2"+ ~ 2¾"
Standard Components:	Extended Components:
Thumbturn Tailpiece	• Long Thumbturn Tailpiece
• 3 ¾" Steel Spindle (half-spindle for fixed handle out/operating handle in)	• 4 ½" Steel Spindle (half-spindle for fixed handle out/operating handle in)
• 2" Rosette Screws	• 2 ½" Rosette Screws
• 1 ½" Rosette Screws for 1 %" thick door	• 2" Rosette Screws for 2" - 2 1/8" thick door

### **CONSTRUCTION KEYING**

- · Lost ball system.
- Last four pin locations drilled for lost ball application.
- Master key pins used for code variability.
- Construction keys and owner keys sent separately.
- Order by indicating "Construction Keyed, House #\_" next to applicable locks.



- Construction devices used on one or all of last four positions.



- Dimples drilled in plug in this position.

#### Charge for Construction Keying - \$3.00 (NET)

• Locks that are both construction keyed and keyed alike in a house group will be charged a total of \$5.00 (NET) per cylinder.

#### Charge for Re-Keying - \$2.00 (NET) per Cylinder

• Locks that are keyed to code or keyed alike in a house group will be charged \$2.00 (NET) per cylinder.

#### **Keying to Code**

• Order by indicating "Key Code XXXXX" next to applicable locks.

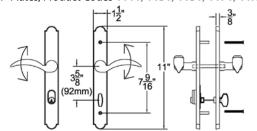
#### **Keying Alike**

- Order by indicating "Keyed Alike" next to applicable locks if only one keyed alike group is wanted.
- If ordering multiple groups (houses) indicate "Keyed Alike House #\_" next to applicable locks.

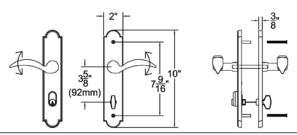
Swinging Patio Door Hardware - Set includes Plates, Handles and Cylinders (where applicable) Atrium®, G-U®, KML by Andersen®, Andersen®, Marvin Integrity®, Paddock Lockmaster™, Superior®

#### **Keyed with American Cylinder** (for Active Door, Schlage® Keyway Standard, Weiser® Keyway Optional, Rekeyable)

1 ½" x 11" Plates, Product Codes 1111, 1131, 1151, 1171, 11A1

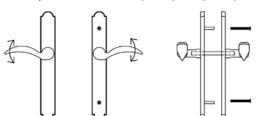


2" x 10" Plates, Product Codes 1121, 1141, 1161, 1181, 11B1



#### Non-Keyed, Passage (for Semi-Active Door)

1 ½" x 11" Plates, Product Codes 1112, 1132, 1152, 1172, 11A2

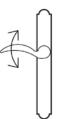


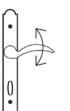


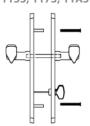


#### Non-Keyed, American Style Thumbturn Inside (for Active Door)

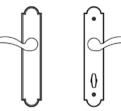
1 ½" x 11" Plates, Product Codes 1113, 1133, 1153, 1173, 11A3

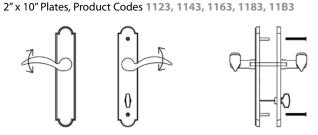






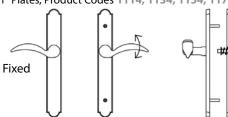




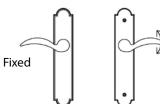


#### Non-Keyed, Fixed Handle Outside, Operating Handle Inside (for Semi-Active Door)

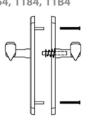
1 ½" x 11" Plates, Product Codes 1114, 1134, 1154, 1174, 11A4





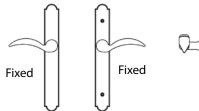




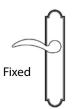


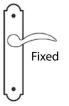
#### **Dummy Pair** (for Non-Active Door)

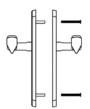
1 ½" x 11" Plates, Product Codes 1115, 1135, 1155, 1175, 11A5





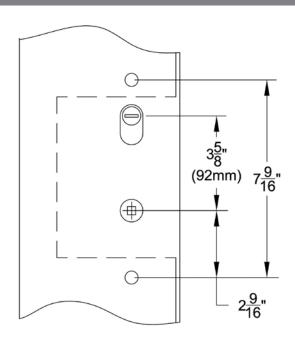






# American Cylinder Hub Above Handle 35/8" Center to Center

ref. BiltBest®, G-U®, Hurd® (Energy Saver), Andersen®







BRASS PLATES, CONCORD STYLE	Product Code	Lever Style (LH/RH)	Finish	List Price
Sets with 11/2" x 11" Plates		See Page 7 for	Polished Brass - Lifetime (US3)	\$194.00
Keyed with American Cylinder (Schlage® Keyway standard, Weiser® Keyway optional, rekeyable)	1271	Brass & Modern Brass Lever Options.	French Antique (US7)* Oil Rubbed Bronze (US10B) Satin Nickel (US15)	
Non-Keyed Passage	1272		Flat Black (US19)	
Non-Keyed American Style Thumbturn Inside	1273		Pewter (US15A) Polished Chrome (US26)	
Non-Keyed Fixed Handle Outside, Operating Handle Inside	1274			
Dummy Pair	1275			
Sets with 2" x 10" Plates				
Keyed with American Cylinder (Schlage® Keyway standard, Weiser® Keyway optional, rekeyable)	1281			
Non-Keyed Passage	1282			
Non-Keyed American Style Thumbturn Inside	1283		* Unlacquered Brass finish available	
Non-Keyed Fixed Handle Outside, Operating Handle Inside	1284		with additional <b>\$18 NET</b> upcharge.	
Dummy Pair	1285			

**Handing required.** Key codes may be specified. Fit standard door thickness of 1¾", specify if different. Set includes Plates, Handles and Cylinders (where applicable). Weiser® (WR5) Keyway: Specify by adding "W" to the beginning of Product Code. No upcharge for cylinder substitution. Can be keyed into existing Weiser® system.





BRASS PLATES, MODERN STYLE	Product Code	Lever Style (LH/RH)	Finish	List Price
Sets with 1½" x 11" Plates		See Page 7 for	Satin Brass (US4)	\$194.00
Keyed with American Cylinder (Schlage® Keyway standard, Weiser® Keyway optional, rekeyable)	12A1	Brass & Modern Brass Lever Options.	Oil Rubbed Bronze (US10B) Satin Nickel (US15) Flat Black (US19)	
Non-Keyed Passage	12A2		Polished Chrome (US26)	
Non-Keyed American Style Thumbturn Inside	12A3			
Non-Keyed Fixed Handle Outside, Operating Handle Inside	12A4			
Dummy Pair	12A5			
Sets with 2" x 10" Plates				
Keyed with American Cylinder (Schlage® Keyway standard, Weiser® Keyway optional, rekeyable)	12B1			
Non-Keyed Passage	12B2	•		
Non-Keyed American Style Thumbturn Inside	12B3			
Non-Keyed Fixed Handle Outside, Operating Handle Inside	12B4			
Dummy Pair	12B5			



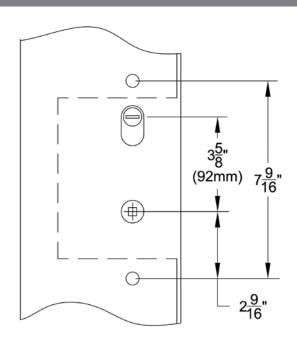


STAINLESS STEEL PLATES, MODERN STYLE	Product Code	Lever Style (LH/RH)	Finish	List Price
Sets with 1½" x 11" Plates		See Page 7 for	Stainless Steel (SS)	\$204.00
Keyed with American Cylinder (Schlage® Keyway standard, Weiser® Keyway optional, rekeyable)	12A1	Stainless Steel Lever Options.		
Non-Keyed Passage	12A2			
Non-Keyed American Style Thumbturn Inside	12A3			
Non-Keyed Fixed Handle Outside, Operating Handle Inside	12A4			
Dummy Pair	12A5			
Sets with 2" x 10" Plates				
Keyed with American Cylinder (Schlage® Keyway standard, Weiser® Keyway optional, rekeyable)	12B1			
Non-Keyed Passage	12B2			
Non-Keyed American Style Thumbturn Inside	12B3	1		
Non-Keyed Fixed Handle Outside, Operating Handle Inside	12B4			
Dummy Pair	12B5			

**Handing required.** Key codes may be specified. Fit standard door thickness of 1¾", specify if different. Set includes Plates, Handles and Cylinders (where applicable). Weiser® (WR5) Keyway: Specify by adding "W" to the beginning of Product Code. No upcharge for cylinder substitution. Can be keyed into existing Weiser® system.

# American Cylinder Hub Above Handle 35/8" Center to Center

ref. BiltBest®, G-U®, Hurd® (Energy Saver), Andersen®







SANDCAST BRONZE PLATES, ARCHED STYLE	Product Code	Lever Style (LH/RH)	Finish	List Price
Sets with 11/2" x 11" Plates		See Page 7 for	Flat Black Bronze (FB)	\$216.00
Keyed with American Cylinder (Schlage® Keyway standard, Weiser® Keyway optional, rekeyable)	1211	Sandcast Bronze Lever Options.	Medium Bronze (MB) Tumbled White Bronze (TWB)	
Non-Keyed Passage	1212			
Non-Keyed American Style Thumbturn Inside	1213			
Non-Keyed Fixed Handle Outside, Operating Handle Inside	1214			
Dummy Pair	1215			
Sets with 2" x 10" Plates				
Keyed with American Cylinder (Schlage® Keyway standard, Weiser® Keyway optional, rekeyable)	1221			
Non-Keyed Passage	1222			
Non-Keyed American Style Thumbturn Inside	1223			
Non-Keyed Fixed Handle Outside, Operating Handle Inside	1224			
Dummy Pair	1225			

**Handing required.** Key codes may be specified. Fit standard door thickness of 1¾", specify if different. Set includes Plates, Handles and Cylinders (where applicable). Weiser® (WR5) Keyway: Specify by adding "W" to the beginning of Product Code. No upcharge for cylinder substitution. Can be keyed into existing Weiser® system.





SANDCAST BRONZE PLATES, RECTANGULAR STYLE	Product Code	Lever Style (LH/RH)	Finish	List Price
Sets with 11/2" x 11" Plates		See Page 7 for	Flat Black Bronze (FB)	\$216.00
Keyed with American Cylinder (Schlage® Keyway standard, Weiser® Keyway optional, rekeyable)	1251	Sandcast Bronze Lever Options.	Medium Bronze (MB) Tumbled White Bronze (TWB)	
Non-Keyed Passage	1252			
Non-Keyed American Style Thumbturn Inside	1253			
Non-Keyed Fixed Handle Outside, Operating Handle Inside	1254			
Dummy Pair	1255			
Sets with 2" x 10" Plates				
Keyed with American Cylinder (Schlage® Keyway standard, Weiser® Keyway optional, rekeyable)	1261			
Non-Keyed Passage	1262			
Non-Keyed American Style Thumbturn Inside	1263			
Non-Keyed Fixed Handle Outside, Operating Handle Inside	1264			
Dummy Pair	1265			




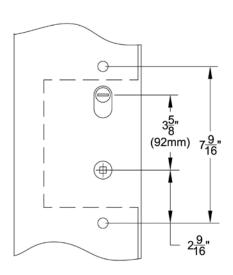


LOST WAX CAST BRONZE PLATES, TUSCANY STYLE	Product Code	Lever Style (LH/RH)	Finish	List Price
Sets with 1½" x 11" Plates		See Page 7 for Lost	Flat Black Bronze (FB)	\$216.00
Keyed with American Cylinder (Schlage® Keyway standard, Weiser® Keyway optional, rekeyable)	1231	Wax Cast Bronze Lever Options.	Medium Bronze (MB)	
Non-Keyed Passage	1232			
Non-Keyed American Style Thumbturn Inside	1233			
Non-Keyed Fixed Handle Outside, Operating Handle Inside	1234			
Dummy Pair	1235			
Sets with 2" x 10" Plates				
Keyed with American Cylinder (Schlage® Keyway standard, Weiser® Keyway optional, rekeyable)	1241			
Non-Keyed Passage	1242			
Non-Keyed American Style Thumbturn Inside	1243			
Non-Keyed Fixed Handle Outside, Operating Handle Inside	1244			
Dummy Pair	1245			

**Handing required.** Key codes may be specified. Fit standard door thickness of 1¾", specify if different. Set includes Plates, Handles and Cylinders (where applicable). Weiser® (WR5) Keyway: Specify by adding "W" to the beginning of Product Code. No upcharge for cylinder substitution. Can be keyed into existing Weiser® system.

#### Door Configuration #2 American Cylinder Above Handle 3 %" Center to Center





#### Keyed Plates with American Cylinder Includes non-keyed, thumbturn inside


Standard Door Thickness: 15%"~ 2"	Extended Door Thickness: 2"+ ~ 2¾"
Standard Components:	Extended Components:
Single Cylinder Tailpiece	Long Single Cylinder Tailpiece
• 3 ¾" Steel Spindle	• 4 1/2" Steel Spindle
• 2" Rosette Screws	• 2 ½" Rosette Screws
• 1 ½" Rosette Screws for 1 %" thick door	• 2" Rosette Screws for 2" - 2 1/8" thick door

Non-Keyed Plates Includes non-keyed passage, fixed handle out/operating handle in, and dummy (uses screws only)

Standard Door Thickness: 15%"~ 2"	Extended Door Thickness: 2"+ ~ 2¾"
Standard Components: • Thumbturn Tailpiece • 3 ¾" Steel Spindle (half-spindle for fixed handle out/operating handle in) • 2" Rosette Screws • 1 ½" Rosette Screws for 1 ¾" thick door	Extended Components: • Long Thumbturn Tailpiece • 4 1/2" Steel Spindle (half-spindle for fixed handle out/operating handle in) • 2 1/2" Rosette Screws • 2" Rosette Screws for 2" - 2 1/4" thick door

### **CONSTRUCTION KEYING**

- · Lost ball system.
- Last four pin locations drilled for lost ball application.
- Master key pins used for code variability.
- Construction keys and owner keys sent separately.
- Order by indicating "Construction Keyed, House #\_" next to applicable locks.



- Construction devices used on one or all of last four positions.



- Dimples drilled in plug in this position.

#### Charge for Construction Keying - \$3.00 (NET)

• Locks that are both construction keyed and keyed alike in a house group will be charged a total of \$5.00 (NET) per cylinder.

#### Charge for Re-Keying - \$2.00 (NET) per Cylinder

• Locks that are keyed to code or keyed alike in a house group will be charged \$2.00 (NET) per cylinder.

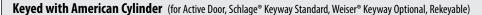
#### **Keying to Code**

• Order by indicating "Key Code XXXXX" next to applicable locks.

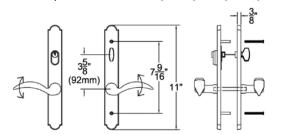
#### **Keying Alike**

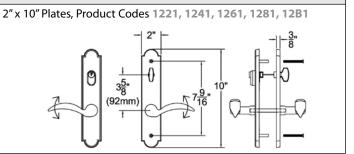
- Order by indicating "Keyed Alike" next to applicable locks if only one keyed alike group is wanted.
- If ordering multiple groups (houses) indicate "Keyed Alike House #\_" next to applicable locks.

Swinging Patio Door Hardware - Set includes Plates, Handles and Cylinders (where applicable) BiltBest®, G-U®, Hurd® (Energy Saver), Andersen®



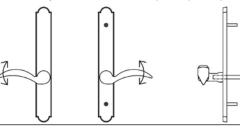
1 ½" x 11" Plates, Product Codes 1211, 1231, 1251, 1271, 12A1

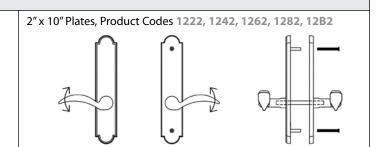




#### Non-Keyed, Passage (for Semi-Active Door)

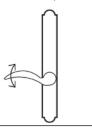
1 ½" x 11" Plates, Product Codes 1212, 1232, 1252, 1272, 12A2

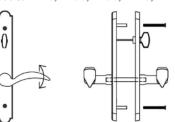




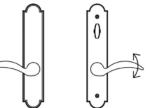
#### Non-Keyed, American Style Thumbturn Inside (for Active Door)

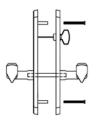
1 ½" x 11" Plates, Product Codes 1213, 1233, 1253, 1273, 12A3





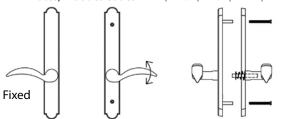


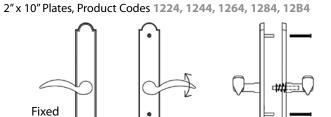




#### Non-Keyed, Fixed Handle Outside, Operating Handle Inside (for Semi-Active Door)

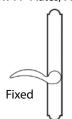
1 ½" x 11" Plates, Product Codes 1214, 1234, 1254, 1274, 12A4

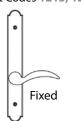


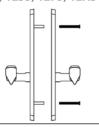



#### **Dummy Pair** (for Non-Active Door)

1 ½" x 11" Plates, Product Codes 1215, 1235, 1255, 1275, 12A5

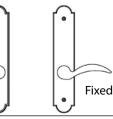


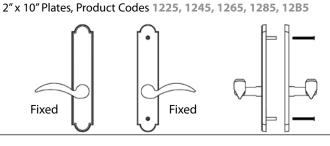






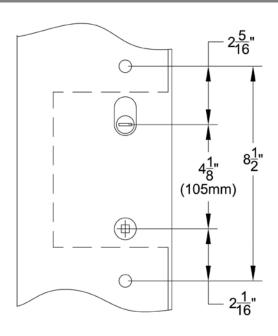
Fixed





American Cylinder Hub Above Handle 41/8" Center to Center

ref. Andersen®







BRASS PLATES, CONCORD STYLE	Product Code	Lever Style (LH/RH)	Finish	List Price
Sets with 1½" x 11" Plates		See Page 7 for Brass & Modern	Polished Brass - Lifetime (US3) French Antique (US7)*	\$194.00
Keyed with American Cylinder (Schlage® Keyway standard, Weiser® Keyway optional, Rekeyable)	1371	Brass Lever Options.	Oil Rubbed Bronze (US10B) Satin Nickel (US15)	
Non-Keyed Passage	1372		Flat Black (US19)	
Non-Keyed American Style Thumbturn Inside	1373		Pewter (US15A)	
Non-Keyed Fixed Handle Outside, Operating Handle Inside	1374		Polished Chrome (US26)	
Dummy Pair	1375			
Sets with 2" x 10" Plates				
Keyed with American Cylinder (Schlage® Keyway standard, Weiser® Keyway optional, Rekeyable)	1381			
Non-Keyed Passage	1382			
Non-Keyed American Style Thumbturn Inside	1383		* Unlacquered Brass finish available	
Non-Keyed Fixed Handle Outside, Operating Handle Inside	1384		with additional <b>\$18 NET</b> upcharge.	
Dummy Pair	1385			

**Handing required.** Key codes may be specified. Fit standard door thickness of 1¾", specify if different. Set includes Plates, Handles and Cylinders (where applicable). Weiser® (WR5) Keyway: Specify by adding "W" to the beginning of Product Code. No upcharge for cylinder substitution. Can be keyed into existing Weiser® system.





BRASS PLATES, MODERN STYLE	Product Code	Lever Style (LH/RH)	Finish	List Price
Sets with 1½" x 11" Plates		See Page 7 for Brass & Modern	Satin Brass (US4)	\$194.00
Keyed with American Cylinder (Schlage® Keyway standard, Weiser® Keyway optional, Rekeyable)	13A1	Brass & Modern Brass Lever Options.	Oil Rubbed Bronze (US10B) Satin Nickel (US15) Flat Black (US19)	
Non-Keyed Passage	13A2		Polished Chrome (US26)	
Non-Keyed American Style Thumbturn Inside	13A3			
Non-Keyed Fixed Handle Outside, Operating Handle Inside	13A4			
Dummy Pair	13A5			
Sets with 2" x 10" Plates				
Keyed with American Cylinder	13B1			
(Schlage® Keyway standard, Weiser® Keyway optional, Rekeyable)				
Non-Keyed Passage	13B2			
Non-Keyed American Style Thumbturn Inside	13B3			
Non-Keyed Fixed Handle Outside, Operating Handle Inside	13B4			
Dummy Pair	13B5			



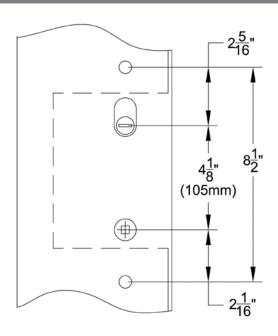


STAINLESS STEEL PLATES, MODERN STYLE	Product Code	Lever Style (LH/RH)	Finish	List Price
Sets with 1½" x 11" Plates		See Page 7 for	Stainless Steel (SS)	\$204.00
Keyed with American Cylinder (Schlage® Keyway standard, Weiser® Keyway optional, Rekeyable)	13A1	Stainless Steel Lever Options.		
Non-Keyed Passage	13A2			
Non-Keyed American Style Thumbturn Inside	13A3			
Non-Keyed Fixed Handle Outside, Operating Handle Inside	13A4			
Dummy Pair	13A5			
Sets with 2" x 10" Plates				
Keyed with American Cylinder (Schlage® Keyway standard, Weiser® Keyway optional, Rekeyable)	13B1			
Non-Keyed Passage	13B2			
Non-Keyed American Style Thumbturn Inside	13B3			
Non-Keyed Fixed Handle Outside, Operating Handle Inside	13B4			
Dummy Pair	13B5			

**Handing required.** Key codes may be specified. Fit standard door thickness of 1¾", specify if different. Set includes Plates, Handles and Cylinders (where applicable). Weiser\*(WR5) Keyway: Specify by adding "W" to the beginning of Product Code. No upcharge for cylinder substitution. Can be keyed into existing Weiser\* system.

American Cylinder Hub Above Handle 41/8" Center to Center

ref. Andersen®







SANDCAST BRONZE PLATES, ARCHED STYLE	Product Code	Lever Style (LH/RH)	Finish	List Price
Sets with 11/2" x 11" Plates		See Page 7 for	Flat Black Bronze (FB)	\$216.00
Keyed with American Cylinder (Schlage® Keyway standard, Weiser® Keyway optional, Rekeyable)	1311	Sandcast Bronze Lever Options.	Medium Bronze (MB) Tumbled White Bronze (TWB)	
Non-Keyed Passage	1312			
Non-Keyed American Style Thumbturn Inside	1313			
Non-Keyed Fixed Handle Outside, Operating Handle Inside	1314			
Dummy Pair	1315			
Sets with 2" x 10" Plates				
Keyed with American Cylinder (Schlage® Keyway standard, Weiser® Keyway optional, Rekeyable)	1321			
Non-Keyed Passage	1322			
Non-Keyed American Style Thumbturn Inside	1323			
Non-Keyed Fixed Handle Outside, Operating Handle Inside	1324			
Dummy Pair	1325			

**Handing required.** Key codes may be specified. Fit standard door thickness of 1¾", specify if different. Set includes Plates, Handles and Cylinders (where applicable). Weiser® (WR5) Keyway: Specify by adding "W" to the beginning of Product Code. No upcharge for cylinder substitution. Can be keyed into existing Weiser® system.





SANDCAST BRONZE PLATES, RECTANGULAR STYLE	Product Code	Lever Style (LH/RH)	Finish	List Price
Sets with 1½" x 11" Plates		See Page 7 for	Flat Black Bronze (FB)	\$216.00
Keyed with American Cylinder (Schlage® Keyway standard, Weiser® Keyway optional, Rekeyable)	1351	Sandcast Bronze Lever Options.	Medium Bronze (MB) Tumbled White Bronze (TWB)	
Non-Keyed Passage	1352			
Non-Keyed American Style Thumbturn Inside	1353			
Non-Keyed Fixed Handle Outside, Operating Handle Inside	1354			
Dummy Pair	1355			
Sets with 2" x 10" Plates				
Keyed with American Cylinder (Schlage® Keyway standard, Weiser® Keyway optional, Rekeyable)	1361			
Non-Keyed Passage	1362			
Non-Keyed American Style Thumbturn Inside	1363			
Non-Keyed Fixed Handle Outside, Operating Handle Inside	1364			
Dummy Pair	1365			



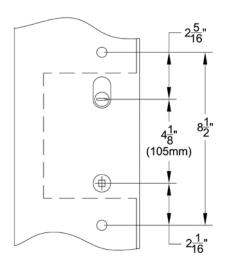


LOST WAX CAST BRONZE PLATES, TUSCANY STYLE	Product Code	Lever Style (LH/RH)	Finish	List Price
Sets with 11/2" x 11" Plates		See Page 7 for Lost	Flat Black Bronze (FB)	\$216.00
Keyed with American Cylinder (Schlage® Keyway standard, Weiser® Keyway optional, Rekeyable)	1331	Wax Cast Bronze Lever Options.	Medium Bronze (MB)	
Non-Keyed Passage	1332			
Non-Keyed American Style Thumbturn Inside	1333			
Non-Keyed Fixed Handle Outside, Operating Handle Inside	1334			
Dummy Pair	1335			
Sets with 2" x 10" Plates				
Keyed with American Cylinder	1341			
(Schlage® Keyway standard, Weiser® Keyway optional, Rekeyable)				
Non-Keyed Passage	1342			
Non-Keyed American Style Thumbturn Inside	1343	1		
Non-Keyed Fixed Handle Outside, Operating Handle Inside	1344	]		
Dummy Pair	1345			

**Handing required.** Key codes may be specified. Fit standard door thickness of 1¾", specify if different. Set includes Plates, Handles and Cylinders (where applicable). Weiser\*(WR5) Keyway: Specify by adding "W" to the beginning of Product Code. No upcharge for cylinder substitution. Can be keyed into existing Weiser\* system.

#### Door Configuration #3 American Cylinder Above Handle 4 1/8" Center to Center





#### Keyed Plates with American Cylinder Includes non-keyed, thumbturn inside

#### Standard Door Thickness: 15/8"~ 2"

**Standard Components:** 

- Single Cylinder Tailpiece
- 3 ¾" Steel Spindle
- 2" Rosette Screws
- 1 1/2" Rosette Screws for 1 5%" thick door

#### Extended Door Thickness: 2"+~ 2¾"

**Extended Components:** 

- Long Single Cylinder Tailpiece
- 4 1/2" Steel Spindle
- 2 1/2" Rosette Screws
- 2" Rosette Screws for 2" 2 1/8" thick door

Non-Keyed Plates Includes non-keyed passage, fixed handle out/operating handle in, and dummy (uses screws only)

#### Standard Door Thickness: 15/8"~ 2"

**Standard Components:** 

- Thumbturn Tailpiece
- 3 ¾" Steel Spindle (half-spindle for fixed handle out/operating handle in)
- 2" Rosette Screws
- 1 1/2" Rosette Screws for 1 5%" thick door

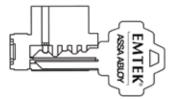
#### Extended Door Thickness: 2"+~ 23/4"

**Extended Components:** 

- Long Thumbturn Tailpiece
- 4 1/2" Steel Spindle (half-spindle for fixed handle out/operating handle in)
- 2 1/2" Rosette Screws
- 2" Rosette Screws for 2" 2 1/8" thick door

### CONSTRUCTION KEYING

- · Lost ball system.
- Last four pin locations drilled for lost ball application.
- Master key pins used for code variability.
- Construction keys and owner keys sent separately.
- Order by indicating "Construction Keyed, House #\_" next to applicable locks.



- Construction devices used on one or all of last four positions.



- Dimples drilled in plug in this position.

#### Charge for Construction Keying - \$3.00 (NET)

• Locks that are both construction keyed and keyed alike in a house group will be charged a total of \$5.00 (NET) per cylinder.

#### Charge for Re-Keying - \$2.00 (NET) per Cylinder

• Locks that are keyed to code or keyed alike in a house group will be charged \$2.00 (NET) per cylinder.

#### **Keying to Code**

• Order by indicating "Key Code XXXXX" next to applicable locks.

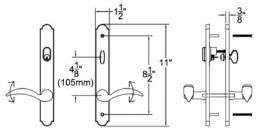
#### **Keying Alike**

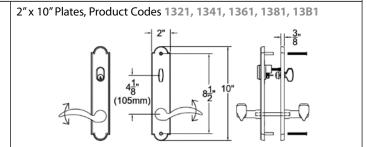
- Order by indicating "Keyed Alike" next to applicable locks if only one keyed alike group is wanted.
- If ordering multiple groups (houses) indicate "**Keyed Alike House** #\_\_" next to applicable locks.

Swinging Patio Door Hardware - Set includes Plates, Handles and Cylinders (where applicable)

#### Keyed with American Cylinder (for Active Door, Schlage® Keyway Standard, Weiser® Keyway Optional, Rekeyable)

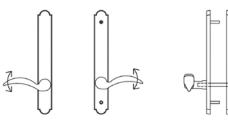
1 ½" x 11" Plates, Product Codes 1311, 1331, 1351, 1371, 13A1



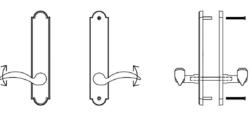


#### Non-Keyed, Passage (for Semi-Active Door)

1 ½" x 11" Plates, Product Codes 1312, 1332, 1352, 1372, 13A2

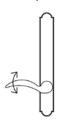


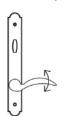


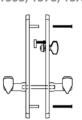


#### Non-Keyed, American Style Thumbturn Inside (for Active Door)

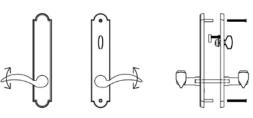
1 ½" x 11" Plates, Product Codes 1313, 1333, 1353, 1373, 13A3





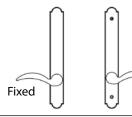


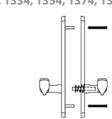
2" x 10" Plates, Product Codes 1323, 1343, 1363, 1383, 13B3



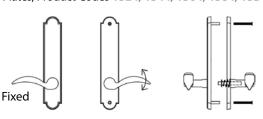
#### Non-Keyed, Fixed Handle Outside, Operating Handle Inside (for Semi-Active Door)

1 ½" x 11" Plates, Product Codes 1314, 1334, 1354, 1374, 13A4





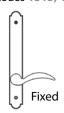
2" x 10" Plates, Product Codes 1324, 1344, 1364, 1384, 13B4

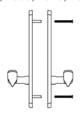


#### **Dummy Pair** (for Non-Active Door)


1 ½" x 11" Plates, Product Codes 1315, 1335, 1355, 1375, 13A5





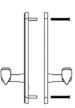


2" x 10" Plates, Product Codes 1325, 1345, 1365, 1385, 13B5





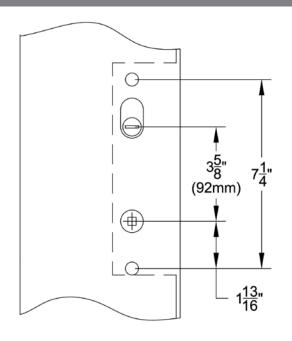




## American Cylinder Hub Above Handle 35/8" Center to Center

ref. Ashland®, Caradco®, JELD-WEN®
Jeldwen® Custom Collection (formerly Pozzi®)
Marvin®, PGT®, Premium Collection (formerly Norco®)
Weathershield®

See Configuration #1 for Marvin Integrity® Doors







BRASS PLATES, CONCORD STYLE	Product Code	Lever Style (LH/RH)	Finish	List Price
Sets with 1½" x 11" Plates		See Page 7 for Brass & Modern	Polished Brass - Lifetime (US3)	\$194.00
Keyed with American Cylinder (Schlage® Keyway standard, Weiser® Keyway optional, Rekeyable)	1471	Brass & Modern Brass Lever Options.	French Antique (US7)* Oil Rubbed Bronze (US10B) Satin Nickel (US15)	
Non-Keyed Passage	1472		Flat Black (US19)	
Non-Keyed American Style Thumbturn Inside	1473	Pewter (US15A) Polished Chrome (US26)	, ,	
Non-Keyed Fixed Handle Outside, Operating Handle Inside	1474		Polisnea Chrome (US26)	
Dummy Pair	1475			
Sets with 2" x 10" Plates				
Keyed with American Cylinder (Schlage® Keyway standard, Weiser® Keyway optional, Rekeyable)	1481			
Non-Keyed Passage	1482			
Non-Keyed American Style Thumbturn Inside	1483		* Unlacquered Brass finish available	
Non-Keyed Fixed Handle Outside, Operating Handle Inside	1484		with additional <b>\$18 NET</b> upcharge.	
Dummy Pair	1485			

**Handing required.** Key codes may be specified. Fit standard door thickness of 1¾", specify if different. Set includes Plates, Handles and Cylinders (where applicable). **Weiser® (WR5) Keyway:** Specify by adding "W" to the beginning of Product Code. No upcharge for cylinder substitution. Can be keyed into existing Weiser® system.





BRASS PLATES, MODERN STYLE	Product Code	Lever Style (LH/RH)	Finish	List Price
Sets with 1½" x 11" Plates		See Page 7 for Brass & Modern	Satin Brass (US4)	\$194.00
Keyed with American Cylinder (Schlage® Keyway standard, Weiser® Keyway optional, Rekeyable)	14A1	Brass & Modern Brass Lever Options.	Oil Rubbed Bronze (US10B) Satin Nickel (US15) Flat Black (US19)	
Non-Keyed Passage	14A2		Polished Chrome (US26)	
Non-Keyed American Style Thumbturn Inside	14A3			
Non-Keyed Fixed Handle Outside, Operating Handle Inside	14A4			
Dummy Pair	14A5			
Sets with 2" x 10" Plates				
Keyed with American Cylinder	14B1			
(Schlage® Keyway standard, Weiser® Keyway optional, Rekeyable)				
Non-Keyed Passage	14B2			
Non-Keyed American Style Thumbturn Inside	14B3			
Non-Keyed Fixed Handle Outside, Operating Handle Inside	14B4			
Dummy Pair	14B5			





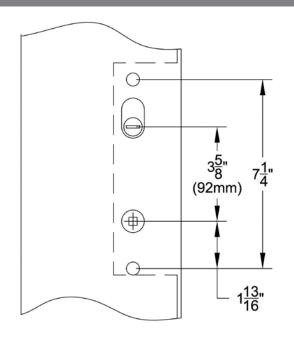
STAINLESS STEEL PLATES, MODERN STYLE	Product Code	Lever Style (LH/RH)	Finish	List Price
Sets with 11/2" x 11" Plates		See Page 7 for	Stainless Steel (SS)	\$204.00
Keyed with American Cylinder (Schlage® Keyway standard, Weiser® Keyway optional, Rekeyable)	14A1	Stainless Steel Lever Options.		
Non-Keyed Passage	14A2			
Non-Keyed American Style Thumbturn Inside	14A3			
Non-Keyed Fixed Handle Outside, Operating Handle Inside	14A4			
Dummy Pair	14A5			
Sets with 2" x 10" Plates				
Keyed with American Cylinder (Schlage® Keyway standard, Weiser® Keyway optional, Rekeyable)	14B1			
Non-Keyed Passage	14B2			
Non-Keyed American Style Thumbturn Inside	14B3			
Non-Keyed Fixed Handle Outside, Operating Handle Inside	14B4			
Dummy Pair	14B5			

**Handing required.** Key codes may be specified. Fit standard door thickness of 1¾", specify if different. Set includes Plates, Handles and Cylinders (where applicable). **Weiser® (WR5) Keyway:** Specify by adding "W" to the beginning of Product Code. No upcharge for cylinder substitution. Can be keyed into existing Weiser® system.

## American Cylinder Hub Above Handle 35/8" Center to Center

ref. Ashland®, Caradco®, JELD-WEN®
Jeldwen® Custom Collection (formerly Pozzi®)
Marvin®, PGT®, Premium Collection (formerly Norco®)
Weathershield®

See Configuration #1 for Marvin Integrity® Doors







SANDCAST BRONZE PLATES, ARCHED STYLE	Product Code	Lever Style (LH/RH)	Finish	List Price
Sets with 11/2" x 11" Plates		See Page 7 for	Flat Black Bronze (FB)	\$216.00
Keyed with American Cylinder (Schlage® Keyway standard, Weiser® Keyway optional, Rekeyable)	1411	Sandcast Bronze Lever Options.	Medium Bronze (MB) Tumbled White Bronze (TWB)	
Non-Keyed Passage	1412			
Non-Keyed American Style Thumbturn Inside	1413			
Non-Keyed Fixed Handle Outside, Operating Handle Inside	1414			
Dummy Pair	1415			
Sets with 2" x 10" Plates				
Keyed with American Cylinder	1421			
(Schlage® Keyway standard, Weiser® Keyway optional, Rekeyable)				
Non-Keyed Passage	1422			
Non-Keyed American Style Thumbturn Inside	1423			
Non-Keyed Fixed Handle Outside, Operating Handle Inside	1424			
Dummy Pair	1425			

**Handing required.** Key codes may be specified. Fit standard door thickness of 1¾", specify if different. Set includes Plates, Handles and Cylinders (where applicable). **Weiser® (WR5) Keyway:** Specify by adding "W" to the beginning of Product Code. No upcharge for cylinder substitution. Can be keyed into existing Weiser® system.





SANDCAST BRONZE PLATES, RECTANGULAR STYLE	Product Code	Lever Style (LH/RH)	Finish	List Price
Sets with 1½" x 11" Plates		See Page 7 for	Flat Black Bronze (FB)	\$216.00
Keyed with American Cylinder (Schlage® Keyway standard, Weiser® Keyway optional, Rekeyable)	1451	Sandcast Bronze Lever Options.	Medium Bronze (MB) Tumbled White Bronze (TWB)	
Non-Keyed Passage	1452			
Non-Keyed American Style Thumbturn Inside	1453			
Non-Keyed Fixed Handle Outside, Operating Handle Inside	1454			
Dummy Pair	1455			
Sets with 2" x 10" Plates				
Keyed with American Cylinder (Schlage® Keyway standard, Weiser® Keyway optional, Rekeyable)	1461			
Non-Keyed Passage	1462			
Non-Keyed American Style Thumbturn Inside	1463			
Non-Keyed Fixed Handle Outside, Operating Handle Inside	1464			
Dummy Pair	1465			




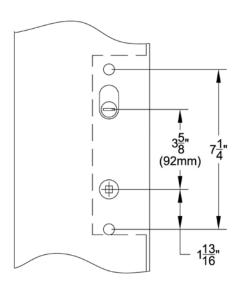


LOST WAX CAST BRONZE PLATES, TUSCANY STYLE	Product Code	Lever Style (LH/RH)	Finish	List Price
Sets with 1½" x 11" Plates		See Page 7 for Lost	Flat Black Bronze (FB)	\$216.00
Keyed with American Cylinder (Schlage® Keyway standard, Weiser® Keyway optional, Rekeyable)	1431	Wax Cast Bronze Lever Options.	Medium Bronze (MB)	
Non-Keyed Passage	1432			
Non-Keyed American Style Thumbturn Inside	1433			
Non-Keyed Fixed Handle Outside, Operating Handle Inside	1434			
Dummy Pair	1435			
Sets with 2" x 10" Plates				
Keyed with American Cylinder (Schlage® Keyway standard, Weiser® Keyway optional, Rekeyable)	1441			
Non-Keyed Passage	1442			
Non-Keyed American Style Thumbturn Inside	1443	1		
Non-Keyed Fixed Handle Outside, Operating Handle Inside	1444	]		
Dummy Pair	1445			

**Handing required.** Key codes may be specified. Fit standard door thickness of 1¾", specify if different. Set includes Plates, Handles and Cylinders (where applicable). **Weiser® (WR5) Keyway:** Specify by adding "W" to the beginning of Product Code. No upcharge for cylinder substitution. Can be keyed into existing Weiser® system.

#### Door Configuration #4 American Cylinder Above Handle 3 %" Center to Center





#### Keyed Plates with American Cylinder Includes non-keyed, thumbturn inside

#### Standard Door Thickness: 15/8"~ 2"

**Standard Components:** 

- Single Cylinder Tailpiece
- 3 ¾" Steel Spindle
- 2" Rosette Screws for 1 5%" 1 34" thick door
- 2 1/2" Rosette Screws for 1 3/4" 2" thick door

#### Extended Door Thickness: 2"+ ~ 234"

**Extended Components:** 

- Long Single Cylinder Tailpiece
- 4 1/2" Steel Spindle
- 2 1/2" Rosette Screws 2" 2 1/4" think door
- 3" Rosette Screws for 2 1/4" 2 3/4" thick door

Non-Keyed Plates Includes non-keyed passage, fixed handle out/operating handle in, and dummy (uses screws only)

#### Standard Door Thickness: 15/8"~ 2"

**Standard Components:** 

- Thumbturn Tailpiece
- 3 ¾" Steel Spindle (half-spindle for fixed handle out/operating handle in)
- 2" Rosette Screws for 1 %" 1 ¾" thick door
- 2 1/2" Rosette Screws for 1 3/4" 2" thick door


#### Extended Door Thickness: 2"+~ 234"

**Extended Components:** 

- Long Thumbturn Tailpiece
- 4 ½" Steel Spindle (half-spindle for fixed handle out/operating handle in)
- 2 1/2" Rosette Screws 2" 2 1/4" think door
- 3" Rosette Screws for 2 1/4" 2 3/4" thick door

### **CONSTRUCTION KEYING**

- · Lost ball system.
- Last four pin locations drilled for lost ball application.
- Master key pins used for code variability.
- Construction keys and owner keys sent separately.
- Order by indicating "Construction Keyed, House #\_" next to applicable locks.



- Construction devices used on one or all of last four positions.



- Dimples drilled in plug in this position.

#### Charge for Construction Keying - \$3.00 (NET)

• Locks that are both construction keyed and keyed alike in a house group will be charged a total of \$5.00 (NET) per cylinder.

#### Charge for Re-Keying - \$2.00 (NET) per Cylinder

• Locks that are keyed to code or keyed alike in a house group will be charged \$2.00 (NET) per cylinder.

#### **Keying to Code**

• Order by indicating "Key Code XXXXX" next to applicable locks.

#### **Keying Alike**

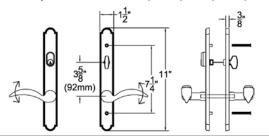
- Order by indicating "Keyed Alike" next to applicable locks if only one keyed alike group is wanted.
- If ordering multiple groups (houses) indicate "Keyed Alike House #\_" next to applicable locks.

Swinging Patio Door Hardware - Set includes Plates, Handles and Cylinders (where applicable)

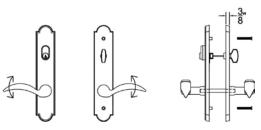
Ashland®, Caradco®, JELD-WEN®, Jeldwen® Custom Collection (formerly Pozzi®), Marvin®, PGT®, Premium Collection (formerly Norco®), Weathershield®

#### **Keyed with American Cylinder** (for Active Door, Schlage® Keyway Standard, Weiser® Keyway Optional, Rekeyable)

1 ½" x 11" Plates, Product Codes 1411, 1431, 1451, 1471, 14A1

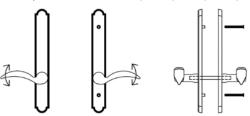


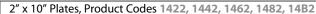


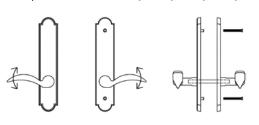


#### Non-Keyed, Passage (for Semi-Active Door)

1 ½"x 11" Plates, Product Codes 1412, 1432, 1452, 1472, 14A2

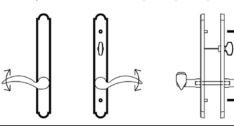




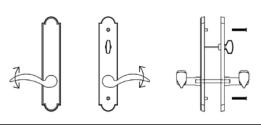


#### Non-Keyed, American Style Thumbturn Inside (for Active Door)

1 ½" x 11" Plates, Product Codes 1413, 1433, 1453, 1473, 14A3

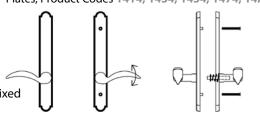


2" x 10" Plates, Product Codes 1423, 1443, 1463, 1483, 14B3

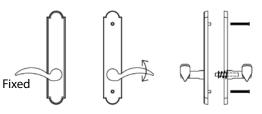


#### Non-Keyed, Fixed Handle Outside, Operating Handle Inside (for Semi-Active Door)

1 ½"x 11" Plates, Product Codes 1414, 1434, 1454, 1474, 14A4

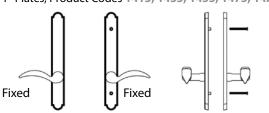




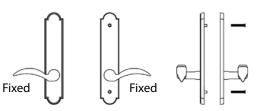


#### Dummy Pair (for Non-Active Door)

1 ½"x 11" Plates, Product Codes 1415, 1435, 1455, 1475, 14A5





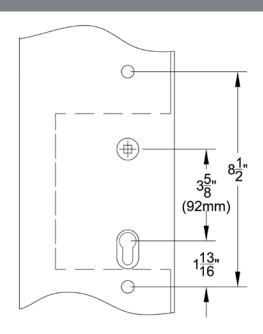


**emtek.com** 800.356.2741 31

#### **Euro Profile Cylinder Below Handle**

35/8" Center to Center

ref. Crestline®, Hoppe®, Hurd®, KFV®, Kolbe & Kolbe® Lincoln®, Loewen®, Paddock Lockmaster™, Peachtree® Semco®, Sierra Pacific®, Signature®, Simpson® Therma-Tru®, Vetter®, Willmar®, Windsor® Weathershield®







BRASS PLATES, CONCORD STYLE	Product Code	Lever Style (LH/RH)	Finish	List Price
Sets with 1½" x 11" Plates		See Page 7 for Brass & Modern	Polished Brass - Lifetime (US3) French Antique (US7)*	\$194.00
Keyed with Euro Profile Cylinder (Schlage® Keyway standard, Rekeyable)	1571	Brass Lever Options.	Oil Rubbed Bronze (US10B) Satin Nickel (US15)	
Non-Keyed Passage	1572		Flat Black (US19)	
Non-Keyed Euro Profile Thumbturn Inside	1573		Pewter (US15A) Polished Chrome (US26)	
Non-Keyed Fixed Handle Outside, Operating Handle Inside	1574		Polistied Chiorne (0326)	
Dummy Pair	1575			
Sets with 2" x 10" Plates				
Keyed with Euro Profile Cylinder (Schlage® Keyway standard, Rekeyable)	1581			
Non-Keyed Passage	1582	_		
Non-Keyed Euro Profile Thumbturn Inside	1583		* Unlacquered Brass finish available	
Non-Keyed Fixed Handle Outside, Operating Handle Inside	1584		with additional <b>\$18 NET</b> upcharge.	
Dummy Pair	1585			

**Handing required.** Key codes may be specified. Fit standard door thickness of 1¾", specify if different. Set includes Plates, Handles and Cylinders (where applicable). **Weiser® Keyway not available for Configuration 5, Euro cylinder.** 





BRASS PLATES, MODERN STYLE	Product Code	Lever Style (LH/RH)	Finish	List Price
Sets with 1½" x 11" Plates		See Page 7 for	Satin Brass (US4)	\$194.00
Keyed with Euro Profile Cylinder	15A1	Brass & Modern Brass Lever	Oil Rubbed Bronze (US10B) Satin Nickel (US15)	
(Schlage® Keyway standard, Rekeyable)		Options.	Flat Black (US19)	
Non-Keyed Passage	15A2		Polished Chrome (US26)	
Non-Keyed Euro Profile Thumbturn Inside	15A3			
Non-Keyed Fixed Handle Outside, Operating Handle Inside	15A4			
Dummy Pair	15A5			
Sets with 2" x 10" Plates				
Keyed with Euro Profile Cylinder	15B1			
(Schlage® Keyway standard, Rekeyable)				
Non-Keyed Passage	15B2			
Non-Keyed Euro Profile Thumbturn Inside	15B3			
Non-Keyed Fixed Handle Outside, Operating Handle Inside	15B4			
Dummy Pair	15B5			





STAINLESS STEEL PLATES, MODERN STYLE	Product Code	Lever Style (LH/RH)	Finish	List Price
Sets with 1½" x 11" Plates		See Page 7 for	Stainless Steel (SS)	\$204.00
Keyed with Euro Profile Cylinder	15A1	Stainless Steel Lever Options.		
(Schlage® Keyway standard, Rekeyable)				
Non-Keyed Passage	15A2			
Non-Keyed Euro Profile Thumbturn Inside	15A3			
Non-Keyed Fixed Handle Outside, Operating Handle Inside	15A4			
Dummy Pair	15A5			
Sets with 2" x 10" Plates				
Keyed with Euro Profile Cylinder	15B1			
(Schlage® Keyway standard, Rekeyable)				
Non-Keyed Passage	15B2			
Non-Keyed Euro Profile Thumbturn Inside	15B3			
Non-Keyed Fixed Handle Outside, Operating Handle Inside	15B4			
Dummy Pair	15B5			

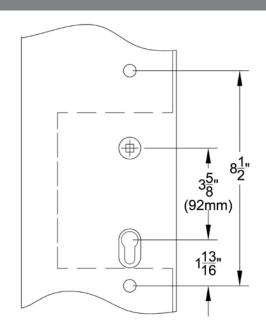
**Handing required.** Key codes may be specified. Fit standard door thickness of 1¾", specify if different. Set includes Plates, Handles and Cylinders (where applicable). **Weiser® Keyway not available for Configuration 5, Euro cylinder.** 

**emtek.com** 800.356.2741 33

#### **Euro Profile Cylinder Below Handle**

35/8" Center to Center

ref. Crestline®, Hoppe®, Hurd®, KFV®, Kolbe & Kolbe® Lincoln®, Loewen®, Paddock Lockmaster™, Peachtree® Semco®, Sierra Pacific®, Signature®, Simpson® Therma-Tru®, Vetter®, Willmar®, Windsor® Weathershield®







SANDCAST BRONZE PLATES, ARCHED STYLE	Product Code	Lever Style (LH/RH)	Finish	List Price
Sets with 1½" x 11" Plates		See Page 7 for	Flat Black Bronze (FB)	\$216.00
Keyed with Euro Profile Cylinder (Schlage® Keyway standard, Rekeyable)	1511	Sandcast Bronze Lever Options.	Medium Bronze (MB) Tumbled White Bronze (TWB)	
Non-Keyed Passage	1512			
Non-Keyed Euro Profile Thumbturn Inside	1513	]		
Non-Keyed Fixed Handle Outside, Operating Handle Inside	1514	]		
Dummy Pair	1515	]		
Sets with 2" x 10" Plates				
Keyed with Euro Profile Cylinder (Schlage® Keyway standard, Rekeyable)	1521			
Non-Keyed Passage	1522	]		
Non-Keyed Euro Profile Thumbturn Inside	1523	1		
Non-Keyed Fixed Handle Outside, Operating Handle Inside	1524	1		
Dummy Pair	1525			

**Handing required.** Key codes may be specified. Fit standard door thickness of 1¾", specify if different. Set includes Plates, Handles and Cylinders (where applicable). Weiser® Keyway not available for Configuration 5, Euro cylinder.





SANDCAST BRONZE PLATES, RECTANGULAR STYLE	Product Code	Lever Style (LH/RH)	Finish	List Price
Sets with 11/2" x 11" Plates		See Page 7 for Sandcast Bronze	Flat Black Bronze (FB)	\$216.00
Keyed with Euro Profile Cylinder (Schlage® Keyway standard, Rekeyable)	1551	Lever Options.	Medium Bronze (MB) Tumbled White Bronze (TWB)	
Non-Keyed Passage	1552			
Non-Keyed Euro Profile Thumbturn Inside	1553			
Non-Keyed Fixed Handle Outside, Operating Handle Inside	1554			
Dummy Pair	1555			
Sets with 2" x 10" Plates				
Keyed with Euro Profile Cylinder (Schlage® Keyway standard, Rekeyable)	1561			
Non-Keyed Passage	1562	-		
Non-Keyed Euro Profile Thumbturn Inside	1563	-		
Non-Keyed Fixed Handle Outside, Operating Handle Inside	1564	-		
Dummy Pair	1565	-		





LOST WAX CAST BRONZE PLATES, TUSCANY STYLE	Product Code	Lever Style (LH/RH)	Finish	List Price
Sets with 1½" x 11" Plates		See Page 7 for Lost	Flat Black Bronze (FB)	\$216.00
Keyed with Euro Profile Cylinder (Schlage® Keyway standard, Rekeyable)	1531	Wax Cast Bronze Lever Options.	Medium Bronze (MB)	
Non-Keyed Passage	1532			
Non-Keyed Euro Profile Thumbturn Inside	1533			
Non-Keyed Fixed Handle Outside, Operating Handle Inside	1534			
Dummy Pair	1535			
Sets with 2" x 10" Plates				
Keyed with Euro Profile Cylinder (Schlage® Keyway standard, Rekeyable)	1541			
Non-Keyed Passage	1542			
Non-Keyed Euro Profile Thumbturn Inside	1543			
Non-Keyed Fixed Handle Outside, Operating Handle Inside	1544			
Dummy Pair	1545			

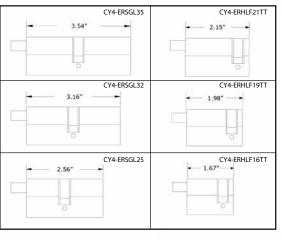
**Handing required.** Key codes may be specified. Fit standard door thickness of 1¾", specify if different. Set includes Plates, Handles and Cylinders (where applicable). **Weiser® Keyway not available for Configuration 5, Euro cylinder.** 

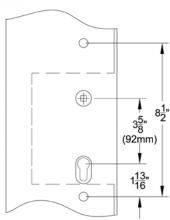
**emtek.com** 800.356.2741 35

# Door Configuration #5 Euro Profile Cylinder Below Handle 3 %" Center to Center



## Full Euro Profile Cylinder Half Euro Profile Cylinder





#### **Keyed Plates with Euro Profile Cylinder**

#### Standard Door Thickness: 15/8"~ 13/4"

**Standard Components:** 

- 2 %6" Euro Profile Cylinder
- 3 ¾" Steel Spindle
- 1 1/2" Rosette Screws

#### Extended Door Thickness: 134"~ 214"

**Extended Components:** 

- 3 5/32" Euro Profile Cylinder
- 4 1/2" Steel Spindle
- 2" Rosette Screws

#### Extended Door Thickness: 21/4"~ 23/4"

**Extended Components:** 

- 3 17/32" Euro Profile Cylinder
- 4 1/2" Steel Spindle
- 2 1/2" Rosette Screws

#### Non-Keyed Plates with Euro Profile Half Cylinder

#### Standard Door Thickness: 15/8"~ 13/4"

**Standard Components:** 

- 1 21/32" Euro Profile Half-Cylinder
- 3 ¾" Steel Spindle
- 1 ½" Rosette Screws

#### Extended Door Thickness: 134"~ 214"

**Extended Components:** 

- 1 31/32" Euro Profile Half-Cylinder
- 4 1/2" Steel Spindle
- 2" Rosette Screws

#### Extended Door Thickness: 21/4"~ 23/4"

**Extended Components:** 

- 2 5/32" Euro Profile Half-Cylinder
- 4 1/2" Steel Spindle
- 2 1/2" Rosette Screws

Non-Keyed Plates Includes non-keyed passage, fixed handle out/operating handle in, and dummy (uses screws only)

#### Standard Door Thickness: 15/8" - 2"

**Standard Components:** 

- 3 ¾" Steel Spindle (half-spindle for fixed handle out/operating handle in)
- 2" Rosette Screws
- 1 1/2" Rosette Screws for 1 5/8" thick door

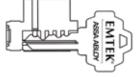
#### Extended Door Thickness: 2"- 23/4"

**Extended Components:** 

- 4 1/2" Steel Spindle (half-spindle for fixed handle out/operating handle in)
- 2 1/2" Rosette Screws
- 2" Rosette Screws for 2" 2 1/8" thick door

### CONSTRUCTION KEYING

- Lost ball system.
- Last four pin locations drilled for lost ball application.
- · Master key pins used for code variability.
- Construction keys and owner keys sent separately.
- Order by indicating "Construction Keyed, House #\_" next to applicable locks.



- Construction devices used on one or all of last four positions.



- Dimples drilled in plug in this position.

#### Charge for Construction Keying - \$3.00 (NET)

• Locks that are both construction keyed and keyed alike in a house group will be charged a total of \$5.00 (NET) per cylinder.

#### Charge for Re-Keying - \$2.00 (NET) per Cylinder

• Locks that are keyed to code or keyed alike in a house group will be charged \$2.00 (NET) per cylinder.

#### **Keying to Code**

• Order by indicating "Key Code XXXXX" next to applicable locks.

#### **Keying Alike**

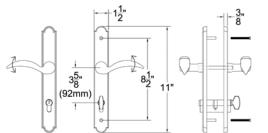
- Order by indicating "Keyed Alike" next to applicable locks if only one keyed alike group is wanted.
- $\bullet \ \ \text{If ordering multiple groups (houses) indicate } \\ \text{``Keyed Alike House $\#\_''$ next to applicable locks.}$

Swinging Patio Door Hardware - Set includes Plates, Handles and Cylinders (where applicable)

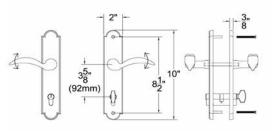
Crestline®, Hoppe®, Hurd®, KFV®, Kolbe & Kolbe®, Lincoln®, Loewen®, Paddock Lockmaster™,
Peachtree®, Semco®, Sierra Pacific®, Signature®, Simpson®, Therma-Tru®, Vetter®, Willmar®, Windsor®, Weathershield®

### **Keyed with Euro Profile Cylinder** (for Active Door, Schlage® Keyway Standard, Rekeyable)

1 ½" x 11" Plates, Product Codes 1511, 1531, 1551, 1571, 15A1

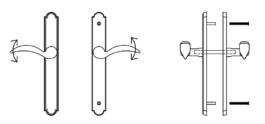


2" x 10" Plates, Product Codes 1521, 1541, 1561, 1581, 15B1

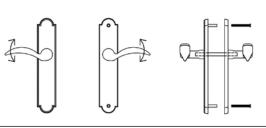


### Non-Keyed, Passage (for Semi-Active Door)

1 ½" x 11" Plates, Product Codes 1512, 1532, 1552, 1572, 15A2

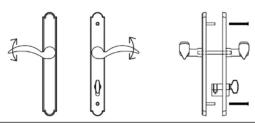


2" x 10" Plates, Product Codes 1522, 1542, 1562, 1582, 15B2

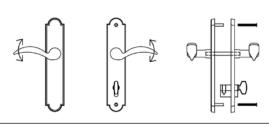


### Non-Keyed, Euro Profile Style Thumbturn Inside (for Active Door)

1 ½" x 11" Plates, Product Codes 1513, 1533, 1553, 1573, 15A3

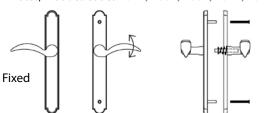


2" x 10" Plates, Product Codes 1523, 1543, 1563, 1583, 15B3

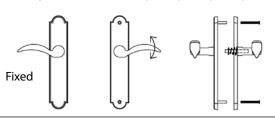


### Non-Keyed, Fixed Handle Outside, Operating Handle Inside (for Semi-Active Door)

1 ½" x 11" Plates, Product Codes 1514, 1534, 1554, 1574, 15A4

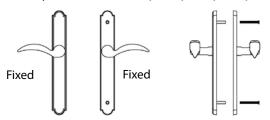


2" x 10" Plates, Product Codes 1524, 1544, 1564, 1584, 15B4

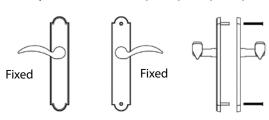


### **Dummy Pair** (for Non-Active Door)

1 ½" x 11" Plates, Product Codes 1515, 1535, 1555, 1575, 15A5



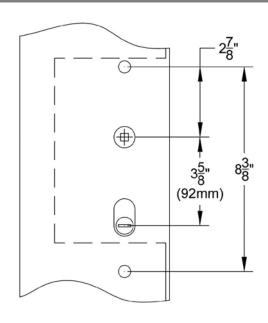
2" x 10" Plates, Product Codes 1525, 1545, 1565, 1585, 15B5



# DOOR CONFIGURATION #6

American Cylinder Hub Below Handle 35/8" Center to Center

ref. Milgard®, Pella®







BRASS PLATES, CONCORD STYLE	Product Code	Lever Style (LH/RH)	Finish	List Price
Sets with 1½" x 11" Plates		See Page 7 for	Polished Brass - Lifetime (US3)	\$194.00
Keyed with American Cylinder (Schlage® Keyway standard, Weiser® Keyway optional, Rekeyable)	1671	Brass & Modern Brass Lever Options.	French Antique (US7)* Oil Rubbed Bronze (US10B) Satin Nickel (US15)	
Non-Keyed Passage	1672		Flat Black (US19)	
Non-Keyed American Style Thumbturn Inside	1673		Pewter (US15A)	
Non-Keyed Fixed Handle Outside, Operating Handle Inside	1674	1	Polished Chrome (US26)	
Dummy Pair	1675	1		
Sets with 2" x 10" Plates				
Keyed with American Cylinder (Schlage® Keyway standard, Weiser® Keyway optional, Rekeyable)	1681			
Non-Keyed Passage	1682			
Non-Keyed American Style Thumbturn Inside	1683		* Unlacquered Brass finish available	
Non-Keyed Fixed Handle Outside, Operating Handle Inside	1684	]	with additional <b>\$18 NET</b> upcharge.	
Dummy Pair	1685	]		

**Handing required.** Key codes may be specified. Fit standard door thickness of 1¾", specify if different. Set includes Plates, Handles and Cylinders (where applicable). Weiser® (WR5) Keyway: Specify by adding "W" to the beginning of Product Code. No upcharge for cylinder substitution. Can be keyed into existing Weiser® system.





BRASS PLATES, MODERN STYLE	Product Code	Lever Style (LH/RH)	Finish	List Price
Sets with 1½" x 11" Plates		See Page 7 for	Satin Brass (US4)	\$194.00
Keyed with American Cylinder	16A1	Brass & Modern Brass Lever	Oil Rubbed Bronze (US10B) Satin Nickel (US15)	
(Schlage® Keyway standard, Weiser® Keyway optional, Rekeyable)		Options.	Flat Black (US19)	
Non-Keyed Passage	16A2		Polished Chrome (US26)	
Non-Keyed American Style Thumbturn Inside	16A3			
Non-Keyed Fixed Handle Outside, Operating Handle Inside	16A4			
Dummy Pair	16A5			
Sets with 2" x 10" Plates				
Keyed with American Cylinder	16B1			
(Schlage® Keyway standard, Weiser® Keyway optional, Rekeyable)				
Non-Keyed Passage	16B2			
Non-Keyed American Style Thumbturn Inside	16B3			
Non-Keyed Fixed Handle Outside, Operating Handle Inside	16B4			
Dummy Pair	16B5			





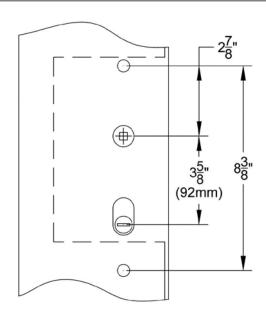
STAINLESS STEEL PLATES, MODERN STYLE	Product Code	Lever Style (LH/RH)	Finish	List Price
Sets with 1½" x 11" Plates		See Page 7 for	Stainless Steel (SS)	\$204.00
Keyed with American Cylinder (Schlage® Keyway standard, Weiser® Keyway optional, Rekeyable)	16A1	Stainless Steel Lever Options.		
Non-Keyed Passage	16A2			
Non-Keyed American Style Thumbturn Inside	16A3			
Non-Keyed Fixed Handle Outside, Operating Handle Inside	16A4			
Dummy Pair	16A5			
Sets with 2" x 10" Plates				
Keyed with American Cylinder (Schlage® Keyway standard, Weiser® Keyway optional, Rekeyable)	16B1			
Non-Keyed Passage	16B2			
Non-Keyed American Style Thumbturn Inside	16B3	-		
Non-Keyed Fixed Handle Outside, Operating Handle Inside	16B4			
Dummy Pair	16B5			

**Handing required.** Key codes may be specified. Fit standard door thickness of 1¾", specify if different. Set includes Plates, Handles and Cylinders (where applicable). Weiser® (WR5) Keyway: Specify by adding "W" to the beginning of Product Code. No upcharge for cylinder substitution. Can be keyed into existing Weiser® system.

# DOOR CONFIGURATION #6

American Cylinder Hub Below Handle 35/8" Center to Center

ref. Milgard®, Pella®







SANDCAST BRONZE PLATES, ARCHED STYLE	Product Code	Lever Style (LH/RH)	Finish	List Price
Sets with 11/2" x 11" Plates		See Page 7 for	Flat Black Bronze (FB)	\$216.00
Keyed with American Cylinder (Schlage® Keyway standard, Weiser® Keyway optional, Rekeyable)	1611	Sandcast Bronze Lever Options.	Medium Bronze (MB) Tumbled White Bronze (TWB)	
Non-Keyed Passage	1612			
Non-Keyed American Style Thumbturn Inside	1613			
Non-Keyed Fixed Handle Outside, Operating Handle Inside	1614			
Dummy Pair	1615			
Sets with 2" x 10" Plates				
Keyed with American Cylinder	1621			
(Schlage® Keyway standard, Weiser® Keyway optional, Rekeyable)				
Non-Keyed Passage	1622			
Non-Keyed American Style Thumbturn Inside	1623			
Non-Keyed Fixed Handle Outside, Operating Handle Inside	1624			
Dummy Pair	1625			

**Handing required.** Key codes may be specified. Fit standard door thickness of 1¾", specify if different. Set includes Plates, Handles and Cylinders (where applicable). Weiser® (WR5) Keyway: Specify by adding "W" to the beginning of Product Code. No upcharge for cylinder substitution. Can be keyed into existing Weiser® system.





SANDCAST BRONZE PLATES, RECTANGULAR STYLE	Product Code	Lever Style (LH/RH)	Finish	List Price
Sets with 1½" x 11" Plates		See Page 7 for Sandcast Bronze	Flat Black Bronze (FB)	\$216.00
Keyed with American Cylinder	1651	Lever Options.	Medium Bronze (MB) Tumbled White Bronze (TWB)	
(Schlage® Keyway standard, Weiser® Keyway optional, Rekeyable)		,	Turribled Write Biorize (TWB)	
Non-Keyed Passage	1652			
Non-Keyed American Style Thumbturn Inside	1653			
Non-Keyed Fixed Handle Outside, Operating Handle Inside	1654			
Dummy Pair	1655			
Sets with 2" x 10" Plates				
Keyed with American Cylinder	1661			
(Schlage® Keyway standard, Weiser® Keyway optional, Rekeyable)				
Non-Keyed Passage	1662			
Non-Keyed American Style Thumbturn Inside	1663			
Non-Keyed Fixed Handle Outside, Operating Handle Inside	1664			
Dummy Pair	1665			




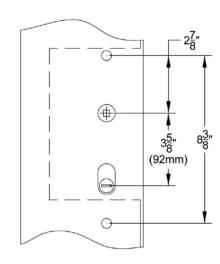


LOST WAX CAST BRONZE PLATES, TUSCANY STYLE	Product Code	Lever Style (LH/RH)	Finish	List Price
Sets with 11/2" x 11" Plates		See Page 7 for Lost	Flat Black Bronze (FB)	\$216.00
Keyed with American Cylinder (Schlage® Keyway standard, Weiser® Keyway optional, Rekeyable)	1631	Wax Cast Bronze Lever Options.	Medium Bronze (MB)	
Non-Keyed Passage	1632			
Non-Keyed American Style Thumbturn Inside	1633	_		
Non-Keyed Fixed Handle Outside, Operating Handle Inside	1634			
Dummy Pair	1635			
Sets with 2" x 10" Plates				
Keyed with American Cylinder (Schlage® Keyway standard, Weiser® Keyway optional, Rekeyable)	1641			
Non-Keyed Passage	1642			
Non-Keyed American Style Thumbturn Inside	1643			
Non-Keyed Fixed Handle Outside, Operating Handle Inside	1644			
Dummy Pair	1645			

**Handing required.** Key codes may be specified. Fit standard door thickness of 1¾", specify if different. Set includes Plates, Handles and Cylinders (where applicable). Weiser® (WR5) Keyway: Specify by adding "W" to the beginning of Product Code. No upcharge for cylinder substitution. Can be keyed into existing Weiser® system.

### Door Configuration #6 American Cylinder Below Handle 3 %" Center to Center





### Keyed Plates with American Cylinder Includes non-keyed, thumbturn inside

### Standard Door Thickness: 15/8"~ 2"

**Standard Components:** 

- Single Cylinder Tailpiece
- 3 ¾" Steel Spindle
- 2" Rosette Screws
- 1 1/2" Rosette Screws for 1 5/8" thick door

### Extended Door Thickness: 2"+~ 23/4"

**Extended Components:** 

- Long Single Cylinder Tailpiece
- 4 1/2" Steel Spindle
- 2 1/2" Rosette Screws
- 2" Rosette Screws for 2" 2 1/8" thick door

Non-Keyed Plates Includes non-keyed passage, fixed handle out/operating handle in, and dummy (uses screws only)

#### Standard Door Thickness: 15/8"~ 2"

**Standard Components:** 

- Thumbturn Tailpiece
- 3 ¾" Steel Spindle (half-spindle for fixed handle out/operating handle in)
- 2" Rosette Screws
- 1 1/2" Rosette Screws for 1 5%" thick door


#### Extended Door Thickness: 2"+~ 234"

**Extended Components:** 

- Long Thumbturn Tailpiece
- 4 1/2" Steel Spindle (half-spindle for fixed handle out/operating handle in)
- 2 1/2" Rosette Screws
- 2" Rosette Screws for 2" 2 1/8" thick door

# CONSTRUCTION KEYING

- Lost ball system.
- Last four pin locations drilled for lost ball application.
- Master key pins used for code variability.
- Construction keys and owner keys sent separately.
- Order by indicating "Construction Keyed, House #\_" next to applicable locks.



- Construction devices used on one or all of last four positions.



- Dimples drilled in plug in this position.

### Charge for Construction Keying - \$3.00 (NET)

• Locks that are both construction keyed and keyed alike in a house group will be charged a total of \$5.00 (NET) per cylinder.

### Charge for Re-Keying - \$2.00 (NET) per Cylinder

• Locks that are keyed to code or keyed alike in a house group will be charged \$2.00 (NET) per cylinder.

### **Keying to Code**

• Order by indicating "Key Code XXXXX" next to applicable locks.

### **Keying Alike**

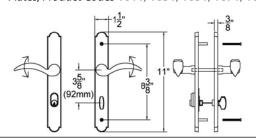
- Order by indicating "Keyed Alike" next to applicable locks if only one keyed alike group is wanted.
- If ordering multiple groups (houses) indicate "Keyed Alike House #\_" next to applicable locks.

Swinging Patio Door Hardware - Set includes Plates, Handles and Cylinders (where applicable)

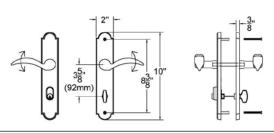
Milgard®, Pella®

### Keyed with American Cylinder (for Active Door, Schlage® Keyway Standard, Weiser® Keyway Optional, Rekeyable)

1 ½" x 11" Plates, Product Codes 1611, 1631, 1651, 1671, 16A1

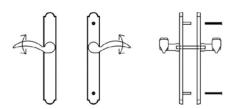


2" x 10" Plates, Product Codes 1621, 1641, 1661, 1681, 16B1

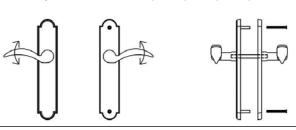


# Non-Keyed, Passage (for Semi-Active Door)

1 ½" x 11" Plates, Product Codes 1612, 1632, 1652, 1672, 16A2

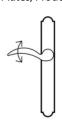


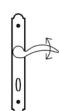
2" x 10" Plates, Product Codes 1622, 1642, 1662, 1682, 16B2

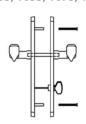


### Non-Keyed, American Style Thumbturn Inside (for Active Door)

1 ½" x 11" Plates, Product Codes 1613, 1633, 1653, 1673, 16A3

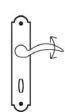


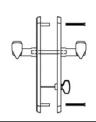




2" x 10" Plates, Product Codes 1623, 1643, 1663, 1683, 16B3

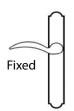


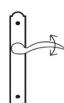


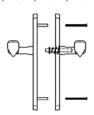


### Non-Keyed, Fixed Handle Outside, Operating Handle Inside (for Semi-Active Door)

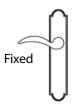
1 ½" x 11" Plates, Product Codes 1614, 1634, 1654, 1674, 16A4

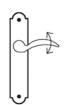


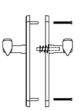




2" x 10" Plates, Product Codes 1624, 1644, 1664, 1684, 16B4

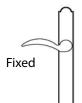


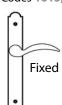


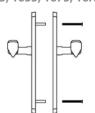


### **Dummy Pair** (for Non-Active Door)

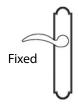
1 ½" x 11" Plates, Product Codes 1615, 1635, 1655, 1675, 16A5



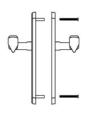




2" x 10" Plates, Product Codes 1625, 1645, 1665, 1685, 16B5



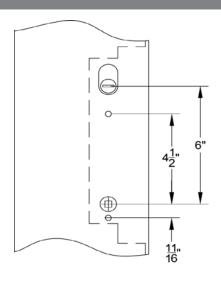




# DOOR CONFIGURATION #7

American Cylinder Hub Above Handle 6" Center to Center

ref. Trillenium® (formerly W&F Manufacturing)







BRASS PLATES, MODERN STYLE	Product Code	Lever Style (LH/RH)	Finish	List Price	
Sets with 2" x 10" Plates		See Page 7 for Brass & Modern	Satin Brass (US4) Oil Rubbed Bronze (US10B)	\$194.00	
Keyed with American Cylinder (Schlage® Keyway standard, Weiser® Keyway optional, Rekeyable)	17B1	Brass Lever Options.	Satin Nickel (US15) Flat Black (US19) Polished Chrome (US26)		
Non-Keyed American Style T-Turn Inside (Patio Function)	17B3				
Dummy Pair	17B5				
Non-Keyed American Style T-Turn Inside, Fixed Handles	17B6				

**Handing required.** Key codes may be specified. Fit standard door thickness of 1¾", specify if different. Set includes Plates, Handles and Cylinders (where applicable). **Weiser**°(WR5) Keyway: Specify by adding "W" to the beginning of Product Code. No upcharge for cylinder substitution. Can be keyed into existing Weiser° system.





STAINLESS STEEL PLATES, MODERN STYLE	Product Code	Lever Style (LH/RH)	Finish	List Price
Sets with 2" x 10" Plates		See Page 7 for	Stainless Steel (SS)	\$204.00
Keyed with American Cylinder (Schlage® Keyway standard, Weiser® Keyway optional, Rekeyable)	17B1	Brass & Modern Brass Lever Options.		
Non-Keyed American Style T-Turn Inside (Patio Function)	17B3			
Dummy Pair	17B5			
Non-Keyed American Style T-Turn Inside, Fixed Handles	17B6			





SANDCAST BRONZE PLATES, ARCHED STYLE	Product Code	Lever Style (LH/RH)	Finish	List Price
Sets with 2" x 10" Plates		See Page 7 for Sandcast Bronze	Flat Black Bronze (FB)	\$216.00
Keyed with American Cylinder (Schlage® Keyway standard, Weiser® Keyway optional, Rekeyable)	1721	Lever Options.	Medium Bronze (MB) Tumbled White Bronze (TWB)	
Non-Keyed American Style T-Turn Inside (Patio Function)	1723			
Dummy Pair	1725			
Non-Keyed American Style T-Turn Inside, Fixed Handles	1726			





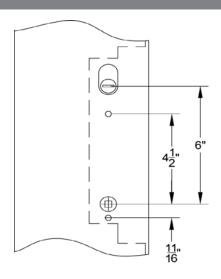
SANDCAST BRONZE PLATES, RECTANGULAR STYLE	Product Code	Lever Style (LH/RH)	Finish	List Price
Sets with 2" x 10" Plates		See Page 7 for	Flat Black Bronze (FB)	\$216.00
Keyed with American Cylinder (Schlage® Keyway standard, Weiser® Keyway optional, Rekeyable)	1761	Sandcast Bronze Lever Options.	Medium Bronze (MB) Tumbled White Bronze (TWB)	
Non-Keyed American Style T-Turn Inside (Patio Function)	1763			
Dummy Pair	1765			
Non-Keyed American Style T-Turn Inside, Fixed Handles	1766			

45 **emtek.com** 800.356.2741

# DOOR CONFIGURATION #7

American Cylinder Hub Above Handle 6" Center to Center

ref. Trillenium® (formerly W&F Manufacturing)



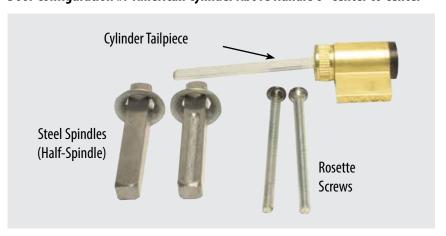


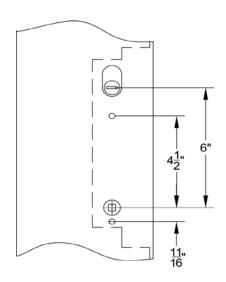


LOST WAX CAST BRONZE PLATES, TUSCANY STYLE	Product Code	Lever Style (LH/RH)	Finish	List Price
Sets with 2" x 10" Plates		See Page 7 for	Flat Black Bronze (FB)	\$216.00
Keyed with American Cylinder (Schlage® Keyway standard, Weiser® Keyway optional, Rekeyable)	1741	Lost Wax Cast Bronze Lever Options.	Medium Bronze (MB)	
Non-Keyed American Style T-Turn Inside (Patio Function)	1743			
Dummy Pair	1745			
Non-Keyed American Style T-Turn Inside, Fixed Handles	1746			

**Handing required.** Key codes may be specified. Fit standard door thickness of 1¾", specify if different. Set includes Plates, Handles and Cylinders (where applicable). **Weiser**°(WR5) Keyway: Specify by adding "W" to the beginning of Product Code. No upcharge for cylinder substitution. Can be keyed into existing Weiser° system.

## Door Configuration #7 American Cylinder Above Handle 6" Center to Center





### Keyed Plates with American Cylinder Includes non-keyed, thumbturn inside

### Standard Door Thickness: 15/8"~ 2"

**Standard Components:** 

- Single Cylinder Tailpiece
- 2" Steel Spindles (Half-spindle)
- 2" Rosette Screws for 1 5%" 1 34" thick door
- 2 1/2" Rosette Screws for 1 3/4" 2" thick door

### Extended Door Thickness: 2"+~ 234"

**Extended Components:** 

- Long Single Cylinder Tailpiece
- 2" Steel Spindles (Half-spindle)
- 2 1/2" Rosette Screws 2" 2 1/4" think door
- 3" Rosette Screws for 2 1/4" 2 3/4" thick door

Non-Keyed Plates Includes non-keyed passage, fixed handle out/operating handle in, & dummy (uses screws only)

### Standard Door Thickness: 15/8"~ 2"

Standard Components:

- Thumbturn Tailpiece
- 2" Steel Spindles (Half-spindle. No spindle for fixed handles)
- 2" Rosette Screws for 1 %" 1 34" thick door
- 2 1/2" Rosette Screws for 1 3/4" 2" thick door

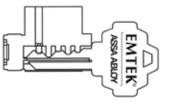
### Extended Door Thickness: 2"+~ 234"

**Extended Components:** 

- Long Thumbturn Tailpiece
- 2" Steel Spindles (Half-spindle. No spindle for fixed handles)
- 2 1/2" Rosette Screws 2" 2 1/4" think door
- 3" Rosette Screws for 2 1/4" 2 3/4" thick door

# CONSTRUCTION KEYING

- · Lost ball system.
- · Last four pin locations drilled for lost ball application.
- Master key pins used for code variability.
- · Construction keys and owner keys sent separately.
- Order by indicating "Construction Keyed, House #\_" next to applicable locks.



- Construction devices used on one or all of last four positions.



- Dimples drilled in plug in this position.

### Charge for Construction Keying - \$3.00 (NET)

• Locks that are both construction keyed and keyed alike in a house group will be charged a total of \$5.00 (NET) per cylinder.

### Charge for Re-Keying - \$2.00 (NET) per Cylinder

· Locks that are keyed to code or keyed alike in a house group will be charged \$2.00 (NET) per cylinder.

### **Keying to Code**

• Order by indicating "Key Code XXXXX" next to applicable locks.

### **Keying Alike**

- Order by indicating "Keyed Alike" next to applicable locks if only one keyed alike group is wanted.
- If ordering multiple groups (houses) indicate "**Keyed Alike House #**\_" next to applicable locks.

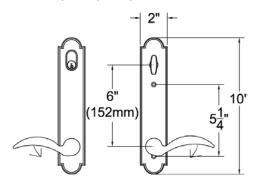
47 emtek.com 800.356.2741

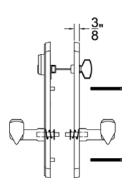
Swinging Patio Door Hardware - Set includes Plates, Handles and Cylinders (where applicable)

Trillenium® (formerly W&F Manufacturing)

### Keyed with American Cylinder (for Active Door, Schlage® Keyway Standard, Weiser® Keyway Optional, Rekeyable)

2" x 10" Plates, Product Codes 1721, 1741,1761, 17B1

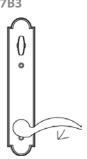


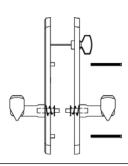


### Non-Keyed, American Style T-Turn Inside (Active Door)

2" x 10" Plates, Product Codes 1723, 1743, 1763, 17B3

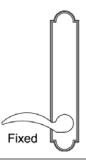




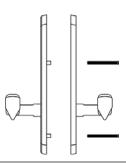


### **Dummy Pair** (for Non-Active Door)

2" x 10" Plates, Product Codes 1725, 1745, 1765, 17B5







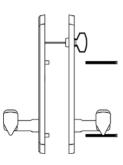


### Non-Keyed, Fixed Handles, American Style T-Turn Inside (for Semi-Active Door)

2" x 10" Plates, Product Codes 1726, 1746, 1766, 17B6







PRODUCT CODE	PAGE	1242	17	1375	20	1533	35	1671	38	14B2	27
1111	10	1243	17	1381	20	1534	35	1672	38	14B3	27
	10	1244	17	1382	20	1535	35	1673	38	14B4	27
1112		1245	17	1383	20	1541	35	1674	38	14B5	27
1113	10	1251	17	1384	20	1542	35	1675	38	15A1	33
1114	10	1252	17	1385	20	1543	35	1681	38	15A2	33
1115	10	1253	17	1411	28	1544	35	1682	38	15A3	33
1121	10	1254	17	1412	28	1545	35	1683	38	15A4	33
1122	10	1255	17	1413	28	1551	35	1684	38	15A5	33
1123	10	1261	17	1414	28	1552	35	1685	38	15B1	33
1124	10	1262	17	1415	28	1553	35	1721	45	15B2	33
1125	10	1263	17	1421	28	1554	35	1723	45	15B3	33
1131	11	1264	17	1422	28	1555	35	1725	45	15B4	33
1132	11	1265	17	1423	28	1561	35	1726	45	15B5	33
1133	11	1271	14	1424	28	1562	35	1741	46	16A1	39
1134	11	1272	14	1425	28	1563	35	1743	46	16A2	39
1135	11	1273	14	1431	29	1564	35	1745	46	16A3	39
1141	11	1274	14	1432	29	1565	35	1746	46	16A4	39
1142	11	1275	14	1433	29	1571	32	1761	45	16A5	39
1143	11	1281	14	1434	29	1572	32	1763	45	16B1	39
1144	11	1282	14	1435	29	1573	32	1765	45	16B2	39
1145	11	1283	14	1441	29	1574	32	1766	45	16B3	39
1151	11	1284	14	1442	29	1575	32	11A1	9	16B4	39
1152	11	1285	14	1443	29	1581	32	11A2	9	16B5	39
1153	11	1311	22	1444	29	1582	32	11A3	9	17B1	44,45
1154	11	1312	22	1445	29	1583	32	11A4	9	17B3	44,45
1155	11	1313	22	1451	29	1584	32	11A5	9	17B4	44,45
1161	11	1314	22	1452	29	1585	32	11B1	9	17B5	44,45
1162	11	1315	22	1453	29	1611	40	11B2	9		, -
1163	11	1321	22	1454	29	1612	40	11B3	9	•	
1164	11	1322	22	1455	29	1613	40	11B4	9	•	
1165	11	1323	22	1461	29	1614	40	11B5	9	•	
1171	8	1324	22	1462	29	1615	40	12A1	15	* * * *	
1172	8	1325	22	1463	29	1621	40	12A2	15	•	
1173	8	1331	23	1464	29	1622	40	12A3	15	•	
1174	8	1332	23	1465	29	1623	40	12A4	15		
1175	8	1333	23	1471	26	1624	40	12A5	15	*	
1181	8	1334	23	1472	26	1625	40	12B1	15	•	
1182	8	1335	23	1473	26	1631	41	12B2	15	•	
1183	8	1341	23	1474	26	1632	41	12B3	15	•	
1184	8	1342	23	1475	26	1633	41	12B4	15	•	
1185	8	1343	23	1481	26	1634	41	12B5	15	:	
1211	16	1344	23	1482	26	1635	41	13A1	21		
1212	16	1345	23	1483	26	1641	41	13A2	21	•	
1213	16	1351	23	1484	26	1642	41	13A3	21	•	
1214	16	1352	23	1485	26	1643	41	13A4	21	•	
1215	16	1353	23	1511	34	1644	41	13A5	21	•	
1221	16	1354	23	1512	34	1645	41	13B1	21	•	
1222	16	1355	23	1513	34	1651	41	13B2	21	* * * * * * * * * * * * * * * * * * *	
1223	16	1361	23	1514	34	1652	41	13B3	21	•	
1224	16	1362	23	1515	34	1653	41	13B4	21	•	
1225	16	1363	23	1521	34	1654	41	13B5	21	•	
1231	17	1364	23	1522	34	1655	41	14A1	27	•	
1232	17	1365	23	1523	34	1661	41	14A2	27	•	
1233	17	1371	20	1524	34	1662	41	14A3	27	•	
1234	17	1372	20	1525	34	1663	41	14A4	27		
1235	17	1373	20	1531	35	1664	41	14A5	27		
1241	17	1374	20	1532	35	1665	41	14B1	27		

Multi Point Lock Irim Order Form	ACCU# EMIEK
Order Placed By	Date ASSA ABLOY
Billing Information	Shipping Address
Company Name	Company Name
Address	Address
City State, Zip	City State, Zip
Telephone	Telephone
PO#	Note

QTY	Configuration	Product Code	Lever Style	Handing (LH/RH)	Finish	Price

### **EMTEK Products, Inc.**

www.emtek.com

15250 E Stafford Street
City of Industry, CA 91744
Tel: 800-356-2741 626-961-0413
Fax: 800-577-5771 626-336-2812

Please Fax Order Form to (800) 577-5771 or Email to <a href="mailto:orders@emtek.com">orders@emtek.com</a>

**LIFETIME LIMITED WARRANTY** 

Subject to the terms and conditions of this warranty, Emtek Products, Inc. ("Company") extends a lifetime limited warranty to the original consumer user ("Original User") of our product ("Product") against defects in material and workmanship, as long as the Original User occupies the residential premises upon which the Product was originally installed.

This warranty only applies to the Original User of the Products. This warranty is not transferable. This warranty applies to all products sold on or after April 2, 2012.

**Original User:** The Original User will return the defective Product to the Company, free and clear of all liens and encumbrances, transportation prepaid, accompanied by a statement of defects and proof of purchase.

What Emtek will do: Upon return of the defective Product to Emtek, Emtek's sole obligation, at its option, is to either repair or replace the Product, or refund the original purchase price in exchange for the Product.

THE COMPANY MAKES NO OTHER WARRANTY OTHER THAN AS EXPRESSLY STATED HEREIN, AND ALL IMPLIED WARRANTIES, INCLUDING ANY WARRANTY OF MERCHANTABILITY OR FITNESS FOR A PARTICULAR PURPOSE, ARE HEREBY EXCLUDED.

THE COMPANY'S MAXIMUM LIABILITY HEREUNDER IS LIMITED TO THE PURCHASE PRICE OF THE PRODUCT. IN NO EVENT SHALL THE COMPANY BE LIABLE FOR ANY CONSEQUENTIAL, INDIRECT, INCIDENTAL OR SPECIAL AND/OR PUNITIVE DAMAGES OF ANY NATURE ARISING FROM THE SALE OR USE OF THE PRODUCT, WHETHER BASED ON CONTRACT, WARRANTY, TORT, STRICT LIABILITY, PATENT INFRINGEMENT, OR OTHERWISE, EVEN IF ADVISED OF THE POSSIBILITY OF SUCH DAMAGES. Some local laws do not allow the exclusion or limitation of incidental or consequential damages, so the above exclusion or limitation may not apply to you. This warranty gives specific legal rights and a buyer may also have other rights which may vary from state to state.

WHAT IS NOT COVERED: THE FOLLOWING COSTS, EXPENSES AND DAMAGES ARE NOT COVERED BY THE PROVISIONS OF THIS LIMITED WARRANTY:

(I) LABOR COSTS INCLUDING, BUT NOT LIMITED TO, SUCH COSTS AS THE REMOVAL AND REINSTALLATION OF PRODUCT; AND (II) SHIPPING AND FREIGHT EXPENSES REQUIRED TO RETURN PRODUCT TO EMTEK.

THE PROVISIONS OF THIS WARRANTY DO NOT APPLY TO PRODUCTS: (I) USED IN COMMERCIAL APPLICATIONS; (II) USED IN COMMON AREA APPLICATIONS; (III) USED FOR PURPOSES FOR WHICH THEY ARE NOT DESIGNED OR INTENDED; (IV) WHICH HAVE BEEN SUBJECTED TO ALTERATION, ABUSE, MISUSE, NEGLIGENCE OR ACCIDENT; (V) WHICH HAVE BEEN IMPROPERLY STORED, INSTALLED, MAINTAINED OR OPERATED; (VI) WHICH HAVE BEEN USED IN VIOLATION OF WRITTEN INSTRUCTIONS PROVIDED BY EMTEK; (VII) WHICH HAVE BEEN SUBJECTED TO IMPROPER TEMPERATURE, HUMIDITY OR OTHER ENVIRONMENTAL CONDITIONS; OR (VIII) WHICH, BASED ON EMTEK'S EXAMINATION, DO NOT DISCLOSE TO EMTEK'S SATISFACTION NON-CONFORMANCE TO THE WARRANTY. Additionally, this warranty DOES NOT COVER scratches, abrasions, or deterioration due to the use of paints, solvents or other chemicals.

**Finish Warranty:** Polished Brass-Lifetime finish carries a lifetime limited finish warranty. There is no finish warranty on Deep Burgundy, Medium Bronze Patina, Silver Patina, Flat Black Patina, Tumbled White Bronze, and Unlacquered Brass finishes. All other finishes carry a five year finish warranty.

Warranty claims: For warranty service and shipping instructions contact customer service at:

EMTEK Products, Inc. 15250 E. Stafford Street City of Industry, CA 91744 Tel: (626) 961-0413 ASSA ABLOY is the global leader in door opening solutions, dedicated to satisfying end-user needs for security, safety and convenience



EMTEK Products, Inc. 15250 E. Stafford Street City of Industry • CA 91744 Tel: 800-356-2741 • 626-961-0413

Fax: 800-356-2741 • 626-961-0413 Fax: 800-577-5771 • 626-336-2812

emtek.com





## follow us on

facebook.com/EmtekAssaAbloy
youtube.com/user/EMTEKproducts

twitter.com/emtek\_assaabloy

pinterest.com/emtekassaabloy