

# Paper Towel/Roll & Multi Function Dispensers

238



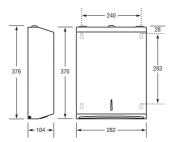
Code	ML 725 SS & ML 725 W
------	----------------------

Material ML 725 SS: #304 Stainless Steel (Shown)

ML 725 W: Cold Rolled Steel Finish/Specify ML 725 SS: Satin Stainless Steel ML 725 W: White Powder Coat

Mounting Surface Mount Concealed Fix **Features** Unit fitted with tumbler lock Front View Paper Indicator

**Dispenser Options** 450 C-fold paper towels 600 Multi-fold paper towels



#### **Paper Towel Dispenser**



		V. I	_	っ゠	ΛВ
Cod	le	W.	_ /	23	AR
			_		

Material #304 Stainless Steel **Finish** Satin Stainless Steel Mounting Surface Mount Concealed Fix **Features** Unit fitted with tumbler lock Side View Paper Indicator

Rounded Fascia

**Dispenser Options** 

450 C-fold paper towels 600 Multi-fold paper towels **←** 125 →





#### Code ML 726 SS & ML 726 W

Material ML 726 SS: #304 Stainless Steel (Shown)

ML 726 W: Cold Rolled Steel ML 726 SS: Satin Stainless Steel

Finish/Specify ML 726 W: White Powder Coat

Mounting Surface Mount Concealed Fix **Features** Unit fitted with tumbler lock Front View Paper Indicator **Dispenser Options** 250 C-fold paper towels

300 Multi-fold paper towels

# **Paper Towel Dispenser**



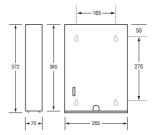
#### Code ML 727 SS & ML 727 W

Material ML 727 SS: #304 Stainless Steel (Shown)

ML 727 W: Cold Rolled Steel Finish/Specify ML 727 SS: Satin Stainless Steel ML 727 W: White Powder Coat Mounting Surface Mount Concealed Fix **Features** Unit fitted with tumbler lock

Front View Paper Indicator Dispenser

300 Interleaved ultra slim paper towels



**←** 104 **→** 

#### Paper Towel Dispenser



#### Code ML 4093 SS & ML 4093 W

Material ML 4093 SS: #304 Stainless Steel (Shown)

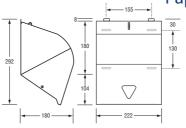
ML 4093 W: Cold Rolled Steel ML 4093 SS: Satin Stainless Steel

Finish/Specify ML 4093 W: White Powder Coat

Mounting Surface Mount Concealed Fix **Features** Front View Paper Indicator Capacity

Suits standard size commercial roll towels

up to 190mm Wide x 90m Long



MI 275 S

## Paper Towel Roll Dispenser



#### Code ML 275 S & ML 275 BSM

Material #304 Stainless Steel **Finish** Polished Stainless Steel Mounting Surface Mount Concealed Fix

**Features** Dispenses Facial Tissues or Hygienic Gloves Polished smooth edges

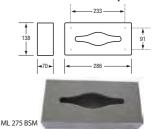
Facial Tissues: 300 single ply or 150 double ply Capacity Gloves: Subject to supplier availability

Specify ML 275 S: Recessed ML 275 BSM: Surface Mount

**Wall Opening** ML 275 S: 267mmW x 133mmH x 64mmD

The photographs and line drawings of the products in this catalogue are representational only. Metlam Australia Pty Ltd reserves the right to, and from time to time, make changes and improvements in design and dimensions.

## Multi Function Dispenser



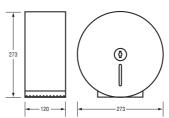


# **Jumbo Toilet Roll Dispensers**



#### Code ML 841 Material #304 Stainless Steel **Finish** Satin Stainless Steel Mounting Surface Mount Concealed Fix **Features** Unit fitted with security lock Capacity Standard Roll up to 108mm Wide Sheet

## Jumbo Toilet Roll Dispenser





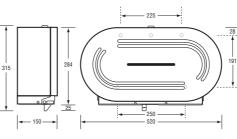
Code	ML 841 DBL	
Material	#304 Stainless Steel	
Einich	Satin Stainless Steel	

x 300m Long

Mounting **Surface Mount** Concealed Fix

Fitted with tumbler lock **Features** 2 x Standard Rolls up to Capacity

108mm Wide Sheet x 300m Long





**Double Jumbo Toilet Roll Dispenser** 

#### Code ML 842

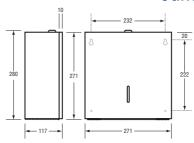
Material #304 Stainless Steel **Finish** Satin Stainless Steel

Mounting Surface Mount Concealed Fix **Features** Unit fitted with tumbler lock

Capacity Standard Roll up to 108mm Wide Sheet

x 300m Long

## Jumbo Toilet Roll Dispenser





#### Code ML 843

Material Cold Rolled Steel, 3.0mm Thick

**Finish Grey Powder Coat** 

Mounting Surface Mount Concealed Fix **Features** Unit fitted with tumbler lock Integrated paper roll holder

Swing down hinged front panel

**Security Mounting** Concealed Mount internal fixing security

flanges help eliminate ingress/retention of foreign materials

Standard Roll up to 108mm Wide Sheet Capacity

x 300m Long

## Heavy Duty Jumbo Toilet Roll Dispenser



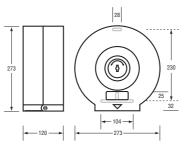
#### Code ML 862

Material **Heavy Duty ABS Finish** White Cover Plate with Grey Holder Mounting Surface Mount Concealed Fix **Features** Unit fitted with security lock

Capacity Standard Roll up to 108mm Wide Sheet

x 300m Long

## **Jumbo Toilet Roll Dispenser**





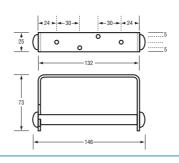
The photographs and line drawings of the products in this catalogue are representational only. Metlam Australia Pty Ltd reserves the right to, and from time to time, make changes and improvements in design and dimensions



# **Toilet Roll Holders**



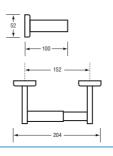
ML 113 & ML 513
ML 113: #304 Stainless Steel
ML 513: Aluminium
ML 113: Satin Stainless Steel
ML 513: Brushed Aluminium
Surface Mount Visible Fix
Holds one standard toilet roll



## Single Toilet Roll Holder



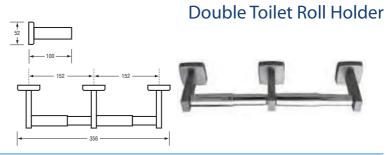
Code	ML 255 S & ML 255 B
Material	#304 Stainless Steel Mounts,
	Chrome Plated ABS Roller
Finish/Specify	ML 255 S: Satin Stainless Steel (Shown)
	ML 255 B: Polished Stainless Steel
Mounting	Surface Mount Concealed Fix
Capacity	Holds one standard toilet roll



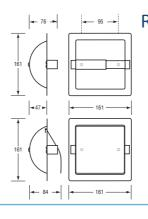
## Single Toilet Roll Holder



Code	ML 256 S & ML 256 B
Material	#304 Stainless Steel Mounts,
	Chrome Plated ABS Rollers
Finish/Specify	ML 256 S: Satin Stainless Steel (Shown)
	ML 256 B: Polished Stainless Steel
Mounting	Surface Mount Concealed Fix
Capacity	Holds two standard toilet rolls

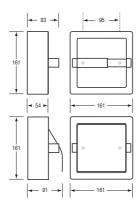


Code	ML 260 & ML 261 Series
Material	#304 Stainless Steel Body, 0.8mm Thickness Chrome Plated Die Cast Zamak Brackets & Chrome Plated ABS Roller
Finish/Specify	ML 260 S: Satin SS Without Hood (Shown) ML 260 B: Polished SS Without Hood ML 261 S: Satin SS With Hood ML 261 B: Polished SS With Hood
Mounting Capacity Wall Opening	Recess Mount Visible Fix Holds one standard toilet roll 140mmW x 140mmH x 51mmD



# Recessed Single Toilet Roll Holder

Code	ML 260 SM & ML 261 SM Series
Material	#304 Stainless Steel Body, 0.8mm Thickness
	Chrome Plated Die Cast Zamak Brackets &
	Chrome Plated ABS Roller
Finish/Specify	ML 260 SM S: Satin SS Without Hood
	ML 260 SM B: Polished SS Without Hood
	ML 261 SM S: Satin SS With Hood (Shown)
	ML 261 SM B: Polished SS With Hood
Mounting	Surface Mount Visible Fix
Capacity	Holds one standard toilet roll



## Single Toilet Roll Holder



The photographs and line drawings of the products in this catalogue are representational only.

Metlam Australia Pty Ltd reserves the right to, and from time to time, make changes and improvements in design and dimensions.



# **Stainless Steel Soap Dispensers**

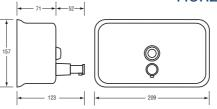


#### Code ML 600 & ML 600 W

Material #304 Stainless Steel, 0.8mm Thick Finish/Specify ML 600: Satin Stainless Steel (Shown) ML 600 W: White Powder Coat Mounting Surface Mount Concealed Fix Capacity 1.2L **Features** 

Pump action soap dispenser valve Impact resistant liquid level indicator Lockable hinged lid (key provided)

#### Horizontal Soap Dispenser



—77 **→ 4** 52 **►** 



#### ML 602 AR Code

Material #304 Stainless Steel, 0.8mm Thick **Finish** Satin Stainless Steel Mounting Surface Mount Concealed Fix Capacity 1.21 **Features** 

Pump action soap dispenser valve Impact resistant liquid level indicator Lockable hinged lid (key provided)

Rounded fascia

### Ellipse Soap Dispenser



#### Code ML 603

Material #304 Stainless Steel, 0.8mm Thick **Finish** Satin Stainless Steel

Mounting Surface Mount Concealed Fix

Capacity 1.2L

**Features** Pump action soap dispenser valve Impact resistant liquid level indicator

Lockable hinged lid (key provided)





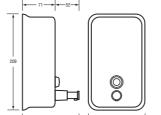
#### Code ML 605 & ML 605 W

Material #304 Stainless Steel, 0.8mm Thick Finish/Specify ML 605: Satin Stainless Steel (Shown) ML 605 W: White Powder Coat

Mounting Surface Mount Concealed Fix

Capacity 1.2L

**Features** Pump action soap dispenser valve Impact resistant liquid level indicator Lockable hinged lid (key provided)



#### **Vertical Soap Dispenser**



#### Code **ML 640 AS**

Material #304 Stainless Steel **Finish** Satin Stainless Steel Mounting **Recess Mount Concealed Fix** 

Capacity 1.2L

**Features** Pump action soap dispenser valve Impact resistant liquid level indicator

Unit fitted with tumbler lock

**Wall Opening** 235mmW x 125mmH x 105mmD



#### Code **ML 641 AS**

Material #304 Stainless Steel **Finish** Satin Stainless Steel Mounting **Recess Mount Concealed Fix** 

Capacity 1.2L

**Features** Pump action soap dispenser valve

Impact resistant liquid level indicator Unit fitted with tumbler lock

**Wall Opening** 125mmW x 235mmH x 105mmD

The photographs and line drawings of the products in this catalogue are representational only. Metlam Australia Pty Ltd reserves the right to, and from time to time, make changes and improvements in design and dimensions

**Recessed Vertical Soap Dispenser** 





# **Stainless Steel Soap Dispensers**



Code	ML 600 BS
Material	#304 Stainless Steel, 0.8mm Thick Body, Black ABS Pump Button
Finish	Satin Stainless Steel
Mounting	Surface Mount Concealed Fix

Capacity 1.2L

**Features** 

**Features** Pump action soap dispenser valve Impact resistant liquid level indicator

Lockable hinged lid (key provided)



Horizontal Soap Dispenser

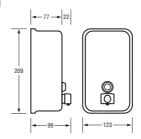
Code	ML 602 BS
Material	#304 Stainless Steel, 0.8mm Thick Body,
	Black ABS Pump Button
Finish	Satin Stainless Steel
Mounting	Surface Mount Concealed Fix
Capacity	1.2L

Pump action soap dispenser valve Impact resistant liquid level indicator Lockable hinged lid (key provided)

Lockable hinged lid (key provided)

Lockable hinged lid (key provided)

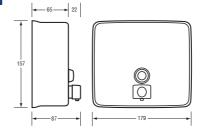
Rounded fascia



## Ellipse Soap Dispenser



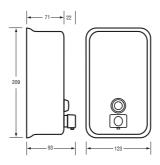
Code	ML 603 BS
Material	#304 Stainless Steel, 0.8mm Thick Body, Black ABS Pump Button
Finish	Satin Stainless Steel
Mounting	Surface Mount Concealed Fix
Capacity	1.2L
Features	Pump action soap dispenser valve
	Impact resistant liquid level indicator



## **Square Soap Dispenser**



Code	ML 605 BS
Material	#304 Stainless Steel, 0.8mm Thick Body, Black ABS Pump Button
Finish	Satin Stainless Steel
Mounting	Surface Mount Concealed Fix
Capacity	1.2L
Features	Pump action soap dispenser valve Impact resistant liquid level indicator



## **Vertical Soap Dispenser**

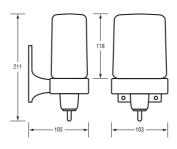




# **ABS Soap Dispensers & Air Freshener**



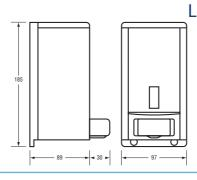
Code	ML 610
Material	Die Cast Holder & Bracket, ABS Valve, PE Reservoir
Finish	Bright Chrome Bracket & Holder, Translucent White PE Reservoir
Mounting	Surface Mount Visible Fix
Features	Push Up soap dispenser valve Removable easy fill Soap Reservoir
Capacity	700mL



## Push Up Soap Dispenser

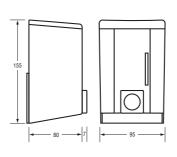


Code	ML 635
Material Finish Mounting Features	ABS Body & Push Pump Buff Surface Mount Concealed Fix Pump action soap dispenser valve Liquid level indicator window
Capacity	Lockable Filler Cap (key provided) 475mL



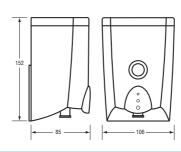


Code	ML 655
Material Finish Mounting Features	ABS Body & Push Pump White Surface Mount Concealed Fix Pump action soap dispenser valve
Capacity	Liquid level indicator window 600mL





Code	ML 663 W
Material Finish Mounting Features Capacity	ABS Body & Push Pump White Surface Mount Concealed Fix Pump action soap dispenser valve Liquid level indicator window 600mL



## Soap Dispenser



Code	ML 230 AD
Material Finish	ABS Body White
Mounting	Surface Mount Concealed Fix
Features	Auto Operation - Programmable for spray Start-Stop
	Powered by two D Cell Batteries (not included

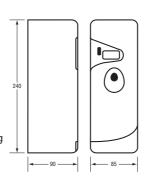
Powered by two D Cell Batteries (not included) providing approx 36,000 spray cycles or one

year usage

LCD Display reads number of sprays, clock setting

Security lock on cover (key provided) 900mL Replaceable Aerosol (not included)

The photographs and line drawings of the products in this catalogue are representational only. Metlam Australia Pty Ltd reserves the right to, and from time to time, make changes and improvements in design and dimensions.







Section 1 - 13

Capacity



## **Sturt Series - Die Cast Zinc Bathroom Accessories**



Code ML 5818/ML 5824/ML 5830 Series

**Material** Die Cast Zinc Mount Brackets, 19mmØ Steel Rail

Finishes Bright Chrome (CP)
White Powder Coat (W)

**Mounting** Surface Mount Concealed Fix (kit included)

Standoff 55mm

**Specify** ML **5818 CP** or ML **5818 W**:530mmW x 475mm C to C

**ML 5824 CP** or **ML 5824 W**:690mmW x 663mm C to C **ML 5830 CP** or **ML 5830 W**:845mmW x 790mm C to C

Sturt Single Towel Rail



Code ML 5824 D CP & ML 5824 D W

Material Die Cast Zinc Mount Brackets, 19mmØ Steel Rails

Finish/Specify ML 5824 D CP: Bright Chrome ML 5824 D W: White Powder Coat

Mounting Surface Mount Concealed Fix (kit included)

**Standoff** 48mm with 40mm between

Overall Size 685mmW x 55mmH x 108mmD - 635mm C to C

Sturt Double Towel Rail



Code ML 5856 CP & ML 5856 W

Material Die Cast Zinc Mount Brackets, ABS Roller

**Finish/Specify** ML 5856 CP: Bright Chrome

ML 5856 W: White Powder Coat

 Mounting
 Surface Mount Concealed Fix (kit included)

 Overall Size
 250mmW x 55mmH x 78mmD - 185mm C to C

**Capacity** Holds one standard toilet roll

Sturt Single Toilet Roll Holder



Code ML 5860 CP & ML 5860 W

Material Die Cast Zinc Mount Bracket, 10mmØ Steel Ring

Finish/Specify ML 5860 CP: Bright Chrome ML 5860 W: White Powder Coat

**Mounting** Surface Mount Concealed Fix (kit included)

Overall Size 160mmH x 78mmD Ring Size 150mmØ Overall

Standoff 60mm

**Sturt Towel Ring** 



Code ML 5859 CP & ML 5859 W

Material Die Cast Zinc

**Finish/Specify** ML 5859 CP: Bright Chrome

ML 5859 W: White Powder Coat

Mounting Surface Mount Concealed Fix (kit included)

Overall Size 125mmW x 55mmH x 96mmD

Sturt Soap Dish



Code ML 5891 CP & ML 5891 W

Material Die Cast Zinc Mount Brackets, 6mm Thick Safety Glass

Finish/Specify ML 5891 CP: Bright Chrome ML 5891 W: White Powder Coat

 Mounting
 Surface Mount Concealed Fix (kit included)

 Overall Size
 Shelf:585mmW x 55mmH x 106mmD - 525mm Cto C

Glass: 500mmW x 6mmT x 97mmD

Sturt Glass Shelf



The photographs and line drawings of the products in this catalogue are representational only.

Metlam Australia Pty Ltd reserves the right to, and from time to time, make changes and improvements in design and dimensions