

Automated System for Customs Data

PROGRAMME PRESENTATION



Presentation of ASYCUDA

- ☐ History and Concept
- □ Current Achievements
- □ Producing trade statistics



History

- □ Born in ECOWAS in early eighties
- □ Statistical package that has become World #1 Customs system
- 85 countries, 19 languages



SYDONIA - ASYCUDA - SIDUNEA

2004 – ASYCUDAW *orld*, or *version 4*, is using the latest wireless and internet technologies. First implementation of ASYCUDAWorld system (Moldova)

1994 - ASYCUDA + + or version 3 is launched, ASYCUDA networks are used worldwide.

Eighty four countries are using ASYCUDA++ daily

1984 - Local area ASYCUDA version 2 networks are installed in many countries

1981 ASYCUDA program started in UNCTAD ASYCUDA *version 1* is installed in three countries



CUSTOMS MODERNIZATION PROJECT

To reform and modernize the Customs Administrations, aligning the legal framework, their organization and procedures to international standards and best practice, and ensuring their expected role in a modern market economy

IT Component

To modernize the Customs IT infrastructure and build egovernment facilities for information and interaction with the
trade community, including electronic filing of declarations

ASYCUDA provides the core software and related expertise to create an efficient and effective environment for the management of Customs operations



Overall objectives

☐ Fiscal & Statistic

Accurate calculation of duties & taxes [Integrated Tariff, Value,...]

Monitoring of payments [Deferred, cash, ...]

Timely and accurate statistics [Trade balances, ...]

☐ Enforcement & Security

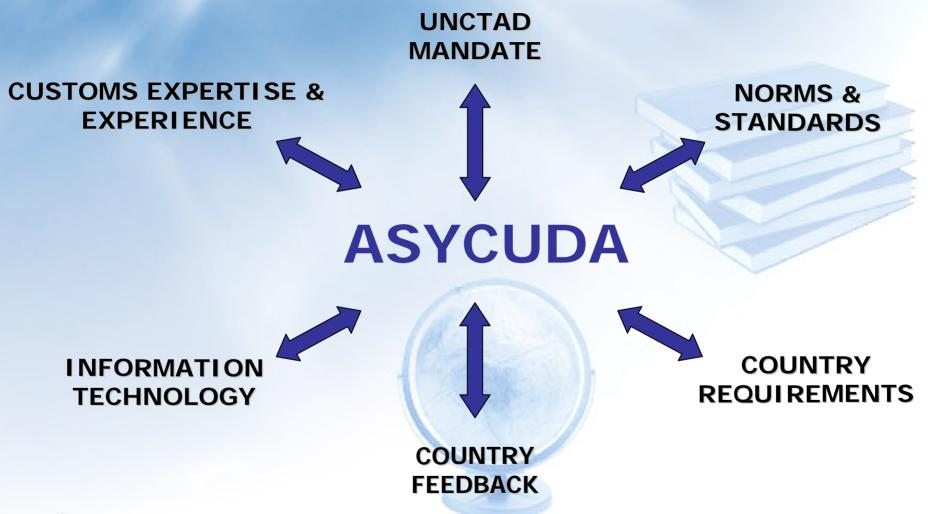
Cargo control [manifest-declaration crosscheck, warehouse,...]
Risk management [risk-assessment, selectivity, shipment targeting...]
Container security initiative [risk prevention]

□ Trade Facilitation

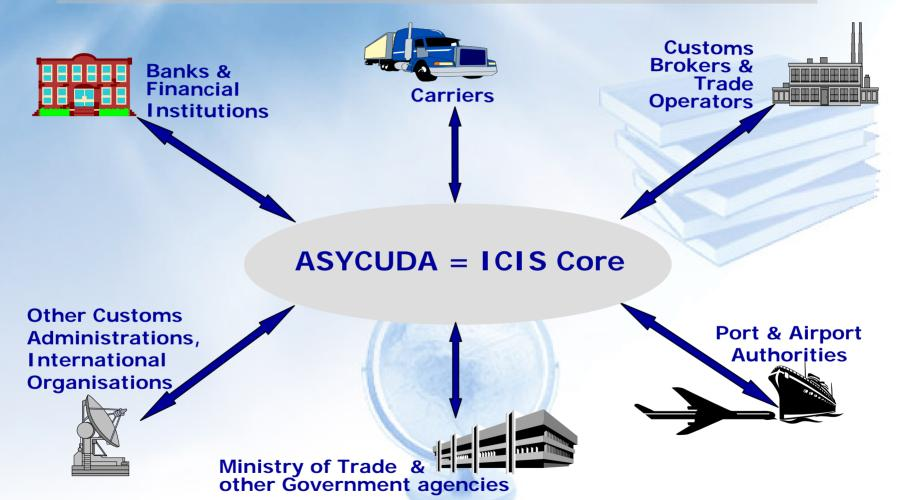
Direct Trader Input
Norms and standards [KYOTO, HS Tariff, ISO, WCO, UN/EDIFACT ...]
Uniform application of Customs law



ASYCUDA DEVELOPMENT



Integrated Customs Information System (ICIS)

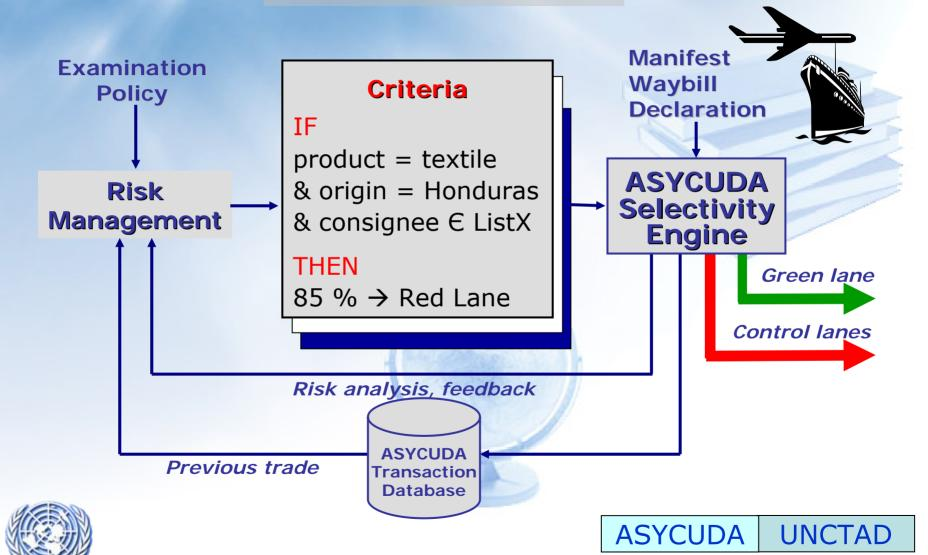




ASYCUDA Covers the Full Clearance Process



Risk Management



Secure revenue collection

Assessed Duties Declaration **Cash Immediate Payment** Processing **Electronic Payment Pre-Payments Account Credit Payment Account Guaranteed Duties Transit Bonds Monitoring** Individual Guarantees **Global Guarantees**

Secure transit

and warehousing

Notification of Payment

ASYCUDA Accounts and Payments Engine

Goods release and exit




UNCTAD

BANK

National Transit Monitoring

Customs office Border Entry

Goods arrival
T1 Document
Processed
Message
generated





Inland or Border exit Customs Office

Transit written off Guarantee released



Programme Presentation

□Concept

QCurrent Achievements

□Future



A Worldwide implementation

America & Caribbean

Barbados
Belize
Bolivia
Colombia
Curacao
Haiti
Honduras
Nicaragua
Salvador
St Lucia
Venezuela

Asia Pacific Bangladesh Fiji I.R. Iran Jordan Lebanon **Maldives** Mongolia Nepal **New Caledonia Papua New Guinea Philippines** Samoa Sri Lanka Yemen

Europe

Albania
Armenia
Bosnia Herzegovina
Estonia
Georgia
Latvia
Lithuania
Macedonia
Moldova
Romania
Slovakia



ASYCUDA

UNCTAD

ASYCUDA IN AFRICA

Benin,

Botswana

Burundi

Burkina Faso

Cameroon

Capo Verde

Chad

Comoros

Congo

Congo DR

Ethiopia

Gabon COUNTRIES OPER

Gambia

Guinea,

Guinea Bissau

Madagascar

Malawi

Mauritania

Namibia

Niger

Nigeria

Rwanda

Sao Tome

Sudan

Tanzania

Togo

Zambia

Zimbabwe\SYCUDA

UNCTAD




ASYCUDA Achievements

⇒ Since 1982

- ✓ More than 80 countries using ASYCUDA to clear goods
- ✓ Implementation of norms and standards: WCO SAD ISO
- Customs administration capacity building
- √ Foundation of an international group of 100 experts
- ✓ Development of the ASYCUDA software products







ASYCUDA in the world

Countries	Import* CIF (m \$)	Export* FOB (m \$)	Customs sites	ASYCUDA C. sites
84	241,077	229,479	1,936	1,345

ASYCUDA	Trained
Computers	Users
21,900	31,700

	Geographic
Declarations (yearly)	Coverage
15,131,000	69%



Programme Presentation

- ☐ History and Concept
- □ Current Achievements
- □ Producing trade statistics



With ASYCUDA statistical data are produced from Customs declarations

- Direct output from declaration processing
- Complete and immediate data disposal
- No additional workload for Customs staff





ASYCUDA Statistical challenge

Find the correct balance between the necessary requirements for

Customs control Trade simplification Production of statistical data

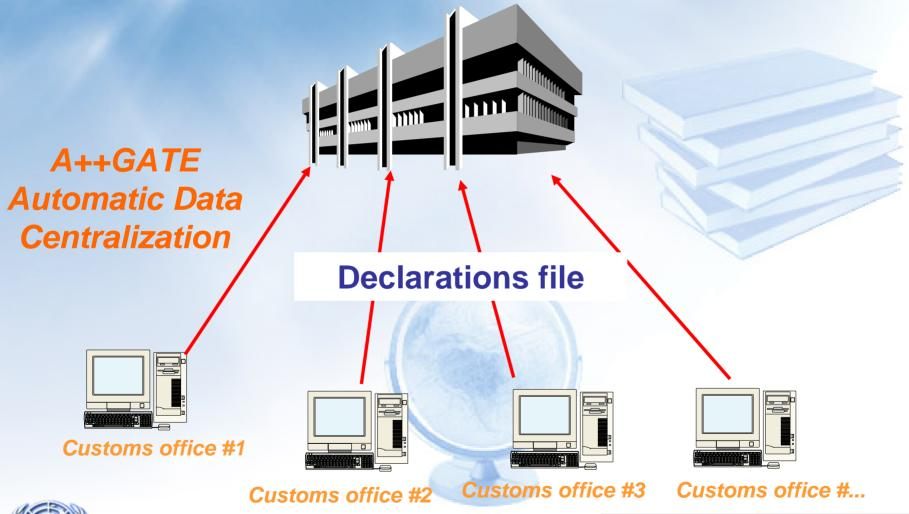


The customs Computerized system produces data that is

Standardized
Controlled
Detailed
Complete
Timely available




Creation of the Customs National Database





Data transfer at National level



Which data to transfer?

How to transfer the data?

When to transfer the data?



Presentation of Data available in ASYCUDA

ASYCUDA Standard reports
User defined printouts
Development Platform
EUROTRACE Interface
SQL queries



Ministry of Finance Customs Headquarters	3					ASYCUD	A ++
			BASE - Countrie				
			alance (General 01/09/2004 to 0				
					printed on	01/11/2004 1	0:48
		IMP ORT			EXPORT		
Commodity code	Quantity (kilos)	Value (Swiss Francs)	Statistical Units	Quantity (kilos)	Value (Swiss Francs)	Statistical Units	SU Code
Country: DE Germany							
01011000 01	0.00	0.00	0	200.00	3040.00	24	PCE
01011010 00	400.00	100000.00	48	0.00	0.00	0	
01039100 00	1000.00	10000.00	10	0.00	0.00	0	
01060000 00 Total chapter 01	570.00 1970.00	34865.00 144865.00	144	0.00 200.00	0.00 3040.00	0	
			 +				+-
02011000 00 02042300 00	5.00 1070.00	8229.00 31430.97	0	200.00	3040.00 0.00	0	
02072600 00	40.00	40.00	0	0.00	0.00	0	
Total chapter 02	1115.00	39699.97		200.00	3040.00	ľ	
03022100 00	400.00	40.00	0	100.00	3040.00	0	+-
03037500 00	850.00	27540.32	l ol	0.00	0.00	0	
Total chapter 03	1250.00	27580.32		100.00	3040.00		Ι,
./ 06021000 00	230.00	4216.13] 23	0.00	0.00	1 0	/
Total chapter 06	230.00	4216.13	"	0.00	0.00		
97050000 00	230.00	4216.13	0	0.00	0.00	0	T^{T}
Total chapter 97	230.00	4216.13		0.00	0.00		
Total country	9854.00	343870.88		1140.00	30400.00	Exp/Imp Rat	io %
Balance	8714.00	313470.88				18.841	
Grand Total	9854.00	343870.88		1140.00	30400.00	Exp/Imp Rat	rio 2

•

±

ECONOMIC DATABASE - by country Date from 01/09/2004 to 02/11/2004

printed on 02/11/2004 11:49

	Values in Swiss Franc	Net weight (kilograms)	Duties & Taxes Paid
BE Belgium	100000.00	400.00	26250.00
R Brazil	100000.00	400.00	37500.00
CA Canada	40.00	40.00	10.00
E Germany	78377.30	3200.00	13125.00
)K Denmark	40.00	40.00	10.00
)Z Algeria	9000.00	900.00	0.00
IR Eritrea	9000.00	900.00	0.00
IS Spain	9040.00	940.00	10.00
FI Finland	9000.00	900.00	0.00
TR France	45576.00	3910.00	2300.00
B United Kingdom	18000.00	1800.00	0.00
FT Guatemala	9000.00	900.00	0.00
ID Indonesia	40.00	40.00	10.00
E Ireland	40.00	40.00	10.00
IS Iceland	20.00	20.00	5.00
IT Italy	40.00	400.00	10.00
CH Cambodia	20.00	200.00	5.00
T Lithuania	20.00	20.00	5.00
.V Latvia	40.00	40.00	10.00
MA Morocco	40.00	40.00	10.00
IR Mauritania	40.00	40.00	10.00
Muritius	20.00	20.00	5.00
IO Norway	40.00	40.00	10.00
Œ Reunion	18020.00	1820.00	5.00
RU Russian Federation	9000.00	900.00	0.00
5E Sweden	50000.00	200.00	18750.00
SN Senegal	50000.00	20.00	18750.00
CC Turks and Caicos Islands	81000.00	8100.00	0.00
FZ United Republic of Tanzania	9000.00	900.00	0.00
JA Ukraine	10508.00	240.00	2005.00
JS United States	7600.00	200.00	3862.65
JS Samoa	20.00	20.00	5.00

ASYCUDA Project Activities

- ⇒ Technical Assistance/Advice
 - ✓ Elaboration of Implementation Strategy
 - ✓ Assessment review
 - ✓ System implementation [prototype, piloting ...]
- ⇒ Training of National Teams
 - ✓ System functionality
 - Technology
 - ✓ Development of system extensions
 - √ Train-the-trainers
- System Extensions
 - ✓ Specific developments
 - ✓ Test & validation
- Project review



www.asycuda.org asycuda@unctad.org

THANK YOU FOR YOUR ATTENTION

