Barn, Sliding and Folding Hardware

Table of Contents	Page
Wall Mount Slide	2
Stainless Steel Barn	3
Designer Barn Hardware	4
USA Barn Hardware	5
Round Rail Barn Hdwe	6
Barn Handles	7
Sliding Door Hardware	8
Pocket Hardware	9
Soft Close & parts	10
Barn Door Exterior	11
Sliding Door Accessories	12
Pocket Door Locks	13
Bifold Hardware	14
Mult-Fold Hardware	15














Wall Mount Sliding Door Hardware

Wall Mounted Sliding Door Hardware is ideally suited for applications where it is cost prohibitive or structurally impossible to install a pocket door. Installation is relatively straight forward and can be performed with minimal expertise. The track system can be covered and trimmed out by the installer to match other doors or millwork in the project. Note: See www.bbwood.com for installation instructions.





Single Wall Mount Sliding Door

Converging Wall Mount Sliding Doors

200WM SERIES: Minimum Door Thickness: 1-1/8" Maximum Door Weight: 300 lbs. per door.



The 200WM is a commercial grade wall mounted sliding door hardware system designed to carry heavy doors. The 200WM Hardware Set features heavy-duty extruded aluminum I-beam track, heavy-duty track mounting brackets and strong four wheel adjustable hangers with machine turned ball bearing wheels. 11-13 gauge zinc dichromate plated steel parts. Brackets (2006) should align with wall studs. End brackets within 8" of end of track. Fascia is an option in Bronze or Satin.

Kits Include: Track, hangers, guides, brackets and end stops





Stocked in two sizes. Track can be cut on the job for smaller openings. Call for quote on track up to 16'. Hangers are available separately when two doors are used in one opening.

Item	Door Size
200WM72	One 3'0" Door
200WM96	One 4'0" Door
Extra pr 2020	Add for 1 pair
Option: Fascia 8'	Bronze w/Caps
Option: Fascia 8'	Satin No Caps

2610 SERIES:

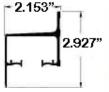
Door Thickness: 1" to 1-3/4" Max Weight per Door: Zinc125 lb; Bronze 200 lbs.



The 2610 is a commercial grade wall mounted sliding door hardware set designed for fast installation. Precision extruded aluminum box track features a built in fascia that hides the sliding hardware from view. Strong 3-wheel hangers are completely adjustable Bronze series

has ball bearing wheels for doors up to 200 lbs. Zinc series for doors up to 125 lbs. Bronze features an extruded architectural grade dark bronze anodized track.

Kits Include: Track, hangers, guides, end caps & end stops











Guides

Stocked in two sizes. Track can be cut on the job for smaller openings. Call for quote on track up to 16'. Hangers are available separately when two doors are used in one opening.

	<u> </u>
Zinc - 125 lb	Door Size
2610F72	One 3'0" Door
2610F96	One 4'0" Door
Bronze -200 lb	Door Size
2610FB72	One 3'0" Door
2610FB96	One 4'0" Door
Extra pr 1125	Add for 1 pair
Extra #12	Add for 1 each
Extra #2030	Add for 1 each

Soft-Close see pg. 10

2610 Zinc: 1120 Hangers BRZ: 1125 Hangers

Stainless Steel Wall Mount Hardware - For 6' & 8' Openings



FSS: Flat Rail for 1-5/16" to 1-3/8" Doors

Max. loading weight: 220 lbs

Kit Includes:

2 - Stick Strap in 304 Stainless Steel Rail, Mounting Brackets and Screws

- 1 Left & Right Rail Stop
- 2 Anti-jump Block
- 1 Floor Center Guide for Wood Door

Options: FSS-Splice Kit, FSS.Track with brackets.

TM/FM: Round Rail for 1-1/4" to 2-5/8" Doors

Kit Includes:

2 - Top Mount or strap in 304 Stainless Steel Rail & Mounting Brackets; 2 - End Stopsl Floor Center Guide & Spanner Tool Set

Options: TM-FM-Splice Kit, TM-FM.Rail kit with brackets.



TM100



TM200



TM300



FM100



FM200



FM300

3

Designer Flat Track Barn Door Hardware: 6'6"

For interior use with wood doors ranging from 1-3/8" to 1-3/4" thick.

MFS5-6 Kit: Max loading weight 110 lbs.

- 2 Hook Sliding Door 5" Roller, Steel Black
- 1 Flat Rail (78-3/4" with 5 mounting brackets)
- 2 Rail Stop
- 2 Anti-Jump Block
- 1 Plastic Floor Center Guide (for wooden doors)
- Max. loading weight: 110 lbs.
- Fits 32" and 36" openings.
- For bypassing doors, purchase two (2) of this MFS5-6 kit, along with five (5) MFS23

MFS3-6 Kit: Max. loading weight: 220 lbs

- 2 Hook Carrier 2-3/4" Wheel
- 1 Rail 78-3/4" Long with 5 Mounting Brackets
- 2 Rail Stops
- 2 Anti-jump Blocks
- 1 Plastic Floor Center Guide for Wood Door





See store.bbwood.com for more colors including White, Oil Rubbed Bronze, Satin Nickel & more

Designer Flat Track: Accessories

MFS23 Steel Bypass Door Bracket, Black

For a complete bypass set for a 6' kit you must purchase 5 bypass brackets and two sets of MFS3-6 or MFS5-6. Includes:

- 2 Hex Screws w/ Washers
- 1 Hex Bolt w/ Washers & Nut

MFS24 Soft-Close Mechanism, Black

1 MFS24 will do a soft open and close on 1 track. Includes:

Store.bbwood.com

- 2 Soft Close Mechanism (L & R)
- 2 Actuator

For soft open and soft close purchase 2-kits.



MFS19 Steel Rail Connector, Black

Includes:

- 1 Connector
- 4 Flat Head Screws 1/4-20 Thread


Flat Track USA Barn Door Hardware - 4', 6' & 8'

For interior use with wood doors ranging from 1-3/8" to 1-3/4" thick.

The wheels are made up of high density PVC for a quieter and smoother rolling door. The rails and brackets are made out of sturdy extruded aluminum, making them light weight but strong. The aluminum has a powder-coated black finish, Rated for 250 lbs.



- Made in the USA
- Powder coated Black components
- 3" & 5" diameter PVC wheel
- Kits include Aluminum rails, hangers, stops, guide, and all fasteners
- Interior Use Only



RSB-6 package of hardware

Kits sold for 4', 6', and 8' openings. Rail Connector is available to double your opening size.



Sold in kits or as components - see store.bbwood.com

Gap between the wall and the door: 1-15/16" minus door thickness.

5

Round Rail Barn Hardware - for up to 250 lb. Doors

Black, Oil Rubbed Bronze and Satin Nickel

Includes: 2 Roller Straps; 1 Center Guide; 1 Left &1 Right Stop; Wall Brackets (every 16"); 2 Track Button End Stops; 1 Tap

Stock

Stock - Hand Forged













Note: Spade & Fleur-de-Lis have a hammered finish. Sold in Black and ORB.

Round Stick Square Stick 2.75"W x 6.67"H 2.9"W x 6.8"H

4.12"W x 6.17"H

Hook 2.5"W x 7.75"H

Spade 3" W x 10.5"H

Fleur-de-Lis 3.25"W x 11.75"H

See store.bbwood.com for all designs





6



Diamond 2.625"W x 8.625"H



Geo 3"W x 6.5"H



Pulley 2"W x 4.86"



Stick 2.5"W x 6.67"H



Three Point 4.5"W x 5.5"H



V 8 5.38"W x 7.25"H

Kits sold for 4', 6', and 8' openings. Rail Connector is available to double your opening size.



Gap between the wall and the door: 2-1/2" minus door thickness.

Options



Roller Center Guide:

For doors with rough surfaces, Constructed of heavy duty black polymer

RT.1000



Ball Track End Stop: 1-1/2"

Priced per pair. RT.BALL

Splice Kit

RT.SPLICE







Bi-Parting Center Door Stop: RT.DD402

info@bbwood.com Store.bbwood.com

Wall Mount Handles

HF series is hand forged. Available in Black, Satin Nickel, Oil Rubbed Bronze and Rust.



P399 Pictured



HF901 OAH 8-7/8" OAW 1-7/8" Proj 1-5/8"



HF902 OAH 6-3/4" OAW 1-7/8" Proj 2"



HF903 OAH 8-5/8" OAW 1-3/4" Proj 1-5/8"



HF904 OAH 8-5/8" OAW 12-1/2" Proj 2-1/4"



HF905 OAH: 10" OAW: 1-7/8" Proj.: 1-1/2"



HF906 OAH: 11" OAW: 2-3/4" Proj.: 1-1/2"



HF907 OAH: 8-3/4" OAW: 1-5/8" Proj.: 1-1/4"



HF908 OAH: 8-1/2" OAW: 1-7/8" Proj.: 1-1/2"



HF909 OAH: 8-7/8" OAW: 1-7/8" Proj.: 1-1/2"

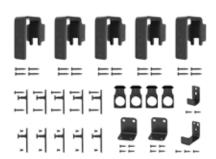


HF910 OAH: 8-5/8" OAW: 1-13/16" Proj.: 1-1/2"



P399 OAH: 13" OAW: 3-1/2" Proj: 3"

Round Rail Bypass Kit



To be used with Round Rail Rolling Door Hardware Black, Satin Nickel or ORB Finish Includes:

- 5 Rail Brackets w/long screws
- 5 Rail Brackets w/short screws
- 4 Steel Door Stoppers
- 1 Wall Mounted Guide
- 1 Floor Mounted Guide
- 2 Stop Slots

Model: RT.Bypass

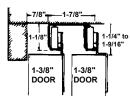
For bypass application, 1 kit and 2 rolling door kits are required

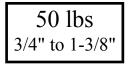
Sliding Door Hardware (parts see page 10)

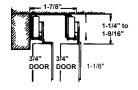
Bypass Door Hardware - No Fascia For doors to 50 lbs each. 3/4" or 1-3/8" thick doors. Finished Opg. Height = Door + 1-3/4"

Description	Steel Track (Gold)	Alum Track
For Two 2'0" Doors	1166-48	2200-48
For Two 2'6" Doors	1166-60	2200-60
For Two 3'0" Doors	1166-72	2200-72
For Four 2'0" Doors	1166-96-4	2200-96-4



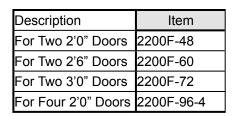






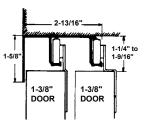
Bypass Door Hardware - Aluminum Track with Fascia

2200F For doors to 75 lbs each, 1-3/8" thick Includes 2228 hangers & Brass 3/4" pulls. Finished Opg. Height = Door + 1-3/4"









75 lbs 1-3/8"

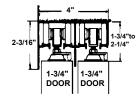
134F For doors to 125 lbs each, 1-3/4" thick Includes 1120 hangers & Brass 2-1/8" pulls Finished Opg. Height = Door + 2-3/8"

Description	Item
For Two 2'0" Doors	134F-48
For Two 2'6" Doors	134F-60
For Two 3'0" Doors	134F-72
For Four 2'0" Doors	134F-96-4





125 lbs 1-3/4"



Upgrade to 200 lbs order 1125 hangers (pg 10)

Upgrade to Soft-Close order 4 - 1060 (pg 10)

Bypass Door Hardware Sets - Alum Track No Fascia

Sets include 2 pc track, 2 pr. hangers, Dr. Guide, wrench and screws.

BP150 Set: Doors to 150 lbs each. 13/8" to 1-3/4" thick.

BP250 Set: Doors to 250 lbs each. 13/8" to 1-3/4" thick.

Finished Opg. Height = Door + 2-5/8"

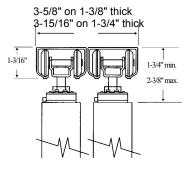
For additional sizes see page 10 for parts

Description	150 Lbs.	250 Lbs.
For Two 2'0" Doors	BP150-4	BP250-4
For Two 2'6" Doors	BP150-5	BP250-5
For Two 3'0" Doors	BP150-6	BP250-6
For Two 4'0" Doors	BP150-8	BP250-8

Flush pulls not included. Meets ANSI A156.14 type D8731

150 or 250 lbs 1-3/8" to 1-3/4"

Upgrade to Soft-Close order 4 - 6320 (pg 10)



8

Pocket Door Hardware (parts see page 10)

Sets include 1 peice of track, 1 pr. plates and hangers, 1- PD250-74 pocket dr. Guide, wrench and screws.

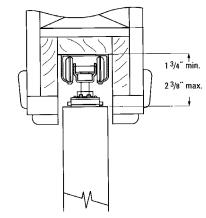
PD150 Set: Doors to 150 lbs each. 13/8" to 1-3/4" thick. **PD250 Set:** Doors to 250 lbs each. 13/8" to 1-3/4" thick.

R.O. height add 4-1/2" to door height

For additional sizes see page 10 for parts

Description	150 Lbs.	250 Lbs.
For 2'0" Door	PD150-4	PD250-4
For 2'6" Door	PD150-5	PD250-5
For 3'0" Door	PD150-6	PD250-6
For 4'0" Door	PD150-8	PD250-8

Meets ANSI A156.14 type D8681



Upgrade to Soft-Close 6320 - page 10

Pocket Door Frame Kits: 1530 & 1560

Packaged for 3/0 door width and marked for cutting to smaller widths 2x4 units for 1"to 1-3/8" doors to 125 lbs. Rough Opg.= Door Ht+4-1/2" 2x6 units for 1" to 3" thick doors to 200 lbs. Rough Opg.= Door Ht.+5"



Height	2x4 Stud	2x6 Stud
6'8"	153068	15603068
7'0"	153070	15603070
8'0"	153080	15603080
9'0"	153090	15603090

1555 Converging Door Kit (Dbl Door Units) 1575 Adaptor for 1-3/4" Doors for 2x4 units pr 1125 to upgrade 2x4 units to 200 lbs. Pair 1550 Pocket Door Guide

Upgrade 1530 to 200 lbs order pr. 1125 (page 10).

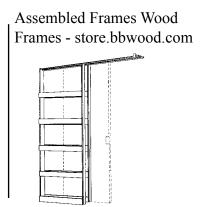
Soft-Close order 1060 (page 10)

Bypass Frame Kit 1562: see store.bbwood.com

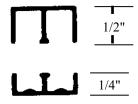
Designed to carry 2 solid bypassing doors in a standard 2 x 6 wall or steel framed stud wall. The 1562 allows architects and designers to specify large room dividing openings with minimum wall obstruction for "clean and open" living spaces.

MAX DOOR WEIGHT: 200lbs. DOOR WIDTHS: 18", 24", 30", 36" MAX DOOR HEIGHT: 108" DOOR THICKNESS: 1-3/8"

MIN WALL STRUCTURE THICKNESS: 5-1/2"



PVC SLIDING DOOR TRACK - Sold as pair of top and bottom track-Tan Color



Lengths: 48", 72", 96" M14: for 1/4" panels M12: for 1/2" panels M34: for 3/4" panels

Soft Close Mechanisms



The 6320 Kit contains a single soft-close actuator. Purchase with our Assembled Wood Pocket Door frame, our BP150 or PD150 hardware kits. Order two kits for each track if you want soft open and soft close. Includes PD250-HDW hangers (not pictured above).

The 1060 Kit contains a single soft-close actuator for use on 100 Johnson track. For single direction soft door operation, the 1060 must be used in combination with a 1125 Door Hanger. For bidirectional soft door operation two (2) 1060's are required.

The 1062 Soft-Close Kit contains the hardware necessary to make 1-door panel soft-close and soft-open when installed in a Johnson 100 series track profile.

The 1060SOFT Soft-Close Retrofit Kit is designed to quickly convert existing 1500 Series Pocket Door Frames to single direction soft-close door operation.

Item	Max Dr Wt	Application	Use With
			Johnson 1560, 1562. For 1500, 2610, 134F order one
1060	200	1 Direction	additional 1125 hanger per door.
1060SOFT	200	1 Direction	Johnson 1500, 1560, 1562, 2610, 134F.
6320-88	88	1 Direction	Pocket BP150, BP250, Track only BP250N-01
6320-132	132	1 Direction	Pocket BP150, BP250, Track only BP250N-01

Sliding Track and Parts

PARTS
PD150N-HDW Pocket 125 lb w/2- hangers, guide, wrench
PD250N-HDW Pocket 250 lb w/2- hangers, guide, wrench
BP250N-01 Aluminum Track (4' to 16')
BP150N-HDW Bypass 125 lb w/2- hangers, guide, wrench
BP250N-HDW Bypass 250 lb w/2- hangers, guide, wrench
BP150-41 Hanger Sold per pair
BP150-71 Floor Guide - adjustable for 3/4" to 1-3/8" doors. Size 4-5/8" 1-1/2" x 3/4" high.
BP150-73 Nylon Floor Guide - Sold in pairs.
BP250-71 Floor Guide - adjustable for 1-3/8" to 1-3/4"
BP250-77 Center Stop - for BP250 track.
BP75-76 Double pocket door center stop
PD250-71 Bottom Guide adjustable for pocket door frame
PD250-72 Pocket Guide for 1-3/4" door
PD250-74 Pocket Guide - Provides 3/4" vertical adjustment for 1-3/8" door. Size 31/4" x 7/16" x 11/4" High.
PD250-77 Bumper Stop
TR250 Track Spacer for BP250 track
1120 -Hangers (for 134F & 1560 series) Sold per pair
1125 - Hangers 200 lb (for 134F & 1560 series) Sold per pair
2054 Pull for Multi-Pass applications Sold per Set
2136 - Carpet Riser .62" High
2216 or 2238 - Hangers (for 1166 - 2200 series) List each
2228 - Hangers (for 2200F series) Sold per pair
2312 (PD75) - Universal hanger for "V" track 7/8" diam. Wheel
2802 - Hangers (for 2850 pocket series) Sold per pair

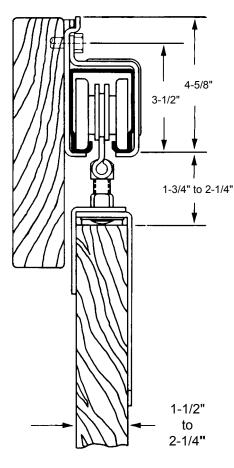
Bypass and Pocket Parts

More parts shown on store.bbwood.com

050	BP150-41	BP2054
	BP150-71	2136
sold each	BP150-73	2216 1/16" Offset
	BP250-71	2238 3/8" Offset
	BP250-77	2228 3/8" Offset
	BP75-76 PD250-72	2228
	PD250-74 PD250-76 Stop	2802
	1120 1125	2312
		II .

Store.bbwood.com

Exterior Barn Door Hardware - for doors up to 400 lbs.



Bolts furnished for doors up to 1-3/4" thick

Recommended spacing for brackets is 24"

Brackets for metal buildings see store.bbwood.com



and greater **BD120**



Track: 8' to 12' BD301



BD32LB



Hangers (pair)



Side Bracket BD1-301



End Cap BD301EC Use with bracket



Splice Bracket BD1L-301



Ceiling Bracket BD3L-301



Double Side Bracket BD5-301



Door Holder/Stop **BD65** Max Dr Width 2-1/4"



Stake Holder **BD67** 7-3/4"w x 2-1/2"h



Center Stop BD78* *Close-Out





Guide - up to 1-3/4" **BD79**



Stay Roll BD92 For 1-1/2" to 2-1/2" drs



Stay Roll **BD95** For 1-1/4" to 2-5/8" drs



Stay Roll **BD96** For 1" to 3-3/4" drs



Stay Roll- 6" lag BD98* *Close-Out



Sliding Latch Zinc. Accepts a padlock. **BD124**



Sliding Bolt Latch, doubles as pull. Reversible. **BD125**



Door Pull - 7-7/8" Zinc

BD208

SLIDING & POCKET DOOR ACCESSORIES

FLUSH PULLS



P218 1" Diam. Fits 3/4" hole



P221: 2-7/16" Diam Fits 2-1/8" hole



P223: 1-5/16" x 3-9/16"



1-5/16" x 3-1/8"



P227: 1-3/4" x 3-5/8"





P221SQ 2-1/2" x 2-1/2"



P2276 1-3/4" x 6"



P2277 2" x 7"



P22710 2" x 10"



P22157 2-7/8" x 7-1/4"



P22167 2-1/2" x 7-1/2"

EDGE PULL - P230

P230



	FINISH
605	Bright Brass
609	Antique Brass
612	Satin Bronze
613	Oil Rub Bronze
619	Satin Nickel
620	Pewter
622	Black
625	Bright Chrome
626	Satin Chrome

3/4" x 3-7/8"

POCKET DOOR BOLT - P42

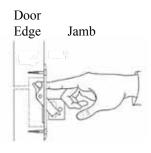
OA 3-1/16" x 1-5/32" Strike: 1" x 3/4" Depth of Mortise: 5/8"

P42

- Ideal for single or pairs of doors to provide privacy function.
- Emergency release of bolt is accomplished by drilling a small hole in the door (grommet provided). A thin object inserted into the hole will push the rocker back to the unlocked positon. Mounted on the jamb side of a pocket door. It works like a rocker switch. When pushed in, the other half pops out, physically preventing the door from returning into its pocket. A strike is provided to protect the jamb.

Store.bbwood.com

	FINISH
605	Bright Brass
609	Antique Brass
613	Oil Rub Bronze
619	Satin Nickel
620	Pewter
622	Black
625	Bright Chrome
626	Satin Chrome



SLIDING & POCKET DOOR LOCKS

POCKET DOOR LOCKS







PDL101* Privacy

Door cut out 1-3/4" deep x 2-1/4" high *Fits doors 1-1/8" to 1-1/2"

	FINISH
605	Bright Brass
609	Antique Brass
613	Oil Rub Brz
716	Aged Bronze
619	Satin Nickel
620	Pewter
622	Black
625	Bright Chrome
626	Satin Chrome

*For 1-3/4" specify PDL101-134



PDL2101 Passage



PDL2102 Privacy

Door cut out 1-3/4" deep x 3-1/8" high Fits doors 1-3/8" to1-3/4".

Available in finishes: Polished Brass (605), Antique Brass (US7), Oil-Rub-Brz (613), Satin Nickel (619), Pewter (620), Flat Black (622), Polished Chrome (625) & Satin Steel

MORTISE POCKET DOOR LOCKS







PDL211 Modern

Polished Brass; Oil Rub Bronze; Satin Nickel; Pewter; Polished Chrome, Medium Bronze, Tumbled White Bronze Polished Brass; Satin Brass; French Antique; Oil Rubbed Bronze; Polished Nickel (618); Satin Nickel; Pewter; Flat Black; Polished Chrome

PDL2103	PDL2113	Keyed	
PDL2104	PDL2114	Passage	
PDL2105	PDL2115	Privacy	store.bbwood.com
PDL2106	PDL2116	Dummy	

Specify thickness of door on Keyed and Privacy. Plate thickness 1/16". Dummy set will accept latch from keyed and privacy. Requires 3-7/8" deep mortise pocket in stile. Keylocks cannot be keyed to other Emtek keyways.

POCKET DOOR LOCK







P1521 Privacy/Passage: 1-3/8" thick doors

- Uses 2-1/8" Bore & 2-3/8" backset like swinging doors
- Automatic latching when shut
- All units fully reversible
- Ideal for double door pockets. A "P1521" is used in one door, matching "P21" dummy pulls in the other. Edge pulls are recommended.

;

*Antique Brass is a close-out

BIFOLD HARDWARE

1825-60

1825-72

1825-96

1825 SERIES: 1-1/8" to 1-3/4" doors to 35 lbs. each (7/16" pivot hole). Finish Height = Door Ht+1-3/4"

2-Door Sets Finish opg size 2xDr width + 9/16"

Item #	
1825-24	For openings to 24"
1825-30	For openings to 30"
1825-32	For openings to 32"
1825-36	For openings to 36"

4-Door Sets Finish opg size 4xDr width + 11/16" Item # 1825-48 For openings to 48"

For openings to 60"

For openings to 72" For openings to 96"

اللغ	Ц
	Door Height + 1-3/4" 🔔
	Д

BF-50 SERIES - 1" to 1-3/4"

Item	
BF5024	For openings to 24"
BF5030	For openings to 30"
BF5036	For openings to 36"
BF5048	For openings to 48" - 4-DR
BF5060	For openings to 60" - 4-DR
BF5072	For openings to 72" - 4-DR

BF-125 SERIES-1" to 1-3/4"

Item	
BF12524	For openings to 24"
BF12530	For openings to 30"
BF12536	For openings to 36"
BF12548	For openings to 48" - 4-DR
BF12560	For openings to 60" - 4-DR
BF12572	For openings to 72" - 4-DR

	•				
		BF-50 & BF-125 Series Parts			
		BF50-41	Three Wheel Hanger		
50-11	BF50-22	BF50-HDW	Pivot Set		
		BF50-01	Aluminum Track (4' to 16')		
VB		BF50-11	Top Pivot Bracket		
0-36	BF50-60	BF50-22	2-Door Snugger		
(0) SE		BF50-24	4-Door Snugger		
_	50-72	BF50-36	Birch Knob 1-3/4" diam.		
69	00-72	BF50-60	Plastic Knob 1-3/4" diam.		
		BF50-81	Jamb Bracket		
BF50-81		BF125N-41	Ball Bearingl Hanger		
		BF125N-31	Pivot Set		
	-01	BF250N-01	Aluminum Track (4' to 16')		
~	BF1705	BF1705	Guide Roller		
	P. Co	BF1050	Bottom Guide Channel-8'		
	0 0	1825 Series Parts			
01	1805	1801	Top Pivot Guide		
}		1805	pr Hinges (price per pair)		
)	المرود	1807	Bottom Pivot		
)7	1861	1808	pr 4-Dr Aligner aka BF50-72		
,	^?	1836	Carpet Riser		
	2/1000	1861	Jamb Bracket		

Heavy Duty Hardware

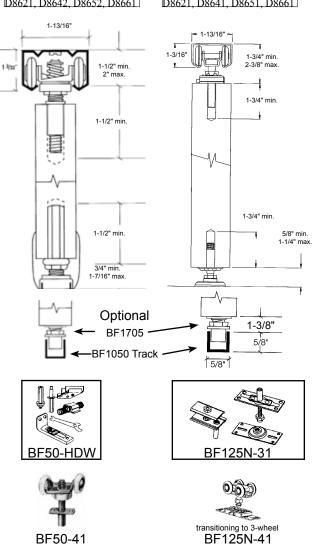
Series BF-50

Up to 50 lbs. each door max. 2-doors to a jamb . Up to 30 lbs. each door for 2+ drs to a jamb. Door height 2-3/8" less than finished opg. height

Series BF-125

Up to 125 lbs. each door max. 2-doors to a jamb. Up to 75 lbs. each door for 2+ drs to a jamb. Door height min. 2-7/8" less than finished opg. height

Meets ANSI A156.14 type D8621, D8642, D8652, D8661 Meets ANSI A156.14 type D8621, D8641, D8651, D8661



More parts shown on store.bbwood.com

14

1801

BF50-36

7B

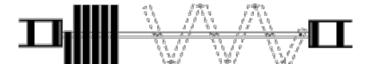
info@bbwood.com

store.bbwood.com

Multi-Fold Hardware

Designed to work with even number of door panels only (2, 4 or 6) from each direction or converging (4, 8 or 12) panels configurations from two directions. Multi-folding door hardware can be mounted to the top of door panels in the following ways.





Doors hung from top edge of each panel

Doors hung from top center of each panel

200RD Series

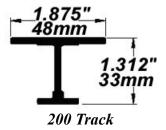
Door Thickness: 1-1/8" to 1-3/4". Max Door Weight: 75 lbs. ea. Max Dr Size: 36" x 108"



Track sold in 36", 48", 60", 72", 96", 106", 120", 144", 192" lengths

The 200RD is a multi-folding door hardware set designed to carry large heavy panels. Precision extruded aluminum 'I' beam track is available in lengths up to 192". Heavy duty pivots and guides effectively control heavy panel movement and facilitate smooth operation. 11-13 gauge zinc dichromate plated steel components for a quality appearance and corrosion resistance. 6 panels max. each direction. Minimum door width 12" Order: 1) Track 2) 2015BS-A" for first set of panels from jamb. 3) "2002PLBG" for every pair of panels after 1st pair. Hinges sold separately - Order Ball Bearing Mortise.

Finish Width = # of Doors X (Dr Width + 1/16") + 9/16" Finish Height = Door height + 4-1/4"







2015BS-A	Basic Set
2002PLBG	Hanger
209PIV-S	Pivot set
200 Track	per lineal ft

100RD Series

Door Thickness: 1" to 1-3/4". Max Door Weight: 50 lbs. ea. Max Dr Size: 24" x 108"

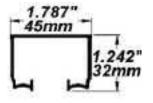


Track sold in 36", 48", 60", 72", 96", 106", 120", 144", 192" lengths

100RD is a multi-folding hardware set for panels up to 24" wide & 108" tall. Track lengths to 192", available with optional bottom track for extra rigidity. Convex aluminum track, 14-16 gauge plated steel components. Includes positive pivot lock, top hung three-wheel 1" dia. ball-bearing hangers, non-mortise lift off hinges and adjustable floor mount bottom pivot bracket. 6 panels max. each direction. Minimum door width 12".

Order: 1) Track 2) "1015BS-A" for first set of panels from jamb. 3) "1030AOSB" for every pair of panels after 1st pair. Surface hinges included.

Finish Height = Door height + 2-7/8"







1015BS-A



1030AOSB

1015BS-A	Basic Set
1030AOSB	Add on Set B
1019PIVS	Pivot Set
100 Track	per lineal ft

26301 Richmond Road, Bedford Hts, OH 44146-1488 (216) 292-6555 / Fax (216) 292-6584; E-mail: info@bbwood.com

Distributed by:						

Price subject to change without notice.