

BASIC MACHINE MAINTENANCE little things make a big difference— and may save Big Bucks!

JOINING US TODAY



Marcia Chabot is the owner and operator of Massachusetts-based BackYard Kreations. Her career began in 1983 as a machine operator of multi-head machines. She points out, "Back then, there were no computers, automatic cutters and trimmers were unheard of, and machines were programmed with hole-punched paper tapes!" As the company grew, so did her responsibilities, eventually overseeing more than 200 embroidery heads as floor supervisor. In 1997 she was hired by Brother International as a technical engineer where her duties included installations, service and training. In 2002 she became a certified third party technician, and her own BackYard Kreations was born, servicing Barudan, Brother, Tajima and ZSK embroidery machines in the U.S. and parts of Canada.



Brian Chase first got into the embroidery business in 1998 as an embroidery technician at Hirsch International. With an extensive electronics background, his responsibilities included servicing embroidery shops in the eastern United States and Caribbean Islands. Eventually, work included phone support, helping customers fix minor problems themselves. In 2009, Brian founded his Massachusetts-based BEC Embroidery Repair Services, specializing in the installation, service, maintenance of and training on Tajima, SWF, Toyota and Ricoma embroidery machines. Based in Massachusetts, BEC Embroidery Repair Services caters to the entire U.S., as well as the Caribbean Islands.



WHAT YOU WILL LEARN

- Which tools & cleaning supplies to have on hand
- To establish a maintenance schedule
- To keep track of your maintenance schedule







DON'T FORGET:

- Proper thread tensioning
- To replace the bobbin case
- Incorporate needle changes into machine maintenance



TOOLS & SUPPLIES

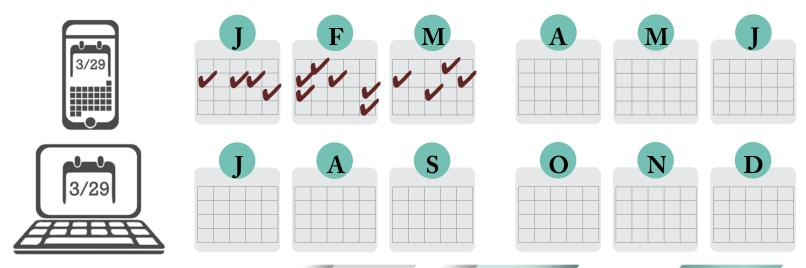
- . Oil
- Grease
- Screw Drivers
- Compressed Air
- Brushes
- Hook Wash







ESTABLISHING A MAINTENANCE SCHEDULE





ESTABLISHING A MAINTENANCE SCHEDULE

DAILY MAINTENANCE

- Clean the bobbin case
- Oil the rotary hook












ESTABLISHING A MAINTENANCE SCHEDULE

WEEKLY MAINTENANCE

- Oil needle bars
- Oil the needle arm and needle plate













ESTABLISHING A MAINTENANCE SCHEDULE

WEEKLY MAINTENANCE

- Oil tanks
- Clean felt pads on heads (needles)









ESTABLISHING A MAINTENANCE SCHEDULE

- Clean knives
- Clean control box












ESTABLISHING A MAINTENANCE SCHEDULE

- Oil front and rear shaft bushing
- Grease cam grooves











ESTABLISHING A MAINTENANCE SCHEDULE

- Grease drive shaft
- Grease needle bar flip-up mechanism
- Grease lower gear

















ESTABLISHING A MAINTENANCE SCHEDULE

- Grease color change assembly
- Grease color change linear rail













ESTABLISHING A MAINTENANCE SCHEDULE

- Grease X linear rail
- Grease Y linear rail












ESTABLISHING A MAINTENANCE SCHEDULE

- Grease presser foot assembly
- Oil X sensor eccentric bushing

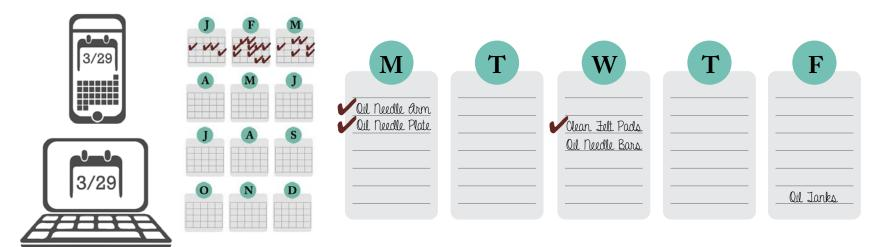








KEEPING TRACK OF YOUR MAINTENANCE SCHEDULE





MADERAUSA



PROPER THREADING AND THREAD TENSIONING













CLEANING AND REPLACING THE BOBBIN CASE



















CHANGING NEEDLES











BE SURE TO TAKE ADVANTAGE OF OUR WEBINAR SPECIALS:

ORDER OUR MACHINE MAINTENANCE KIT: ITEM # MM-1 A \$45.45 VALUE FOR JUST \$30!

INCLUDE THE KIT ABOVE AND **SAVE 10%** ON YOUR ENTIRE ORDER WHEN YOU SPEND \$75 OR MORE.

USE PROMO CODE: MM-17

No other discounts apply. Savings cannot be applied to previous orders. Discount taken off of single unit pricing. This promo code cannot be used to further reduce pricing on thread kits and thread collections. ACT SOONI Offer valid through April 12, 2017





BackYard Kreations

Marcia J Chabot 978-985-8467 backyardkreations@gmail.com www.backyardkreations.com





Brian Chase 508-272-1871 brianechase1@verizon.net www.becembrprsvs.com

