



Bath & Safety

www.ottobock.com.au



Otto Bock is committed to manufacturing products that maximise quality of life and ease of care.

This innovative range of bath and safety products continues the reputation of excellence in design and quality. Otto Bock Bath and Safety products are designed for use in all private and public facilities, from the home to large institutions. The commodes include many outstanding features, such as the weight bearing platform and the special seamless seat.

Our updated range includes additional models, commodes with higher tested weight limits and new positioning accessories. All of which demonstrate Otto Bock's ongoing commitment to providing high quality bath and safety products.

Commode Features

- Stainless steel frames
- Long lasting and durable
- Electro polished for superior finish
- Variety of combinations to suit individual needs
- Some models can be converted to self propelling from attendant propelled
- Extensive range of accessories offered

Warranty

Frames	2 years
Stainless Steel Wheels and Casters	1 year
Seamless PU Seat	1 year
Zinc Casters	9 months*
Soft Seat	9 months*
Other Accessories	1 year

^{*}Warranty offered for use in domestic environment only.

To find out more, please call our customer service staff on 1300 136 057.





Weight Bearing Platform



410B100=25000 (Attendant Propelled)

410B100=75000 (Self Propelled)

46cm Economy Commode

This attendant propelled commode comes with high quality 125mm zinc casters, standard armrests and a comfort backrest.

Features

- Easy foot-operated sliding, non-slip, weight bearing platform
- Removable and adjustable seat with 70mm travel
- Selection of seamless PU seat, or a soft comfort seat
- Swing back independent armrests
- Stainless steel pan rack guides
- Australian Standards approved to 150kg

46cm Platform Commode

This commode includes safety armrests and can be supplied in either a self propelling or attendant propelled version. Stainless steel casters provide excellent longevity and ease of use, particularly in a hospital or residential care environment. The frame width is 46cm.

Features

- Easy foot-operated sliding, non-slip, weight bearing platform
- Removable and adjustable seat with 70mm travel
- Stainless steel casters
- Selection of seamless PU seat, or a soft comfort seat
- Swing back independent armrests with safety arms
- Stainless steel pan rack guides
- Australian Standards approved to 150kg





410B100=85000

53cm Platform Commode

This commode includes safety armrests and can be supplied in either a self propelling or attendant propelled version. The frame width is 53cm.

Features

- Easy foot-operated sliding, non-slip, weight bearing platform
- Removable and adjustable seat with 70mm travel
- Stainless steel casters
- Swing back independent armrests with safety arms
- Stainless steel pan rack guides
- Australian Standards approved to 150kg



410B100=55000

60cm Platform Commode

This heavy duty commode features a reinforced frame and drop down armrests. The maximum user weight is 400kg. It is available in an attendant propelled version only.

Features

- Easy foot operated sliding, non-slip, weight bearing platform
- Removable and adjustable seat with 70mm travel
- Stainless steel casters
- Selection of seamless PU seat, or a soft comfort seat
- Drop down heavy duty armrests, including safety arms
- Stainless steel pan rack guides
- Australian Standards approved to 400kg





410B100=15000 (Attendant Propelled)

410B100=65000 (Self Propelling)

46cm Footplate Commode

This commode includes safety armrests and can be supplied in either a self propelling or attendant propelled version. The frame width is 46cm.

Features

- Height adjustable, reinforced, swing away footplates
- Removable and adjustable seat with 70mm travel
- Stainless steel casters
- Selection of seamless PU seat, or a soft comfort seat
- Swing back independent armrests with safety arms
- Stainless steel pan rack guides
- Australian Standards approved to 150kg



410B100=45000

60cm Footplate Commode

This attendant propelled commode includes safety armrests. A quick-release self propelling kit can be retro-fitted. The frame width is 60cm.

Features

- Height adjustable, reinforced, swing away footplates
- Removable and adjustable seat with 70mm travel
- Stainless steel casters
- Selection of seamless PU seat, or a soft comfort seat
- Swing back independent armrests with safety
- Stainless steel pan rack guides
- Australian Standards approved to 200kg



QUALITY FOR LIFE



410B100=00000



Tilt Mechanism

41cm Footplate Commode

This attendant propelled commode includes safety armrests and a fixed headrest. A quick-release self propelling kit can be added. The frame width is 41cm.

Features

- Height adjustable, reinforced, swing away footplates
- Removable and adjustable seat with 70mm travel
- Stainless steel casters
- Swing back independent armrests with safety arms
- Stainless steel pan rack guides

46cm Tilt In Space Commode

This attendant propelled commode can be easily tilted to 35° and includes reinforced fooplates and a comfort backrest. A standard headrest is included. The frame width is 46cm.

Features

- 35° of rearward tilt, with a small, stable base
- Height adjustable, reinforced, swing away footplates
- Stainless steel casters
- Removable and adjustable seat with 70mm travel
- Selection of seamless PU seat, or a soft comfort seat
- Can fit Otto Bock X-style headrest for additional support
- Swing back independent armrests with safety arms
- Stainless steel pan rack guides
- Australian Standards approved to 150kg



Seat Cushions

- PU seamless seats offer excellent durability and easy cleaning. These are recommended for use in hospitals
 and other institutions. They are available in 41cm, 46cm and 60cm versions. The 46cm version fits onto the
 53cm commode.
- Soft seats feature softer foam inners, and are a great solution for those requiring additional pressure relief and comfort. They are available in 46cm, 53cm and 60cm versions.



411C100=F3SK2C 46cm PU Seat Kit Closed



411C100=ST040 60cm Soft Seat Kit Open



411C100=F3SK20-N 46cm PU Seat Kit Open

Also Available

411C100=F3SK1C	41cm PU Seat Kit Closed	411C100=ST039	53cm Soft Seat Kit Open
411C100=ST035	46cm Soft Seat Kit Closed	411C100=F3SK30	60cm PU Seat Kit Open
411C100=ST038	46cm Soft Seat Kit Open	411C100=F3SK3C	60cm PU Seat Kit Closed
411C100=ST036	53cm Soft Seat Kit Closed	411C100=ST037	60cm Soft Seat Kit Closed

Postural Options

Stump/ Legrest Support

This support can be used on either the right or left side, and can be positioned to either be an elevating legrest, or a stump support. It fits on all commodes, with the exception of the 60cm platform commode.



411B100=SK010 Stump/ Legrest Support

Adjustable Thoracic Support

This support is used for additional trunk support and can be fitted to all commodes, with the exception of the 60cm platform commodes. It is adjustable in height and width.



411K100=F4OATA Adjustable Thoracic Support



Headrest

This headrest comes standard with a comfort headrest pad, and an additional horizontal bracket to enable fitting the Otto Bock X-style headrest bracket which is sold separately.

The headrest is included on the 46cm Tilt In Space model and can be easily retrofitted to all other commode models.



411L100=SK025 Headrest

430C3=1-7 X-Shaped Headrest

Comfort Backrest

This new backrest is able to be retrofitted to any Otto Bock commode, and features a backrest which is impervious to moisture, will not sag and provides additional postural support.

411D100=SV037 Comfort Backrest Belt 41cm

411D100=SV038 Comfort Backrest Belt 46cm

411D100=SV039 Comfort Backrest Belt 53cm

411D100=SV040 Comfort Backrest Belt 60cm



Self Propelling Conversion Kit

The Self Propelling Conversion Kit includes rear wheels, anti tippers and brakes. The wheels are 22" in diameter and feature a quick release axle for easier removal and conversion.

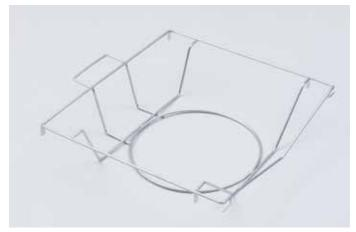
It can be fitted in all commode models, with the exception of the Economy model (410B100=12000) and the 60cm Platform model (410B100=55000).

It is also possible to convert a self propelling commode back to an attendant propelled version, with the addition of 4 locking casters.



411S100=Self Propelling Conversion Kit





411A100=F40PC2 46cm Pan Carrier



411S100=F40IVP Adjustable IV Pole



411K100=2 46cm Backstrap Kit Also available in 41cm (411D100=BS41) and 60cm (411K100=3)



411S100=F400XY Oxygen Bottle Carrier



411K100=F4OPVS Adjustable Pelvic Belt



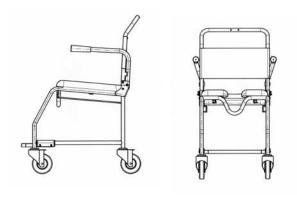
411A100=ARR1 Safety Swing Arm (Left) 411A100=ARR2 Safety Swing Arm (Right)



411E09=F5RPAO Offset Armrest Pad 411E09=ST049 Bullnose Armrest Pad Hand grips are also available



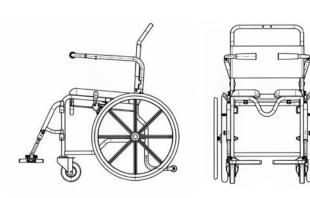
Platform Commodes



Model Number

	12000	25000	75000	85000	55000
Overall height	994	994	994	991	991
Overall width	512	512	656	582	725
Seat width	460	460	460	530	603
Backrest height	307	307	307	307	300
Armrest height	220	228	230	225	247
Lower leg length	398	398	398	395	400
Anterior seat height	587	587	587	584	590
Posterior seat height	557	557	556	554	559

Footplate Commodes

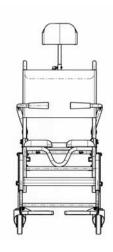


Model Number

	00000	15000	65000	45000
Overall height	1000	992	992	993
Overall width	475	512	656	652
Seat width	410	460	460	600
Backrest height	385	307	307	306
Armrest height	200	228	226	230
Maximum lower leg length	370	492	492	499
Anterior seat height	560	586	586	589
Posterior seat height	535	556	549	559

Tilt in Space Commode





	Model
	35000
Overall height	1099
Overall width	570
Seat width	460
Backrest height	458
Armrest height	234
Lower leg length	493
Anterior seat height	589
Posterior seat height	571

All measurements are in millimetres.

OAAo Bock®
QUALITY FOR LIFE

In addition to our commode range, Otto Bock offer a number of products for children with special needs.

Leckey Advance Bath Chair

The Leckey Advance Bath Chair is available in 4 sizes, and provides comfort and support to both the child and their carer. The backrest can be adjusted with the child in the seat for comfort and convenience.

The bath chair can be fitted to the Leckey Shower Trolley for easy transport and for use in the shower.

Size 1	414B80=11000-02
Size 2	414B80=12000-02
Size 3	414B80=13000-02
Size 4	414B80=14000-02
Shower Trolley	414A80=SK090



Leckey Toilet Seat

The Leckey Toilet Seat is a mobile toilet seat for children which assists in positioning and support during toileting and showering. It is adjustable and includes a tray for positioning.


Size 1	414B81=11000
Size 2	414B81=12000
Size 3	414B81=13000



To find out more about Otto Bock's extensive bath and safety range, please call our customer service staff on **1300 136 057**.



QUALITY FOR LIFE





QUALITY FOR LIFE

Otto Bock Australia

62 Norwest Blvd, Norwest Business Park, Baulkham Hills NSW 2153
PO Box 7224, Baulkham Hills Business Centre NSW 2153
Phone 1300 136 057 Phone +61 2 8818 2800 Fax +61 2 8814 4500
healthcare@ottobock.com.au • www.ottobock.com.au