BNHELP

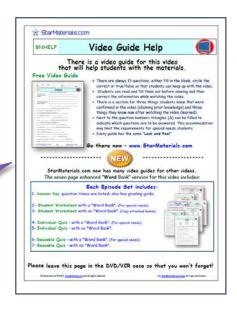
Video Guide Printing Restrictions



Don't worry, the worksheet is attached.

 There are two sheets attached. One is the worksheet you were looking for and the other is the Video Guide Help to leave in the VHS or DVD case for a fellow teacher.

PRINT THIS NOTICE and put it in the DVD or VHS case.



Please print out both sheets and place the
 Video Guide Help sheet in the VHS or DVD case.

PRINT THE WORKSHEET from the website every time for the latest copy.

 The Video Guides are constantly being updated and revised. Please simply go to the <u>StarMaterials.com</u> website and download a fresh copy of the free worksheet as you need it.



 Keep checking the website for the latest teacher created and teacher tested tools for your classroom.




BNHELP

Video Guide Help



There is a video guide for this video that will help students with the materials.

Free Video Guide



- > There are always 15 questions, either fill in the blank, circle the correct or true/false so that students can keep up with the video.
- > Students can read and fill them out before viewing and then correct the information while watching the video.
- > There is a section for three things students knew that were confirmed in the video (claiming prior knowledge) and three things they know now after watching the video (learned).
- \triangleright Next to the question numbers triangles (\triangle) can be filled to indicate which questions are to be answered. This accommodation may limit the requirements for special needs students.
- > Every guide has the same "Look and Feel"

Go there now - www.StarMaterials.com



StarMaterials.com now has many video guides for other videos.

The seven page enhanced "Word Bank" version for this video includes:

Each Episode Set includes:

- 1- Answer Key question times are listed; also has grading guide.
- 2- Student Worksheet with a "Word Bank". (For special needs).
- 3- Student Worksheet with no "Word Bank". (Copy attached below)
- 4- Individual Quiz with a "Word Bank". (For special needs).
- 5- Individual Quiz with no "Word Bank".
- 6- Reusable Quiz with a "Word Bank". (For special needs).
- 7- Reusable Quiz with no "Word Bank".



Please leave this page in the DVD/VCR case so that you won't forget!

		<u>.</u>	Name/	_ / Period	
BNE25		Ocean	Currents		
_	onfirmed in s I didn't know now because I	ABB	mplete this video guide.		
C water. _ △ 1. Ocean water is water. _ △ 2. The heat from the sun <u>condenses</u> / <u>evaporates</u> the water in the ocean leaving only salt behind. _ △ 3. Ocean currents are caused by and the amount of salt in the water.					
 _ △ 4. Warm air holds less / more heat than warm water. _ △ 5. An ocean is a river of water running through the ocean. 					
 Δ 6. Very salty water isthan water that is not as salty. Δ 7. Thermohaline currents are warm salty / cold fresh water ocean currents. Δ 8. Data marker buoys drift with ocean currents / temperatures. 					
∆ 10. Rive	_ △ 9. Fish depend on water, also known as currents, for food. _ △ 10. Rivers and lakes are not salty because the in the water flow to the ocean.				
 _ △ 11. The amount of salt in the ocean has/has not changed. _ △ 12. The flow of currents in the northern and southern hemispheres are _ △ 13. The most powerful ocean current, the Gulf Stream, is in the Ocean. 					

 $\underline{\hspace{0.5cm}}$ Δ 14. Sea level means that land is the same $\underline{\hspace{0.5cm}}$ as the sea.

__ Δ 15. Earth is the only known planet with oceans that's why Earth is the only planet with___

HELP How to Use the Guide and Quiz



Word Bank



Select the Version. The Questions are Identical

Video Guide There are always 15 questions with the same "Look and Feel"- fill in the blank or forced decision so that students can keep up with the video.

- Word Bank for suggested answers.
- Students can fill them out before viewing and then correct the information while watching the video.
- Next to the question numbers there are triangles (Δ) that teachers may fill in indicating which questions are to be answered. This accommodation will limit the requirements for younger or special needs students.







Reusable Quiz Print this on colored paper to reuse each year Next to the question numbers there are triangles (Δ) that teachers can choose indicating which questions are to be answered.

- Use as many questions as you wish 10, 12, 15.
- Ideal for 'clicker' response systems.
- Every quiz has the same "Look and Feel"
- Free Quiz answer sheet at: http://www.StarMaterials.com/Documents/

Individual Quiz Next to the question numbers there are triangles (Δ) that teachers can choose indicating which questions are to be answered.

- When marking, have checkers put a "C" for correct and "X" for wrong in blanks next to the triangles (Δ) then count the "C"s for grade.
- Different classes can take different guizzes.
- Repeat or do-over guizzes can have different questions.
- Every quiz has the same "Look and Feel"
- Have students use ID Numbers only. Have them cross correct before returning the guiz to owner for names.

Answer Key The answer box lists suggested answers.

- Next to the answers are the times the material was presented in the
- Correct answer percentages are shown in the included table for a 10, 12, or 15 question quiz.
- Print the answer key on colored paper to find it quickly.
- A handy grading percentage key is provided at the top for easy grading.

Fill in the Blank







Free Quiz **Answer Sheet**



How to print only one page?

Go to www.bit.ly/starprint


The Leader in "AID-Lessons" with Accountability, Interaction, and easy Differentiation.


Click on other Helpful Products from StarMaterials






Interactive Products from StarMaterials







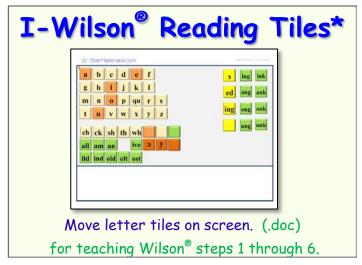


^{*}Interactive lessons for printout on Paper or use with iPad®, iPod®, Kindle®, Chromebook®, Laptop, SMART® board or other devices.

©2015 StarMaterials.com Revised 1/30/2015



The Leader in "AID-Lessons" with Accountability, Interaction, and easy Differentiation.





More to Come from StarMaterials!

Keep up to date with the latest tips and tricks using StarMaterials documents.

Click on the image and sign up.

or click on the link below:



https://groups.yahoo.com/neo/groups/StarMaterials

It's quick and easy and you can decide if you'd like a daily email or summary.

Click to follow us on -> Pinterest





No, we will not sell your information and we are too busy creating new materials to send too many emails anyway.

Thanks!

StarMaterials.com

©2015 StarMaterials.com Revised 1/30/2015

^{*}Interactive lessons for printout on Paper or use with iPad®, iPod®, Kindle®, Chromebook®, Laptop, SMART® board or other devices.