Brand Guidelines





Introduction

The new Joint Genome Institute logo takes an evolutionary step into the future, while staying true to the strength of its past. It possesses smooth, flowing lines that pay tribute to the helical sculpture that is the centerpiece of the institute. Energy and movement spiral at its core, with colors that portray life, water, earth and sun.

Please review these usage guidelines to help protect the JGI brand, and always use the identity with great care.

Table of Contents

Brand Guidelines	1
Introduction	2
Table of Contents	3
Logo	4
Logo / Elements	5
Logo Variation / Acceptable / Horizontal	6
Logo Variation / Acceptable / Stacked	7
Logo Variation / Acceptable / Indicia	8
Logo Variation / Acceptable / Icons	9
Logo / Unacceptable	10
Logo / Clear Space	11
Logo / Berkeley Lab Branded	12
Color	13
Using Color	14
Typography	15
Typography	16
Templates	17
Microsoft PowerPoint / Presentations	18
Microsoft PowerPoint / Presentations	19
Microsoft PowerPoint / Horizontal Posters	20
Microsoft PowerPoint / Vertical Posters	21
Microsoft PowerPoint / Specifications	22
Microsoft Word / Memos and Letterhead	23
Microsoft Word / Specifications	24
Business Card / Specifications	25
Contact	26





Logo / Elements

The **JGI Logo** is the combination of four separate elements: The **initialism** and the **icon** (which constitute the **indicia**), next to the **logotype** and the **DOE tag**. The full-color logo shown below is the primary and preferred visual identification.



Logo Variation / Acceptable / Horizontal



Horizontal CMYK **Preferred** / Use this **preferred logo** whenever possible



Horizontal 1-Color Black



Horizontal 1-Color Grayscale

JGI JOINT GENOME INSTITUTE

Horizontal 1-Color White (for use on dark backgrounds)



Stacked CMYK with and without DOE tag







Stacked 1-Color Black with and without DOE tag





Stacked 1-Color Grayscale with and without DOE tag





Stacked 1-Color White with and without DOE tag (for use on dark backgrounds)

Logo Variation / Acceptable / Indicia



1-Color Black



1-Color White (for use on dark backgrounds)

Logo Variation / Acceptable / Icons



СМҮК



1-Color Black



1-Color Grayscale



1-Color White (for use on dark backgrounds)

Logo / Unacceptable



DO NOT resize the icon





DO NOT reposition the icon

DO NOT replace colors



DO NOT use the logo against a background with insufficient contrast or conflicting color

Logo / Clear Space

The JGI LOGO requires a safe area of approximately one full-letter height around all text edges, on all four sides. This safe area protects the logo from clutter, impingement and brand confusion when used in conjunction with other graphic elements.



Logo / Berkeley Lab Branded

.....

BERKELEY LAB

Height of icon

When the JGI LOGO and Berkeley Lab logo are used together, the Lab logo is placed first. Lab logo height equals the height of the icon. Clearance equals the width of the italic letter "*I*".



Color

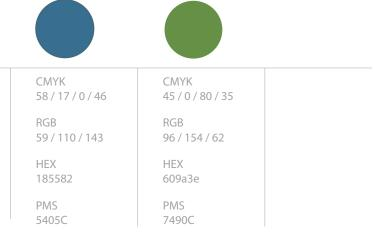


Using Color

An official color palette was developed to represent our brand. The colors chosen reflect the dynamism and excitement of the JGI brand. In order to maintain consistency, it's important to use only the approved colors as outlined below.

СМҮК	СМҮК	СМҮК	СМҮК	СМҮК	СМҮК	СМҮК
70 / 63 / 62 / 58	62 / 55 / 54 / 28	46 / 38 / 38 / 2	0/65/100/15	50 / 20 / 5 / 25	46 / 8 / 100 / 0	0/30/80/0
RGB	RGB	RGB	RGB	RGB	RGB	RGB
52 / 52/ 52	90 /90 / 90	145 / 144 / 144	211 / 105 / 27	100 / 140 / 170	153 / 189 / 60	253 / 186 / 7
HEX	HEX	HEX	HEX	HEX	HEX	HEX
000000	5a5a5a	919090	cd6929	678ca7	99bd3C	fdba4d
PMS	PMS	PMS	PMS	PMS	PMS	PMS
Black	Cool Gray 11C	Cool Gray 8C	173C	652C	397C	143C

For PowerPoint use darker blue and green.



Typography



Typography

There are two approved font families in the JGI typography system: Myriad Pro and Trade Gothic Condensed. These two font families were chosen to complement the identity and help convey the character of the brand. It's important to use them as outlined to maintain consistency within layouts.

Myriad Pro		Trade Gothic Condensed		
light <i>light italic</i> regular italic			ABCDEFGHIJKLMN OPQRSTUVWXYZ	
semibold semibold italic bold bold italic black black italic black italic black italic	<u> </u>		abcdefghijklmn opqrstuvwxyz	
		12345678910		

regular *italic* bold bold italic

ABCDEFGHIJKLM NOPQRSTUVWXYZ

abcdefghijklmn opqrstuvwxyz

12345678910

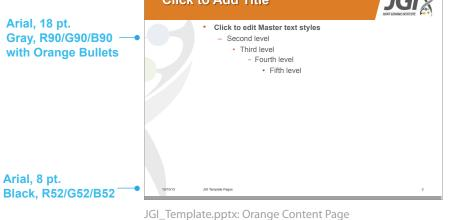
Templates



Microsoft PowerPoint / Presentations

JGI Template. Size 10"x7.5".





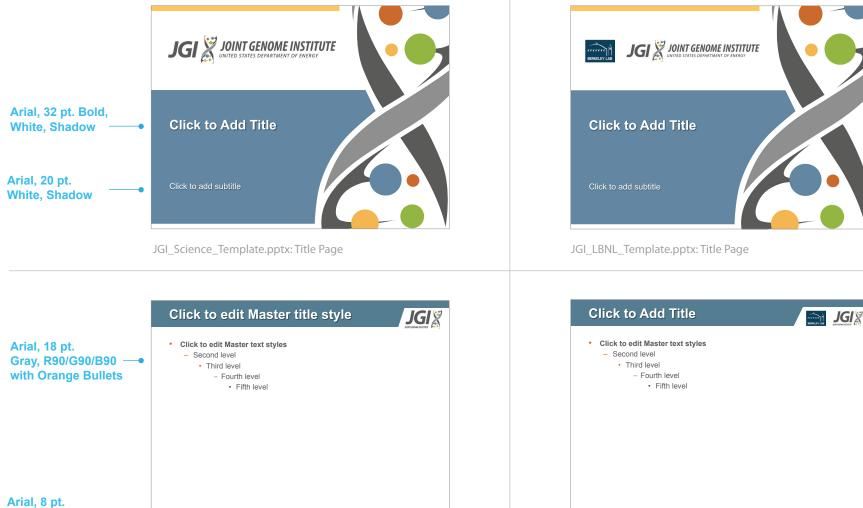


JGI_Template.pptx: Green Content Page

Microsoft PowerPoint / Presentations

JGI Science Template. Size 10"x7.5".

Black, R52/G52/B52



JGI_Science_Template.pptx: Content Page

JGI_LBNL_Template.pptx: Content Page

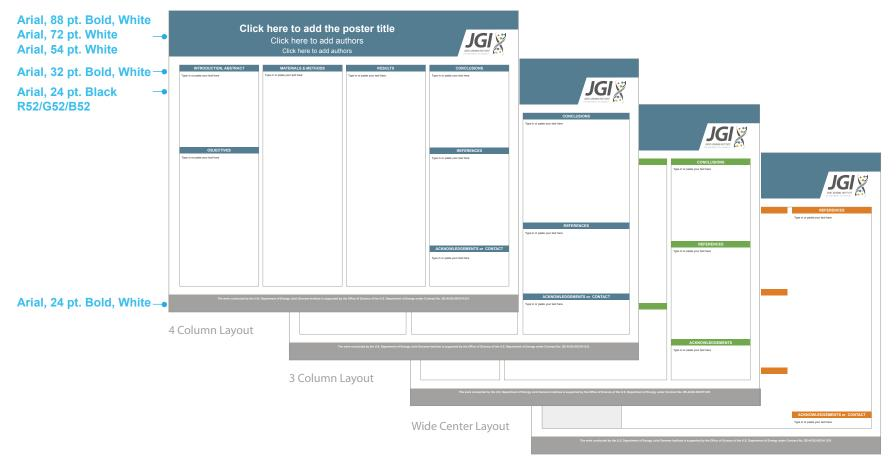
JGI LBNL Templat

JGI/Berkeley Lab Template. Size 10"x7.5".



Microsoft PowerPoint / Horizontal Posters

JGI Horizontal Poster Templates: Sizes 42"x36" and 48"x36".

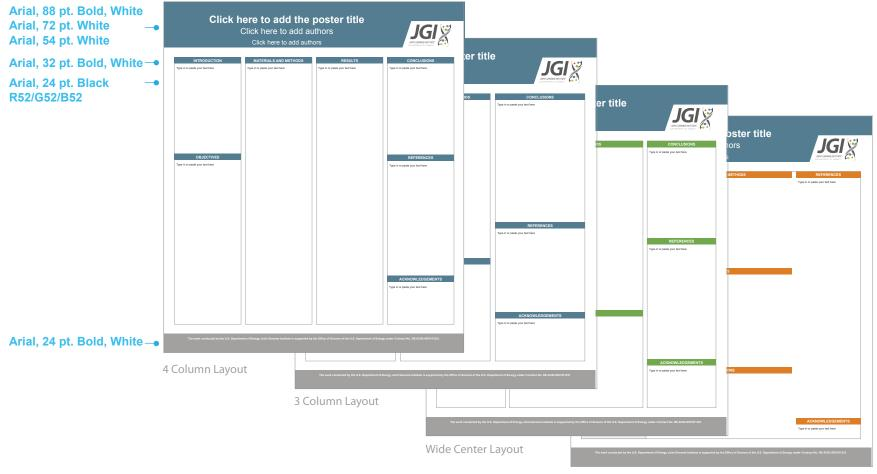


Right Highlight Layout

All poster layouts have 1" border clearance for framing. Size 42"x36" prints on standard plotter printer paper.

Microsoft PowerPoint / Vertical Posters

JGI Vertical Poster Templates: Sizes 36"x42" and 36"x48".



Right Highlight Layout

All poster layouts have 1" border clearance for framing Size 42"x36" prints on standard plotter printer paper

Microsoft PowerPoint / Specifications

Color, text, information graphics and photography are tools to help make your point, not detract from it. Effects such as 3-D, gradients and unnecessary shadows add clutter, not visual interest. White space serves an important function by creating visual breathing room and focusing the viewer on your content.

Arial is a universally-available font. It is used in place of JGI's official fonts, Myriad Pro and Trade Gothic Condensed, in PowerPoint projects.

Presentations

OPENING SLIDE TITLE: 32 pt. Bold, White, with Shadow. OPENING SLIDE SUBTITLE: 20 pt. White, with Shadow. SLIDE TITLE: 32 pt. Bold, White with Shadow. SUBSUBTITLE: 20 pt. Gray R90 / G90 / B90.

TEXT AND BULLETS: 18 pt. Gray R90 / G90 / B90, with Orange Bullets.


FOOTER: 8 pt. Black.

Posters

SLIDE TITLE: 88 pt. Bold, White.
SLIDE SUBTITLE 1: 72 pt. White.
SLIDE SUBTITLE 2: 54 pt. White.
HEADINGS: 32 pt. Bold, White.
TEXT AND BULLETS: 24 pt. Black, with Black Bullets.
FOOTER: 24 pt. Bold, White.

Microsoft Word / Memos and Letterhead

Microsoft Word Templates. Size 8.5"x11".





JGI/Berkeley Lab Letterhead

Microsoft Word / Specifications

Arial is a universally-available font. It is used in place of JGI's official fonts, Myriad Pro and Trade Gothic Condensed, in MicroSoft Word memos and letterheads.

Memos

HEADER GRAPHIC: W8" x H1.35".

JGI HEADER: 10 pt. White.

JGI MEMO: 22 pt. Bold, Blue.

JGI TEXT: 11 pt. Black.

JGI FOOTER: 10 pt. Bold, Blue R100 / G140 / B170.

LINES: .75 pt. Gray R90 / G90 / B90.

Letterhead

HEADER GRAPHIC: W8" x H1.35".


JGI TEXT: 11 pt. Black.

JGI FOOTER: 10 pt. Bold, Blue R100 / G140 / B170.


LINES: .75 pt. Gray R90 / G90 / B90.

Business Card / Specifications

Adobe InDesign Template. Size 3.5"x2".



JGI/Berkeley Lab Business Card — Front



JGI Business Card — Back

JGI LOGO: W2.6492" x H.4471" BERKELEY LAB LOGO: W.5916" x H.4471" TEXT COLOR: Black 80%

Contact

For assistance or additional information: **David Gilbert**, degilbert@lbl.gov

