


Definitive by moores



Definitive

When only the best is good enough, make the Moores Definitive range your first choice for a quality kitchen.

We pride ourselves on our beautiful products and attention to detail. Stylish, sophisticated ranges let you create the kitchen of your dreams, and ensure they'll be a part of your home for years to come. What's more, everything we sell is expertly constructed in the UK, with British craftsmanship producing a kitchen you can count on. With an extensive range of doors and cabinets available it's never been simpler to create the perfect look for you and your family.

In short, we're positive you will find yourself spoilt for choice. But whatever you choose, the Definitive range is sure to go above and beyond your expectations.

We are passionate about protecting the enviroment - both our own and the bigger picture. To this end, we're constantly pushing the boundaries to ensure that, as part of our corporate social responsibilty, we aim to make every home a Moores home - sustainably.



Introduction | 3 Inspiration | 6 New Trends | 8

HORIZON

Vista | 12 Carina | 16 Luna | 18 Novi | 20

MODERN

Olika | 22 Zurich | 26 Bremont | 28 Minoco | 30 Elba | 32 Maida | 34

CLASSIC

Kensington | 36 Portland | 44 Eaton | 46

Door Selector | 48 Handles | 50 Cabinet Colours & Handles | 52

FINISHING TOUCHES

Premium Worksurfaces | 54
Laminate Worksurfaces | 56
Solid Worksurfaces | 58
Framing Panels & Plinths | 60
Replacement End panels | 61
Lighting | 62
Sinks | 64
Taps | 66
Pull-out Storage | 68
Accessories | 70
Appliances | 72

SPECIFICATION

Modern & Classic Cabinet | 74 Horizon Cabinet | 75





We carefully research the latest styles and colours to bring you stunning designs, and also listen to how people want to use their kitchen. This results in a design that not only looks sensational but is functional and easy to use as well.



The new white oak premium worktop reflects the current trend for lighter wood colours and realistic, structured finishes.

Taking inspiration from early furniture design, Olika has multiplex edging which has a black core adding a modern finish when combined with the neutral solid colour onyx.



EAT, COOK AND SOCIALISE IN DEFINITIVE KITCHENS; A KITCHEN RANGE ON THE CUTTING EDGE.



The haze cabinet is a new lighter, purer grey colour which co-ordinates with the new haze colour doors.



New worktops inspired by nature add a touch of luxury to any Definitive kitchen.



Definitive

by moor∈s

KITCHEN RANGES

HORIZON
Without handles, the clean and simple lines of the Horizon Collection exudes sophistication, perfect for the uncluttered home.

Contemporary and Stylish. Create a fresh yet homely kitchen space with the Modern Collection. Featuring a stylish mix of high gloss, matt and woodgrain finishes will ensure your kitchen will be admired for years to come.

CLASSIC

Charming and Timeless. A contemporary twist on a traditional shaker design, the Classic Collection retains the quintessential English country character. Expertly manufactured in the UK, combining modern materials with an expansive array of harmonious colours, this collection will be sure to stand the test of time.



VISTA

The flawless silhouette is the outstanding feature of this kitchen. With unbroken lines, this handleless kitchen is minimal and stylish. The carefully considered colour palette complements the matt finish, adding a subtle warmth to your forever kitchen.

Kitchen shown: Vista Matt Light Teal with Sand Oak worktop



Kitchen shown: **Vista Matt Dark Grey** with Silestone worktop

14 www.moores.co.uk | 15

Matt Light Teal Matt Warm Grey Matt Gark Grey



CARINA

Bringing the outside in. This handleless kitchen is characterised by colour and material. The wooden patina creates a feeling of warmth whilst serving the needs of a modern household, timeless and practical.

Kitchen shown: **Carina Brown Sawcut Oak** with Silestone Beige Daphne worktop



LUNA

Simple, pared back and clean. The Luna kitchen is the epitome of modern sophistication. Available in 4 painted colours, the reflective quality of the high gloss creates an airiness adding depth and definition to your kitchen workspace.

Kitchen shown: Luna Gloss Light Grey with Maia Calcite worktop



NOVI

Sleek and sophisticated. Futureproof your kitchen with this effortlessly modern handleless design. Versatile in style, choose from wood effect to add a tactile depth, or block colour which is smooth to the touch.

Kitchen shown: **Novi Modern Oak**with Tippo Grey worktop







OLIKA

Subtle depth. Expertly crafted with precision, this kitchen is summarised by the fine details. Each solid coloured door is framed with a contrasting wood effect board to create a highly modern finish. A kitchen for the on trend and design conscious.

Kitchen shown: Olika Light Teal

with Corian Silver Birch worktop and F2U handle

Light Teal



Kitchen shown: **Dust** with Quartz Lyra worktop and F2T handle

24 www.moores.co.uk | 25

Light Teal



ZURICH

Cool architectural profile kitchen. The light emphasizes the strategically designed contoured built-in handle. A cool colour palette provides a spacious backdrop creating a striking modern feel where the only restriction is your creativity.

with Silestone Altair worktop



BREMONT

Modern country elegance. The simplicity of the wood grain finish updates this classic style, creating a naturally elegant kitchen. Sympathetic to Nordic design, the organic pattern is perfect for the mindful home.

Kitchen shown: Bremont Silver Oak with Silestone Lyra worktop and F2I handle





MINOCO

Traditional form with a contemporary edge.

Featuring an on-trend gloss finish and
contemporary colour palette simultaneously
working together to create an urban edge.

Kitchen shown: **Minoco White**with Mocca Vintage Oak worktop
and F1J handle



ELBA

A balance of warmth and functionality. Create a relaxed and comfortable setting with this simply elegant kitchen. Features of a soft matt finish and quiet muted colours make this kitchen the perfect understated modern day classic.

Kitchen shown: **Elba Driftwood & Elba Mussel**with Terazzo White worktop
and F1F handle

White Mussel Breeze Warm Grey Driftwood



MAIDA

A British refined design. The polished gloss doors update this classic slab door creating a modern feel to any kitchen. The inviting cool colours accentuate the bright properties of the gloss finish providing a fresh space to cook and live in.

with Classic Wenge worktop and F1F handle

Gloss Ivory Gloss Light Grey Gloss Breeze Gloss Dark Grey



KENSINGTON

Quintessential English country style. The shaker door is expertly constructed combining skilled cabinetry with engineered precision. The abundance of choice in colour offers much versatility in style.

with Mocca Vintage Oak worktop and F2J handle



Kitchen shown: **Kensington Haze** with Natural Vintage Oak worktop and F2E handle



Kitchen shown: **Kensington Mulberry** with Natural Vintage Oak worktop and E94 handle



Kitchen shown: **Kensington Dark Grey & Kensington Breez**with Granite worktop
and F2F handle



PORTLAND

This charming farmhouse style kitchen creates a homely and inviting living space. The bevelled detail and organic colour pallette accentuates the rustic charm adding additional character and serenity to the kitchen.

Kitchen shown: **Portland Breeze**with Granite worktop
and E64 handle



EATON

A contemporary twist on a traditional classic design. This kitchen exudes understated elegance. A sensitive pallette of colours offers the perfect neutral backdrop for spontaneity to inject colour.

Kitchen shown: **Eaton Ivory** with Natural Timber Block worktop and E64 handle

Ivory Breeze Warm Grey

DOOR SELECTOR

Of everything you choose for your kitchen, the door style and colour has the biggest impact - and is therefore arguably the biggest decision. Here's an easy reference guide for all the doors featured in the Definitive collection.

MODERN







Grey

Gloss Dark Grey

Gloss Breeze

Watt White Matt Breeze Matt Light Teal Grey Matt Dark Grey Silver Oak Brown Saw Oak NOVI LUNA Gloss White Gloss Light Grey Gloss Breeze Gloss Dark Grey

HORIZON



HANDLES

Please refer to the table overleaf for handle availability. Please note that drawer and dishwasher door handles are always installed horizontally.



Cup and D handle with different centres

Cup horizontal and handle vertical: F2J



160mm drill centres

Horizontal: EH4 Vertical: F2K



128mm drill centres Vertical: E64



128mm drill centres

Vertical: E78



128mm drill centres

Vertical: F2D



160mm drill centres

Horizontal: F2H Vertical: F2M



160mm drill centres

Horizontal: **F2I** Vertical: F2N



Vertical: E94



160mm drill centres

Horizontal: **F1J** Vertical: **F1D**



224mm drill centres

Vertical: F1F



128mm drill centres

Vertical: F2F



128mm drill centres

Vertical: F2E



128mm drill centres

Vertical: F2R



128mm drill centres

Vertical: F2C



160mm drill centres

Horizontal: F1G Vertical: E79



160mm drill centres

Horizontal: **F2G** Vertical: F2L



160mm drill centres

Vertical: F2S



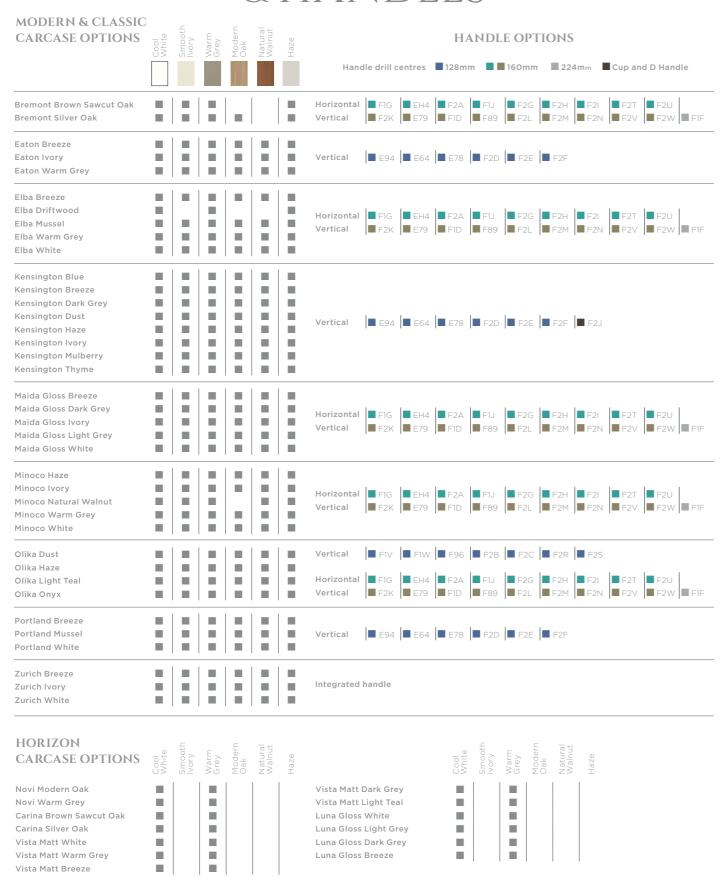
Horizontal: F2T Vertical: F2V



160mm drill centres

Horizontal: **F2U** Vertical: **F2W**

CABINET COLOURS & HANDLES



Definitive by moores

FINISHING TOUCHES

PREMIUM WORKSURFACES

The realistic designs of our Synchronised Structured Worktops add a new dimension and potential for the kitchen ranges. The choice of designs work really well for both the classic range and the contemporary handleless range.





Mocca Vintage Oak















LAMINATE WORKSURFACES


40mm postformed laminate worksurface and upstand finishes

Terrazzo 6 Terrazzo White 6 Tippo White 6 Kashmir Granite 6 Basaltino 6 Bellato Grey 3 Carrarra Marble 3 Tippo Grey 6 Galaxy Black 6 Black Limestone 6 Classic Wenge 6 Ponderosa Pine 3 Limed Wenge 6 3 3mm radius on front edge 6 6mm radius on front edge

Natural Timber Block 6

Torinino Oak 3

40mm square edged laminate worksurface and upstand finishes

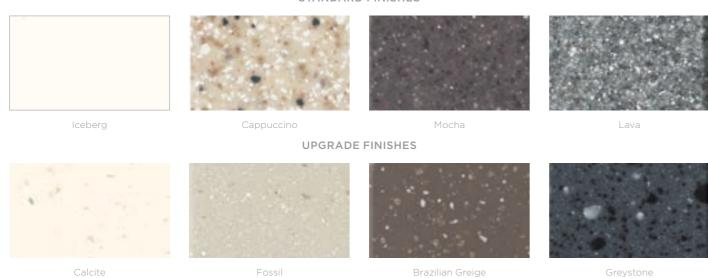


SOLID WORKSURFACES

MAIA

Maia designer worksurfaces are attractive and durable, representing a truly innovative solid surface alternative to natural stone. Available in a variety of exciting colour options, all Maia worksurfaces are heat resistant to 130°C, impenetrable to dust, dirt and bacteria, and are easy to clean. The product can be fitted on site by kitchen fitters.

STANDARD FINISHES




GRANITE

Attractive, practical and hygienic - an ideal choice for worktops. Granite has a lovely glossy finish when polished, which is highly durable. It is also waterproof, scratch and heat resistant, keeps its colour and wipes clean easily.



Standard profile





Silestone is the only quartz worktop with inbuilt bacteriostatic protection, available in an array of colours and textures. It boasts high stain, scratch and heat resistance.

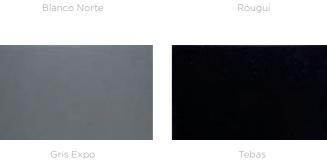


Iron Bark









CORIAN®

Corian® is an advanced composite of natural minerals and pure acrylic polymer. It creates a stone-hard surface that can be shaped to meet almost any design or shape.











Glacier White



Midnight Bone

FRAMING PANELS & PLINTHS

Seamless design for a truly coordinated look, where all components are in sync. Our range of panels and plinths are available to coordinate with all door colours.

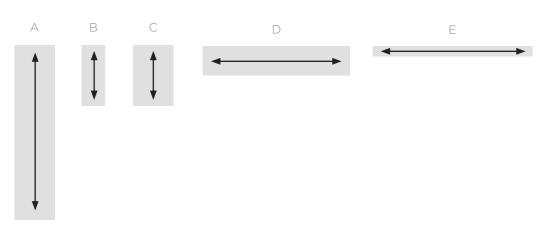
CLASSIC AND MODERN FRAMING PANELS & PLINTHS

A Tall end	B Wall panel	C Base panel	D Flyover shelf	E Plinth
2400 x 595mm	776 x 355mm	910 x 595mm	2000 x 355mm	147 x 2700mm
2400 x 690mm	939 x 355mm	910 x 690mm		
2400 x 910mm	939 x 405mm	910 x 890mm		
	1353 x 405mm	910 x 1190mm		

HORIZON FRAMING PANELS & PLINTHS

A Tall end	B Wall panel	C Base panel	D Flyover shelf	E Plinth
2400 x 595mm	776 x 355mm	910 x 595mm	2000 x 355mm	147 x 2700mm
2400 x 690mm	939 x 355mm	910 x 690mm		
2400 x 910mm	939 x 405mm	910 x 890mm		
	1353 x 405mm	910 x 1190mm		

GRAIN DIRECTION



REPLACEMENT END PANELS

All Definitive kitchens are now available with optional replacement end panels that match the door finish. Popular finishes such as gloss white, gloss grey, gloss ivory and driftwood can now have a fully coordinated look. The panels are factory fitted to replace the standard carcase panel, which provides a totally seamless appearance.

Replacement end panels are available for wall units, larder units and appliance housings.



LIGHTING

UNDER CABINET LIGHTS



TRILIGHT

Lights per converter: 1-5





SIRIUS FLAT PANEL LIGHT

Lights per converter: 1-2 Order code: **4001 76**





DESIGNER TRILIGHT

Lights per converter: 1-5 Order code: 2103 99





LED SURFACE LIGHT

Lights per converter: 1-5 Order code: 2103 98





LED DOWNLIGHT

Lights per converter: 1-6





SURFACE MOUNTED SLIM LIGHT WITH IR SENSOR

Lights per converter: 1-5 Order code: 4001 78





TABLET STYLE LED **CABINET LIGHT**

Lights per converter: 1-3 Order code: **4001 75**





SIRIUS CIRCLE CABINET LIGHT

Lights per converter: 1-6 Order code: **400177**





SIRIUS SQUARE CABINET LIGHT

Lights per converter: 1-10 Order code: **400179**





FLOATING SHELF

Built-in converter 400180 (600m) 400181 (900mm)





LED CONVERTER

This convertor is for use with the under cabinet lights and not with the LED strip lights Order code: 4001 33



PLINTH LIGHTS



SQUARE LED PLINTH LIGHT

Includes 3 x lights and 1 x converter Order code: 2103 66





ROUND LED PLINTH LIGHT

Includes 4 x lights and 1 x converter Order code: 4001 28





SIRIUS ROUND LED PLINTH LIGHT

Includes 4 x lights and 1 x converter Order code: 400190



LED LIGHT STRIPS & ACCESSORIES

Available in Cool White (CW), Warm White (WW), Natural White (NW)



2M FLEXIBLE LED STRIP

2 x 1m strip and 1 x converter

4001 24 (2m CW inc. converter) 2104 20 (Additional 1m CW strip) 4001 60 (2m WW inc. converter) 2104 21 (Additional 1m WW strip) 4001 82 (2m NW inc. converter)

4001 86 (Additional 1m NW strip)



5M FLEXIBLE LED STRIP

5 x 1m strip and 1 x converter

4001 61 (5m WW inc. convertor) 4001 83 (5m NW inc. convertor)

4001 25 (5m CW inc. convertor) 2104 20 (Additional 1m CW strip) 2104 21 (Additional 1m WW strip) 4001 86 (Additional 1m NW strip)



1M/5M LINK CABLE

2104 23 (1m) 2104 19 (5m)



SHORT DISTRIBUTION LEAD

Order code: 2104 22



Y SPLITTER

Order code: 2104 18

LED STRIP LIGHT CHANNELS/DIFFUSERS



1M RECESSED ALUMINIUM CHANNEL DIFFUSER

Order code: 2104 16



1M SURFACE MOUNTED ALUMINIUM CHANNEL DIFFUSER

Order code: 2104 17



ANGLED EXTRUSION INC. DIFFUSER END CAPS

4001 84 (1m) 400185 (2m)

SINKS



ATHENA 1.0

Stainless steel single bowl sink and drainer - reversible

Minimum base unit size: **500mm** Order code: **815 24**



ATHENA 1.5

Stainless steel 1.5 bowl sink and drainer - reversible

Minimum base unit size: **600mm** Order code: **814 46**



ATHENA 2.0

Stainless steel 2.0 bowl sink and drainer - reversible

Minimum base unit size: **800mm** Order code: **815 34**



DEBUT 150

Granite 1.5 bowl sink and drainer

Minimum base unit size: **600mm**Order codes:

815 36 - Champagne 815 37 - Polar White 815 38 - Stone Grey 815 39 - Jet Black



SILHOUETTE 150

Stainless steel 1.5 bowl sink and drainer

Minimum base unit size: 600mm

815 51 LHD (left hand drainer) 815 50 RHD (right hand drainer)



BELFAST

White ceramic Belfast style sink

Minimum base unit size: **600mm** Order code: **811 04**



ASTRIS UNDERMOUNT 1.5

Stainless steel 1.5 bowl undermount sink

Minimum base unit size: **600mm** Order codes:

814 45 LHD (left hand drainer) 814 44 RHD (right hand drainer)



ASTRIS UNDERMOUNT SMALL SINK

Stainless steel undermount sink

Minimum base unit size: **300mm** Order code: **815 35**



VELA 100

Stainless steel single bowl sink and draine

Minimum base unit size: 500mm

815 42 LHD (left hand drainer) 815 41 RHD (right hand drainer)



VELA 150

Stainless steel 1.5 bowl sink and drainer

Minimum base unit size: 600mm

815 44 LHD (left hand drainer) 815 43 RHD (right hand drainer)



ASTRIS MEDIUM SINK

Stainless steel undermount sink

Minimum base unit size: **450mm** Order code: **814 43**

ASTRIS LARGE SINK

Stainless steel undermount sink

Minimum base unit size: **500mm** Order code: **814 56**



SEATTLE 1.0

Stainless steel single bowl sink & drainer - reversible

Minimum base unit size: **500mm** Order code: **813 91**



SEATTLE 1.5

Stainless steel 1.5 bowl sink & drainer - reversible

Minimum base unit size: 600mm Order code: 813 92

TAPS



BRISTAN **CHAMPAGNE**

Easy fit monobloc sink mixertap

Minimum working pressure: 0.5 bar Order code: **806 47**



BRISTAN RENAISSANCE

Chrome mixertap

Minimum working pressure: 0.3 bar Order code: **806 48**



BRISTAN OVAL

Minimum working pressure: 0.1 bar Order code: **805 58**



BRISTAN **PRISM**

Minimum working pressure: 0.2 bar Ceramic disc cartridge Order code: **805 59**



BRISTAN

CARAMEL

Chrome mixertap

Minimum working pressure: 0.3 bar Order code: **806 53**



BRISTAN **MELBA WHITE**

Chrome mixertap

Minimum working pressure: 1.0 bar Order code: **806 54**



BRISTAN **MELBA BLACK**

Minimum working pressure: 1.0 bar Order code: **806 55**



BRISTAN **VEGAS (BRUSHED)**

Brushed nickel mixertap

Minimum working pressure: **0.5 bar** Order code: **806 56**



BRISTAN **SENTINEL**

Minimum working pressure: 0.2 bar Quarter/half turn ceramic disc valves; dual flow Order code: **805 60**



BRISTAN **TARGET**

Chrome mixertap

Minimum working pressure: 0.1 bar Order code: 805 61



BRISTAN **ARTISAN**

ım working pressure: **0.5 bar** Order code: **805 67**



BRISTAN **ARTISAN WITH**

FILTER

Minimum working pressure: 0.5 bar Standard valve; dual flow Order code: **805 68**

Chrome mixertap



BRISTAN **MONZA (BRUSHED)**

Brushed nickel mixertap

Minimum working pressure: 0.2 bar Order code: **806 57**



BRISTAN **ARTISAN (BRUSHED)**

Brushed nickel mixertap

Minimum working pressure: $0.5 \ bar$ Order code: **806 58**



BRISTAN **OVAL (BRUSHED)**

Brushed nickel mixertap

Minimum working pressure: 0.1 bar Order code: **806 59**



FOCUS E2

Chrome, single lever mixertap

Order code: 805 81



BRISTAN **SAFFRON**

Minimum working pressure: 1.5 bar Order code: **806 49**



BRISTAN **AMERETTO**

Minimum working pressure: **0.4 bar** Order code: 806 50



BRISTAN **THYME**

n working pressure: **0.4 bar** Order code: **806 51**



BRISTAN **CHIVE**

um working pressure: **0.3 bar** Order code: **806 52**



COLOUR	FLOW LIMITED TO	CODE
Pink	1 litre per minute	806 37
Olive	2 litres per minute	806 38
Brown	3 litres per minute	806 39
Grey	4 litres per minute	806 40
Yellow	5 litres per minute	806 41
Black	6 litres per minute	806 42

FLOW LIMITERS FOR TAPS & MIXERS

of part G of the Building Regulations and the code for Sustainable Homes. Suitable with all of the shown Bristan taps.

COLOUR	FLOW LIMITED TO	CODE
Pink	1 litre per minute	806 37
Olive	2 litres per minute	806 38
Brown	3 litres per minute	806 39
Grey	4 litres per minute	806 40
Yellow	5 litres per minute	806 41
Black	6 litres per minute	806 42

pilliar taps, basin and sink mixers

Operating pressure range: minimum 1.0 bar, maximum 5.0 bar

All flow limiters accurate +/- 10%

Flow limiting flow straighteners aerates the water for a softer, nonsplashing flow

Flow limiting flow straighteners can be easily retro fitted in





PULL-OUT STORAGE

Interior fittings allow you to maximise your storage within your drawers and units. Our clever storage solutions allow you to tailor your kitchen to your requirements, enabling you to work efficiently in the kitchen.















ACCESSORIES

No kitchen is complete without those finishing touches that make your space work for you.

CUTLERY TRAYS



ADJUSTABLE TIMBER TRAYS

Intivo Drawers Order codes:

2103 45 (400mm, 450mm, 500mm, 600mm) 2103 46 (800mm, 900mm, 1000mm)



PLASTIC TRAYS

To suit drawer widths 400mm, 450mm, 500mm, 600mm, 800mm, 900mm and 1000mm. Available in 400mm, 500mm, 600mm, 800mm, 900mm and 1000mm widths.

Intivo Drawers Order codes:

2101 87 (400mm) 2101 88 (500mm) 2101 89 (600mm) 2101 90 (800mm) 2101 99 (900mm) 2101 91 (1000mm)

SPLASHBACKS











Light Grey

Aubergine











770mm height x 600mm width Order code: **1610 54**

750mm height x 900mm width Order code: **1610 55**

BINS



WASTE BIN Conventional & waste-sorting Order code: **4000 21**



30 LITRE BIN 3 x 10 litres

Order code: 2102 27



40 LITRE BIN

1 x 20 & 2 x 10 litres

Order code: 2102 18



68 LITRE BIN

With or without 90° hinge. 1 x 34 & 2 x 17 litres. Minimum 600mm unit.

> Order code: 2104 07 (without 90° hinge) 2104 08 (with 90° hinge)

MISCELLANEOUS



ROUND SUPPORT LEG Order code: 2102 18



POP-UP **SOCKET** Order code: 2103 04



Order code: 1610 34



WORKTOP HOT RODS

Order code: 2103 67



STAINLESS STEEL PLINTH

Order code:

2104 33 (for 500 base unit) **2104 34** (for 600 base unit) **2104 35** (for 800 base unit) **2104 36** (for 900 base unit) **2104 37** (for 1000 base unit) **2104 38** (for 1200 base unit)

UNIT

LINERS

APPLIANCES

Finish your kitchen in style. Definitive brings you a selection of appliances from some of the biggest names on the market.



To ensure that we can offer a beginning-to-end solution, Moores supply a full range of appliances. This allows us to offer a comprehensive range of built-in and freestanding appliances covering a variety of specifications and price points.

A group of brands renowned for high performance, innovative products with features that deliver real benefit, all designed to satisfy emerging needs and expectations.

A selection of appliances we supply:

















Definitive by moor∈s

CABINET SPECIFICATION

MODERN & CLASSIC

Introducing the Modern & Classic cabinet with a choice of 6 stunning colour finishes.



Concealed wall hanging brackets with

Concealed clip-on hinges with integrated

locking mechanism

ABS edging

soft close

Stapled HDF back

Glue and dowel construction

















Door fronts can easily be detached

Shelves are adjustable for height and are with anti tilt solution

Carcases are manufactured from high density, fine surface 18mm coreboard

All base and tall units are supplied with adjustable legs

Base unit plinths are removable to allow access for cleaning and maintenance

HORIZON

Introducing the Horizon cabinet range with a choice of 2 colour finishes. Specifically designed for the Horizon handleless range.















Concealed wall hanging brackets with locking mechanism

Glue and dowel construction

ABS edging

Concealed clip on hinges with integrated soft close

Stapled HDF back











Top rail set below handle trim is stylish and provides rigidity

Some unit types utilise a push to open mechanism as standard to continue the

Shelves are adjustable for height and are held in position with metal shelf bearers with anti tilt solution

Carcases are manufactured from high density, fine surface 18mm coreboard

All base and tall units are supplied with adjustable legs

Base unit plinths are removable to allow access for cleaning and maintenance

Two drawer units are provided with a central trim, three and four drawer units have a push to open system on the lower





Moores Group

Thorp Arch Estate Wetherby, West Yorkshire

T: 01937 842 394 **F**: 01937 845 396

www.moores.co.uk



facebook.com/MooresFurniture



pinterest.com/mooresfurniture



twitter.com/mooresgroup



youtube.com/user/MooresFurniture

















Ref 1030 No 6, October 2018

As no two trees are identical, please note that natural timber doors may vary in colour texture and grain pattern. Conditions in the home such as sunlight, cleaning chemicals, polishes and smoke can affect the colour of wood over time. Kitchen furniture is made up of a combination of different materials and whilst Moores do their utmost to minimise these shades variations, we are not able to guarantee totally matching colours. Commercial constraints preclude the hand selection of every component. With effect from the issue date shown until replaced by a new edition. E&OE. The colours and finishes reproduced in this catalogue may vary from the actual colours due to the limitations of the printing process.

In the interest of continuous product improvement Moores reserve the right to alter specification as necessary.