C-more Micro 6-inch TFT EA3 Touch Panel

Model <u>EA3-T6CL</u> **C-more** 6-inch Micro touch panel has a 5.7-inch TFT LCD 320 x 240 pixel display and a palette of 32K colors for customizing objects, screen backgrounds and displaying bitmap graphics. It features five user-defined function keys, each key with a user-defined red LED indicator. The **C-more** 6-inch Micro TFT panels are powered from a Class 2, 12-24 VDC power supply*. The panel is NEMA 4/4X indoor when installed correctly.



*NOTE: Recommended DC power supply to power the *C-more* Micro Panel, AutomationDirect Part No. <u>PSL-24-010</u>.

Features

- Touch screen display
- Free downloadable programming software
- 320 x 240 pixel display with up to 40 lines by 80 characters of text and graphics in landscape mode
- Up to 40 characters of dynamic text with embedded variables and phrases mixed with graphics
- Five programmable function keys can change with every screen. Can increment / decrement values, trigger recipes, view index of screens.
- 32K colors
- Optional replaceable clear screen overlay
- 6MB memory
- Supports Ethernet expansion module (EA-ECOM)
- Built-in USB type B programming port
- Built-in 15-pin serial communications port
- Built-in RJ12 serial communications port
- Built-in Alarm Control setup that activates beep, backlight flash, customized alarm banner, and red LED blinking
- 0 to 50 °C (32 to 122 °F) operating temperature range (IEC 60068-2-14)
- NEMA 4/4X, IP65 compliant when mounted correctly, indoor use only
- UL, cUL & CE agency approvals
- 2-year warranty from date of purchase

0.26

[6.5]

R0,12 [R3.0]

TYPICAL

Panel Cutout

0.26


[6,6]

4,81 +0.04 [122.2]+1 [122.2]-1

0.26

Function	Available
Ethernet	Optional (EA-ECOM)
USB Programming Port	Yes
Serial RJ12 Port	Yes
Serial DB15 Port	No

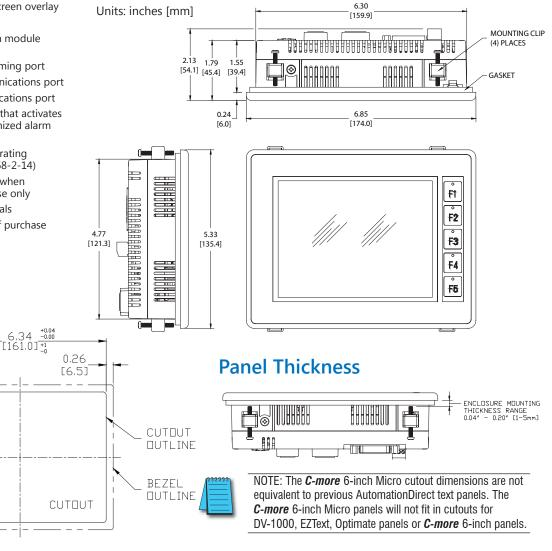
Part No. EA3-T6CL





*NOTE: The EA3-T6CL can be powered through the USB port when connected to a PC for programming, the screen brightness is diminished because the panel is running in Low-Power Mode. For full brightness, connect an external Class 2, 12-24 VDC power source to the 6" panel's power connection. An external Class 2, 12-24 VDC power source must be used when the panel is installed in its application.

Dimensions



Operator Interface tCMM-35

C-more Micro 6-inch, 8-inch and 10-inch EA3 Panel Specifications

	3-T6CL, EA3-T8CL and EA		
art Number:	<u>EA3-T6CL</u>	<u>EA3-T8CL</u>	<u>EA3-T10CL</u>
	320 x 240 pixel LCD display (Landscape mode),	800 x 600 pixel LCD dis	nlav (Landsaana moda)
escription:	(Landscape mode), 800 x 600 pixel LCD display (Landscape mode), Five user defined keypad function Seven user defined keypad function buttons with		
	buttons with five user defined LED	seven user define	
	indicators		
)isplay:			
• Туре	5.7" TFT Graphical type with LED Backlight	8.4" TFT Graphical type with LED Backlight	10.4" TFT Graphical type with LED Backlight
Resolution	320 (W) x 240 (H) pixel (Landscape Mode) 800 (W) x 600 (H) pixel (Landscape Mode) 240 (W) x 320 (H) pixel (Portrait Mode) 600 (W) x 800 (H) pixel (Portrait Mode)		
• Color		32768 colors	
 Display Brightness (Reference) 	270 nits (typ)	295 nits (typ)	270 nits (typ)
• Viewing Area Size	4.57" (W) x 3.44" (H) [116.2 mm x 87.4 mm]	6.86" (W) x 5.17" (H) [174.2 mm x 131.2 mm]	8.46" (W) x 6.41" (H) [214.8 mm x 162.7 mm]
Active Area Size	4.54" (W) x 3.40" (H)	6.71" (W) x 5.03" (H)	8.31" (W) x 6.24" (H)
	[115.2 mm x 86.4 mm]	[170.4 mm x 127.8 mm]	[211.2 mm x 158.4 mm]
Contrast / Brightness	,	d from the panel's built-in configuration setu	
Viewing Angle	3, 9 o'clock axis -> 80 degrees 6 o'clock axis -> 65 degrees	3, 9 o'clock axis -> 80 degrees 6 o'clock axis -> 60 degrees	3, 9 o'clock axis -> 80 degrees 6 o'clock axis -> 80 degrees
(Landscape Mode)	12 o'clock axis -> 80 degrees	12 o'clock axis \rightarrow 80 degrees	12 o'clock axis -> 60 degrees
acklight:	· · · · · ·		
• <i>Typ</i> e		LED	
• Color		White	
User Replaceable		No	
ouch Screen:	1		
•Туре		Analog resistive, single touch*	
Operation		82 gram force [0.8 N] maximum	
• Life		Minimum of 1,000,000 cycles	
eatures:			
User Memory	6MB	301	MB
Number of Screens	U	Ip to 999 – limited by project memory usage	e
• Beep (Internal)		Yes	
	Five user defined function key buttons	Seven user defined function	key buttons with the ability to
 Keypad Function Buttons 	with the ability to customize label with an overlay.	customize label	with an overlay.
	Minimum of 500,000 cycles	Minimum of 5	UU,UUU cycles
 Keypad Function Button LEDs 	Each function ke	y button includes a red LED that can be us	er programmed.
Programming Port		USB 2.0 Type B	
Serial Communications		RJ12 serial communications port (RS-232) b serial communications port (RS-232, RS-	485 / 422).
 Ethernet Communications 			
creen Objects			
Functional Devices	Pushbutton, Switch, Indicator Button, Indicator Light, Graphic Indicator Light, Numeric Display, Numeric Entry, Inc/Dec Valu Bar Graph, Bitmap Button, Static Bitmap, Dynamic Bitmap, Recipe Button, Static Text, Lookup Text, Dynamic Text, Screer Change Pushbutton, Screen Selector, Adjust Contrast, Function, Key Configuration Object, Real Time Graphics Line Graph, Analog Meter.		
Static Shapes	, .,	Lines, Rectangles, Circles and Frames	
Displayable Fonts	Fixed fonts: 4x6. 6x6. 6x6B. 6x8. 8x	•	6, 32x32, 32x64, and Windows fonts
	Fixed fonts: 4x6, 6x6, 6x6B, 6x8, 8x16, 8x32, 8x64, 16x16, 16x32, 16x64, 32x16, 32x32, 32x64, and Windows fonts nd to a single touch. If it is touched at multiple points at the same time, an unexpected object may be activated.		

C-more Micro 6-inch, 8-inch and 10-inch EA3 Panel Specifications


EA3-T6CL, EA3-T8CL and EA3-T10CL Specifications (cont'd)					
Part Number:	<u>EA3-T6CL</u>	<u>EA3-T8CL</u>	<u>EA3-T10CL</u>		
Electrical:	- -	` `			
• Input Power	10.2 - 26.4 VDC; Class 2 or SELV (Safety Extra-Low Voltage) or Limited Energy Circuit power supply 5VDC USB B-Port to PC	10.2 - 26.4 VDC; Class 2 or SELV (Safety Extra-Low Voltage) or Limited Energy Circuit power supply			
Power Consumption	7.5 W (External power supply) 2.0 W (USB)				
 Maximum Inrush Current 	13A for 800µs	10A fo	or 1ms		
 Acceptable External Power Drop Duration 		Maximum 1ms			
Environmental:					
Operating Temperature	0 to 50 °C (32 to 122	°F); Maximum surrounding air temperature IEC 60068-2-14 (Test Nb, Thermal Shock)	rating: 50 °C (122 °F)		
Storage Temperature	-20 to +60 °C (-4 to +140 °F) IEC 60068-2-1 (Test Ab, Cold) IEC 60068-2-2 (Test Bb, Dry Heat) IEC 60068-2-14 (Test Na, Thermal Shock)				
Humidity	5–95% RH (non-condensing)				
Environmental Air	For use in Poll	ution Degree 2 environment, no corrosive g	ases permitted		
Housing Material		ABS Plastic			
Gasket Material		Silicone Rubber			
Overlay Sheet Material		PET			
Vibration	IIEC60068-2-6 (Test Fc)				
• Shock	IEC60068-2-27 (Test Ea)				
• Altitude	Up to 2000m (6562ft)				
• Noise Immunity	(EN61131-2) EN61000-4-2 (ESD), EN61000-4-3 (RFI) EN61000-4-4 (FTB) EN61000-4-5 (Serge) EN61000-4-6 (Conducted) EN61000-4-8 (Power frequency magnetic field immunity)				
		(Local Test) RFI, (145MHz, 440Mhz 10W @ 10cm) Impulse 1000V @ 1µs pulse			
• Enclosure	NEMA 250 type 4/4X indoor use only UL50 type 4X indoor use only IP-65 indoor use only (not tested by UL) (When mounted correctly)				
Agency Approvals	CE (EN61131-2), UL508, CUL Canadian C22.2 No. 142-M95, UL E157382, RoHS (2011/65/EU) To obtain the most current agency approval information, see the Agency Approval Checklist section on the specific part number's web page				
Physical:					
 Enclosure Mounting Thickness Range 		0.04" – 0.2" [1 – 5 mm]			
Mounting Clip Screw Torque Range	21 – 28 oz·in [0.15 – 0.20 Nm]	63 – 77 oz∙in [().45 – 0.55 Nm]		
• Weight	21.1 oz. (600g)	39.9 oz. (1130g)	57.1 oz. (1620g)		

C-more Micro EA3 Series PLC Drivers

PLC Drivers		
Serial - port1 or port2	Serial - port2 only	Ethernet*
AutomationDirect Productivity Series	Allen-Bradley DF1 Half Duplex	AutomationDirect Productivity Series Ethernet
AutomationDirect Do-more / BRX**	Allen-Bradley DF1 Full Duplex	AutomationDirect Do-more / BRX Ethernet
AutomationDirect CLICK	Allen-Bradley PLC5 DF1	AutomationDirect CLICK Ethernet
AutomationDirect K-sequence	Allen-Bradley DH485	AutomationDirect ECOM Ethernet
AutomationDirect DirectNET	GE SNPX (90/30, 90/70, Micro 90, VersaMax Micro)	Modbus TCP/IP
AutomationDirect Modbus (master only)	Mitsubishi FX	Allen-Bradley EtherNet/IP(Client) SLC5/05
Modicon Modbus RTU (master only)	Mitsubishi Q & QnA	Allen-Bradley EtherNet/IP(Client) ENI Adapter
Entivity Modbus RTU (master only)	Omron Host Link (C200 Adapter, C500)	Allen-Bradley EtherNet/IP(Client) MicroLogix 1100/1400
	Omron FINS Serial (CJ1, CS1)	Allen-Bradley EtherNet/IP (Client) Control/CompactLogix (SLC Mapping only)
	Siemens PPI (S7-200 CPU)	
	AutomationDirect SOLO Temperature Controller	
	AutomationDirect GS Drives	
	nd EA3-T4CL. EA3-T6CL, EA3-T8CL and EA3-T10CL rec	uire the optional <u>EA-ECOM</u> module for Ethernet.
Ethernet communications require externation	rnal power supply.	
** <u>BX-P-SER2-RJ12</u> is required		

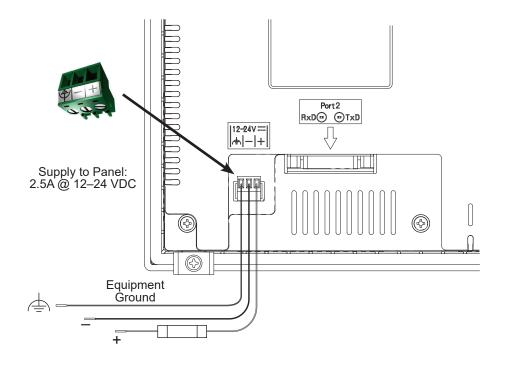
C-more Micro EA3 Series Power Connection Wiring EA3-S3ML-RN and EA3-S3ML-R

- <u>EA3-S3ML-RN</u> and <u>EA3-S3ML-R</u> **C-more** Micro panels are powered during programming from the PC through the USB to RS-232 Programming Cable Assembly, <u>EA-MG-PGM-CBL</u>.
- During operation, <u>EA3-S3ML-RN</u> and <u>EA3-S3ML-R</u> *C-more* Micro panels can be powered from most AutomationDirect PLC's RJ12 serial communications ports by using the <u>DV-1000CBL</u> communications cable.



EA3-S3ML, EA3-T4CL, EA3-T6CL, EA3-T8CL and EA3-T10CL

EA3-S3ML, EA3-T4CL, EA3-T6CL, EA3-T8CL and EA3-T10CL **C-more** Micro EA3 series panels are powered by a Class 2, 2.5 Amp @ 12-24 VDC power source in normal operation.





WARNING: USING A DIFFERENTIAL POWER SUPPLY AND CONNECTION THE USB TO A PC CAN DAMAGE BOTH THE PANEL AND THE PC.

C-more Micro EA3 Series PLC Connections Cabling requirements

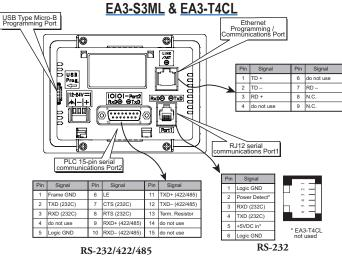
The table below decribes the EA3 series cabling options available for most AutomationDirect PLCs.

available for most AutomationDirect rices.			
EA3 Series Cabling Options			
Part Number	Port1 RJ12 (RS-232)	Port2 15-pin (RS-232) See PLC List A	Port2 15-pin (RS-232) See PLC List B
<u>EA3-S3ML</u>		EA-2CBL	<u>EA-2CBL-1</u>
EA3-S3ML-R	DV-1000CBL*	N/A	N/A
<u>EA3-S3ML-RN</u>			
<u>EA3-T4CL</u>	<u>DV-1000CBL,</u> <u>D0-CBL</u>		EA-2CBL-1
<u>EA3-T6CL</u>			
<u>EA3-T8CL</u>	D0-CBL	EA-2CBL	
<u>EA3-T10CL</u>	DU-CBL		
PLC List A Productivity Series, Do-more / BRX**, CLICK, DL05, DL105, DL205, D3-350, D4-450 phone jack			
PLC List B	D2-250, D250-1, D2-260, DL06 VGA connector		
*Cable can provide +5VDC for panel power **BX-P-SER2-RJ12 is required			

Drivers for your Controller

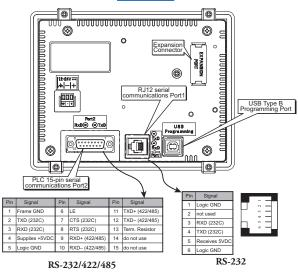
- AutomationDirect Productivity Series serial / Ethernet*
- AutomationDirect Do-more / BRX serial / Ethernet*
- AutomationDirect CLICK (Modbus(master only))- serial / Ethernet*
- DirectLOGIC K-sequence, DirectLOGIC DirectNET, DirectLOGIC Modbus (master only) (Koyo Addressing) DirectLOGIC ECOM Ethernet*
- · Modbus RTU (master only) Modbus TCP/IP*
- Allen-Bradley DF1 Full Duplex, Allen-Bradley DF1 Half Duplex, Allen-Bradley PLC5 DF1, AB DH485, Allen-Bradley EtherNet/ IP (Client) SLC5/05, NET-ENI, MicroLogix 1100/1400*, Control/ CompactLogix (SLC mapping only)
- Omron Host Link (C200 Adapter, C500) Omron FINS serial (CJ1, CS1)
- GE SNPX (90/30, 90/70, Micro 90, VersaMax Micro)
- Mitsubishi Melsec FX
- Siemens PPI
- Entivity Modbus RTU (master only)
- AutomatiionDirect GS Drives
- AutomationDirect SOLO Temperature Controllers
- Mitsubishi Q/QnA

* Ethernet port is built in to EA3-S3ML and EA3-T4CL. EA3-T6CL, EA3-T8CL and EA3-T10CL require the optional EA-ECOM module for Ethernet.

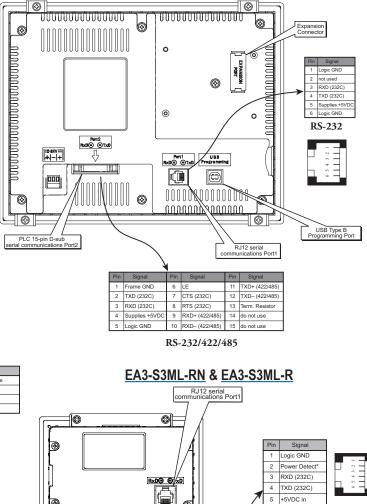


Communication Ports

EA3-T6CL



EA3-T8CL & EA3-T10CL



e

Port1

0

Ð

6

Operator Interface

5 +5VDC in

6 Logic GND


RS-232

tCMM-42

Communication Expansion Module

EA-ECOM Ethernet Communication Module

The EA-ECOM communication module is compatible with EA3 series *C-more* Micro 6-inch, 8-inch and 10-inch panels and most *C-more* panels. It adds an Ethernet (RJ45) port for programming and PLC communications at 10/100 Mbps. *C-more* Micro Software and firmware version 4.0 or later is required. *C-more* Software and firmware version 6.50 or later is required.



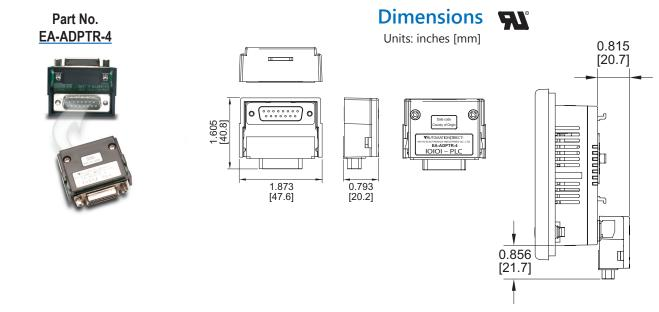
Part Number	<u>EA-ECOM</u>	
Operating Temperature	0 to 50 °C (32 to 122 °F) Maximum surrounding air temperature rating: 50 °C	
Storage Temperature	–20 to +60 °C (–4 to +140 °F)	
Humidity	5–95% RH (non-condensing)	
Environmental Air	For use in pollution degree 2 environment	
Vibration	IEC60068-2-6 (Test Fc), 5-9 Hz: 3.5 mm amplitude, 9-150 Hz: 1.0G, sweeping, at a rate of 1 octave/min. (±10%), 10 sweep cycles per axis on each of 3 mutually perpendicular axes	
Shock	IEC60068-2-27 (Test Ea), 15 G peak, 11ms duration, three shocks in each direction per axis, on 3 mutually perpendicular axes (total of 18 shocks)	
Noise Immunity	NEMA ICS3-304 RFI, (145 MHz, 440 MHz 10 W @ 10 cm) Impulse 1000 V @ 1 μs pulse	
Emission	EN55011 Class A (Radiated RF emission)	
Enclosure (panel door installation)	NEMA 250 type 4/4X indoor use only UL50 type 4X indoor use only IP-65 indoor use only (When mounted correctly)	
Agency Approvals	CE (EN61131-2), UL508, CUL Canadian C22.2 To obtain the most current agency approval information, see the Agency Approval Checklist section on the specific part number's web page	
Mounting Torque	50 oz∙in [0.35 N·m]	
Weight	0.23 lb [105g]	

C-more Micro EA3 Panel Accessories

D-SUB 15-pin 90-degree Communication Port Adapter

The <u>EA-ADPTR-4</u> adapter plugs into the 15-pin serial port on the rear of **C-more** Micro EA3 Series 3-inch*, 4-inch and 6-inch panels to allow a controller communication cable to be plugged in at a 90 degree angle to reduce panel depth requirements. 15-pin straight through pin-out. UL Recognized.

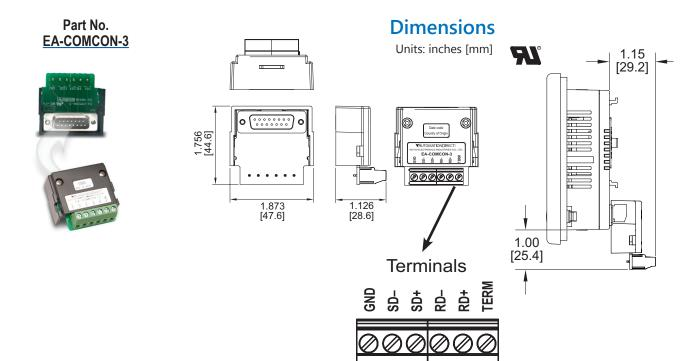
* EA3-S3ML-RN and EA3-S3ML-R are not equipped with a 15-pin serial port.



D-SUB 15-pin to Terminal Block Adapter

The <u>EA-COMCON-3</u> adapter plugs into the 15-pin serial port on the rear of **C-more** Micro EA3 Series 3-inch*, 4-inch and 6-inch panels to allow wire terminal connections for an RS-422/RS-485/DH485 PLC communication cable. UL Recognized.


* EA3-S3ML-RN and EA3-S3ML-R are not equipped with a 15-pin serial port.



C-more Micro EA3 Panel Accessories

Clear Screen Overlay

Optional clear screen overlay used to protect *C-more* Micro displays from minor scratches and wear. <u>EA-MG-COV-CL</u> contains 5 clear screen overlays. All other packages contain 3 clear screen overlays.



Part No. EA-MG-COV-CL

Part No. EA-4-COV3

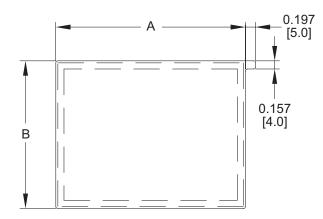
Part No. EA-6-COV2

Part No. EA-8-COV2

Part No. EA-10-COV2

Dimensions

Units: inches [mm]



Part Number	Dimensions - inch [mm]		
	Α	В	
EA-MG-COV-CL	3.13 [79.4]	1.75 [44.4]	
<u>EA-4-COV3</u>	4.15 [105.5]	2.52 [64.0]	
EA-6-COV2	4.91 [124.8]	3.80 [96.4]	
<u>EA-8-COV2</u>	7.32 [185.8]	5.44 [138.2]	
<u>EA-10-COV2</u>	8.91 [226.2]	6.61 [168.0]	

C-more Micro 6-inch EA3 Panel Replacement Parts

Replacement parts at a glance:

Part Number	Description	Price
<u>EA-MG-BZ2-BRK</u>	Panel mounting brackets, replacement. Package of 8. For use with <i>C-more</i> Micro 4in and 6in panels, all 6in bezels, and 3in bezel EA-MG-BZ2.	
EA-MG-DC-CON	DC 3-terminal power connector, replacement. Package of 5. For use with all <i>C-more</i> Micro 4in, 6in, 8in and 10in panels, and power adapters EA-MG-P1 and EA-MG-SP1.	
<u>EA-MG6-S6ML-GSK</u>	Panel mounting gasket, replacement. For use with <i>C-more</i> Micro 6in panels.	
EA-MG6-S6ML-FKL	Function key label insert, replacement. Package of 5. For use with <i>C-more</i> Micro 6in panels. (3) blank labels (1) portrait F1-F5 label (1) landscape F1-F5 label included.	

Panel Mounting Clips Part No. EA-MG-BZ2-BRK



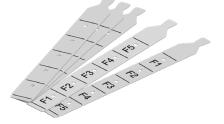
(pk of 8)

DC Power Connector Part No. <u>EA-MG-DC-CON</u>



(pk of 5)

Function Keys Label Inserts Part No. EA-MG6-S6ML-FKL



(pk of 5; 3 blank, 1 F1-F5 for landscape, 1 F1-F5 for portrait)

Panel Gasket Part No. <u>EA-MG6-S6ML-GSK</u>



C-more Micro Communication Cables and Cable Kits

Description	Cable	Deligo
Description	Part Number	Price
Cables for direct connect to panel's serial Port1		
(Panel powered from PLC's serial port.)		-
Networking cable, RS-232 (RJ12 6P6C) to RS-232 (RJ12 6P6C), shielded, 12ft cable length. For use with CLICK, DL05, D2-240, D4-450 and Productivity3000 PLCs.	D0-CBL	
DirectLOGIC DL06 connector, 15-pin D-sub HD15 male to RJ12 female. For use with DL06 CPUs and DL205 D2-250, D2-250-1, D2-260 and D2- 262 CPUs.	<u>FA-15HD</u>	
DirectLOGIC universal cable kit, for use with all DirectLOGIC PLCs with RS-232 ports.	FA-CABKIT	
Communication cable, 6-pin RJ12 to 6-pin RJ11, 2m/6.6ft cable length. For use with any OP400 series OptiMate unit and a D3-340 CPU.	OP-3CBL-1	
Cables used with serial Port2		
Communication cable, 15-pin male D-sub to 6-pin RJ12, shielded, 9.8ft/3m cable length. For use with <i>C-more</i> or <i>C-more</i> Micro panel and AutomationDirect PLCs with RJ12 ports.	EA-2CBL	
Communication cable, 15-pin male D-sub to 15-pin D-sub HD15 male, shielded, 3m/9.8ft cable length. For use with <i>C-more</i> or <i>C-more</i> Micro panel and a DL06, D2-250(-1), D2-260 or D2-262 (bottom port) CPU.	EA-2CBL-1	
Communication cable, 15-pin male D-sub to 4-pin RJ11, shielded, 3m/9.8ft cable length. For use with <i>C-more</i> or <i>C-more</i> Micro panel and a D3-340 CPU top or bottom port.	EA-3CBL	
Communication cable, 15-pin male D-sub to 15-pin male D-sub, shielded, 3m/9.8ft cable length. For use with <i>C-more</i> or <i>C-more</i> Micro panel and a DL405 (top port) CPU.	<u>EA-4CBL-1</u>	
Communication cable, 15-pin male D-sub to 25-pin male D-sub, shielded, 3m/9.8ft cable length. For use with <i>C-more</i> or <i>C-more</i> Micro panel and a D2-DCM, D3-232-DCU, D3-350 (bottom port) or DL405 (bottom port) CPU.	EA-4CBL-2	
Communication cable, 15-pin male D-sub to 8-pin male mini DIN, shielded, 3m/9.8ft cable length. For use with <i>C-more</i> or <i>C-more</i> Micro panel and an Allen-Bradley Micrologix CPU.	EA-MLOGIX-CBL	
Communication cable, 15-pin male D-sub to 9-pin female D-sub, shielded, 3m/9.8ft cable length. For use with <i>C-more</i> or <i>C-more</i> Micro panel and an Allen-Bradley SLC 5/03, 5/04 or 5/05 CPU with DF-1 port.	EA-SLC-232-CBL	
Communication cable, 15-pin male D-sub to 25-pin male D-sub, 3m/9.8ft cable length. For use with C-more or C-more Micro panel and an Allen-Bradley PLC-5 CPU with a DF1 port.	EA-PLC5-232-CBL	
Communication cable, 15-pin male D-sub to 6-pin RJ45, shielded, 3m/9.8ft cable length. For use with <i>C-more</i> or <i>C-more</i> Micro panel and an Allen-Bradley SLC 5/01, 5/02 or 5/03 CPU with a DH485 port cable.	EA-DH485-CBL	
Communication cable, 15-pin male D-sub to 15-pin male D-sub, shielded, 3m/9.8ft cable length. For use with <i>C-more</i> or <i>C-more</i> Micro and GE Fanuc Series 90/30 or 90/70 serial port.	<u>EA-90-30-CBL</u>	
Communication cable, 15-pin male D-sub to 25-pin male D-sub, 3m/9.8ft cable length. For use with <i>C-more</i> or <i>C-more</i> Micro panel and a Mitsubishi FX Series CPU.	EA-MITSU-CBL	
Communication cable, 15-pin male D-sub to 8-pin male mini DIN, shielded, 3m/9.8ft cable length. For use with <i>C-more</i> or <i>C-more</i> Micro panel and a Mitsubishi FX Series CPU.	EA-MITSU-CBL-1	
Communication cable, 15-pin male D-sub to 25-pin male D-sub, shielded, 3m/9.8ft cable length. For use with <i>C-more</i> or <i>C-more</i> Micro panel and an Omron C200 or C500 CPU.	EA-OMRON-CBL	
EA3-T8CL and EA3-T10CL cannot be powered by a PLC and cannot commu USB Programming Port.		-
Note: Adding the optional <u>EA-ECOM</u> module allows communication via (EA3 series only).	an Ethernet conne	ction









EA-OMRON-CBL

EA-MITSU-CBL-1

Operator Interface

tCMM-50



EA-DH485-CBL



EA-90-30-CBL

BL EA-MITSU-CBL

C-more Micro Programming Software

FREE software!

C-more Micro Programming Software can be downloaded at no charge or a CD version may be purchased by ordering <u>EA-MG-PGMSW</u>. The software requires a USB port or Ethernet connection* on your PC to connect to the **C-more** Micro panel. Software Help Files are included in the download. This software programs all the **C-more** Micro panels (does not program the **C-more** 6-inch through 15-inch touch panels).





Note: This software is used to program *C-more* Micro panels only.

Note: The Ethernet port is built in to <u>EA3-S3ML</u> and <u>EA3-T4CL</u>. <u>EA3-T6CL</u>, <u>EA3-T8CL</u> and <u>EA3-T10CL</u> require the optional <u>EA-ECOM</u> module for Ethernet.

Part Number	Panel Software / Firmware Version Required	
EA3-S3ML-RN		
EA3-S3ML-R	4.30 or later	
EA3-S3ML	4.20 or later	
EA3-T4CL		
EA3-T6CL	3.6 or later	
EA3-T8CL	3.5 or later	
EA3-T10CL		

C-more Micro Programming Software is a spin-off of its powerful sibling

C-more Touch Panel. It offers very high end features designed to reduce your configuration time. Simply drag and drop the objects from the object list (right side of screen) onto the screen construction area. Then configure your PLC tags and click on the objects you wish to use. Use the built-in simulator to review your work on your PC before ever downloading your project! The time saving benefits of the *C-more* Micro configuration software could easily pay for the panel. Check out www.CmoreMicro.com to download a free version.

Thumbnail project preview pane

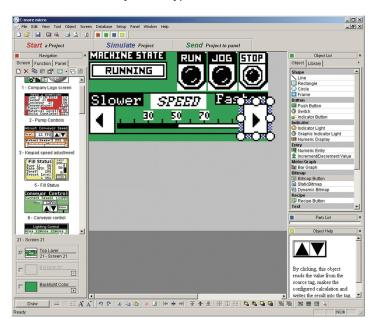
Helps keep track of multi-screen projects.

Built-in project simulator

- Runs your project on your PC
- Test all of your screens before downloading
- Time savings pays for the panel
- Simulate function keys and keypad bezel

Built-in user object/ screen libraries

Save time by re-using your custom objects and screens.



Scrolling object selection window

Lets you find the object you want fast. Just drag and drop it on the screen.

PC requirements

Following are the minimum system requirements for running *C-more* Micro Programming Software, <u>EA-MG-PGMSW</u>, on a PC:

- \bullet Windows $\ensuremath{\mathbbm S}$ Operating System (See automation direct.com for specific operating system requirements.)
- 150 MB free hard-disk space
- CD-ROM or DVD drive for installing software from the CD, or internet access to download free programming software
- USB port to use with the correct Programming Cable Assembly for project transfer from the programming software to the panel

Scrolling help window

Gives you helpful information on each object

Operator Interface tCMM-51