

# **CAMPAIGNS USER GUIDE** SELLER EDUCATION HUB

### **Table of contents**

CONTENT	PAGE
Table of contents	1
Introduction to My Campaigns	2 - 4
Step-by-Step Guide: Seller Nomination	5 - 14
Step-by-Step Guide: Shopee Recommendation	15 - 24
FAQ	25 - 31



# **INTRODUCTION TO CAMPAIGNS**

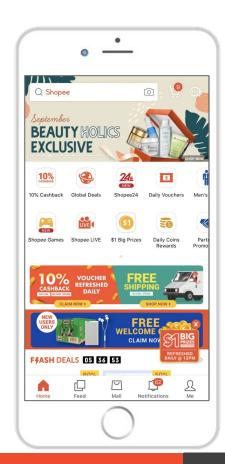
### What are "Campaigns"?

"Campaigns" is a powerful tool in Seller Centre, designed to help you get more orders.

- Shopee Campaigns are featured in highly visible banners on homepage or category pages
- There are 2 ways that you can join Campaigns:
  - 1. Nominate your products relevant to the Campaign, or
  - 2. Approve your products recommended by Shopee for a Campaign

#### Participating in Campaigns will help you to:

- Be more visible and accessible to shoppers
- Attract more clicks
- Increase sales





### Which Campaigns should I join?

#### Join Campaigns relevant to your product category.

Shopee creates various campaigns periodically. You can check Seller Centre for upcoming campaigns relevant to your product category.

For example:

- If you have great offers for beauty products, you can join a Beauty campaign
- If your shop specialises in Electronics, you can join a Home & Lifestyle campaign

#### Nominate your best products and offers.

- Nominate products that meet Campaign criteria such as discount range and stock to increase your chances of being selected.
- Approve products recommended by Shopee for easy nomination.





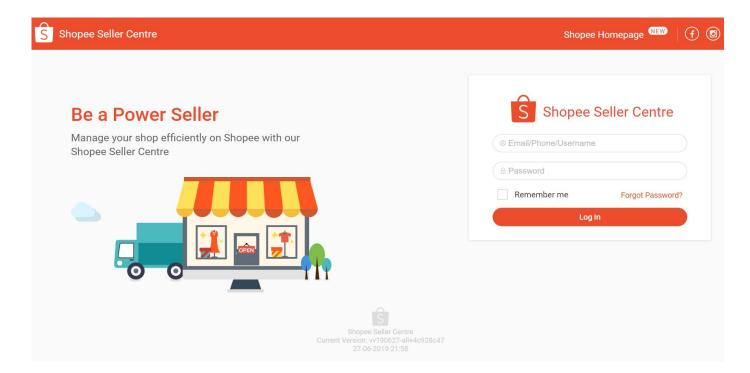
# **STEP-BY-STEP GUIDE : Seller Nomination** Learn how to nominate your products for Shopee's Campaigns

### **Campaigns at a Glance**





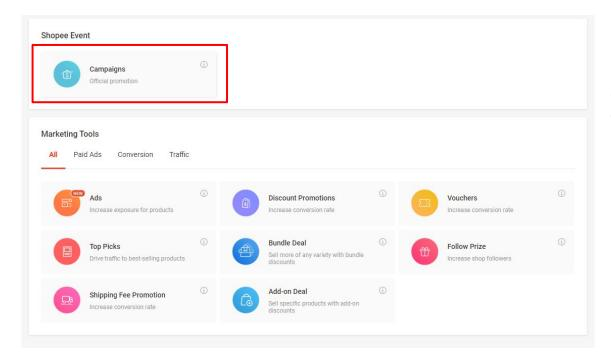
### **1. Login to Shopee Seller Centre**



#### S SELLER EDUCATION HUB MY CAMPAIGNS USER GUIDE

Login to <u>Shopee Seller</u> <u>Centre</u> with your Username and Password

### 2. Under Marketing Centre, click on "Campaigns"



Click here to view campaigns that are available for nomination



### **3. View Campaigns available for nomination**

My Campaigns				🕮 User Manual
All Invitation Nomin	ated Pending Confirmation	19 New		
Input compaign name to sea	rch Q		Show available only	Latest Campaign Creation 🗸
Upcoming 全型SUPER MAR MONTH	Campaign	the campaign theme Period: 2019/03/02 15:00:00 To 2019/03/04 n: 3 sessions available now, only 20 hours 30 1 session with proposed products pending	0 minutes to the earlist endin	
Upcoming ENJOY \$5 OFF WHEN YOU CHECK OUT WITH SINGTEL DASH WITH SINGTEL DASH	Campaign	ut with your Citi Credit Card on Sun Period: 2019/03/02 15:00:00 To 2019/03/04 n: 3 sessions available now, only 3 hours 5 m	4 15:00:00 ninutes to the earlist ending.	2 Edit or Add

#### Select an available Campaign

- If no products have been nominated before, button will display "nominate products"
- 2. If you have nominated products for a campaign, button will display "Edit or Add" for you to make changes to the products nominated

You can also view the nomination status for campaigns that you have nominated products for.

Select a Campaign you wish to join, and click on "**Nominate Products**".



Nominated 12

Passed 4

### 4. Select a session for nomination

Sessions ⑦ All Nominated Pending Co	nfirmation 3
Input session name to search	Q Show available only Latest Campaign Creation V
NOMINATION COMING starts in 2 hours 54 minutes	Upcoming       Check out with your Citi Credit Card on Sundays to enjoy \$10 sitewide!
NOMINATION ON ends in 12 hours 16 minutes	Upcoming Use Shopee Coins to redeem irresistible partner deals from Goldenss   1 Session Period: 2019/03/02 15:00:00 To 2019/03/04 15:00:00 Nominated 12 Passed 4 Pending confirmation 2 Go Confirm >
NOMINATION ON ends in 12 hours 16 minutes	Upcoming       Use Shopee Coins to redeem irresistible partner deals from        2         Session Period: 2019/03/02 15:00:00 To 2019/03/04 15:00:00       Nominate Products         Your Shop is qualified       Pending confirmation 2 Go Confirm >

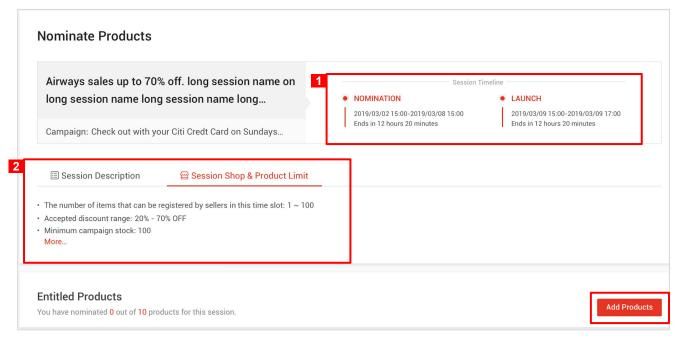
#### After selecting a Campaign, select a Session timing to join.

- If no products have been nominated before, button will display "nominate products"
- 2. If you have nominated products for a session, button will display "Edit or Add" for you to make changes to the products nominated

Select a session you wish to join, and click on "Nominate Products".



### 5. Nomination period and product criteria



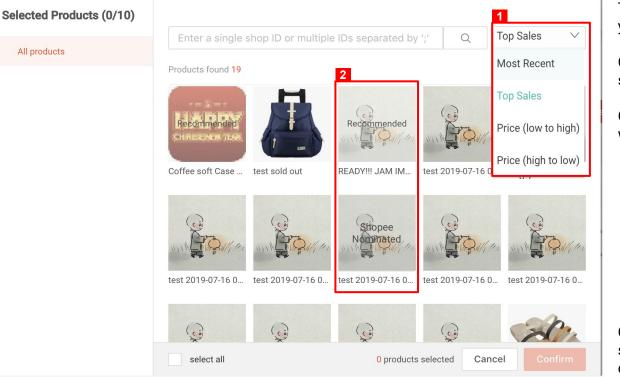
After selecting a Session, please take note of campaign details:

- Nomination period & Launch timing: You will not be able to make changes to nominated products after nomination period ends)
- 2. Session Product Criteria: Only products that meet these criteria will be approved during the review period. Click "More..." to see the full product criteria list

Click "Add Products" to start selecting products to nominate.



### 6. Select your products to be nominated



SELLER EDUCATION HUB

MY CAMPAIGNS USER GUIDE

This product selector displays all products in your shop.

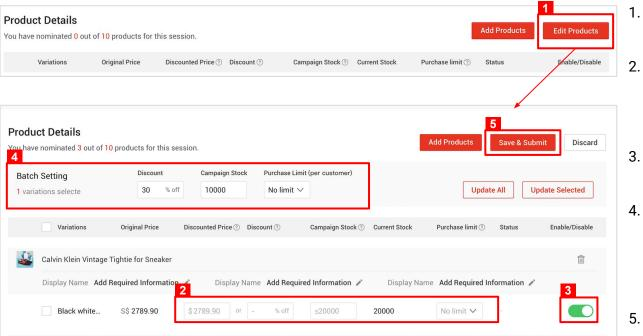
Click on the **drop-down filter** for easier selection of your products

Greyed out items cannot be selected. Items will be greyed out if:

- a. Product is sold out
- b. Product does not fulfill product criteria
- c. **Shopee Nominated**: Product has been nominated by Shopee directly for Campaign session
- d. **Recommended**: Product has been recommended by Shopee and is pending your approval

Click **"Confirm**" to save the products selected and move on to input product details.

## 7. Input details and enable your products for nomination



- Click on "Edit Products" to access the product editor in Product Details page.
- . Input details:
  - Discount %
  - Campaign stock to be reserved
  - Purchase limit for buyer
- Remember to enable the item (toggle on: green) so that it will be nominated.
- Use Batch Edit to update
  - all product variations (click Update All).
  - selected products only (click Update Selected)
- 5. Click "Save & Submit" to save changes

### 8. You've successfully nominated your products

	ct Details							Add Products	Edit Produ
u have	nominated 0 out	of 10 products for	this session.						
	Variations	Original Price	Discounted Price	Discount 🕐	Campaign Stock 🕥	Current Stock	Purchase limit ⑦	Status	Enable/Dis
<u></u>	Calvin Klein Vint	age Tightie for Sne	eaker						
	Display Name	Session Name Ses	sion	Display Name Session Name Session			splay Name Session N	1 Session	
	Black white	S\$ 2789.90	\$69.90	30% OFF	10000	20000	No limit	Approved	Enable
	Glashütte Origin	al Groach BPN Har	ndbag						
	Display Name	Displa	y Name 📕	Display Name 🛛 👖					
	Wave point	S\$ 200.90	\$ 69.90	30% OFF	10000	12000	No limit	Rejected 🕚	2a <sup>ble</sup>
	Blue	S\$ 200.90				30	÷	8	Disable (
	Dark Grey	S\$ 200.90	\$ 69.90	30% OFF	10000	10000	No limit	🔇 Under Review	Enable
<u></u>	Calvin Klein Vint	age Tightie for Sne	eaker						
	Display Name	Session Name Ses	sionam	Display Name Ses	sion Name Sessionam	Di	splay Name 🛛 👔		
	Black white	S\$ 2789.90	\$69.90	30% OFF	10000	20000	No limit	Approved	Enable
	Glashütte Origin	al Groach BPN Har	ndbag						
	Display Name	Session Name Ses	sionam	Display Name Session Name Sessionam			Display Name Session 1 ame Sessionam		
	Wave point	S\$ 200.90	\$ 69.90	30% OFF	10000	12000	No limit	Under Review	Enable
	Blue	S\$ 200.90	<b>b</b> \$ 69.90	30% OFF	10000	10000	No limit	Approved	Enable
		S\$ 200.90	\$ 69,90 ①	30% OFF >	10000	10000		Approved	Enable

#### Check back on Product Details page for status updates on your nominated products

- 1. You will be able to see the status of nomination:
  - Approved
  - Rejected (hover over "i" to find reason)
  - Under Review
- 2. Highlighted components indicate that there has been a change made by Shopee:

Example

- a. "Disable" highlighted
  - Item has been rejected by Shopee, please hover over "i" to find out reason for rejection
- b. Price highlighted
  - Price of item has been edited by Shopee team, hover over "i" to find out reason for change in price



# **STEP-BY-STEP GUIDE : SHOPEE RECOMMENDATION** Learn how to nominate your products recommended by Shopee

### **Campaigns at a Glance**

Login to Shopee Seller Centre

~

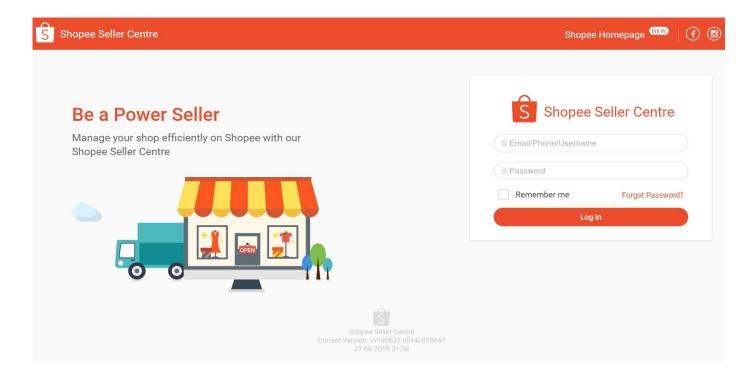
Under Marketing Centre, click on Campaigns. View **Pending Confirmation** tabs to see campaigns with recommendations

View products recommended by Shopee in the Proposed tab Edit products, or Approve or Reject the nomination

Once nomination is approved, **you're done!** 




### **1. Login to Shopee Seller Centre**



#### S SELLER EDUCATION HUB MY CAMPAIGNS USER GUIDE

Login to <u>Shopee Seller</u> <u>Centre</u> with your Username and Password

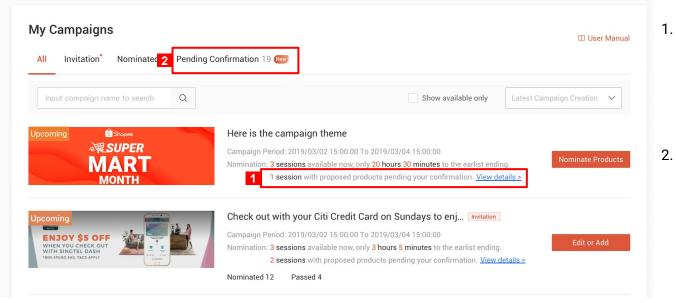
### 2. Under Marketing Centre, click on "Campaigns"



Click here to view campaigns that are available for nomination



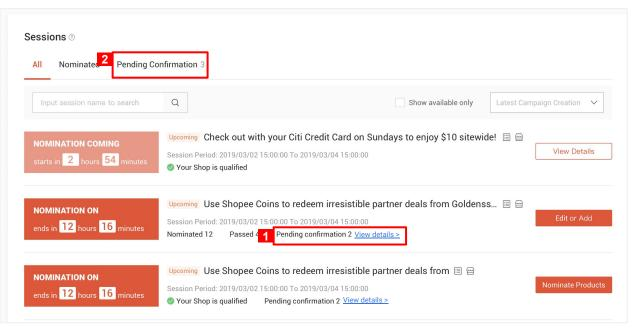
## **3. View Campaigns with Shopee-recommended products**



- The number of sessions which are pending your confirmation will be shown
  - a. Click "View Details" to directly view the pending sessions in the campaign
- 2. To immediately view the list of campaigns with recommended products, click on the "**Pending Confirmation**" tab



## 4. View Sessions with Shopee-recommended products



After selecting a campaign, its session list will be displayed.

- 1. The number of products which are pending your confirmation will be shown
  - a. Click "View Details" to directly view the products pending in the session
- 2. To immediately view the list of sessions with recommended products, click on the "**Pending Confirmation**" tab



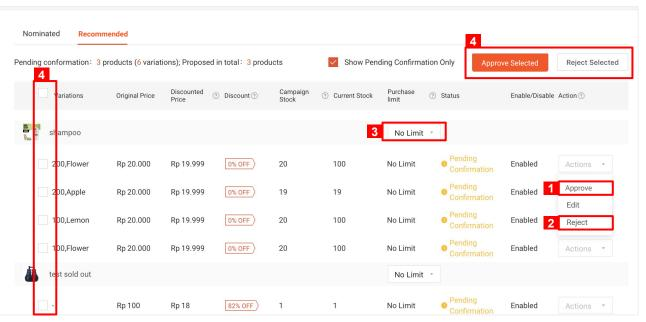
# **5. View Shopee-recommended Products pending your approval**

Nominated 1	mmended								
Pending conformation:	3 products (6 variat	ions); Proposed	d in total: <mark>3</mark> proc	ducts 2	Show Pen	iding Confirmati	on Only Confi	rm Selected	Reject Selected
Variations	Original Price	Discounted Price	⑦ Discount ⑦	Campaign Stock	⑦ Current Stock	Purchase limit	⑦ Status	Enable/Disable	e Action ?
shampoo						No Limit	¥		
200,Flower	Rp 20.000	Rp 19.999	0% OFF >	20	100	No Limit	Pending Confirmation	Enabled	Actions *
200,Apple	Rp 20.000	Rp 19.999	0% OFF	19	19	No Limit	Pending Confirmation	Enabled	Confirm Edit
100,Lemon	Rp 20.000	Rp 19.999	0% OFF	20	100	No Limit	Pending     Confirmation	Enabled	Reject
100,Flower	Rp 20.000	Rp 19.999	0% OFF	20	100	No Limit	• Pending Confirmation	Enabled	Actions •
test sold out						No Limit			
-	Rp 100	Rp 18	82% OFF	1	1	No Limit	Pending Confirmation	Enabled	Actions *

After selecting a session, view your products recommended by Shopee:

- Click on the "Recommended" tab to view Shopee-recommended products only
- 2. Tick "Show Pending Confirmation Only" to filter for products pending your confirmation

### 6. Approve or Reject Shopee's Recommendation



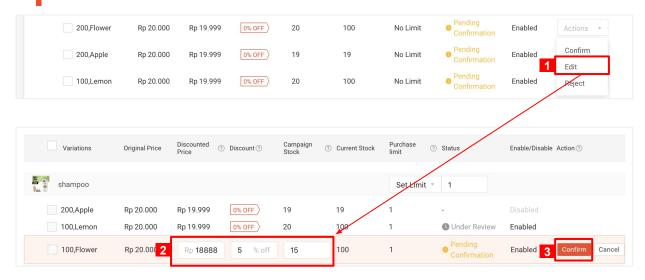
SELLER EDUCATION HUB

**MY CAMPAIGNS USER GUIDE** 

Review the discount price, stock and purchase limit of the recommended products and click on the action dropdown to approve or reject.

- 1. Click "**Approve**" to approve and submit product for nomination
  - Product status will be "Under Review"
- 2. Click "**Reject**" to reject the product nomination
  - Product status will show "-"
- 3. Select "Set Limit" to set purchase limit per buyer (default is No Limit)
- 4. You may also **batch Approve or Reject** products by using the tick boxes and mass action buttons

### 7. Editing Recommended Product Details



If you wish to provide a different discount, stock or purchase limit than what was recommended by Shopee, you can edit Shopee's recommendation as well.

- 1. Click "Edit" under the action dropdown
- 2. You will be able to edit:
  - Discounted Price
  - Discount
  - Campaign stock
- 3. Click "Confirm" to save changes

After saving edits, product status will show "Under Review"

Note: Products that have rebates cannot be edited, you will only be able to approve or reject



### 8. You've successfully nominated the products

	minated	Proposed							
	ct Details	on: <mark>3</mark> ; N	Nominated	: 5			1	Add Products	Edit Products
	Variations	Original Price	Discounted P	rice ⑦ Discount ⑦	Campaign Stock ③	Current Stock	Purchase lin 2	Status	Enable/Disabl
4	Calvin Klein Vin	tage Tightie for Sn	eaker						
	Display Name	Session Name Ses	ssion	Display Name Sess	sion Name Session	Dis	play Name Session N	ame Session	
	Black white	S\$ 2789.90	\$69.90	30% OFF	10000	20000	No limit	Approved	Enable
	Glashütte Origii	nal Groach BPN Ha	indbag						
	Display Name	Displ	ay Name 🛛 📳	Display Name	-				
	Wave point	S\$ 200.90	\$ 69.90	30% OFF	10000	12000	No limit	😵 Rejected 🛈	Enable
	Blue	S\$ 200.90				30	×.	-	Disable ①
	Dark Grey	S\$ 200.90	\$ 69.90	30% OFF	10000	10000	No limit	🕚 Under Review	Enable
4	Calvin Klein Vin	tage Tightie for Sn	eaker						
	Display Name Session Name Session Name Session Name Sessionam Display Name 🔒								
	Black white	S\$ 2789.90	\$69.90	30% OFF >	10000	20000	No limit	Approved	Enable

- Approved and edited Shopee recommendations will appear in the "Nominated" tab with the status "Under Review"
- 2. You will be able to see the status of nominated products in Product Details page of the "Nominated" tab:
  - Approved
  - Rejected (hover over "i" to find out reason for rejection)
  - Under Review

Check back on Product Detail page for status updates on your nominated products.



# **FREQUENTLY ASKED QUESTIONS**

### **FAQ: Participating in Campaigns**

#### Q: There is a campaign I want to join. Why can't I nominate products?

A: Campaigns will be unavailable for your nomination if:

- the nomination period is over (please check if there are sessions available for nomination)
- you have ≥3 seller penalty points
- your shop is ineligible as it does not meet certain criteria set by Shopee for the particular campaign. Other possible shop criteria include:
  - shop type
  - seller type
  - average preparing time
  - shop rating
  - pre-order %

#### Q: Why can't I participate in any campaigns at all?

A: Sellers with ≥3 seller penalty points will be unable to participate in any campaigns. To check your seller penalty points, please go to Seller Centre > My Shop > Seller Penalty Points System.

### **FAQ: Participating in Campaigns**

#### Q: What happens to my nominated items if I get ≥3 seller penalty points after nomination?

A: If seller obtains ≥3 seller penalty points after campaign nomination, both items under review and previously approved items will be rejected automatically

#### Q: What is the difference between a Campaign and Session?

A: Campaigns are the main events that you will be nominating your products for. Under each Campaign, there can be multiple session time-slots.

Different sessions under the same campaign may have different product criteria, do select the session that your product is eligible for.

#### Q: Why do I not have campaigns that are "Pending Confirmation"?

A: You will only have Campaigns that are pending your confirmation if Shopee has recommended your product(s) for a specific campaign session. If not, you may also nominate your products for our campaigns if eligible.



### **FAQ: Nominating products for Campaigns**

#### Q: Why can't I nominate certain products for campaigns?

A: Items cannot be chosen for nomination if they are:

- sold out
- suspended
- ineligible (based on the campaign session's product criteria set by Shopee, see pg 10)

#### Q: I have a few varieties for my products. Can I set a different discount % for each of the variety?

A: Yes, you can. You can set a different discounted price for each product variety.

#### Q: Why is there an error message when I try to save my product details?

A: You will be unable to save and submit product details if:

- Product already has a product promotion
- Product does not fulfill campaign session's product criteria set by Shopee (see pg 10)



### FAQ: Editing products in Campaigns

#### Q: I want to offer XX% discount for my products. Why can't I input that discount?

A: Make sure the discount is within the 'Accepted Discount Range' of the campaign session's product criteria.

#### Q: Can I edit my products after submitting them for nomination?

A: Yes, as long as the campaign's nomination period has not ended. However, you will not be able to edit your products once the review period has started.

#### Q: Can I edit my nominated products during the review period?

A: No, you will not be able to edit nomination details (product name, campaign image, campaign stock, discount etc.) while your products are being reviewed.

However, you may still choose to remove your product from the nomination process or delete your product listing during the review period if you change your mind – only if product is still pending review or rejected.



### FAQ: Editing Shopee-recommended Products in Campaigns

#### Q: Why can't I edit the Shopee-recommended product?

A: You will not be able to make edits to a Shopee recommended product if:

- The item has rebates
- You have already edited this product previously for the same campaign session

#### Q: If I have Approved or Rejected a product, can I change the status?

A: No, you will not be able to change the status of a product after you have Approved or Rejected it. If you would like to nominate a product that you've rejected, you may re-nominate it again on your own.

#### Q: How long does Shopee take to review nominated or edited products?

A: Shopee will be able to review your nominated or edited products during the review period before the campaign session starts. Do check back regularly to stay updated on your product nomination status.

### FAQ: Campaign stock management

#### Q: How will campaign stock affect my normal product inventory/stock?

A: Once a product has been successfully confirmed into a campaign session, the campaign stock quantity will be immediately deducted from the product's normal stock.

e.g. Item A's total stock = 100. You commit 30 campaign stock to a campaign session so it will be reserved for the period. Item A's normal stock for non-campaign sale will now be 70 (100 - 30). Campaign stock not sold at the end of the campaign session will be added back to normal stock.

#### Q: Will I be able to adjust normal stock of a product confirmed into a campaign session?

A: You will only be able to adjust normal stock before or after a campaign session. You will not be able to adjust normal stock during ongoing campaign session. If campaign stock is sold out, you will be allowed to adjust normal stock after 30mins (from time of "Sold out").

#### Q: Will I be allowed to replenish campaign stock during a campaign session once it's sold out?

A: No, you will not be able to replenish or adjust campaign stock while campaign session is ongoing. Do plan campaign stock carefully before nominating your products.



# Thank you

Learn more about best practices for selling on Shopee on Seller Education Hub: https://seller.shopee.sg/help/start

