Catalogue of Network Rail Standards

NR/CAT/STP/001

ISSUE 115 07 March - 05 June 2020

Copyright © 2020 IHS Markit Ltd

Designed, Created and Published under licence from Network Rail Infrastructure Ltd.

No part of this document may be reproduced or disclosed to a third party without the written permission of IHS Markit Ltd

Network Rail Infrastructure Ltd. is part of the Network Rail Group of Companies.

i. Contacts

Search Support Contacts

Please note that it will help save time if you have available your System Number and Company Name.

IHS Customer Care

For search queries and all other enquiries

Phone: 01344 328300 or email customer.support@ihsmarkit.com

Other Information

Network Rail Standards Subscriptions

IHS Markit Ltd

Phone: 01344 328000

Network Rail Standards & Controls Publications Manager

Neil Whitaker

Phone: 01908 782564

Network Rail Standards Hard Copy Document Centre

IHS Retail

Phone: 01344 328039

Fax: 01344 328005 or email: emeastore@ihsmarkit.com

Railway Group Standards

Rail Safety & Standards Board Enquiry Desk Phone: 020 3142 5400 Website www.rssb.co.uk

Network Rail Technical Drawings

National Records Group

Email: nrgcivils@networkrail.co.uk






Table of Contents

i.	Contacts			
ii.	Guida	nce tor Completing the Standards Challenge Application Form	6	
iii.	Standa	ards Challenge - Application Form	8	
1.	Guide	to Network Rail Standards and Catalogue	11	
	1.1	Quick Find – Using the Index		
	1.2	Network Rail Standards		
	1.3	Network Rail Standards Framework	11	
	1.4	Types of Network Rail Standards	11	
	1.5	Other documents associated with Network Rail Standards		
	1.6	The Current NR Numbering Systems		
	1.7	Compliance Date		
	1.8	Technical Specifications for Interoperability (TSIs)		
	1.9	Railway Group Standards1		
	1.10	Referenced Documents		
_	1.11	Ordering Standards, Delivery & Prices		
2.	_	ges in this Issue		
	2.1	New and Up-Issued Standards		
2	2.3	Emergency Changes (Previously Known As Letters of Instruction)		
3.		rk Rail Catalogues		
,	3.1	Network Rail Catalogues		
4.	•	of Network Rail Standards		
	4.1	ASSET INFORMATION		
		Level 1		
		Level 2		
	4.2	CIVIL ENGINEERING		
	4.2.1	Civil Engineering		
	7.2.1	Company Standards		
		Specifications (including Procedures)		
		Level 1		
		Level 2		
		Level 3	31	
		Guidance Notes (Including Codes of Practice)	35	
		Special Inspection Notices		
	4.2.2	Railway Estates Policy & Planning		
		Guidance Notes		
	4.3	COMMERCIAL PROPERTY		
	4.4	Level 2	3/	
	4.4	COMPANY STANDARDS GROUP		
	4.5	COMPETENCE & TRAINING MANAGEMENT		
	4.5	Company Standards	-	
		Specifications (including Procedures)		
		Level 2		
		Level 3.		
	4.6.	CONTRACTS & PROCUREMENT	14	
		Guidance Notes	14	
	4.7	ELECTRICAL POWER	15	
		Specifications (including Procedures)		
		Product Specifications		
		Level 1		
		Level 2		
		Level 3		
		Work Instructions		
		Special Inspection Notices		
	4.8	ENVIRONMENT		
		Company Standards		
		Level 1		
		Level 2.		
		Level 3	7 4	
		Guidance Notes (including Codes of Practice)		
	4.9	ERGONOMICS		
		Specifications (including Procedures)		
		Level 2.	15	

Table of Contents

4.10	FIRE SAFETY POLICY	
	Level 1	
4.44	Level 3	
4.11	INFORMATION MANAGEMENT	
	Level 1	
	Level 3.	
	Guidance Notes	
4.12	INFRASTUCTURE MAINTENANCE	
	Level 2	
	Level 3	
	Guidance Notes	
	Special Inspection Notices	
4.13	INTEGRATED RISK	
	Level 1. Level 2. Level 3. Lev	
4.14	INVESTMENT PROJECTS.	
7.17	Standard Functional Procedures.	
	Level 1.	
	Level 2	
	Level 3	
	Guidance Notes	
4.15	LEVEL CROSSINGS	
	Level 1	
	Level 2	
	Guidance Notes	
4 16 1	NATIONAL DELIVERY SERVICE	105
1.10.1	Level 2.	
	Level 3	
4.16.2	SUPPLY CHAIN OPERATIONS	
	Level 2	
	Level 3	106
4.17.1	OPERATIONS & CUSTOMER SERVICES	
4 4 7 0	Level 2	109
4.17.2	Company Standards	
	Level 1	
	Level 2.	
	Level 3	
	Guidance Notes	115
4.18		
	Specifications (including Procedures)	
	Product Specifications	
	Level 1	
	Level 2	
	Guidance Notes (including Codes of Practice)	
4.19	SAFETY & COMPLIANCE	
-	Accident Investigation	
	Level 2	
	Level 3	
4.19.2	Assurance	. —
4 40 0	Level 2	
4.19.3	Health & Safety Systems	
	Company Standards	
	Level 2.	
4.19.4	Occupational Health & Safety	
	Company Standards	
	Specifications (including Procedures)	
	Level 1	125
	Level 2	
	Level 3	
	Guidance Notes	129

Table of Contents

4.20	SIGNAL ENGINEERING	
	Specifications (including Procedures)	. 130
	Product Specifications.	. 134
	Level 1	. 136
	Level 2	. 136
	Level 3	. 153
	Work Instruction	. 160
	Guidance Notes (including Codes of Practice)	
	Special Inspection Notices	
4.21	SYSTEM ENGINEERING	
4.21.1	Engineering Programme Management	
	Level 1	
	Level 2.	
	Level 3	
4 21 3	Railway System Engineering.	
1.21.0	Level 2	169
4.22	TELECOMS ENGINEERING	
1.22	Company Standards	170
	Specifications	
	Product Specifications.	
	Level 1.	
	Level 2	
	Level 3.	
	Work Instructions	
	Guidance Notes (including Codes of Practice)	
	Special Inspection Notices	
4.23	TRACK ENGINEERING	
4.23	Specifications (including Procedures)	
	Product Specifications	100
	Level 1	
	Level 2	
	Level 3	
	Work Instructions	
	Guidance Notes	
4.04	Special Inspection Notices	
4.24	Document History (15 Month Archive)	. 215
	Issue 110 - Supersessions & Withdrawals 12/18	
	Issue 111 - New & Up-Issued 03/19	. 215
	Issue 111 - Supersessions & Withdrawals 03/19	
	Issue 112 - New & Up-Issued 06/19	. 217
	Issue 112 - Supersessions & Withdrawals 06/19	
	Issue 113 - New & Up-Issued 09/19	
	Issue 113 - Supersessions & Withdrawals 06/19	
	Issue 114 - New & Up-Issued 12/19	
	Issue 114 - Supersessions & Withdrawals 12/19	. 220





12th March 2018

Dear Subscriber

Challenging Network Rail Standards

The aim of Network Rail's standards is to achieve a safe, high performing and cost efficient railway system. We know, however, that they are often seen as overly complex and adding unnecessary cost. Our Transformation Plan and response to the Hansford Review identified opportunities to improve by encouraging our suppliers and other stakeholders to proactively challenge our standards to increase innovation and creativity and to reduce costs.

At the end of March 2018 we will be introducing a new process that will enable suppliers and other stakeholders to raise a challenge to a standard where they consider it to be incorrect, not enable the application of best practice, or drive increased cost without comparable benefit. Suppliers and other stakeholders will be able to challenge a standard by completing an application form that will be made available on the websites that host our standards. When reviewing any challenge received we will conduct a rigorous impact assessment across a broad range of output capabilities such as safety, performance, environment and compatibility to make sure the capabilities are not compromised.

Following launch of the process we will be progressively introducing appropriate incentives to encourage challenge to our standards, for example, through providing our corporate recognition of successful applications and within future procurement contracts focusing on the early design stages. As the scope covers our whole portfolio of policies, standards, processes and specifications, including initiating dialogue with RSSB in relation to Railway Group and Industry Standards, we are looking forward to seeing the constraints that can be unlocked and the opportunities that will be enabled through successful challenges to our standards.

For more information please contact: standardsmanagement@networkrail.co.uk

Yours sincerely

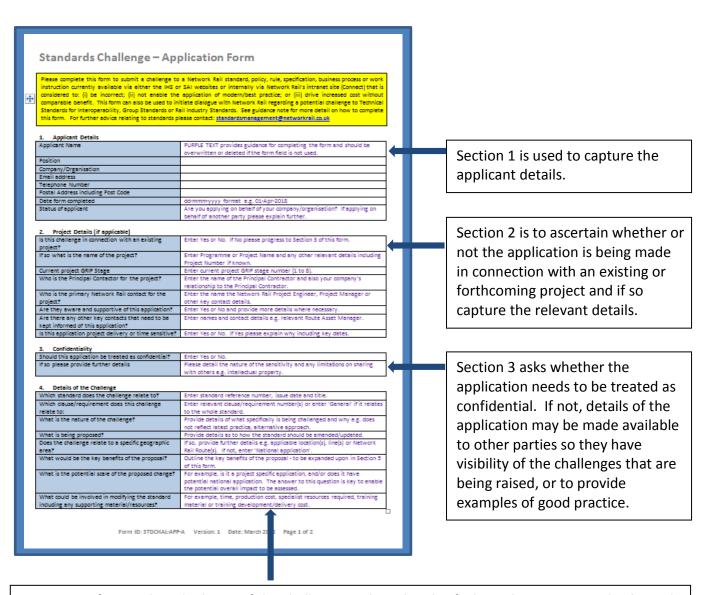
Brian Tomlinson

Chief Systems Assurance Engineer Safety, Technical & Engineering


Guidance for Completing the Standards Challenge Application Form

The standards challenge application form can be used to submit a challenge to a Network Rail standard, policy, rule, specification, business process or work instruction that is considered to: (i) be incorrect; (ii) not enable the application of modern/best practice; or (iii) drive increased cost without comparable benefit. The form can also be used to initiate dialogue with Network Rail regarding a potential challenge to Technical Standards for Interoperability, Group Standards or Rail Industry Standards.

The form is relatively straightforward to complete. The PURPLE TEXT in the form is intended to provide further guidance or examples relating to the information requested and should be overwritten or deleted if the form field is not used.



Section 4 is focussed on the heart of the challenge seeking details of what is being proposed, why and the benefits it may bring? There are some key questions in this section that will help with further evaluation. It particular the question relating to the potential scale of application is seeking to identify if it is a project specific application and/or whether it could have potential national application. For example could it impact large quantity and/or high cost items such as electrification, track, structure, plant or signalling assets? This section also seeks information on what could potentially be involved in modifying the standard and any subsequent impact on training.

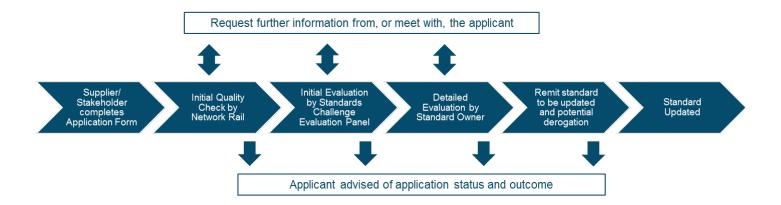


Section 7 is available to reference any supporting information that is to be submitted with the application.

Section 5 is equally important. It lists a range of output capabilities and is asking the applicant to provide their view on whether these would be positively or negatively impacted if the challenge were to be accepted and to provide details of the expected scale of the change seeking quantification, particularly costs, where possible. Where items have been quantified this will assist in evaluation of the business case for change (benefits vs. cost). For benefits please indicate the timescales within which they could expect to be realised. Where there is considered to be no positive or negative impact please enter 'None'. If the impact is not known, for example if the applicant does not have sufficient knowledge of maintenance costs, please write 'Not known' or provide a qualitative response.

Section 6 requires the key risks to be identified that could be experienced during, or following, implementation of the proposed change and their potential mitigation measures.

The completed form and supporting information should be sent to standardsmanagement@networkrail.co.uk and the application will follow the process below.



Form ID: STDCHAL-GUIDE-A Version: 1 Date: March 2018 Page 2 of 2

Standards Challenge – Application Form

Please complete this form to submit a challenge to a Network Rail standard, policy, rule, specification, business process or work instruction currently available via either the IHS or SAI websites or internally via Network Rail's intranet site (Connect) that is considered to: (i) be incorrect; (ii) not enable the application of modern/best practice; or (iii) drive increased cost without comparable benefit. This form can also be used to initiate dialogue with Network Rail regarding a potential challenge to Technical Standards for Interoperability, Group Standards or Rail Industry Standards. See guidance note for more detail on how to complete this form. For further advice relating to standards please contact: standardsmanagement@networkrail.co.uk

1. Applicant Details

1. Applicant Details		
Applicant Name	PURPLE TEXT provides guidance for completing the form and should be overwritten or deleted if the form field is not used.	
	overwritten or deleted in the form held is not used.	
Position		
Company/Organisation		
Email address		
Telephone Number		
Postal Address including Post Code		
Date form completed	dd-mmm-yyyy format e.g. 01-Apr-2018	
Status of applicant	Are you applying on behalf of your company/organisation? If applying on	
	behalf of another party please explain further.	

2. Project Details (if applicable)

2. Project Details (if applicable)		
Is this challenge in connection with an existing	Enter Yes or No. If No please progress to Section 3 of this form.	
project?		
If so what is the name of the project?	Enter Programme or Project Name and any other relevant details including	
	Project Number if known.	
Current project GRIP Stage	Enter current project GRIP stage number (1 to 8).	
Who is the Principal Contactor for the project?	Enter the name of the Principal Contractor and also your company's	
	relationship to the Principal Contractor.	
Who is the primary Network Rail contact for the	Enter the name the Network Rail Project Engineer, Project Manager or	
project?	other key contact details.	
Are they aware and supportive of this application?	Enter Yes or No and provide more details where necessary.	
Are there any other key contacts that need to be	Enter names and contact details e.g. relevant Route Asset Manager.	
kept informed of this application?		
Is this application project delivery or time sensitive?	Enter Yes or No. If Yes please explain why including key dates.	

3. Confidentiality

Should this application be treated as confidential?	Enter Yes or No.	
If so please provide further details	Please detail the nature of the sensitivity and any limitations on sharing	
	with others e.g. intellectual property.	

4. Details of the Challenge

Which standard does the challenge relate to?	Enter standard reference number, issue date and title.	
Which clause/requirement does this challenge	Enter relevant clause/requirement number(s) or enter 'General' if it relates	
relate to:	to the whole standard.	
What is the nature of the challenge?	Provide details of what specifically is being challenged and why e.g. does	
	not reflect latest practice, alternative approach.	
What is being proposed?	Provide details as to how the standard should be amended/updated.	
Does the challenge relate to a specific geographic	If so, provide further details e.g. applicable location(s), line(s) or Network	
area?	Rail Route(s). If not, enter 'National application'.	
What would be the key benefits of the proposal?	Outline the key benefits of the proposal - to be expanded upon in Section 5	
	of this form.	
What is the potential scale of the proposed change?	For example, is it a project specific application, and/or does it have	
	potential national application. The answer to this question is key to enable	
	the potential overall impact to be assessed.	
What could be involved in modifying the standard	For example, time, production cost, specialist resources required, training	
including any supporting material/resources?	material or training development/delivery cost.	

Network Rail Standards Page 8 Issue 115: 07 March - 05 June 2020

5. Preliminary Impact Assessment

What is the potential impact of the proposal on: Please include both positive and pegative impacts as appropriate. Try to quantify and provide further explanation/rationale where possible such that the overall impact can be evaluated e.g. cost per year, cost per asset, and potential number of assets within scope. Also consider and detail the potential timescales for realisation of the impact. Enter 'None' if no impact or 'Not known' if impact not known. Legislative Compliance For example any positive or negative impact on compliance. For example any positive or negative impact on compliance. For example any positive or negative impact on compliance. For example in the interms of Fatality & Weighted Injuries (FWI) or Lost Time Injuries per year? Security For example in Juries (FWI) or Lost Time Injuries per year? Security For example physical/personal or cyber/data/information security. For example journey time, capacity (frequency and quantum of services) or passenger/traffic flow. People For example inpact on Network Rail or supplier roles such as resource levels, engagement or working conditions. Other Stakeholders For example train operators, station operators, railway neighbours, trade unions or other companies/suppliers. Industry or Corporate Reputation Operational Performance and Asset Reliability For example public, government or regulator perception. For example public Performance Measure (PPM), Service Affecting Failures, Delay per Incident. For example public Performance Measure (PPM), Service Affecting Failures, Delay per Incident. For example, efficiency such as production rate or start/finish timescales. Compatibility For example train infrastructure interfaces, future equipment compatibility. For example quality of materials or work undertaken, improved assurance. For example IT systems, processes or equipment required. Also include any costs involved in modifying the standards from Section 4. Manufacturing and/or Material Costs For example construction, testing or comm	5. Preliminary Impact Assessment				
that the overall impact can be evaluated e.g. cost per year, cost per asset, and potential number of assets within scope. Also consider and detail the potential timescales for realisation of the impact. Enter 'None' if no impact or 'Not known' if impact not known. Legislative Compliance For example any positive or negative impact on compliance. Health and Safety For example any positive or negative impact on compliance. For example any positive or negative impact on compliance. For example and accident risk, station safety, workforce safety and/or public safety. Is it possible to estimate in terms of Fatality & Weighted Injuries (FWI) or Lost Time Injuries per year? Security For example physical/personal or cyber/data/information security. For example physical/personal or cyber/data/information security. For example penergy consumption, noise or waste. Customer Experience For example penergy consumption, noise or waste. Customer Experience For example inpact on Network Rail or supplier roles such as resource levels, engagement or working conditions. Other Stakeholders For example inpact on Network Rail or supplier roles such as resource levels, engagement or working conditions. Other Stakeholders For example public, government or regulator perception. Operational Performance and Asset Reliability For example public, government or regulator perception. Operational Performance and Asset Reliability For example Public Performance Measure (PPM), Service Affecting Failures, Delay per Incident. Productivity and/or Project Delivery Timescales Compatibility For example train infrastructure interfaces, future equipment compatibility. Quality and Provision/Receipt of Assurance For example, maintenance, refurbishment, and/or renewal interval. Equipment, Systems or Processes For example IT systems, processes or equipment required. Development and Design Costs Also include any costs involved in modifying the standards from Section 4. Manufacturing and/or Material Costs For example sourcing, processing an	What is the potential impact of the proposal on: Please include both <u>positive</u> and <u>negative</u> impacts as appropriate. Tr				
and potential number of assets within scope. Also consider and detail the potential timescales for realisation of the impact. Enter 'None' if no impact or 'Nonkown' if impact not known. Legislative Compliance For example any positive or negative impact on compliance. For example any positive or negative impact on compliance. For example train accident risk, station safety, workforce safety and/or public safety. Is it possible to estimate in terms of Fatality & Weighted injuries (FWI) or Lost Time Injuries per year? Security For example physical/personal or cyber/data/information security. Environment and Sustainability For example piourney time, capacity (frequency and quantum of services) or passenger/traffic flow. People For example impact on Network Rail or supplier roles such as resource levels, engagement or working conditions. Other Stakeholders For example train operators, station operators, railway neighbours, trade unions or other companies/suppliers. Industry or Corporate Reputation For example public, government or regulator perception. Operational Performance and Asset Reliability For example public performance Measure (PPMI), Service Affecting Failures, Delay per Incident. For example, efficiency such as production rate or start/finish timescales. Compatibility For example, efficiency such as production rate or start/finish timescales. For example, and Provision/Receipt of Assurance For example train infrastructure interfaces, future equipment compatibility. Quality and Provision/Receipt of Assurance For example unail try of materials or work undertaken, improved assurance. For example IT systems, processes or equipment required. Development and Design Costs Also include any costs involved in modifying the standards from Section 4. Manufacturing and/or Material Costs For example sourcing, processing and/or supply. Implementation Costs including Training For example sourcing, processing and/or supply. For example construction, testing or commissioning. Include any costs associated		quantify and provide further explanation/rationale where possible such			
Legislative Compliance For example any positive or negative impact. Enter 'None' if no impact or 'Not known' if impact not known. For example any positive or negative impact on compliance. For example any positive or negative impact on compliance. For example train accident risk, station safety, workforce safety and/or public safety. Is it possible to estimate in terms of Fatality & Weighted Injuries (FWI) or Lost Time Injuries per year? Security For example physical/personal or cyber/data/information security. Environment and Sustainability For example energy consumption, noise or waste. Customer Experience For example jumney time, capacity (frequency and quantum of services) or passenger/traffic flow. People For example impact on Network Rail or supplier roles such as resource levels, engagement or working conditions. Other Stakeholders For example train operators, station operators, railway neighbours, trade unions or other companies/suppliers. Industry or Corporate Reputation For example public, government or regulator perception. Por example Public Performance Measure (PPM), Service Affecting Failures, Delay per Incident. Productivity and/or Project Delivery Timescales For example, efficiency such as production rate or start/finish timescales. Compatibility For example quality of materials or work undertaken, improved assurance. For example, maintenance, refurbishment, and/or renewal interval. Equipment, Systems or Processes For example IT systems, processes or equipment required. Development and Design Costs Also include any costs involved in modifying the standards from Section 4. Manufacturing and/or Material Costs For example construction, testing or commissioning. Include any costs associated with training development and delivery from Section 4. Operations and Maintenance Costs Consider resource/material costs including supporting business processes. Identify impact on annual and/or life cycle cost. Renewal/Replacement and/or Disposal Costs Consider renewal interval and form of disp					
Legislative Compliance		· · · · · · · · · · · · · · · · · · ·			
Legislative Compliance		potential timescales for realisation of the impact. Enter 'None' if no impact			
For example train accident risk, station safety, workforce safety and/or public safety. Is it possible to estimate in terms of Fatality & Weighted Injuries (FWI) or Lost Time Injuries per year? Security		or 'Not known' if impact not known.			
public safety. Is it possible to estimate in terms of Fatality & Weighted Injuries (FWI) or Lost Time Injuries per year? For example physical/personal or cyber/data/information security. For example energy consumption, noise or waste. For example energy consumption, noise or waste. For example energy consumption, noise or waste. For example pourney time, capacity (frequency and quantum of services) or passenger/traffic flow. People For example impact on Network Rail or supplier roles such as resource levels, engagement or working conditions. Other Stakeholders For example train operators, station operators, railway neighbours, trade unions or other companies/suppliers. Industry or Corporate Reputation Operational Performance and Asset Reliability For example Public Performance Measure (PPM), Service Affecting Failures, Delay per Incident. For example Public Performance Measure (PPM), Service Affecting Failures, Delay per Incident. For example train infrastructure interfaces, future equipment compatibility. Quality and Provision/Receipt of Assurance For example quality of materials or work undertaken, improved assurance. For example quality of materials or work undertaken, improved assurance. For example IT systems, processes or equipment required. Development and Design Costs Also include any costs involved in modifying the standards from Section 4. Operations and Maintenance Costs Consider resource/material costs including supporting business processes. Identify impact on annual and/or life cycle cost. Renewal/Replacement and/or Disposal Costs If so, provide further details - qualitative or quantitative.	Legislative Compliance				
Injuries (FWI) or Lost Time Injuries per year?	Health and Safety	For example train accident risk, station safety, workforce safety and/or			
SecurityFor example physical/personal or cyber/data/information security.Environment and SustainabilityFor example energy consumption, noise or waste.Customer ExperienceFor example journey time, capacity (frequency and quantum of services) or passenger/traffic flow.PeopleFor example impact on Network Rail or supplier roles such as resource levels, engagement or working conditions.Other StakeholdersFor example train operators, station operators, railway neighbours, trade unions or other companies/suppliers.Industry or Corporate ReputationFor example public, government or regulator perception.Operational Performance and Asset ReliabilityFor example Public Performance Measure (PPM), Service Affecting Failures, Delay per Incident.Productivity and/or Project Delivery TimescalesFor example, efficiency such as production rate or start/finish timescales.CompatibilityFor example train infrastructure interfaces, future equipment compatibility.Quality and Provision/Receipt of AssuranceFor example quality of materials or work undertaken, improved assurance.Asset LifeFor example quality of materials or work undertaken, improved assurance.Equipment, Systems or ProcessesFor example IT systems, processes or equipment required.Development and Design CostsAlso include any costs involved in modifying the standards from Section 4.Manufacturing and/or Material CostsFor example sourcing, processing and/or supply.Implementation Costs including TrainingFor example construction, testing or commissioning. Include any costs associated with training development and delivery from Section 4.Operations and Maintenance Costs					
Environment and Sustainability For example energy consumption, noise or waste. For example journey time, capacity (frequency and quantum of services) or passenger/traffic flow. People For example impact on Network Rail or supplier roles such as resource levels, engagement or working conditions. Other Stakeholders For example train operators, station operators, railway neighbours, trade unions or other companies/suppliers. Industry or Corporate Reputation Operational Performance and Asset Reliability For example public Performance Measure (PPM), Service Affecting Failures, Delay per Incident. Productivity and/or Project Delivery Timescales Compatibility For example, efficiency such as production rate or start/finish timescales. Compatibility For example train infrastructure interfaces, future equipment compatibility. Quality and Provision/Receipt of Assurance Asset Life For example quality of materials or work undertaken, improved assurance. For example, maintenance, refurbishment, and/or renewal interval. Equipment, Systems or Processes For example IT systems, processes or equipment required. Development and Design Costs Also include any costs involved in modifying the standards from Section 4. Manufacturing and/or Material Costs For example sourcing, processing and/or supply. Implementation Costs including Training For example construction, testing or commissioning. Include any costs associated with training development and delivery from Section 4. Operations and Maintenance Costs Consider resource/material costs including supporting business processes. Identify impact on annual and/or life cycle cost. Renewal/Replacement and/or Disposal Costs Any potential Cost Avoidance or Opportunity Cost? If so, provide further details - qualitative or quantitative.		Injuries (FWI) or Lost Time Injuries per year?			
For example journey time, capacity (frequency and quantum of services) or passenger/traffic flow. People For example impact on Network Rail or supplier roles such as resource levels, engagement or working conditions. Other Stakeholders For example train operators, station operators, railway neighbours, trade unions or other companies/suppliers. Industry or Corporate Reputation For example public, government or regulator perception. Operational Performance and Asset Reliability For example Public Performance Measure (PPM), Service Affecting Failures, Delay per Incident. Productivity and/or Project Delivery Timescales Compatibility For example, efficiency such as production rate or start/finish timescales. Compatibility For example train infrastructure interfaces, future equipment compatibility. Quality and Provision/Receipt of Assurance Asset Life For example quality of materials or work undertaken, improved assurance. Equipment, Systems or Processes For example IT systems, processes or equipment required. Development and Design Costs Also include any costs involved in modifying the standards from Section 4. Manufacturing and/or Material Costs For example construction, testing or commissioning. Include any costs associated with training development and delivery from Section 4. Operations and Maintenance Costs Consider resource/material costs including supporting business processes. Identify impact on annual and/or life cycle cost. Renewal/Replacement and/or Disposal Costs Any potential Cost Avoidance or Opportunity Cost? If so, provide further details - qualitative or quantitative.	Security	For example physical/personal or cyber/data/information security.			
passenger/traffic flow. People For example impact on Network Rail or supplier roles such as resource levels, engagement or working conditions. Other Stakeholders For example train operators, station operators, railway neighbours, trade unions or other companies/suppliers. Industry or Corporate Reputation Operational Performance and Asset Reliability For example public, government or regulator perception. Productivity and/or Project Delivery Timescales Compatibility For example, efficiency such as production rate or start/finish timescales. Compatibility For example train infrastructure interfaces, future equipment compatibility. Quality and Provision/Receipt of Assurance For example quality of materials or work undertaken, improved assurance. Asset Life For example, maintenance, refurbishment, and/or renewal interval. Equipment, Systems or Processes For example IT systems, processes or equipment required. Development and Design Costs Also include any costs involved in modifying the standards from Section 4. Manufacturing and/or Material Costs For example sourcing, processing and/or supply. Implementation Costs including Training For example construction, testing or commissioning. Include any costs associated with training development and delivery from Section 4. Operations and Maintenance Costs Consider resource/material costs including supporting business processes. Identify impact on annual and/or life cycle cost. Renewal/Replacement and/or Disposal Costs If so, provide further details - qualitative or quantitative.	Environment and Sustainability				
For example impact on Network Rail or supplier roles such as resource levels, engagement or working conditions. For example train operators, station operators, railway neighbours, trade unions or other companies/suppliers. Industry or Corporate Reputation	Customer Experience	For example journey time, capacity (frequency and quantum of services) or			
levels, engagement or working conditions. Other Stakeholders For example train operators, station operators, railway neighbours, trade unions or other companies/suppliers. Industry or Corporate Reputation Operational Performance and Asset Reliability For example Public Performance Measure (PPM), Service Affecting Failures, Delay per Incident. Productivity and/or Project Delivery Timescales Compatibility For example, efficiency such as production rate or start/finish timescales. For example train infrastructure interfaces, future equipment compatibility. Quality and Provision/Receipt of Assurance Asset Life For example quality of materials or work undertaken, improved assurance. For example, maintenance, refurbishment, and/or renewal interval. Equipment, Systems or Processes For example IT systems, processes or equipment required. Development and Design Costs Also include any costs involved in modifying the standards from Section 4. Manufacturing and/or Material Costs For example construction, testing or commissioning. Include any costs associated with training development and delivery from Section 4. Operations and Maintenance Costs Consider resource/material costs including supporting business processes. Identify impact on annual and/or life cycle cost. Renewal/Replacement and/or Disposal Costs Consider renewal interval and form of disposal e.g. reuse or recycling. Any potential Cost Avoidance or Opportunity Cost? If so, provide further details - qualitative or quantitative.		passenger/traffic flow.			
For example train operators, station operators, railway neighbours, trade unions or other companies/suppliers. Industry or Corporate Reputation	People	For example impact on Network Rail or supplier roles such as resource			
unions or other companies/suppliers. Industry or Corporate Reputation Operational Performance and Asset Reliability Productivity and/or Project Delivery Timescales Compatibility Quality and Provision/Receipt of Assurance Asset Life Equipment, Systems or Processes Equipment and Design Costs Manufacturing and/or Material Costs Manufacturing and/or Material Costs Implementation Costs including Training Operations and Maintenance Costs Renewal/Replacement and/or Disposal Costs Any potential Cost Avoidance or Opportunity Cost? If so, provide further details - qualitative or quantitative. For example public, government or regulator perception. For example public, government or regulator perception. For example Public Performance Measure (PPM), Service Affecting Failures, Delay per Incident. For example Public Performance Measure (PPM), Service Affecting Failures, Delay per Incident. For example public, government or regulator perception. For example public, government or regulator perception. For example Public Performance Measure (PPM), Service Affecting Failures, Delay per Incident. For example, efficiency such as production rate or start/finish timescales. For example train infrastructure interfaces, future equipment compatibility. For example quality of materials or work undertaken, improved assurance. For example quality of materials or work undertaken, improved assurance. For example quality of materials or work undertaken, improved assurance. For example quality of materials or work undertaken, improved assurance. For example quality of materials or work undertaken, improved assurance. For example quality of materials or work undertaken, improved assurance. For example quality of materials or work undertaken, improved assurance. For example quality of materials or work undertaken, improved assurance. For example quality of materials or work undertaken, improved assurance. For example quality of materials or work undertaken, improved assurance. For example quality of materials		levels, engagement or working conditions.			
Industry or Corporate Reputation Operational Performance and Asset Reliability For example Public Performance Measure (PPM), Service Affecting Failures, Delay per Incident. Productivity and/or Project Delivery Timescales Compatibility For example, efficiency such as production rate or start/finish timescales. For example train infrastructure interfaces, future equipment compatibility. Quality and Provision/Receipt of Assurance For example quality of materials or work undertaken, improved assurance. Asset Life For example, maintenance, refurbishment, and/or renewal interval. Equipment, Systems or Processes For example IT systems, processes or equipment required. Development and Design Costs Also include any costs involved in modifying the standards from Section 4. Manufacturing and/or Material Costs For example sourcing, processing and/or supply. Implementation Costs including Training For example construction, testing or commissioning. Include any costs associated with training development and delivery from Section 4. Operations and Maintenance Costs Consider resource/material costs including supporting business processes. Identify impact on annual and/or life cycle cost. Renewal/Replacement and/or Disposal Costs Any potential Cost Avoidance or Opportunity Cost? If so, provide further details - qualitative or quantitative.	Other Stakeholders				
Productivity and/or Project Delivery Timescales Compatibility For example, efficiency such as production rate or start/finish timescales. Compatibility For example train infrastructure interfaces, future equipment compatibility. Quality and Provision/Receipt of Assurance For example quality of materials or work undertaken, improved assurance. Asset Life For example, maintenance, refurbishment, and/or renewal interval. Equipment, Systems or Processes For example IT systems, processes or equipment required. Development and Design Costs Also include any costs involved in modifying the standards from Section 4. Manufacturing and/or Material Costs For example construction, testing or commissioning. Include any costs associated with training development and delivery from Section 4. Operations and Maintenance Costs Consider resource/material costs including supporting business processes. Identify impact on annual and/or life cycle cost. Renewal/Replacement and/or Disposal Costs If so, provide further details - qualitative or quantitative.		unions or other companies/suppliers.			
Productivity and/or Project Delivery Timescales For example, efficiency such as production rate or start/finish timescales. Compatibility For example train infrastructure interfaces, future equipment compatibility. Quality and Provision/Receipt of Assurance For example quality of materials or work undertaken, improved assurance. For example quality of materials or work undertaken, improved assurance. For example quality of materials or work undertaken, improved assurance. For example quality of materials or work undertaken, improved assurance. For example quality of materials or work undertaken, improved assurance. For example quality of materials or work undertaken, improved assurance. For example quality of materials or work undertaken, improved assurance. For example quality of materials or work undertaken, improved assurance. For example quality of materials or work undertaken, improved assurance. For example quality of materials or work undertaken, improved assurance. For example quality of materials or work undertaken, improved assurance. For example quality of materials or work undertaken, improved assurance. For example quality of materials or work undertaken, improved assurance. For example quality of materials or work undertaken, improved assurance. For example quality of materials or work undertaken, improved assurance. For example quality of materials or work undertaken, improved assurance. For example quality of materials or work undertaken, improved assurance. For example quality of materials or work undertaken, improved assurance. For example quality of materials or work undertaken, improved assurance. For example quality of materials or work undertaken, improved assurance. For example quality of materials or work undertaken, improved assurance. For example quality of materials or work undertaken, improved assurance. For example quality of materials or work undertaken, improved assurance. For example quality of materials or work undertaken, improved assurance. For exa	Industry or Corporate Reputation				
Productivity and/or Project Delivery Timescales Compatibility For example train infrastructure interfaces, future equipment compatibility. Quality and Provision/Receipt of Assurance For example quality of materials or work undertaken, improved assurance. For example, maintenance, refurbishment, and/or renewal interval. Equipment, Systems or Processes For example IT systems, processes or equipment required. Development and Design Costs Also include any costs involved in modifying the standards from Section 4. Manufacturing and/or Material Costs For example sourcing, processing and/or supply. Implementation Costs including Training For example construction, testing or commissioning. Include any costs associated with training development and delivery from Section 4. Operations and Maintenance Costs Consider resource/material costs including supporting business processes. Identify impact on annual and/or life cycle cost. Renewal/Replacement and/or Disposal Costs Consider renewal interval and form of disposal e.g. reuse or recycling. Any potential Cost Avoidance or Opportunity Cost? If so, provide further details - qualitative or quantitative.	Operational Performance and Asset Reliability				
CompatibilityFor example train infrastructure interfaces, future equipment compatibility.Quality and Provision/Receipt of AssuranceFor example quality of materials or work undertaken, improved assurance.Asset LifeFor example, maintenance, refurbishment, and/or renewal interval.Equipment, Systems or ProcessesFor example IT systems, processes or equipment required.Development and Design CostsAlso include any costs involved in modifying the standards from Section 4.Manufacturing and/or Material CostsFor example sourcing, processing and/or supply.Implementation Costs including TrainingFor example construction, testing or commissioning. Include any costs associated with training development and delivery from Section 4.Operations and Maintenance CostsConsider resource/material costs including supporting business processes. Identify impact on annual and/or life cycle cost.Renewal/Replacement and/or Disposal CostsConsider renewal interval and form of disposal e.g. reuse or recycling.Any potential Cost Avoidance or Opportunity Cost?If so, provide further details - qualitative or quantitative.		Delay per Incident.			
Quality and Provision/Receipt of AssuranceFor example quality of materials or work undertaken, improved assurance.Asset LifeFor example, maintenance, refurbishment, and/or renewal interval.Equipment, Systems or ProcessesFor example IT systems, processes or equipment required.Development and Design CostsAlso include any costs involved in modifying the standards from Section 4.Manufacturing and/or Material CostsFor example sourcing, processing and/or supply.Implementation Costs including TrainingFor example construction, testing or commissioning. Include any costs associated with training development and delivery from Section 4.Operations and Maintenance CostsConsider resource/material costs including supporting business processes. Identify impact on annual and/or life cycle cost.Renewal/Replacement and/or Disposal CostsConsider renewal interval and form of disposal e.g. reuse or recycling.Any potential Cost Avoidance or Opportunity Cost?If so, provide further details - qualitative or quantitative.	Productivity and/or Project Delivery Timescales	For example, efficiency such as production rate or start/finish timescales.			
Asset Life For example, maintenance, refurbishment, and/or renewal interval. For example IT systems, processes or equipment required. Development and Design Costs Also include any costs involved in modifying the standards from Section 4. Manufacturing and/or Material Costs For example sourcing, processing and/or supply. For example construction, testing or commissioning. Include any costs associated with training development and delivery from Section 4. Operations and Maintenance Costs Consider resource/material costs including supporting business processes. Identify impact on annual and/or life cycle cost. Renewal/Replacement and/or Disposal Costs Consider renewal interval and form of disposal e.g. reuse or recycling. If so, provide further details - qualitative or quantitative.	Compatibility	For example train infrastructure interfaces, future equipment compatibility.			
Equipment, Systems or Processes For example IT systems, processes or equipment required. Also include any costs involved in modifying the standards from Section 4. Manufacturing and/or Material Costs Implementation Costs including Training For example sourcing, processing and/or supply. For example construction, testing or commissioning. Include any costs associated with training development and delivery from Section 4. Operations and Maintenance Costs Consider resource/material costs including supporting business processes. Identify impact on annual and/or life cycle cost. Renewal/Replacement and/or Disposal Costs Consider renewal interval and form of disposal e.g. reuse or recycling. If so, provide further details - qualitative or quantitative.	Quality and Provision/Receipt of Assurance	For example quality of materials or work undertaken, improved assurance.			
Development and Design Costs Also include any costs involved in modifying the standards from Section 4. Manufacturing and/or Material Costs For example sourcing, processing and/or supply. For example construction, testing or commissioning. Include any costs associated with training development and delivery from Section 4. Operations and Maintenance Costs Consider resource/material costs including supporting business processes. Identify impact on annual and/or life cycle cost. Renewal/Replacement and/or Disposal Costs Any potential Cost Avoidance or Opportunity Cost? If so, provide further details - qualitative or quantitative.	Asset Life	For example, maintenance, refurbishment, and/or renewal interval.			
Manufacturing and/or Material Costs Implementation Costs including Training For example construction, testing or commissioning. Include any costs associated with training development and delivery from Section 4. Operations and Maintenance Costs Consider resource/material costs including supporting business processes. Identify impact on annual and/or life cycle cost. Renewal/Replacement and/or Disposal Costs Consider renewal interval and form of disposal e.g. reuse or recycling. Any potential Cost Avoidance or Opportunity Cost? If so, provide further details - qualitative or quantitative.	Equipment, Systems or Processes	For example IT systems, processes or equipment required.			
Implementation Costs including Training For example construction, testing or commissioning. Include any costs associated with training development and delivery from Section 4. Operations and Maintenance Costs Consider resource/material costs including supporting business processes. Identify impact on annual and/or life cycle cost. Renewal/Replacement and/or Disposal Costs Consider renewal interval and form of disposal e.g. reuse or recycling. Any potential Cost Avoidance or Opportunity Cost? If so, provide further details - qualitative or quantitative.		, , ,			
associated with training development and delivery from Section 4. Operations and Maintenance Costs Consider resource/material costs including supporting business processes. Identify impact on annual and/or life cycle cost. Renewal/Replacement and/or Disposal Costs Any potential Cost Avoidance or Opportunity Cost? If so, provide further details - qualitative or quantitative.	•				
Operations and Maintenance Costs Consider resource/material costs including supporting business processes. Identify impact on annual and/or life cycle cost. Consider renewal interval and form of disposal e.g. reuse or recycling. Any potential Cost Avoidance or Opportunity Cost? If so, provide further details - qualitative or quantitative.	Implementation Costs including Training				
Renewal/Replacement and/or Disposal Costs Any potential Cost Avoidance or Opportunity Cost? Identify impact on annual and/or life cycle cost. Consider renewal interval and form of disposal e.g. reuse or recycling. If so, provide further details - qualitative or quantitative.					
Renewal/Replacement and/or Disposal Costs Any potential Cost Avoidance or Opportunity Cost? Consider renewal interval and form of disposal e.g. reuse or recycling. If so, provide further details - qualitative or quantitative.	Operations and Maintenance Costs				
Any potential Cost Avoidance or Opportunity Cost? If so, provide further details - qualitative or quantitative.					
	Renewal/Replacement and/or Disposal Costs				
Other Please expand if required.	Any potential Cost Avoidance or Opportunity Cost?				
	Other	Please expand if required.			

6. Risks, Assumptions, Issues and Dependencies

What the key risks and potential mitigation measures?	These are the key risks that could be experienced during or following implementation of the proposed change and their potential mitigation	
	measures.	
Are the any assumptions, issues or dependencies?	Please identify any relevant to this application.	

7. Further Information

Additional information	Please provide any additional information that would assist in reviewing	
	this application.	

Please send the completed form, together with any relevant attachments to: standardsmanagement@networkrail.co.uk


Privacy Notice: Individuals whose personal data is processed have the right to access their data and the right to ask for their data to be amended (for example, if it is inaccurate). Personal data will not be transferred outside Network Rail and will not be transferred outside the European Economic Area.

8. Standards Management Team Use Only

Date application received	dd-mmm-yyyy format e.g. 01-Apr-2018	
Initial quality check undertaken by	Enter name	
Initial quality check date	dd-mmm-yyyy format e.g. 01-Apr-2018	
Entered in to monitoring system by	Enter name	
Date entered in to monitoring system	dd-mmm-yyyy format e.g. 01-Apr-2018	
Reference Number assigned in monitoring system	STDCHAL-000000	

Form ID: STDCHAL-APP-A Version: 1 Date: March 2018 Page 2 of 2

Network Rail Standards Page 9 Issue 115: 07 March - 05 June 2020



1. Guide to Network Rail Standards and Catalogue

Welcome to the Catalogue of Network Rail Standards.

This document is intended as a guide to Network Rail Standards, current, as of the date of publication.

It does not include historic records, although a simple 15 month archive listing of withdrawals and supersessions is maintained for your convenience.

Whilst we endeavour to keep this content up-to-date from the information provided to us by Network Rail, IHS Markit cannot be held responsible for any errors or omissions.

The content of this catalogue is divided into the following sections:

Section 1 Is this Guide to Contents. It gives the user general information on Network Rail Standards, TSIs and Railway Group

Standards

Section 2 Lists the changes to Standards in this issue of the catalogue

Section 3 Is the listing of Network Rail Catalogues

Section 4 Is the listing of Network Rail Standards by Steering Group

Archive Lists changes to standards over the last 15 months

Index Index to this Catalogue

1.1 Quick Find - Using the Index

If you have a document of which you want to find the status, the quickest way to find your document is to look in the Index. All current standards are listed along with the page number where you will find more information on that document.

1.2 Network Rail Standards

"Network Rail standards" is the generic term for the documents that specify requirements and provide guidance directed towards securing the safe and efficient operation of the rail infrastructure. They support the overall company assurance system by specifying how Network Rail controls its principal health and safety risks, and how the organisation complies with Technical Specifications for Interoperability (TSIs), domestic legislation, Railway Group Standards and Network Rail Business Critical Rules."

1.3 Network Rail Standards Framework

The standards framework, detailed in NR/L2/EBM/STP001, is designed to enable Network Rail Standard Owners to:

- · develop requirements that are designed to control and/or help mitigate against identified safety and business risks;
- align those requirements (risk controls) to the relevant asset management lifecycle stages; and
- describe those requirements within a hierarchy of Network Rail standards.

NOTE 1: A standard might not be needed if there are no identified risks to be controlled.

NOTE 2 The Bow-Tie risk methodology may be used to identify risks and their controls.

1.4 Types of Network Rail Standards

A Network Rail standard shall be classified as either:

a) mandatory:

1) Level 1;

2) Level 2;

Level 3;

b) (non-mandatory)

Guidance Note

NOTES

- Level 1, Level 2 and Level 3 standards are monitored for compliance on the Network Rail non-compliance database.
- · Level 1 Network Rail standards shall specify the organisation's objectives, goals, strategies and policy requirements.
- · Level 1 standards provide the framework for business processes, assurance systems and controls specified at Level 2.
- · Examples of Level 1 standards include Asset Management Policies and the Network Rail Drugs and Alcohol Policy.
- Level 2 Network Rail standards shall specify "what" is to be achieved.
- Level 2 standards outline business processes, assurance systems and controls.

They provide the minimum requirements against which Level 3 processes can deliver.

- · Examples of Level 2 standards are specifications, process requirements and product specifications.
- Level 3 Network Rail standards shall specify the "how to" tasks to be followed in order to deliver requirements specified in Level 2 standards.
- Examples of Level 3 standards are work instructions and process instructions.
- Guidance Notes shall provide guidance based on best practice.
- Guidance Notes are non-mandatory and are not monitored for compliance.

1.5 Other documents associated with Network Rail Standards

Other documents that are associated with Network Rail Standards are listed below, though not all types are included in this catalogue:

Emergency Change Document directly linked to an existing Network Rail standard, authorised by a Professional Head, that is used to issue mandatory instructions where there is an emergency need not

otherwise covered.

The Emergency Change process is specified in NR/L2/CSG/STP001.

Notice Board Briefing documents, intended to improve the circulation of information on signalling and

associated topics. Enabling the quick briefing of information on incidents, new products, and general information. The contents of Notice Boards are for guidance only and are contained

within NR/L2/SIG/11120.

Technical Instruction A document that details a mandatory specific additional requirement or amplification of one or

more requirements in an existing signal engineering company standard.

Permanent Way Special Instruction (PWSI) A particular form of specification issued by Track Engineering.

Signalling Technical Advice Notice

(SIGTANS)

The method by which Network Rail advises its own engineers and contractors about changes to signalling equipment and signalling equipment in service. The requirements of SIGTANS are mandatory. Alternative practices may be accepted where they can be demonstrated to be as

good or better than the contents of the SIGTAN.

Signalling Workshop Engineering Notices

(SIGWENS)

The method by which Network Rail advises suppliers about additional or revised processes required in the manufacture, repair or servicing of signalling equipment before it is released for use on Network Rail signalling infrastructure. The requirements of these documents are

mandatory.

Special Inspection Notices (SINS) A Letter of Instruction, mandated by Network Rail standard, NR/L2/CSG/10072 Special

Inspection Notices, used when defects in control systems or telecommunications are identified

that might create a hazard.

1.6 The Current NR Numbering Systems

1.6.1 NR Numbering System in the New Framework (by Standard Level and Steering Group)

The numbering system in the new framework uses the standard level (L1, L2, L3, or GN) and Steering Group to create a unique and logical reference number.

NR / a / b / c The general format of a typical standard reference number is as follows

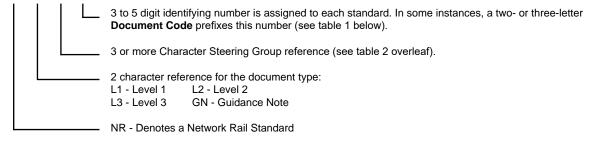


Table 1 - Document Codes

These 2- or 3-letter codes may prefix certain document numbers

Code	Meaning	Code	Meaning
CI	Civils	PG	Program Group
СР	Core Procedure	SE	Safety
EN	Environment	SG	Signalling
EP	Electrical Power	SPC	Signalling, Power & Communications
ME	Mechanical & Electrical Engineering	TE	Telecomms
MG	Management / General	TK	Track
PL	Planning		

Table 2a - Current Steering Group Codes (From Issue 76)

This table shows the main steering groups with standards listed in this catalogue (from Issue 76) and the sub groups they cover

Standards Steering Group	Reference	Standards Steering Group	Reference
Asset Information	ADG/AIF	Integrated Risk	RSK
Civils Engineering	CIV/RES	Investment Projects	INI (MPI)
Commercial Property	PRO	Level Crossings#	XNG
Company Standards Group*	CSG	National Delivery Service	NDS/NSC
Competence & Training	СТМ	National Supply Chain	NSC/SCO®
Contracts & Procurement	CPR	Operations & Customer Services	OCS/OPS
Electrical Power	ELP	Rail Mounted Vehicle & Plant	RMVP (RVE)
Environment	ENV	Safety & Compliance	INV/OHS/HSS
Ergonomics	ERG	Signals	SIG
Fire Safety Policy	FIR	System Engineering	AMG/EBM/RSE
Information Management	INF	Telecoms	TEL
Infrastructure Maintenance	MTC	Track	OTK/TRK

^{*} New at Issue 99, # New at Issue 100, @ New at Issue 106

Table 2b - Previous Steering Group Codes (Up to Issue 75)

This table shows the main steering groups with standards listed in this catalogue (up to Issue 75) and the sub groups they cover

Steering Group	Ref. Code	Steering Group	Ref. Code
ENGINEERING PROGRAMME MANAGEMENT		NATIONAL DELIVERY SERVICE	NDS
Acceptance	ACC	OPERATIONS & CUSTOMER SERVICES	
Engineering Programme Management	EBM/AMG/BUS	Operations & Customer Services	ocs
Standards Management	STP	Security Specialist	SEC
CIVIL ENGINEERING		OPERATIONS, PRINCIPLES & STANDARDS	OPS
Civil Engineering	CIV	RAIL MOUNTED VEHICLES & PLANT	RVE/RMVP
Fire Safety Policy	FIR	RAILWAY SYSTEMS ENGINEERING	
Railway Estates Policy & Planning	RSE	Railway Systems Engineering	RSE
COMMERCIAL PROPERTY	PRO	RISK & PROGRAMME CONTROL	RSK
COMPETENCE & TRAINING	СТМ	SAFETY & COMPLIANCE	
CONTRACTS & PROCUREMENT		Accident Investigation	INV
Contracts & Procurement	CON/CPR	Assurance	ASR
Supplier Accreditation		Health & Safety Systems	RSC/HSS
ELECTRICAL POWER	ELP	Occupational Health & Safety	OHS
ENVIRONMENT	ENV	Safety and Compliance	SAF
ERGONOMICS	ERG	SIGNAL ENGINEERING	SIG
INFORMATION MANAGEMENT	INF	TELECOMS ENGINEERING	TEL
INFRASTRUCTURE INVESTMENT	INI	TRACK ENGINEERING	TRK
INFRASTRUCTURE MAINTENANCE	MTC		

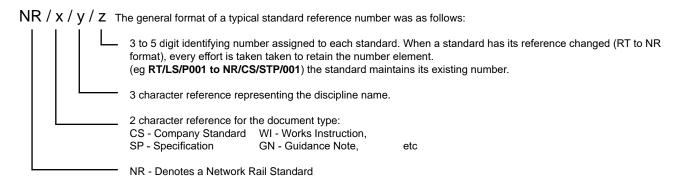
1.6.2 Previous NR Numbering System (by Document Type and Discipline Name)

The numbering system introduced in June 2005 used a document type and discipline name to create a reference number. This numbering system has been superceded by the numbering system in the new framework (1.5.1). Standards will be renumbered as they are migrated into the new framework. From December 2005, additional temporary front sheets were appended to the majority of then-existing standards; this carried the old RT and the replacement Network Rail-branded (NR) reference numbers. The content of the standards was not affected and existing signatures, references, issue numbers and dates were retained.

To minimise confusion, where standards have not yet been up-issued, they are listed under their RT reference numbers. Only new and up-issued standards are listed under the NR numbers.

From June 2005 until June 2007, Network Rail Standards were referenced as follows:

- Company Standards: NR/CS/[discipline name]/[number] e.g. NR/CS/STP/001
- Business Process Documents: NR/[document type]/[discipline name]/[number] e.g. NR/SP/STP/045
- Standard Functional Procedures may have additional descriptive references to align with specific activities, for example: NR/PRC/MTC/[activity code] [number] e.g. NR/PRC/MTC/MG0011



1.7 Compliance Date

Compliance is the fulfilment of the requirements of a Standard. The Compliance Date is the date at which the Network Rail standard comes into force. **NOTE:** This might not necessarily be the publication date.

1.8 Technical Specifications for Interoperability (TSIs)

TSIs are European-wide standards and set out essential requirements in eight subsystems.

Where applicable, TSIs are mandated in the UK through The Railways (Interoperability) Regulations 2006. TSIs take precedence over all other national standards including Railway Group standards and Network Rail standards.

TSIs are monitored for compliance on the Network Rail compliance database.

1.9 Railway Group Standards

Railway Group Standards are defined by the Railway Group Standards Code as "a standard authorised by the Railway Group Standards Code, being:

- technical standards with which railway assets or equipment used on or as part of railway assets by or on behalf of Railway Group Members must conform; or
- · operating procedures with which the operators of railway assets must comply.

Compliance with which will contribute significantly to the safe operation of the rail network and the safe operation and safe interworking of railway assets used or to be used on or in connection with the rail network."

Railway Group Standards are produced and implemented as specified in the Railway Group Standards Code published by the RSSB and specify what must be done rather than how it should be done. Network Rail, as a member of the Railway Group, has an input to the process of developing these and must consider how it will meet the requirements. This is normally achieved by preparing Network Rail Standards.

Railway Group Standards are subordinate to TSIs.

Railway Group Standards may be accessed online at www.rssb.co.uk or directly from the Network Rail Standards on-line service.

1.10 Referenced Documents

Some Network Rail Standards grant mandatory or advisory status to other documents produced by Network Rail or other organisations. Referenced documents derive their authority from Network Rail Standards and therefore should only be applied in the circumstances and to the extent shown in any relevant Network Rail standard.

1.11 Ordering Standards, Delivery & Prices

Complete suite of Standards in electronic format. Subscription only, from:

> IHS Markit Ltd Capitol Building Oldbury Bracknell RG12 8FZ Tel: 01344 404409 Fax: 01344 404421

Paper copies available individually or on subscription from:

Network Rail Document Centre IHS Markit Retail, IHS Markit Ltd Capitol Building Oldbury Bracknell RG12 8FZ Tel: 01344 328039

Fax: 01344 328005 Email: emeastore@ihsmarkit.com

Price Bands - Effective 7th December 2019

Effective December 7th 2019, hardcopy and printable Standards will be priced according to the following new price bands:

Price Band	А	В	С	D	Е	F	G	Н	Phone
Price (ex VAT)	£15	£20	£35	£50	£65	£95	£140	£200	Price on Application

Price list correct at date of publishing. Errors and omissions excepted.

Excel and Video files

Some Standards marked *include* Excel content which is only available in electronic format.

Some documents have Additional Video content which is marked thus at a cost of £10 per video In most cases, only one video is available, but where there is more than one, the number of videos available is also shown.

Digital (pdf) attracts VAT, no delivery charge.

Paper copies are VAT-free but delivery charges apply (see Delivery & Packaging on Individual Standards Order Form at front of catalogue).

Modular Standards

For modular documents, the following key applies:

- · Standard only Price for Base document plus directly attached printable content including Letters of Instruction.
- · Complete Price for the above plus ALL associated modules and printable content
- Individual modules Prices are as in table above. In many cases you will need to phone IHS Retail for a custom pricing.

Orders received will be dispatched within five working days.

When placing an order for Standards, please have the following details to hand:

- Contact and delivery details
- · Standard or module Number.
- Title
- Price
- · Quantity required
- · Credit card/payment details.

Excel® and PowerPoint®
Are regsitered trademanrks of Microsoft® Inc.



Changes in this Issue

2.1 New and Up-Issued Standards

2. Changes in this Issue

2.1 New and Up-Issued Standards

References	Title	Replaces	Page
NR/GN/SIG/50011 Issue 2	Methodology for the Demonstration of Compatibility with Axle Counters	NR/SP/SIG/50011 Issue 1	162
NR/GN/SIG/CAT005 Issue 54	Index of Network Rail Documents Relating to Signalling and Communications Equipment	NR/GN/SIG/CAT005 Issue 53	22
NR/L1/CIV/192 Issue 1	Management of Lift Assets	New at Issue 115	26
NR/L1/CIV/195 Issue 1	Management of Escalator and Moving Walk Assets	New at Issue 115	26
NR/L1/TRK/100 Issue 1	Management of Track Assets	New at Issue 115	189
NR/L1/XNG/100 Issue 2	Level Crossing Asset Policy	NR/L1/XNG/100 Issue 1	102
NR/L2/CIV/044 Issue 4	Planning, Design and Construction of Undertrack Crossings	NR/L2/CIV/044 Issue 3	27
NR/L2/CIV/095 Issue 1	Asset Protection and Optimisation Management of Third Party Works on Network Rail Infrastructure	NR/L2/INI/CP0043 Issue 3	28
NR/L2/CIV/177 Issue 2	Monitoring Track Over or Adjacent to Construction Works	NR/L2/CIV/177 Issue 1	30
NR/L2/CIV/191 Issue 1	Mining Manual	NR/L3/CIV/037 Issue 3 NR/L3/CIV/038 Issue 1	30
NR/L2/CIV/250 Issue 1	Landlord's Consent	New at Issue 115	31
NR/L2/ELP/23003 Issue 1	Technical Requirements for Transformers, Rectifiers, and Oil Containment Systems used in A.C. & D.C. Electrification	NR/L2/ELP/27400 Issue 2 NR/PS/ELP/27185 Issue 2 NR/SP/ELP/21036 Issue 2 NR/SP/ELP/21075 Issue 2 NR/SP/ELP/21019 Issue 2 NR/SP/ELP/21020 Issue 2 NR/SP/ELP/21021 Issue 2	53
NR/L2/ELP/27801 Issue 1	Portable 25 kV Earths and Earth Continuity Jumpers	New at Issue 115	58
NR/L2/MTC/10662 Issue 12	Process for the Creation of New or Revised Maintenance Regimes using Reliability Centred Maintenance (RCM)	NR/L2/MTC/10662 Issue 11 NR/GN/SIG/10670 Issue 2	80
NR/L2/MTC/MG0215 Issue 1	Demarcation of Maintenance Boundaries	New at Issue 115	81
NR/L2/OHS/022 Issue 2	Working Safely at Height	NR/L2/OHS/022 Issue 1	126
NR/L2/OPS/253 Issue 1	Specification for Rail Operating Centres	New at Issue 115	112
NR/L2/OTK/5100 Issue 3	Boundary Measures Manual	NR/L2/OTK/5100 Issue 2	189
NR/L2/OTK/5201 Issue 4	Lineside Vegetation Management Manual	NR/L2/OTK/5201 Issue 3	189
NR/L2/RSE/0005 Issue 4	Product Design for Reliability	NR/L2/RSE/0005 Issue 3	169
NR/L2/SIG/19820 Issue 5	Signalling and Level Crossing Product Specifications	NR/L2/SIG/19820 Issue 4 NR/L3/SIG/10120 Issue 1	144
NR/L2/SIG/30014 Issue 16	Signalling Works Testing Handbook	NR/L2/SIG/30014 Issue 15	146
NR/L2/SIG/50030 Issue 1	Management of ERTMS National Identities	New at Issue 115	151
NR/L2/TEL/013 Issue 3	Competence in Telecommunications Engineering	NR/L2/CTM/013 Issue 2	172
NR/L2/TEL/30002 Issue 5	Operational Concentrator System (OCS)	NR/SP/TEL/30002 Issue 4 NR/SP/TEL/30031 Issue 2	172
NR/L2/TRK/001 Issue 15	Inspection and Maintenance of Permanent Way	NR/L2/TRK/001 Issue 14	189
NR/L2/TRK/053 Issue 9	Inspection and Repair to Control the Risk of Derailment at Switches	NR/L2/TRK/053 Issue 8	191
NR/L2/TRK/3038 Issue 7	Longitudinal Bearer Systems – Inspection, Maintenance and Design	NR/L2/TRK/3038 Issue 6	192
NR/L2/TRK/4900 Issue 2	Inspection Gauges for Plain Line Track and S&C	NR/L3/TRK/4900 Issue 1	193
NR/L2/TRK/9020 Issue 2	Structural Expansion Joints – Design, Installation and Maintenance	NR/L2/TRK/9020 Issue 1	194
NR/L3/CIV/151/F010 Issue 15	Index of Standard Designs and Details for Building and Civil Engineering Works	NR/L3/CIV/151/F010 Issue 14	34
NR/L3/ELP/27052 Issue 5	Working Instructions for D.C. Electrified Lines on the Northern City Line	NR/WI/ELP/27052 Issue 4	60
NR/L3/ELP/27237 Issue 18	Overhead Line Work Instructions	NR/L3/ELP/27237 Issue 17	61
NR/L3/ELP/27240 Issue 9	Distribution Work Instructions	NR/L3/ELP/27240 Issue 8	62
NR/L3/MTC/II0219 Issue 3	Intelligent Infrastructure Remote Condition Monitoring Manual	NR/L3/MTC/II0219 Issue 2	83
NR/L3/MTC/MG0213 Issue 15	Index of Standard Maintenance Forms	NR/L3/MTC/MG0213 Issue 14	85
NR/L3/MTC/RCS0216 Issue 16	Risk Control Manual	NR/L3/MTC/RCS0216 Issue 15	87
NR/L3/OPS/021 Issue 4	Weather Management Index	NR/L3/OPS/021 Issue 3	113
NR/L3/OPS/084 Issue 5	Line Clear Arrangements Following Engineering Works in Axle Counter Areas – Line Clear Verification Process	NR/L3/OPS/084 Issue 4	115
NR/L3/SIG/10661 Issue 19	Signalling Maintenance Task Intervals	NR/L3/SIG/10661 Issue 18	153
NR/L3/SIG/10663 Issue 11	Signalling Maintenance Specifications	NR/L3/SIG/10663 Issue 10	153
NR/L3/SIG/10665 Issue 18	Reliability Centred Maintenance of Signalling Equipment	NR/L3/SIG/10665 Issue 17	153
NR/L3/SIG/11231 Issue 14	Signalling Maintenance Testing Handbook	NR/L3/SIG/11231 Issue 13	153
NR/L3/SIG/19808 Issue 4	Hy-Drive Supplementary Point Drive System	NR/L3/SIG/19808 Issue 3	156
NR/L3/TEL/30175 Issue 1	Ethernet Services Commissioning Tests	New at Issue 115	181
NR/L3/TRK/003 Issue 33	Index of Track Engineering Forms	NR/L3/TRK/003 Issue 32	196
NR/L3/TRK/055 Issue 3	Work Instructions for Ultrasonic Rail Testing	NR/L3/TRK/055 Issue 2	198

2.2 Withdrawn, Closed and Superseded Standards

References	Title	Replaces	Page
NR/L3/TRK/3416 Issue 1	Management of Rails Ultrasonically Tested by the Ultrasonic Test Unit (UTU)	NR/L2/TRK/1120 Issue 2	203
NR/SIN/184 Issue 1	Control and Documentation of Maintenance Boundaries (Track)	New at Issue 115	214
NR/SIN/186 Issue 1	Special Inspection of Ring Main Units	New at Issue 115	72
NR/SIN/191 Issue 1	Inspection of Elevated Housings in Balfour Beatty RT60 S&C Units	New at Issue 115	214

2.2 Withdrawn, Closed and Superseded Standards

References	Title	Replaced by/Status
NR/GN/SIG/10670 Issue 2	ROSE Project – Implementation Guide	NR/L2/MTC/10662 Issue 12
NR/L1/XNG/100 Issue 1	Level Crossing Asset Management Policy	NR/L1/XNG/100 Issue 2
NR/L2/CIV/044 Issue 1	Planning, Design and Construction of Undertrack Crossings	NR/L2/CIV/044 Issue 2
NR/L2/CIV/177 Issue 1	Monitoring Track Over or Adjacent to Building and Civil Engineering Works	NR/L2/CIV/177 Issue 2
NR/L2/CTM/013 Issue 2	Training and Competence in Telecommunication Engineering	NR/L2/TEL/013 Issue 3
NR/L2/ELP/27400 Issue 2	Specification for 25-0-25kV Traction Autotransformers	NR/L3/ELP/23003 Issue 1
NR/L2/ELF/27400 Issue 2	Management of Third Party Works on Network Rail Infrastructure	NR/L3/ELP/23003 Issue 1
	,	
NR/L2/MTC/10662 Issue 11	Process for the Implementation of New or Revised Maintenance Regimes Using Reliability Centred Maintenance (RCM)	NR/L2/MTC/10662 Issue 12
NR/L2/OHS/022 Issue 1	Working Safely at Height	NR/L2/OHS/022 Issue 2
NR/L2/OTK/5100 Issue 2	Boundary Measures Manual	NR/L2/OTK/5100 Issue 3
NR/L2/OTK/5201 Issue 3	Lineside Vegetation Management Manual	NR/L2/OTK/5201 Issue 4
NR/L2/SIG/19820 Issue 4	Signalling and Level Crossing Product Specifications	NR/L2/SIG/19820 Issue 5
NR/L2/TRK/001 Issue 14	Inspection and Maintenance of Permanent Way	NR/L2/TRK/001 Issue 15
NR/L2/TRK/053 Issue 8	Inspection and Repair to Control the Risk of Derailment at Switches	NR/L2/TRK/053 Issue 9
NR/L2/TRK/1120 Issue 2	Management of Rail Testing using Train Based Sperry-Equipped Ultrasonic Test Unit (Sperry UTU)	NR/L3/TRK/3416 Issue 1
NR/L2/TRK/3038 Issue 6	Longitudinal Bearer Systems – Inspection, Maintenance and Design	NR/L2/TRK/3038 Issue 7
NR/L2/TRK/3038 Issue 6	Longitudinal Timbers – Design, Installation and Maintenance	NR/L2/TRK/3038 Issue 7
NR/L2/TRK/9020 Issue 1	Structural Expansion Joints – Design, Installation and Maintenance	NR/L2/TRK/9020 Issue 2
NR/L3/CIV/037 Issue 3	Managing the Risk Arising from Mineral Extraction and Landfill Operations	NR/L2/CIV/191 Issue 1
NR/L3/CIV/038 Issue 1	Managing the Potential Effects of Coal Mining Subsidence	NR/L2/CIV/191 Issue 1
NR/L3/CIV/F010 Issue 14	Index of Standard Designs and Details for Building and Civil Engineering Works	NR/L3/CIV/F010 Issue 15
NR/L3/ELP/27237 Issue 17	Overhead Line Work Instructions	NR/L3/ELP/27237 Issue 18
NR/L3/ELP/27240 Issue 8	Distribution Work Instructions	NR/L3/ELP/27240 Issue 9
NR/L3/MTC/II0219 Issue 2	Intelligent Infrastructure Remote Condition Monitoring Manual	NR/L3/MTC/II0219 Issue 3
NR/L3/MTC/MG0213 Issue 14	Index of Standard Maintenance Forms	NR/L3/MTC/MG0213 Issue 15
NR/L3/MTC/RCS0216 Issue 15	Risk Control Manual	NR/L3/MTC/RCS0216 Issue 16
NR/L3/OPS/021 Issue 3	Weather Management Index	NR/L3/OPS/021 Issue 4
NR/L3/OPS/084 Issue 4	Line Clear Arrangements following Engineering Works in Axle Counter Areas – Line Clear Verification Process	NR/L3/OPS/084 Issue 5
NR/L3/SIG/10120 Issue 1	Automated Route Setting Specification	NR/L2/SIG/19820 Issue 5
NR/L3/SIG/10661 Issue 18	Signalling Maintenance Task Intervals	NR/L3/SIG/10661 Issue 19
NR/L3/SIG/10663 Issue 10		
	Signalling Maintenance Specifications	NR/L3/SIG/10663 Issue 11
NR/L3/SIG/10665 Issue 17	Reliability Centred Maintenance of Signalling Equipment	NR/L3/SIG/10665 Issue 18
NR/L3/SIG/11231 Issue 13	Signalling Maintenance Testing Handbook	NR/L3/SIG/11231 Issue 14
NR/L3/SIG/19808 Issue 3	Hy-Drive Supplementary Point Drive System	NR/L3/SIG/19808 Issue 4
NR/L3/TRK/055 Issue 2	Work Instructions for Ultrasonic Rail Testing	NR/L3/TRK/055 Issue 3
NR/L3/TRK/4900 Issue 1	Track Gauge Specification	NR/L2/TRK/4900 Issue 2
NR/PS/ELP/27185 Issue 2	25kV Power Transformers and Voltage Regulators for Auxiliary Supplies	NR/L3/ELP/23003 Issue 1
NR/SP/ELP/21019 Issue 2	Specification for Transformer/rectifier Equipments for DC Traction Substation	NR/L3/ELP/23003 Issue 1
NR/SP/ELP/21020 Issue 2	Specification for 11, 22, 33 kV Aux. Transformer up to and Including 500kVA for DC Traction Substations	NR/L3/ELP/23003 Issue 1
NR/SP/ELP/21021 Issue 2	Specification for Step-down 3-phase Transformers and Earthing Resistors for Power Distribution in DC Traction Systems	NR/L3/ELP/23003 Issue 1
NR/SP/ELP/21036 Issue 2	Specification for 25kV Booster Transformers for AC Electrified Lines	NR/L3/ELP/23003 Issue 1
NR/SP/ELP/21075 Issue 2	Specification for DC Immune 25kV Single Phase Isolating Transformers for Interfaces Between AC and DC Electrified Lines	NR/L3/ELP/23003 Issue 1
NR/SP/TEL/30002 Issue 4	Signal Post Telephone Concentrator Systems	NR/L2/TEL/30002 Issue 5
NR/SP/TEL/30031 Issue 2	Signal Box Telephone Concentrator System Design and Application Requirements	NR/L2/TEL/30002 Issue 5

2.3 Emergency Changes

2.3 Emergency Changes (Previously Known As Letters of Instruction)

To access any active Emergency Change you need to refer to its associated Network Rail Standard. The front page of the standard will provide details of the relevant change. When using the online service there will be an active link to each relevant change.

Historic changes (where text has been crossed out) will be removed next publication. Please note, some changes may stay current after the stated Expiry Date

Reference	Title	Issue	Date
NR/BS/LI/427	Standard affected: NR/L2/ELP/27229 (Issue 2), Specification for remote control equipment for electrical distribution systems	1	13/11/2019
NR/BS/LI/426	Standard/control document affected: NR/L1/CIV/032 (Issue 2), The Management of Structures	1	26/07/2019
NR/BS/LI/425	Standard/control document affected: NR/L2/ELP/27325 Train Borne Monitoring of Traction Power Contact Systems	1	10/05/2019
NR/BS/LI/424	Standard/control document affected: NR/SP/SIG/19812 (issue 1), Cross Track Cable Management	1	18/04/2019
NR/BS/LI/423	Standard/control documents affected: NR/L2/TRK/001/mod07 [Issue: 8] Management of rail defects	1	11/03/2019
NR/BS/LI/422	Standard/control documents affected: NR/L3/TRK/055/U15 (Issue 1), [Ultrasonic testing of rail using the Sperry roller search unit rail testing system including identification & sizing of 37o suspects reported by the UTU]	1	11/03/2019
NR/BS/LI/420	Standard/control document affected: NR/SP/ELP/21060 (Issue 2), Issue of Safety Documentation for Work on 650/750 V dc Apparatus	1	29/04/2019
NR/BS/LI/419	Standard/control document affected: NR/L3/ELP/29987 [Working On or About 25 kV a.c. Electrified Lines] (Issue 5) – SUPERSEDES ISSUE 1		13/02/2020
NR/BS/LI/416	Standard/control document affected: NR/L2/CTM/018 Issue 2, Competency & Training in Traction Power Distribution	1	05/02/2019
NR/BS/LI/413	Standard/control document affected: NR/L2/OHS/022 Issue 1, Working Safely at Height.	1	04/01/2019
NR/BS/LI/410	Standard affected: NR/L2/ELP/27229 (Issue 2), Specification for remote control equipment for electrical distribution- systems-SUPERSEDED BY NR/BS/LI/427 – HISTORIC ON 13 NOVEMBER 2019	4	14/12/2018
NR/BS/LI/397	Standard/control document affected: NR/SP/CTM/016 Issue 1, Competency & Training in Fixed Plant Engineering – HISTORIC ON 29 NOVEMBER 2019 -	4	20/04/2018
NR/BS/LI/389	Standard affected: NR/L2/SIG/30009 (Issue 11). Signalling Principles Handbook	1	13/02/2017
NR/BS/LI/387	Standard/control document affected: NR/L3/ELP/21067 (Issue 5), Instructions for making out, issuing and cancelling high voltage Permits to Work, Sanctions for Test and Circuit State Certificates – HISTORIC ON 29 NOVEMBER 2019	1	26/07/2017
NR/BS/LI/383	Standard affected: NR/L2/CTM/021 (Issue 4). Competence and Training	2	08/12/2016
NR/BS/LI/371	Standard affected: NR/L2/CIV/162 (Issue 2). Platform Extensions. Location of metal structures on Third Rail area Station Platforms		02/03/2016
NR/BS/LI/365	Standard affected: NR/L3/TRK/4004 (Issue 2). Switch and Crossing Assemblies SUPERSEDED BY NR/L3/TRK/4004 ISSUE 3 – HISTORIC ON 7TH MARCH 2020		16/06/2016
NR/BS/LI/348	Requirements for undertaking the roles of Lead Examiner and Examining Engineer for the examination of Tunnels. Standards affected: NR/L3/CIV/006 Part 4A Issue 1, NR/L3/CIV/006 Part 4B Issue 1 and NR/L3/CIV/006 Part 1D Issue 1. SUPERSEDED BY NR/L3/CIV/006 ISSUE 9 – HISTORIC ON 1 APRIL 2021	1	23/02/2015
NR/BS/LI/347	Standard affected: NR/L2/CTM/028 (Issue 2). Competence and Training	1	16/01/2015
NR/BS/LI/342	Standard affected: NR/SP/ELP/21028 (Issue 3). Specification for ancillary wiring of electrical distribution equipment on A.C. and D.C. electrified lines	1	13/04/2016
NR/BS/LI/340	Standards affected: NR/L3/TRK/4004 (Issue 2). Switch and crossing assemblies-SUPERSEDED BY NR/L3/TRK/4004 ISSUE 3 – HISTORIC ON 7 MARCH 2020	4	07/01/2015
NR/BS/LI/331	Requirements for parapet heights on over bridge and footbridge structures spanning overhead line electrification equipment	2	07/08/2015
NR/BS/LI/328	Standard affected: NR/SP/ELP/21104 (ISSUE 2). Design and Installation of Electric Track Equipment for DC Electrified Lines	1	28/03/2014
NR/BS/LI/326	Standard affected: NR/L2/OHS/050 (Issue 4), Sentinel Scheme Rules	1	16/04/2014
NR/BS/LI/306	Standard affected: NR/L1/CIV/032: The Management of Structures [Issue 2]	2	26/09/2014
NR/BS/LI/305	Standards Affected: NR/L2/TRK/001 Issue 6. NR/L2/TRK/2102 Issue 6. NR/L2/TRK/3038 Issue 5. NR/L2/TRK/0032 Issue 5.NR/L2/TRK/0132 Issue 6. NR/L3/TRK/3510/A01 Issue 1. NR/L3/TRK/3510/B01 Issue 1. NR/L3/TRK/1015 Issue 2	2	31/01/2014
NR/BS/LI/292	NR/L3/TRK/1010 (Issue 2). Management of responses to extreme weather conditions at structures. earthworks and other key locations	1	18/07/2013
NR/BS/LI/283	Standard affected: NR/L3/TRK/4004 (Issue 2). Switch and Crossing Assemblies-SUPERSEDED BY NR/L3/TRK/4004 ISSUE 3 – HISTORIC ON 7 MARCH 2020	2	14/09/2015
NR/BS/LI/256	Standard affected: NR/SP/ELP/27243 (Issue 1). Specification for Signalling Power Supplies	2	24/10/2016
NR/BS/LI/217	Standards affected: NR/SP/ELP/27224 [Issue: 2] Specification for the installation of cable routes forming part of the traction distribution system	4	25/01/2016
NR/BS/LI/193	Standards affected: NR/L3/CIV/006 Part 11A: Reporting and recording examinations of Structures in CARRS [Issue 2] SUPERSEDED BY NR/L3/CIV/006 – HISTORIC ON 1 APRIL 2020	2	03/09/2014

2.3 Emergency Changes

Reference	Title	Issue	Date
NR/BS/LI/163	Standard affected: RT/CE/S/130 (Issue 1). Flash-Welded Rails: Site Welded Strings	2	01/10/2010
NR/BS/LI/154	Use Of The Geismar THR542 Lightweight Stressing Equipment In Tandem. Standard affected: NR/L2/TRK/3011 (Issue 6)	1	18/01/2010
NR/BS/LI/106	Electric Points Heating - standard affected NR/L2/ELP/40045	2	01/09/2011
NR/BS/LI/101	Standard affected: RT/CE/S/077 Storage. Installation &Testing of TSR &ESR AWS	1	08/09/2008
NR/BS/LI/097	Standard affected NR/WI/ELP/27052 Work Instructions for DC electrified lines in the Northern city line – SUPERSEDED BY NR/WI/ELP/27052 ISSUE 5 – HISTORIC ON 6 JUNE 2020	1	04/06/2008
NR/BS/LI/091	Use of CEMBRE Rail Web Connection Systems on DC Conductor Rail - standard affected NR/GN/ELP/27020	1	27/05/2008
NR/BS/LI/084	Project D686: Western Territory 650 V Cable Renewals HISTORIC ON 07 MARCH 2020	4	18/04/2008
NR/BS/LI/072	STL Auxiliary Transformer Failures at Traction Substations or Switching Stations - HISTORIC ON 07 MARCH 2020	4	19/10/2007
NR/BS/LI/061	Dangerous Incident Notification: 11kV indoor switchgear type YSF6 manufactured by Yorkshire Switchgear	1	23/11/2006
NR/BS/LI/060	Traction electrical distribution sites with compromised earthing due to theft of cables - affected standard NR/SP/ ELP/21032	1	23/11/2006
NR/BS/LI/056	Permali Bushings: Access Restrictions — HISTORIC ON 07 MARCH 2020	4	11/09/2006
NR/BS/LI/047 - E&P	Bimold Connections on Rectifier Transformers at DC Traction Substations	1	05/05/2006
NR/BS/LI/040	650 V D.C. Traction Power Cables - Support Systems - affected standard NR/SP/ELP/27224	1	20/12/2005
NR/BS/LI/032	Labelling of Track Isolating Switches (T.I.S)	1	17/10/2005
NR/BS/LI/028	Segregation of D.C. Track Feed Cables	1	22/08/2005
NR/BS/LI/025	Paralleling of EDFE Supply Points New Cross - Croydon. Wimbledon. Northfleet: Restrictions	3	07/01/2008



3.1 Network Rail Catalogues

3. Network Rail Catalogues

3.1 Network Rail Catalogues

NR/CAT/STP001 Catalogue of Network Rail Standards Issue 115; Mar 20 Replaces

NR/CAT/STP001 Iss 114; Dec 19

The Network Rail Standards Catalogue, formerly known as The Line Standards Catalogue, lists Standards issued by Engineering, Safety & Environment, and Contract & Supply.

Price: Phone

RT/LS/CAT004 Index of Network Rail Documents Relating to Signalling and Communications Replaces

Equipment: Part 2 – Signalling Structure Drawings Issue 4; Feb 00 Iss 3;

This catalogue lists documents (drawings) relating to signalling equipment – Signalling Structure Drawings.

Price: B

NR/L2/SIG/CAT003 Index of Network Rail Documents Relating to Signalling Compliance Equipment Issue 10; Mar 19 Compliance 01/06/19 RT/L3/CAT003 Iss 9; Dec 16

This index is part 1 of a 4 part series providing listings of documents relating to Signalling Equipment. Part 1 deals with former BRS SM (Mechanical) drawings and BRS SE (Electrical) drawings.

Price: G

NR/GN/SIG/CAT005 Index of Network Rail Documents Relating to Signalling & Communications Equipment Issue 54; Mar 20 Replaces NR/GN/SIG/CAT005 Iss 53; Mar 19

The purpose of this standard is to provide signal engineers a standardised approach to signalling design. This prevents additional costs being incurred when a design solution already exists and assists maintainers when fault finding.

The document includes a listing of typical circuits for signalling and level crossing applications.

Price: E

NR/GN/SIG/CAT006 Index of NR Documents Relating to Signalling and Communications Equipment Issue 11; Jun 12 RT/LS/CAT006 Iss 10; Aug 04

This catalogue lists documents (drawings) relating to signalling equipment – Equipment and Systems Specifications. The standards shown in catalogue 6 are for reference purposes only, they may not reflect today's requirements nor Network Rail's future asset strategy.

Price: D



Listing of Network Rail Standards

4. Listing of Network Rail Standards

4.1 ASSET INFORMATION

evel 1

NR/L1/ADG/001 Asset Data Policy Issue 1; Dec 16 Compliance Replaces
04/03/17 New at Issue 102

This policy specifies the principles for governance of the Network Rail quality management system for asset-related data and information. In support of Network Rail's objective to treat data as an asset, these principles apply to the asset data estate across all its lifecycle stages.

Price: C

Level 2

NR/L2/ADG/002 Asset Data Governance Framework Manual Issue 2; Mar 17 Compliance 03/06/17 Replaces NR/L2/ADG/002 Iss 1; Dec 16

These modular standards set out the processes within the quality management system for asset-related data and information and for asset data governance:

- data quality planning the process to define data and information requirements and to set plans to maintain the required accuracy of asset related data:
- data architecture management the process to maintain the asset data architecture and at a conceptual level to meet business information needs;
- data stewardship management the process to define the responsibilities for asset data and deliver a stewardship model;
- data flow management the process to identify where and how asset related data is used and maintained throughout Network Rail;
- data design the process to translate data requirements into logical and physical designs to store and maintain asset related data;
- data quality criteria set-up the process to define the measures and method to (assess) the accuracy of asset related data;
- data error cause analysis the process to perform root cause analysis of identified errors and issues and to develop remediation plans;
- data processing the processes to collect, maintain and provide asset related data for reporting and use;
- · data quality measurement the process to measure the accuracy of asset related data;
- data error correction the process to correct / fix asset related data issues and errors;
- verification and validation of asset related data the process to perform self-assurance and cross functional assurance of the accuracy of asset related data and the effectiveness of the asset data governance framework; and,
- · operate the asset data governance framework the process to maintain and modify the asset data governance framework.

Price: C Standard only; Complete, F See below for details of modules and individual pricing

NR/L2/ADG/002/	Module	Issue	Issue Date	Price
01	Data Quality Planning	1	Dec 2016	В
02	Data Architecture Management	1	Dec 2016	В
03	Data Stewardship Management	1	Dec 2016	В
04	Data Flow Management	1	Dec 2016	В
05	Data Design	1	Dec 2016	В
06	Data Quality Criteria Set-up	1	Dec 2016	В
07	Data Error Cause Analysis	1	Dec 2016	В
08	Data Quality Measurement	1	Dec 2016	В
09	Data Error Correction	1	Dec 2016	В
10	Data Processing – Collection	1	Dec 2016	В
11	Data Processing – Maintenance	1	Dec 2016	В
12	Data Processing – Presentation for use	1	Dec 2016	В
13	Validation and Verification of Asset Data	1	Mar 2017	С
14	Operate Asset Data Governance Framework	1	Mar 2017	С

Level 3

NR/L3/AIF/003 Asset Data Management for Ellipse and GEOGIS Compliance Replaces
| Issue 1; Sep 10 94/12/10 See below

Replaces: NR/L2/EBM/MG0027, (NR/L3/MTC/MG0027) Iss 2, NR/L3/EBM/AM0001 Iss 2

This standard specifies the processes that are used to manage changes to data concerning the infrastructure assets of Network Rail.

Price: C

NR/L3/AIF/005 Management of Asset Data and Information in the Rail Vehicle Compliance Asset Register Issue 2; Sep 11 Compliance 03/09/11 Replaces NR/L3/AIF/005 Iss 1; Sep 10

This standard implements the requirements of NR/L2/AIF/001, Asset data management for assets contained in the Rail Vehicle Asset Register (RVAR).

Price: B

4.2.1 Civil Engineering

4.2 CIVIL ENGINEERING

4.2.1 Civil Engineering

Company Standards

RT/CE/P/044 Managing Structures Works Issue 1; Apr 04

The purpose of this Network Rail Standard is to define the requirements for works to new and existing structures on, over or under Network Rail's infrastructure such that there is no unacceptable risk to safety as a result of their Design or construction.

Responds to GC/RT5180, GC/RT5203 and GK/RT0033

Price: D (Contains NR/BS/LI/045 (Expired), NR/BS/LI/187 (Expired), NR/BS/LI/188 (Expired))

Specifications (including Procedures)

RT/CE/S/080 Management of Existing Bridges and Culverts Issue 1; Apr 04 Replaces

RT/CE/P/023 lss 3; Feb 99 RT/CE/S/222 lss 1; Feb 99

The purpose of this Specification is to define the requirements for the management of existing Bridges and Culverts on, over or under Network Rail's infrastructure such that there is no unacceptable risk to safety as a result of their condition, use or location.

Price: D (Contains NR/BS/LI/264 (Expired))

RT/CE/S/082 Management of Existing Retaining Walls Issue 1; Apr 04 Replaces

RT/CE/P/023 Iss 3; Feb 99 RT/CE/S/222 Iss 1; Feb 99

The purpose of this Specification is to define the requirements for the management of existing Retaining Walls on Network Rail's infrastructure such that there is no unacceptable risk to safety as a result of their condition, use or location.

Price: D

RT/CE/S/087 Management of Existing Buildings and Station Structures Issue 1; Apr 04 Replaces

RT/CE/P/023 Iss 3; Feb 99

RT/CE/S/222 Iss 1; Feb 99

The purpose of this Specification is to define the requirements for the management of existing Buildings and station structures on, over or under Network Rail's infrastructure such that there is no unacceptable risk to safety as a result of their condition, use or location.

Price: D

RT/CE/S/091 Management of Existing Ancillary Structures Issue 1; Apr 04 Replaces

RT/CE/P/023 Iss 3; Feb 99

RT/CE/S/222 Iss 1; Feb 99

The purpose of this Specification is to define the requirements for the management of existing Ancillary Structures on, over or under Network Rail's infrastructure such that there is no unacceptable risk to safety as a result of their condition, use or location.

Price: D

RT/ENGP/06 Buildings, Stations & Depots Engineering Policy Issue 2; Dec 01

Replaces

The Buildings, Stations and Depots (BS&D) engineering policy sets out a proactive and pragmatic asset management regime for maintaining ('steady state'), improving ('renewal improvements'), enhancing (new and improved) assets and rationalising/right sizing redundant or oversized assets.

Price: E

Level 1

NR/L1/CIV/032 The Management of Structures Issue 2; Sep 09 Compliance Replaces

05/12/09 RT/CE/P/032 Iss 1; Apr 04

The purpose of this standard is to define the essential procedures that have to be followed so that no unacceptable risk to the safe use or performance of railway infrastructure will arise from the stability, load-bearing capacity, condition or use of existing structures.

Price: E (Contains NR/BS/LI/176 (Expired), NR/BS/LI/192 (Expired), NR/BS/LI/306 Issue 2)

NR/L1/CIV/094 National Asset Protection and Optimisation Delivery Compliance Replaces
Framework Issue 1; Jun 18 01/09/18 New at Issue 108

This document provides a National framework for Network Rail's Asset Protection and Optimisation function.

Price: C

4.2.1 Civil Engineering

CIV Level 2

NR/L1/CIV/192 Management of Lift Assets Issue 1; Mar 20 Compliance Replaces
07/03/20 New at Issue 115

The purpose of this document is to specify the high-level requirements to be followed when undertaking any activity as part of the life cycle management for Lift assets.

Price: C Standard only; Complete, D See below for details of modules and individual pricing

NR/L1/CIV/192/	Title	Issue	Issue Date	Price
01	Lift Asset Data/Information Management	1	Mar 2020	С
02	Lift Asset Design	1	Mar 2020	В
04	Lift Maintenance	1	Mar 2020	С

NR/L1/CIV/195	Management of Escalator and Moving Walk Assets	Compliance	Replaces
	Issue 1; Mar 20	07/03/20	New at Issue 115

The purpose of this document is to specify the high-level requirements to be followed when undertaking any activity as part of the life cycle management for escalator and moving walk (EMW) assets.

Price: C Standard only; Complete, D See below for details of modules and individual pricing

Civil Engineering Works Issue 5; Dec 18

NR/L1/CIV/195/	Title	Issue	Issue Date	Price
01	Escalator and Moving Walk Asset Data/Information Management	1	Mar 2020	С
02	Escalator and Moving Walk Assets Design	1	Mar 2020	С
04	Escalator and Moving Walk Maintenance	1	Mar 2020	С

02	Escalator and woving wark Assets Design		IVIAI 2020	
04	Escalator and Moving Walk Maintenance	1	Mar 2020	С
	Level 2			

Compliance

02/03/19

Replaces

NR/L2/CIV/003 Iss 4; Jun 12

This business process sets out:

• the engineering and architectural assurance of Works to Building and Civil Engineering infrastructure; and

Engineering and Architectural Assurance of Building and

Entry into (Operational) Service (EIS) requirements for such Works.

Price: Phone

NR/L2/CIV/003

NR/L2/CIV/005	Drainage Systems Manual Issue 1; Jun 18	Compliance	Replaces
		03/12/18	See Below

Replaces: NR/L3/CIV/005 Iss 2, NR/L3/TRK/002/D08 Iss 1, NR/L3/TRK/002/D18 Iss 1, TWI 2B009 ISS 1, TWI 2B011 ISS 1, TWI 2B012 ISS 1, TWI 2B013 ISS 1, TWI 2B014 ISS 1, TWI 2B017 ISS 1

This Manual helps mitigate the risk of drainage system failure by promoting a co-ordinated approach to the management of railway drainage assets.

Price: D Standard only; Complete, G See below for details of modules and individual pricing

NR/L2/CIV/005/	Title	Issue	Issue Date	Price
01	Drainage Asset Management	1	Jun 2018	С
02	Railway Drainage	1	Jun 2018	D
03	Drainage Management Plans	1	Jun 2018	С
04	Drainage Inspections	1	Jun 2018	D
05	Drainage Surveys	1	Jun 2018	D
06	Drainage Evaluation	1	Jun 2018	С
07	Drainage Intervention	1	Jun 2018	D
08	Drainage Assessment	1	Jun 2018	С
09	Drainage Design	1	Jun 2018	D
10	Drainage Installation	1	Jun 2018	С
11	Drainage Maintenance	1	Jun 2018	С
12	Maintenance of Chambers	1	Jun 2018	С
13	Maintenance of Pipes	1	Jun 2018	С
14	Maintenance of Channels including Ditches	1	Jun 2018	С
15	Maintenance of Culverts	1	Jun 2018	С

NR/L2/CIV/035	Management of Structures Issue 2; Jun 19	Compliance	Replaces
		01/06/19	NR/L2/CIV/035 Iss 1; Dec 17

This document sets out the procedures and defines the methods and requirements for carrying out Structural Assessments. It forms part of the control barrier 'Carry out Structural Assessment and implement actions' to prevent functional failure of the structure.

Price: C Standard only; Complete, F See below for details of modules and individual pricing

4.2.1 Civil Engineering

CIV Level 2

NR/L2/CIV/035/	Title	Issue	Issue Date	Price
MOD01	Management of Structural Assessment	2	Jun 2019	E
MOD02	Carry Out Structural Assessment	1	Dec 2017	Е

NR/L2/CIV/044	Planning, Design and Construction of Undertrack Crossings	Compliance	Replaces
	Issue 4; Mar 20	01/06/20	NR/L2/CIV/044 Iss 3; Jun 17

This Network Rail Business Process Document defines the requirements for the planning, design and construction of undertrack crossings to maintain:

· safe operation of trains; and / or

• the safe movement and control of people to and from the trains.

It contains requirements supplementary to NR/CS/CIV/044. Compliance with this Specification and the Procedures and Specifications referenced in it, will deliver compliance with the Railway Group Standards in respect of the design and construction of undertrack crossings.

Price: E

NR/L2/CIV/072	Wind Loading of Overhead Line Equipment and Structures	Compliance	Replaces
	Issue 2; Sep 19	07/12/19	NR/L2/CIV/072 lss 1; Dec 15

This standard enables Network Rail to achieve economy, safety and performance in the design of overhead line equipment, structures and foundations.

Guidance is provided on the application of design to the structural Eurocodes, as well as supplementary information to the application of BS EN 50119:2009.

Price: E

NR/L2/CIV/073	Design of Overhead Line Structures Issue 1; Dec 15	Compliance	Replaces
		05/03/16	RT/E/S/27215 Iss 1; Dec 04

This standard enables Network Rail to achieve economy, safety and performance in the design of overhead line equipment. Guidance is provided on the application of design to the structural Eurocodes, as well as supplementary information to the application of BS EN 50119:2009.

Price: D

NR/L2/CIV/073/F001 Design of OLE Structures to Eurocodes Issue 1; Dec 15

In conjunction with the development of Network Rail's new codes NR/L2/CIV/072 and NR/L2/CIV/073 for OLE Structure design to the Eurocodes, this document contains worked examples demonstrating the use of the Eurocode for the design of typical OLE structures.

Price: F

NR/L2/CIV/074	Design and Installation of Overhead Line Foundations	Compliance	Replaces
	Issue 1; Dec 17	03/03/18	New at Issue 106

This standard defines the requirements for the design of foundations for Overhead Line Equipment, to achieve economy, safety and performance and mitigate the risk of dewirements.

Guidance is provided to the application of design to the structural Eurocodes, as well as supplementary information to the application of BS EN 50119: 2009.

Price: D

NR/L2/CIV/084	Management of Tunnels Issue 2; Mar 19	Compliance	Replaces
		02/03/19	RT/CE/S/084 Iss 1: Apr 04

To set out the approach for the management of Tunnels through their lifecycle to meet the requirements in Network Rail's Tunnels' Asset Policy and Asset Management Strategy.

To provide a framework to support the operating business to deliver safe, reliable and sustainable Tunnels throughout their lifecycle by mitigating risks to Tunnels managed by Network Rail.

Price: E Includes Excel Content

NR/L2/CIV/086	Management of Earthworks Manual Issue 9; Mar 19	Compliance	Replaces
		02/03/19	NR/L2/CIV/086 Iss 8; Sep 18

This process outlines the procedures that manage the geotechnical controls mitigating the risks of:

- loss of track support and/or track geometry;
- slope failure leading to loss of kinematic envelope and/or track geometry.

Price: D Standard only; Complete, G See below for details of modules and individual pricing

NR/L2/CIV/086/	Title	Issue	Issue Date	Price
Mod01	Earthwork Evaluations	1	Sep 2017	С
Mod02	Earthwork Assessments	1	Mar 2018	С
Mod03	Geohazard Assessment	1	Mar 2019	D
Mod04	Earthworks Interventions	1	Sep 2017	С

4.2.1 Civil Engineering

NR/L2/CIV/086/	Title	Issue	Issue Date	Price
Mod05	Earthwork Mitigations	1	Sep 2017	С
Mod06	Earthworks Monitoring Strategy Selection and Implementation	1	Sep 2017	D
Mod07	Earthworks Operational Restriction Selection and Implementation	1	Sep 2017	В
Mod08	Earthworks temporary restraint selection and implementation	1	Sep 2017	С
Mod09	Earthworks Adverse/Extreme Weather Risk Assessment	1	Sep 2017	С
Mod11	Definition of Earthworks Derailment Models	1	Sep 2017	D
Mod12	Definition of Earthwork Criticality	1	Sep 2017	D
Mod13	Management of Vegetation on Earthworks	1	Sep 2018	D

NR/L2/CIV/095	Asset Protection and Optimisation Management of Third	Compliance	Replaces
	Party Works on Network Rail Infrastructure Issue 1; Mar 20	06/06/20	NR/L2/INI/CP0043 lss 3; Jun 16

The purpose of this business process is to support in the mitigation of potential risks imported to the Network Rail infrastructure by Third Party organisations when working on, near, over or under the infrastructure through the application of Asset Protection and Optimisation (ASPRO) controls.

Price: D

NR/L2/CIV/140 Model Clauses for Civil Engineering Works Issue 12; Mar 17 Compliance 03/06/17 Replaces NR/L3/CIV/140 Iss 11; Jun 16

The purpose of the standard is to define the requirements for the production and use of Model Clauses for specifying Civil Engineering Works.

Price: C Standard only; Complete, Phone See below for deta

See below for details of modules and individual pricing

Sections	Title	Issue	Issue Date	Price
10	General	2	Jun 2008	E
21	Aerial Survey	1A	Sep 1996	D
22	Land and Trackwork Surveys	1A	Sep 1996	D
23	Structural Repair Survey	2	Jun 2010	
25	Presentation of Survey Data and Information	1A	Sep 1996	D
30 - 35	Ground Investigation	1C	Dec 1996	D
	30:General Requirements for Ground Investigation			
	31:Schedule 1: Information			
	32:Schedule 2: Exploratory Holes			
	33:Schedule 3: Employer's Representative's Facilities			
	34:Schedule 4: Specification Amendments			
	35:Schedule 5: Specification Additions			
40	Demolition and Site Clearance	2	Jun 2008	С
50	General requirements for Earthworks and Excavations	2	Sep 2010	В
51	Excavations	2	Sep 2010	С
52	Earthworks	2	Sep 2010	D
53	Grouting of Embankments	2	Sep 2010	С
70	General Requirements for Piling	2	Mar 2010	С
71	Precast Concrete Piles	2	Mar 2010	В
72	Cast-in-place Piles	2	Mar 2010	В
73	Steel Piles	2	Mar 2010	В
74	Timber Piles	2	Mar 2010	В
75	Testing of Piles	2	Mar 2010	В
76	General Requirements for Embedded Retaining Walls	2	Mar 2010	С
77	Diaphragm Walls	2	Mar 2010	В
78	Embedded Retaining Walls constructed using Bored Concrete Piles	2	Mar 2010	В
79	Sheet Pile Walls	2	Mar 2010	В
83	Structural Concrete Repairs	2	Aug 2008	D
85	Concrete for Ancillary Purposes	2	Aug 2008	В
93	Structural Steelwork Repairs	1A	Feb 1997	D
100	Bearings	2	Jun 2010	С
100GN	Guidance Note for the specification of bearings	2	Jun 2010	С
110	General requirements for Waterproofing Underline Bridges	2	Dec 2008	С
111	Tightly bonded systems for Underbridge Bridges	2	Dec 2008	В
112	Loose-laid systems for Underline Bridges	2	Dec 2008	A
113	Waterproofing road carrying Bridges	2	Dec 2008	D
114	Tanking	2	Dec 2008	A
120	General Requirements for Bridge Installation Methods and Temporary Works	3	Jun 2008	В
121	Bridge Installation by Sliding or Rolling	3	Jun 2008	C

	Title	Issue	Issue Date	Price
122	Bridge Installation by Large Capacity Crane	3	Jun 2008	В
123	Bridge Installation Using Self Propelled Lifting Vehicles	3	Jun 2008	С
124	Temporary Works Tunnels Constructed Using a Shield	3	Jun 2008	С
125	Bridge Installation by Thrust Boring	3	Jun 2008	С
126	Temporary Bridges	3	Jun 2008	С
130 - 134	Inspection of New Steelwork, Precast Concrete, Protective Treatment and Waterproofing	1A	Jan 1997	D
	130:General Requirements for Inspection	17.	00.1.1001	
	131:Inspection of New Steelwork			
	-			
	132:Inspection of Precast Concrete			
	133:Inspection of Protective Treatment			
	134:Inspection of Waterproofing			
150	Brickwork, Blockwork and Masonry	1C	Sep 1994	D
153	Brickwork and Masonry Repairs	1A	May 1997	E
160	General requirements for structural timber	2	Dec 2009	С
160GN	Guidance Note for structural timber	2	Dec 2009	С
161	Design requirements for structural timber	2	Dec 2009	В
162	Workmanship for structural timber	2	Dec 2009	В
163	Maintenance and repair of structural timber	2	Dec 2009	В
164	Timber preservation and fire protection	2	Dec 2009	В
170	General requirements for protective treatments	2	Jun 2009	С
171	Maintenance coating works	2	Jun 2009	А
172	Protective coating of new structural steelwork	2	Jun 2009	С
173	Protective coating of existing structural steelwork and ironwork	2	Jun 2009	В
174	Protective coating of existing structural section and normal sections and normal sections are sections are sections and normal sections are sections are sections are sections and normal sections are sections are sections and normal sections are sections are sections are sections are sections are sections and normal sections are sections and the section are sections are sectio	2	Jun 2009	В
175	Protective coating of concrete and masonry surfaces	2	Jun 2009	В
176		2	Jun 2009	С
	Protective coating systems			D
180 - 182	Building and Structure Drainage	1C	Mar 1996	U
	180:General Requirements for Drainage			
	181:Materials			
	182:Installation			
185 & 186	Track Drainage	1B	Jan 1997	D
	185:Track Drainage			
	186:Maintenance of Track Drainage			
190 & 191	External Service Ducts and Cable Troughing	1C	Feb 1996	D
	190:Ducts			
	191:Cable Troughing			
200	General Requirements for Roads and Pavings	2	Sept 2009	Α
201	Subgrade and Formation Works	2	Sept 2009	Α
202	Road Pavements	2	Sept 2009	С
203	Kerbs, Footways and Paved Areas	2	Sept 2009	A
204	Traffic Signs and Road Markings	2	Sept 2009	A
210	Permanent Way General	1B	Mar 1997	
210	Fermanent way General		Iviai 1991	
211	Permanent Way Design		Mar 1007	D
	Permanent Way Design	1B	Mar 1997	С
212	Installation of New and Renewal of Existing Permanent Way	1B 1B	Mar 1997	C D
212 213	Installation of New and Renewal of Existing Permanent Way Permanent Way Acceptance Standards	1B 1B 1B	Mar 1997 Mar 1997	C D C
211 212 213 214	Installation of New and Renewal of Existing Permanent Way Permanent Way Acceptance Standards Inspection of Permanent Way	1B 1B 1B 1B	Mar 1997 Mar 1997 Mar 1997	C D C D
212 213 214 215	Installation of New and Renewal of Existing Permanent Way Permanent Way Acceptance Standards Inspection of Permanent Way Maintenance of Permanent Way	1B 1B 1B 1B 1B	Mar 1997 Mar 1997 Mar 1997 Mar 1997	C D C D E
212 213 214 215	Installation of New and Renewal of Existing Permanent Way Permanent Way Acceptance Standards Inspection of Permanent Way Maintenance of Permanent Way Permanent Way Materials	1B 1B 1B 1B	Mar 1997 Mar 1997 Mar 1997	C D C D E C C
212 213 214 215 216	Installation of New and Renewal of Existing Permanent Way Permanent Way Acceptance Standards Inspection of Permanent Way Maintenance of Permanent Way	1B 1B 1B 1B 1B	Mar 1997 Mar 1997 Mar 1997 Mar 1997	C D C D E
212 213	Installation of New and Renewal of Existing Permanent Way Permanent Way Acceptance Standards Inspection of Permanent Way Maintenance of Permanent Way Permanent Way Materials	1B 1B 1B 1B 1B 1B	Mar 1997 Mar 1997 Mar 1997 Mar 1997	C D C D E C C
212 213 214 215 216 217 218	Installation of New and Renewal of Existing Permanent Way Permanent Way Acceptance Standards Inspection of Permanent Way Maintenance of Permanent Way Permanent Way Materials Construction Standards for Permanent Way	1B 1B 1B 1B 1B 1B 1B	Mar 1997 Mar 1997 Mar 1997 Mar 1997 Mar 1997	C D C D E C C C
212 213 214 215 216 217 218 219	Installation of New and Renewal of Existing Permanent Way Permanent Way Acceptance Standards Inspection of Permanent Way Maintenance of Permanent Way Permanent Way Materials Construction Standards for Permanent Way Permanent Way Small Plant, Tools and Equipment	1B 1B 1B 1B 1B 1B 1B 1B	Mar 1997 Mar 1997 Mar 1997 Mar 1997 Mar 1997 Mar 1997	C D C D E C C B
212 213 214 215 216 217 218 219	Installation of New and Renewal of Existing Permanent Way Permanent Way Acceptance Standards Inspection of Permanent Way Maintenance of Permanent Way Permanent Way Materials Construction Standards for Permanent Way Permanent Way Small Plant, Tools and Equipment Permanent Way Ancillary Equipment	1B 1B 1B 1B 1B 1B 1B 1B 1B	Mar 1997	C D C D E C C B
212 213 214 215 216 217 218 219 220	Installation of New and Renewal of Existing Permanent Way Permanent Way Acceptance Standards Inspection of Permanent Way Maintenance of Permanent Way Permanent Way Materials Construction Standards for Permanent Way Permanent Way Small Plant, Tools and Equipment Permanent Way Ancillary Equipment Permanent Way Incident Management	1B 1B 1B 1B 1B 1B 1B 1B 1B	Mar 1997	C D C D E C C C C C C C C C C C C C C C
212 213 214 215 216 217 218 219 220 221	Installation of New and Renewal of Existing Permanent Way Permanent Way Acceptance Standards Inspection of Permanent Way Maintenance of Permanent Way Permanent Way Materials Construction Standards for Permanent Way Permanent Way Small Plant, Tools and Equipment Permanent Way Ancillary Equipment Permanent Way Incident Management Permanent Way for Bridgework Permanent Way Particular Specification (Plain Line Renewals)	1B 1A 1B	Mar 1997	C D C D E C C C C B C C C C C C
212 213 214 215 216 217 218 219 220 221 225	Installation of New and Renewal of Existing Permanent Way Permanent Way Acceptance Standards Inspection of Permanent Way Maintenance of Permanent Way Permanent Way Materials Construction Standards for Permanent Way Permanent Way Small Plant, Tools and Equipment Permanent Way Ancillary Equipment Permanent Way Incident Management Permanent Way for Bridgework Permanent Way Particular Specification (Plain Line Renewals) Permanent Way Particular Specification (S&C Renewals)	1B 1	Mar 1997	C D C D E C C C B C C C C C C C C C C C C C C C
212 213 214 215 216 217 218 219 220 221 225 226	Installation of New and Renewal of Existing Permanent Way Permanent Way Acceptance Standards Inspection of Permanent Way Maintenance of Permanent Way Permanent Way Materials Construction Standards for Permanent Way Permanent Way Small Plant, Tools and Equipment Permanent Way Ancillary Equipment Permanent Way Incident Management Permanent Way for Bridgework Permanent Way Particular Specification (Plain Line Renewals) Permanent Way Particular Specification for Bridgeworks	1B 1A 1A 1A	Mar 1997	C D C C B C C C C C C C C C C C C C C C
212 213 214 215 216 217 218 219 220 221 225 226 227	Installation of New and Renewal of Existing Permanent Way Permanent Way Acceptance Standards Inspection of Permanent Way Maintenance of Permanent Way Permanent Way Materials Construction Standards for Permanent Way Permanent Way Small Plant, Tools and Equipment Permanent Way Ancillary Equipment Permanent Way Incident Management Permanent Way for Bridgework Permanent Way Particular Specification (Plain Line Renewals) Permanent Way Particular Specification for Bridgeworks General Requirements for Level Crossings	1B 1A 1A 1A	Mar 1997 Jan 1997	C D C C C C C C C C C C C C C C C C C C
212 213 214 215 216 217 218 219 220 221 225 226 227 230 230GN	Installation of New and Renewal of Existing Permanent Way Permanent Way Acceptance Standards Inspection of Permanent Way Maintenance of Permanent Way Permanent Way Materials Construction Standards for Permanent Way Permanent Way Small Plant, Tools and Equipment Permanent Way Ancillary Equipment Permanent Way Incident Management Permanent Way for Bridgework Permanent Way Particular Specification (Plain Line Renewals) Permanent Way Particular Specification for Bridgeworks General Requirements for Level Crossings Level Crossing Guidance Notes for Specifiers	1B 1A 1A 1A	Mar 1997 Jan 1997 Jan 1997	C D C C C C C C D D
212 213 214 215 216 217 218 219 220 221 225 226 227 230 230GN	Installation of New and Renewal of Existing Permanent Way Permanent Way Acceptance Standards Inspection of Permanent Way Maintenance of Permanent Way Permanent Way Materials Construction Standards for Permanent Way Permanent Way Small Plant, Tools and Equipment Permanent Way Ancillary Equipment Permanent Way Incident Management Permanent Way for Bridgework Permanent Way Particular Specification (Plain Line Renewals) Permanent Way Particular Specification for Bridgeworks General Requirements for Level Crossings Level Crossing Guidance Notes for Specifiers Public Vehicular Level Crossings	1B 1A 1A 1A 1A	Mar 1997 Jan 1997 Jan 1997 Jan 1997	C D D C C C C C C D D D D
212 213 214 215 216 217 218 219 220 221	Installation of New and Renewal of Existing Permanent Way Permanent Way Acceptance Standards Inspection of Permanent Way Maintenance of Permanent Way Permanent Way Materials Construction Standards for Permanent Way Permanent Way Small Plant, Tools and Equipment Permanent Way Ancillary Equipment Permanent Way Incident Management Permanent Way for Bridgework Permanent Way Particular Specification (Plain Line Renewals) Permanent Way Particular Specification for Bridgeworks General Requirements for Level Crossings Level Crossing Guidance Notes for Specifiers	1B 1A 1A 1A	Mar 1997 Jan 1997 Jan 1997	C D C C C C C C D D

CIV Level 2

4.2 CIVIL ENGINEERING 4.2.1 Civil Engineering

Sections	Title	Issue	Issue Date	Price
250 - 253	Landscaping	1C	Mar 1996	D
	250:Preparation of Topsoil			
	251:Grass Seeding and Turfing			
	252:Planting of Shrubs and Trees			
	253:Maintenance of Landscaped Works			
255 - 257	Management of Lineside Vegetation	1 B	Mar 1996	Е
	255:General Requirements for the Management of Lineside Vegetation			
	256:Weedkilling			
	257:Tree Felling and Scrub Clearance			
1700	Structural Concrete	1	Mar 2017	F
1800	Structural Steelwork	1	Jun 2016	Е

NR/L2/CIV/168	Asbestos Management Issue 1; Mar 17	Compliance	Replaces
		03/09/21	New at Issue 103

This business process sets out the process by which Network Rail will comply with the current Control of Asbestos Regulations (CAR) and associated approved code of practice and guidance L143.

Price: D

NR/L2/CIV/169	Design of Tunnels Issue 1; Mar 19	Compliance	Replaces
		02/03/19	New at Issue 111

The purpose of this standard is to define the requirements for the Design and enable the project team to confirm that the Design complies with relevant codes and standards such that there is no unacceptable risk to safety as a result of the Design.

Price: D

NR/L2/CIV/171	Examinations, Inspections and Assessments of Buildings &	Compliance	Replaces
	Architecture Assets: Structures and Fabric Issue 2; Sep 19	01/04/21	NR/L2/CIV/171 Iss 1; Dec 17

The process outlined in this document helps manage, through examinations and inspections, the following risks:

- a) loss of safe environment
- b) slips, trips and falls at building assets
- c) train collision due to failure of building asset.

Price: C

NR/L2/CIV/172	Buildings and Architecture: Instructing Reactive, Minor	Compliance	Replaces
	Emerging Works and Business Plan Interventions	03/03/18	New at Issue 106
	Issue 1; Dec 17		

This document outlines the business process for the planning, investment and maintenance management of building fabric and Mechanical and Electrical (M&E) assets.

Price: C

NR/L2/CIV/177	Monitoring Track Over or Adjacent to Construction Works	Compliance	Replaces
	Issue 2; Mar 20	01/06/20	NR/L2/CIV/177 Iss 1; Jun 17

This business process controls the hazard of non-compliant track geometry being caused through Construction Works which could affect train operations.

It defines the requirements for monitoring of the Track over or adjacent to Construction Works to maintain:

- a) safe operation of trains; and/ or
- b) the safe movement and control of people to and from the trains.

Price: D

05/09/20 NR/L3/CIV/037 Iss 3; Dec 08 NR/L3/CIV/038 Iss 1; Dec 08	NR/L2/CIV/191	Mining Manual Issue 1; Mar 20	Compliance 05/09/20	Replaces NR/L3/CIV/037 Iss 3; Dec 08 NR/L3/CIV/038 Iss 1; Dec 08
---	---------------	-------------------------------	----------------------------	--

The purpose of this manual and its modules is to define the roles, responsibilities and procedures for managing the risks that mineral extraction poses to safety and performance throughout

Network Rail. This helps to achieve compliance with the requirements of mineral and construction legislation, as identified in the individual modules.

Price: B Standard only; Complete, F See below for details of modules and individual pricing

NR/L3/CIV/006/	Document Title	Issue	Issue Date	Price
1	Managing the Risk from Abandoned Underground Mines to Existing Infrastructure	1	Mar 2020	С
2	Planning Consultations for Mineral Extraction	1	Mar 2020	С
3	Inspection of Surface Mines and Tips	1	Mar 2020	D
4	Assessing the Risk to the Railway from Hydraulic Fracturing	1	Mar 2020	С
5	Managing the Risk from Mining in Design and Construction	1	Mar 2020	С
6 Network	Notices of Approach for Mineral Extraction Page 30 Issue 1	1 15: 07 Mare	Mar 2020 ch - 05 June 2020	C

4.2.1 Civil Engineering

NR/L3/CIV/006/	Document Title	Issue	Issue Date	Price
7	Inspection of Abandoned Underground Mines	1	Mar 2020	С
8	Inspection of Working Underground Mines	1	Mar 2020	D

NR/L2/CIV/193	Standard Specification for New and Upgraded Lifts	Compliance	Replaces
	Issue 1; Dec 19	01/01/20	NR/GN/ELP/27230 Iss 1
			NR/SP/ELP/27228 Iss 1

The purpose of this specification is to provide a recognised methodology and standardised approach for the installation of new lifts or refurbishing existing lifts and/or replacement of life expired lifts.

Price: F

NR/L2/CIV/196	Standard Specification for New and Upgraded Escalators	Compliance	Replaces
	Issue 1; Dec 19	01/01/20	NR/SP/ELP/40067 Iss 1

The purpose of this specification is to provide a recognised methodology and standardised approach for the installation of new lifts or refurbishing existing escalators and/or replacement of life expired lifts.

Price: E

NR/L2/CIV/250	Landlords Consent Issue 1; Mar 20	Compliance	Replaces
		05/12/20	New at Issue 115

The purpose of this business process is to confirm Network Rail are maintaining and protecting the safety of the railway by ensuring that all necessary Network Rail departments have consented for the works to go ahead and support our position as being a Statutory Undertaker under the Buildings Act 1984 (England and Wales Only).

Price: D

NR/L2/CIV/295	Scour Assessment of Bridges, Culverts and Retaining Walls	Compliance	Replaces
	Issue 2; Sep 18	01/12/18	NR/L2/CIV/295 lss 1; Jun 17

This business process describes the procedures for safeguarding Network Rail structures from the risk of scour. It manages the threat of scour, which can lead to functional failure of a structure.

Price: E

Level 3

NR/L3/CIV/006	Structures, Tunnels and Operational Property Examinations	Compliance	Replaces
	Issue 9; Sep 19	01/04/21	NR/L3/CIV/006 Iss 8; Jun 17

This document is the overarching document for the set of documents that govern how the examinations of Buildings and Civils Assets should be managed and carried out. This document guides the user to the applicable part of the standard depending on asset type and activity. Failure to implement and manage examination regime for Buildings and Civils assets could result in potential functional failures going undetected by the asset management teams. This may result in accidents and/or disruptions to the operation of the railway network.

Price: D Standard only; Complete, Phone See below for details of modules and individual pricing

NR/L3/CIV/006/	Document Title	Issue	Issue Date	Price
1A	Management of Examinations	4	Sep 2019	Е
1B	Undertake Examinations	3	Sep 2019	D
1C	Management of Additional Examinations	6	Sep 2019	С
1D	Creating and Maintaining Structure Hierarchy	3	Sep 2019	Е
1E	Structures Defects	1	Sep 2019	F
2A	Detailed Examination Requirements	3	Sep 2019	D
2B	Requirements for Visual Examination	3	Sep 2019	С
2C	Requirements for Underwater Examination	2	Sep 2019	С
2D	Requirements for Visual by Line of Route	1	Sep 2019	С
3A	Examination of Operational Property Structures and Fabric	3	Sep 2019	D‡
3B	Examination of Operational Property Structures and Fabric - Reconnaissance Survey	1	Sep 2019	В
3C	Examination of Operational Property Structures and Fabric - Visual Examinations	1	Sep 2019	С
3D	Examination of Operational Property Structures and Fabric – Pre-detailed Inspection and Detailed Examinations	1	Sep 2019	С
3E	Examination of Operational Property Structures and Fabric - HCE Examinations	1	Sep 2019	D‡
3F	Examination of Operational Property Structures and Fabric - Additional Examinations	1	Sep 2019	В
3G	Examination of Operational Property Structures, Fabric and M&E - Reporting and Recording of Examinations in OPAS	1	Sep 2019	E
4A	Examination of Tunnels	2	Sep 2019	D
4C	Recording of Tunnel Condition Marking Index (TCMI)	3	Sep 2019	F
4D	Unlined Tunnel Geotechnical Risk Assessment (UTGRA)	2	Sep 2019	D

4.2.1 Civil Engineering

CIV/RES Level 3

NR/L3/CIV/00012 Road Vehicle Incursions: Risk Assessment of Public and Non-Public Bridge and Neighbouring Sites Issue 1; Jun 15 Part Is

This standard enables Routes to reduce the risks associated with road vehicle incursions at:

· Overbridge sites at local roads, dual-carriageways and motorways;

· Neighbouring sites where road and rail run alongside each other

Price: D Includes Excel Content

NR/L3/CIV/020 Design of Bridges Issue 1; Mar 11 Compliance Replaces

04/06/11 RT/CE/S/007 lss 1; Jun 10

The purpose of the standard is to define the requirements for the structural Design of Bridges and Bridge-like structures

Price: F (Contains NR/BS/LI/331)

NR/L3/CIV/023 Assessment of Footbridges Issue 1; Mar 18 Compliance 8eplaces 02/03/19 New at Issue 107

This document provides requirements and advice for the assessment of footbridges.

Price: E

NR/L3/CIV/024 Assessment of Operational Property Structures
| Issue 1; Mar 18 | Compliance | Replaces |
| 02/03/19 | New at Issue 107 |

This document provides requirements and advice for the assessment of Operational Property structures.

Price: E

NR/L3/CIV/028 Reporting of Structures and Operational Property Safety Related Events Issue 6; Sep 19 Compliance 07/12/19 Replaces NR/L3/CIV/028 Iss 5; Sep 15

This work instruction defines the system for the recording, rating, reporting and reviewing of safety related events. This allows Network Rail to:

a) investigate and report safety related events;

b) carry out a continuous review of the performance of the network;

c) improve current practice through lessons learned Scope.

Price: D Standard only; Complete, E Includes Excel Content See below for details of modules and individual pricing

NR/L3/CIV/028/	Title	Issue	Issue Date	Price
01	Guidance on Filling in the CIV028 Structures Safety Event Template	1	Sep 2019	D
02	Guidance on Filling in the CIV028 Operational Property Safety Event Template	1	Sep 2019	D

NR/L3/CIV/030	Platform Components and Prefabricated Construction	Compliance	Replaces
	Systems Issue 3; Sep 11	03/12/11	RT/E/PS/00030 lss 2; Jun 05

This specification provides specification requirements for manufactured platform components and pre-fabricated platform systems to be installed at Network Rail owned stations.

Price: D

NR/L3/CIV/037 Managing the Risk Arising from Mineral Extraction and Landfill Operations Issue 3; Dec 08 Compliance NR/SP/CIV/037 Iss 2; Apr 04 (RT/CE/P/037)

The purpose of this standard is to define the procedures and responsibilities for managing the risks that Mineral Extraction and Landfill operations pose to Network Rail's operations and infrastructure

Price: B

NR/L3/CIV/038 Managing the Potential Effects of Coal Mining Subsidence Issue 1; Dec 08 Compliance 01/03/09 Replaces NR/SP/CIV/037 Iss 2; Apr 04 (RT/CE/P/037)

The purpose of this standard is to define the procedure for managing the potential effects of subsidence arising from coal mining, so that in following this procedure (a) such effects will not produce an unacceptable risk to the integrity, safe use or performance of the rail infrastructure, and (b) the cost of Works to manage such effects or for requiring Reservation of Support are determined and, respectively, recovered or paid.

Price: C

4.2.1 Civil Engineering

CIV/RES Level 3

NR/L3/CIV/039	Specification for the Assessment and Certification of	Compliance	Replaces
	Protective Coatings and Sealants Issue 5; Mar 09	05/12/09	RT/CE/S/039 lss 4; Feb 02

The purpose of this standard is to define the procedures and test methods that shall be followed when assessing and certifying coatings and sealants for use on Network Rail's infrastructure.

Price: E

NR/L3/CIV/040	Work Instruction for the Use of Protective Coating Systems	Compliance	Replaces
	Issue 2; Jun 19	07/09/19	NR/L3/CIV/140 Iss 1; Mar 09

This work instruction defines the selection and use of protective coating systems for Network Rail's infrastructure. Protective coatings are applied and reapplied to:

- preserve and protect the infrastructure so that it provides the required service life in the most cost-effective manner;
- in some cases, the colour of the final coat complies with regulations that govern the safe operation of the railway; and/or
- · to satisfy aesthetic requirements.

Price: E

NR/L3/CIV/041	Waterproofing Systems for Underline Bridge Decks	Compliance	Replaces
	Issue 3; Aug 08	06/06/09	RT/CE/S/041 Iss 2; Aug 01

This specification provides the performance criteria for waterproofing systems proposed to be used on Network Rail's underline bridge decks and provides recommendations for tests to be carried out to prove compliance with the performance requirements.

Responds to GC/RT5110

Price: E

NR/L3/CIV/065	Examination of Earthworks Manual Issue 6; Sep 17	Compliance	Replaces
		31/12/17	NR/L3/CIV/065 lss 5; Dec 14

This business process manages the control, 'earthwork examination', mitigating the following risks:

- · loss of track support or track geometry;
- · slope failure leading to loss of kinematic envelope or track geometry.

Price: D Standard only; Complete, G See below for details of modules and individual pricing

NR/L3/CIV/065/	Title	Issue	Issue Date	Price
Mod01	Definition of Risk Evaluation Matrix	1	Sep 2017	С
Mod02	Definition of Soil Cutting Hazard Index	1	Sep 2017	D
Mod03	Definition of Rock Slope Hazard Index	1	Sep 2017	F
Mod04	Definition of Soil Embankment Hazard Index	1	Sep 2017	D

NR/L3/CIV/071	Geotechnical Design Issue 4; Jun 11	Compliance	Replaces
		03/09/11	NR/L3/CIV/071 Iss 3; Mar 10

The purpose of the standard is to define the requirements for geotechnical designs undertaken for Network Rail.

Price: D

NR/L3/CIV/076	Management of the Risk of Bridge Strikes from Road	Compliance	Replaces
	Vehicles and Waterborne Vessels Issue 4, Sep 10	04/12/10	NR/L3/CIV/076 Iss 3, Jun 2008

The purpose of this Network Rail standard is to:

- define the requirements for the management of Underline and Overline Bridges on Network Rail's infrastructure such that there is no unacceptable risk to safety as a result of Bridge Strikes;
- reduce the risks to the operational railway from Bridge Strikes, as far as is reasonably practicable, by assessing the safety risks at each Bridge and implementing mitigating measures as necessary;
- reduce train delays resulting from Bridge Strikes, as far as is reasonably practicable, without compromising the safety of train operations.

Price: C

NR/L3/CIV/142	The Management of the Movement of Abnormal Road Loads	Compliance	Replaces
	Issue 3; Dec 17	03/03/18	NR/L3/CIV/142 Iss 2; Sep 10

The purpose of this document is to define the requirements for the management of the movement of Abnormal Road Loads over Network Rail structures. These procedures form a control barrier against the threat of overloading by live loads to structures.

Price: C

NR/L3/CIV/151	Engineering Assurance of Standard Designs and Details for	Compliance	Replaces
	Building and Civil Engineering Works Issue 6; Mar 12	03/03/12	NR/L3/CIV/151 Iss 5; Mar 11

The purpose of the standard is to issue Standard Designs and Details for Building and Civil Engineering Works, along with supplementary information to that given in NR/L2/CIV/003 on the process for their application.

Price: D

4.2.1 Civil Engineering

Level 3

NR/L3/CIV/151/F010 Index of Standard Designs and Details for Building and Civil Compliance Replaces Engineering Works Issue 15; Mar 20 NR/L3/CIV/151/F010 Iss 14; Jun 19

This document provides lists of Drawings, Engineering Assurance Forms, Technical User Manuals and Selection Guides.

Price: D

NR/L3/CIV/160 The Design of Car Parks for Railway Stations and Depots Compliance Replaces Issue 1; Jun 09 05/12/09 New at Issue 72

The purpose of the standard is to provide direction and guidance on the design of car parks for railway stations and depots.

Price: F

NR/L3/CIV/162 Platform Extensions Issue 2; Sep 11 Compliance NR/L3/CIV/162 Iss 1; Mar 10 03/12/11

This Standard provides requirements and guidance on works to extend existing platforms at stations; for example, those involved in the Longer Trains Programme.

Price: D (Contains NR/BS/LI/371)

NR/L3/CIV/164 Compliance Replaces Legionnaires' Disease — The Control of Legionella Bacteria in Water Systems Issue 1; Sep 11 03/12/11 New at issue 81

The purpose of this Standard is to raise awareness of legionella risks and obligations of employers under HSE regulations. Responsible persons are identified, and requirements provided to reduce the growth of legionella and subsequent infection risks to passengers and employees on Network Rail Property

Price: C

NR/L3/CIV/170 Assessment of Tunnels Issue 1; Mar 19 Compliance Replaces 02/03/19 New at Issue 111

This document provides requirements and guidance for the structural assessment of Tunnels

Price: D

NR/L3/CIV/176 Management of Reports on Bridge Strikes Issue 4; Sep 10 Compliance 04/12/10 NR/L3/CIV/176 Iss 3; Jun 06

The purpose of this Network Rail standard is to define the processes and the responsibilities for reporting information on Bridge Strikes.

Price: C

NR/L3/CIV/185 Management of Reports of Safety Related Geotechnical Compliance Replaces Incidents Issue 1; Sep 17 New at Issue 105 31/12/17

This procedure manages the control, 'the receipt of ad-hoc reports from train operating companies, freight operating companies, Network Rail staff and earthworks reporting procedures', relating to the risks of:

- · loss of track support and/or track geometry
- · slope failure leading to loss of kinematic envelope and/or track geometry.

Price: C

NR/L3/CIV/187 Coastal and Estuarine Asset Management Plans Compliance Replaces RT/CE/S/089 Iss 1; Apr 04 Issue 1; Sep 19 07/12/20 NR/L3/CIV/006/6 Issue 1

Coastal and Estuarine assets require specialist knowledge to fully understand the associated coastal erosion and flood risks. This work instruction mitigates the risk to the safe use or performance of railway infrastructure due to coastal and estuarine asset failure by the preparation and implementation of Coastal and Estuarine Asset Management Plans (CEAMPs). The CEAMP will provide recommendations for asset management interventions.

Price: C

NR/L3/CIV/190 Developing Extreme Weather Plans Issue 1; Dec 17 Compliance Replaces 03/03/19 New at Issue 106

The purpose of this document is to define a standard approach for the development of Extreme Weather Plans for Structures assets. An Extreme Weather Plan (Structures) (EWPS):

- identifies structures at risk from extreme weather;
- outlines the management actions to protect the structures under these conditions; and
- · defines a procedure for receiving and acting upon notifications of extreme weather.

Price: D

4.2 CIVIL ENGINEERING CIV Guidance

NR/L3/CIV/194 Selection and Design of New and Upgraded Lifts Compliance Issue 1; Dec 19 01/01/2020 Replaces NR/GN/ELP/27230 Iss 1 NR/SP/ELP/27228 Iss 1

The purpose of this work instruction is to provide a systematic approach to the selection and design of Lifts.

Price: E

NR/L3/CIV/197 Selection and Design of New and Upgraded Escalators and Moving Walk Issue 1; Dec 19 Compliance 01/01/2020 Replaces NR/SP/ELP/40067 Iss 1

The purpose of this work instruction is to provide a systematic approach to the selection and design of Escalators and Moving Walks.

Price: D

NR/L3/CIV/300 Managing Complaints About Pigeons Issue 1; Jun 07 Compliance Replaces 02/06/07

The purpose of this Work Instruction is to define:

The procedure for managing complaints and Legal Notices concerning the nuisance caused by pigeons

The roles and responsibilities of Network Rail employees in managing such complaints and Notices.

The procedure is designed to deliver an amicable, timely and cost-effective solution that satisfies all legal obligations.

Price: D

Guidance Notes (Including Codes of Practice)

NR/GN/CIV/001 Waterproofing Underline Bridge Decks Issue 3; Aug 08 Replaces RT/CE/C/001 Iss 2; Aug 01

The purpose of this standard is to supplement NR/GN/CIV/041: Waterproofing systems for Underline Bridge decks by providing information on;

- the types of Waterproofing Systems, and their components,
- the selection of a Waterproofing System for a particular bridge deck,
- · the detailing of a Waterproofing System,
- · the application of a Waterproofing System,
- the performance criteria for a Waterproofing System.

Price: D

NR/GN/CIV/002	The Use of Protective Treatments and Sealants Issue 5; Mar 09	Replaces
		RT/CE/C/002 les 4: Feb 02

The purpose of this standard is to support NR/L3/CIV/040: Specification for the use of protective coating systems by providing guidance and information on the selection, application and reapplication of such systems to Network Rail infrastructure.

Price: F

NR/GN/CIV/025 The Structural Assessment of Underbridges Issue 3: Jun 06 Replaces RT/CE/C/025 Iss 2; Feb 04

The purpose of this document is to provide recommendations for applicable standards and analytical methods which may be used to determine the load carrying capacity of existing Network Rail underbridges.

Price: H

NR/GN/CIV/163 Management of Water Supply Issue 1: Dec 10 Replaces New at Issue 78

The purpose of this document is to establish roles and responsibilities for the monitoring, reporting, tracking and repair of water leaks, as well as the process for claims resulting from water leaks, leading to the proactive management of water consumption.

Price: C

NR/GN/CIV/165 De-icing of Operational Property Assets Issue 1: Dec 10 Replaces New at Issue 78

This Guidance Note provides recommendations and guidance on the use of de-icing products on all Network Rail Operational Property. This includes both Franchised Stations and Managed Stations, Depots and lineside buildings.

Price: B

NR/GN/CIV/166 R22 Refrigerant Systems – Phasing out Issue 1: Dec 10 Replaces
New at Issue 78

This guidance is provided for phasing out of R22 refrigerant systems currently in use on all Network Rail Operational Property, in accordance with EU Regulations for reduction of greenhouse gases and gases which are likely to cause damage to the ozone layer. Guidance is provided for suitable cost effective alternatives to R22. This guidance applies to all R22 refrigerant systems present in Stations, Depots and all lineside buildings.

Price: C

4.2.2 Railway Estates Policy & Planning

RES Guidance

NR/GN/CIV/201 Managing bridge strike incidents - Good Practice Guide for Bridge Strike Replaces

Nominees Issue 4; Jun 2008 NR/GN/CIV/201 Issue 3; Apr 06

The purpose of NR/GN/CIV/201 is to provide guidance and additional information on the processes to be followed by Bridge Strike Nominees during examinations of Bridges following a reported bridge strike, and gives examples showing the damage limits to a bridge following a bridge strike up to which Bridge Strike Nominees are authorised to permit train movements.

Price: C

NR/GN/CIV/202 Management of the Risk of Bridge Strikes Issue 3; Sep 10 Replaces

NR/GN/CIV/202 Issue 2: Jun 08

The purpose of this Guidance Note is to provide guidance and information to those within Network Rail, and its suppliers, contractors and consultants who have responsibilities for complying with the requirements of NR/L3/CIV/076 Management of the risk of Bridge Strikes from road vehicles and waterborne vessels.

Price: F

NR/GN/CIV/203 Evaluation and Assessment of Earthworks Issue 1; Oct 07 Replaces

The purpose of this document is to provide guidance on the Evaluation and Assessment of Earthworks. The objectives of these key activities of the asset management cycle are (a) to determine or confirm the stability of existing Earthworks, and (b) to assess the risk posed by the continued use of an Earthwork. The information from (a) and (b) may be used in the design of remedial works to the Earthwork.

Price: E

NR/GN/CIV/208 Ground Investigation Issue 1; Dec 18 Replaces

New at Issue 110

The purpose of this guidance note is to provide guidance, information and best practice on the design and implementation of ground investigations.

This document provides guidance on railway specific aspects of ground investigation, including ecological surveys, contaminated land, buried services, operational railway restrictions and mining.

Price: D

NR/GN/CIV/801 The Application of the Observational Approach to the Design of Remedial Works to Earthworks Issue 3; Mar 09 Replaces
NR/L3/CIV/801 Iss 2; Apr 07

The purpose of this Guidance Note is to supplement NR/SP/CIV/071: Design of earthworks, earthwork remediations and geotechnical aspects of foundations for structures by providing advice on the application of the Observational Approach (OA) to the design of remedial works to embankments and soil cuttings.

Price: C

RT/CE/C/015 The Assessment of Underbridge Capacity Issue 1; Nov 95 Replaces

Defines parameters and methods for the assessment of underbridges owned by Network Rail. Responds to GC/RT5100

Price: F

Special Inspection Notices

NR/SIN/143 Special Inspection of Architectural Features Attached to Station Building Assets Issue 3; Apr 15* Compliance 30/04/16 Replaces

New at Issue 97

This Special Inspection Notice (SIN) applies to all station building assets which have decorative or functional architectural features attached to them. This SIN is issued following an incident at Bath Spa Station and requires Route Asset Managers (RAMs) responsible for station buildings as part of the Operational Property portfolio to:-

- · Identify if the above features are present on Station buildings
- Instruct and manage a detailed additional inspection / examination of these features by utilising the current CEFA contractor or a competent surveyor.
- * Issues 1 & 2 were not formally published

Price: C

4.2.2 Railway Estates Policy & Planning

Guidance Notes

RT/LS/G/00002 Responsive Maintenance Issue 3; Jun 05 Replaces
RT/LS/G/00002 Iss 2; Apr 01

This guidance note has been developed to provide practical advice for use at an operational level to maximise the value for money spent on

Price: D

common responsive maintenance repairs.

4.3 COMMERCIAL PROPERTY

PRO Level 2

4.3 COMMERCIAL PROPERTY

evel 2

NR/L2/PRO/001 Property Clearance Process Issue 1; Dec 09 Compliance 06/03/10 Replaces

New at Issue 74

This Network Rail standard specifies the application process to be followed for Stage 1 (Business) Clearance and Stage 2 (Technical) Clearance and defines the type of proposals and schemes which are subject to or exempt from the clearance process.

4.4 COMPANY STANDARDS GROUP

ev	

NR/L2/CSG/STP001 Standards and Controls Management Manual Issue 7; Mar 18 Compliance 02/06/18 Replaces NR/L2/CSG/STP001 Iss 6; Dec 16

The purpose of this manual and its modules is to:

- support the control of risks throughout Network Rail;
- help maintain a consistent, safe and coherent company-wide set of standards and control documents;
- · provide structure and consistency to the management of the Network Rail standards and control documents change process; and
- provide structure and consistency to the management of variations to standards and control documents, and
- provide structure and consistency to the production and use of bowties in support of the development of standards and control documents.

Price: B Standard only; Complete, E See below for details of modules and individual pricing

NR/L2/CSG/STP001	Title	Issue	issue Date	Price
01	Principles of Standard and Control Management	7	Mar 2018	С
02	Managing Standard and Control Document Change Projects	7	Mar 2018	D
03	Drafting Criteria for Standards and Control Documents	3	Dec 2016	С
04	Managing Variations to Network Rail Standards and Control Documents and Railway Group Standards	6	Dec 2016	С
05	Producing Bowties and Using Them to Support the Management of Standards and Control Documents	1	Dec 2016	D

NR/L2/CSG/10072	Business Process for Special Inspection Notices	Compliance	Replaces
	Issue 1; Mar 16	04/06/16	NR/L2/SIG/10072 lss 6; Dec 10

This purpose of this standard is to provide a consistent approach to the development, implementation and closure of special inspection notices (SINs).

Company Standards

NR/CS/CTM/001 Competence Management Issue 1; Dec 06 Compliance Replaces 31/12/07

This standard sets out the requirements for a management system that ensures people involved in work or provision of services that may affect the operational safety and/or performance of Network Rail controlled infrastructure, are competent to perform the work. It defines processes to ensure Network Rail maintains a robust Competence Management System.

Price: D

Specifications (including Procedures)

NR/SP/CTM/011	Competence and Training in Track Engineering	Compliance	Replaces
	Issue 1; Dec 06	31/12/08	

This specification sets out the minimum requirements for the training and assessment of people who undertake track engineering work on Network Rail controlled infrastructure. It defines processes that shall be implemented to ensure that people who undertake track engineering work are competent to perform the work.

Price: E

NR/SP/CTM/016	Competence and Training in Fixed Plant Engineering	Compliance	Replaces
	Issue 1: Dec 06	31/03/09	•

This specification sets out the minimum requirements for the assessment of people who undertake Fixed Plant engineering work on Network Rail controlled infrastructure. It defines processes that shall be implemented and the standards that shall be achieved to ensure that people who undertake Fixed Plant engineering tasks are competent to perform the work. Where a person is required to isolate or work near electrical equipment reference should be made to NR/SP/CTM/018 Training & Competence in Traction Power Distribution Engineering

Price: F

NR/SP/CTM/017 Competence and Training in Civil Engineering Issue 1; Jun 06 Compliance Replaces

This Specification sets out the minimum requirements for the training and assessment of people who undertake Civil Engineering work that may affect the operational safety of Network Rail controlled infrastructure. It defines processes that shall be implemented and the standards that shall be achieved to ensure that personnel who undertake Civil Engineering work are competent to perform the work.

Price: E

NR/SP/CTM/032	Training, Competence and Assessment in Accident and	Compliance	Replaces
	Incident Investigation Issue 1, Jun 07	02/06/07	

This specification sets out the minimum requirements for the training and assessment of Network Rail employees who are required to undertake accident and incident investigations. It defines processes that shall be implemented and standards that shall be achieved to ensure that personnel who undertake such duties are competent to perform the work.

Price: C

Level 2

NR/L2/CTM/012	Competence and Training in Signal Engineering	Compliance	Replaces
	Issue 3; Sep 11	02/06/12	NR/L2/CTM/012 Iss 2; Mar 10

This specification sets out the minimum requirements for the training and assessment of people who undertake signal engineering work on Network Rail managed infrastructure. It defines processes that shall be implemented and the standards that shall be achieved to confirm that people who undertake signal engineering work are competent to perform the work.

Price: D Standard only; Complete, G See below for details of modules and individual pricing

NR/L2/CTM/012/	Document Title	Issue	Issue Date	Price
001	Sig. 1: Undertake Preventative Maintenance of Track Circuits	1	Mar 2010	А
002	Sig. 2: Undertake Preventative Maintenance of Electrical Signals and AWS	1	Mar 2010	А
003	Sig. 3: Undertake Preventative Maintenance of Signalling Power Supplies	1	Mar 2010	Α
004	Sig. 4: Undertake Preventative Maintenance of Signalling Cables	1	Mar 2010	Α
005	Sig. 5: Undertake Corrective and Preventative Maintenance of Track Circuits	1	Mar 2010	В
006	Sig. 6: Undertake Corrective and Preventative Maintenance of Axle Counters	1	Mar 2010	В
007	Sig. 7: Undertake Corrective and Preventative Maintenance of Electrical Signals Including AWS and TPWS	1	Mar 2010	В
008	Sig. 8: Undertake Corrective and Preventative Maintenance of Mechanical Signals and AWS Equipment	1	Mar 2010	В
009	Sig. 9: Undertake Corrective and Preventative Maintenance of Mechanically Operated Points	1	Mar 2010	В
010	Sig. 10: Undertake corrective and Preventative Maintenance of Electro–Mechanical Point Machines	1	Mar 2010	В
011	Sig. 11: Undertake Corrective and Preventative Maintenance of Pneumatically Operated Point Machines	1	Mar 2010	В

NR/L2/CTM/012/	Document Title	Issue	Issue Date	Price
)12	Sig. 12: Undertake Corrective and Preventative Maintenance of Rail Clamp Point Lock Point Machines	1	Mar 2010	В
113	Sig. 13: Undertake Corrective and Preventative Maintenance of Signalling Power Supplies	1	Mar 2010	В
)14	Sig. 14: Undertake Corrective and Preventative Maintenance of Signalling Cables	1	Mar 2010	В
)15	Sig. 15: Undertake Corrective and Preventative Maintenance of Level Crossing Systems	1	Mar 2010	В
016	Sig. 16: Undertake Corrective and Preventative Maintenance of Lever Frames And Locks And Circuit Controllers	1	Mar 2010	В
)17	Sig. 17: Undertake Corrective and Preventative Maintenance of Absolute Block Systems	1	Mar 2010	В
118	Sig. 18: Undertake Corrective and Preventative Maintenance of Relay Based Interlocking	1	Mar 2010	В
119	Sig. 19: Undertake Corrective and Preventative Maintenance of Electronic Based Interlocking	1	Mar 2010	В
)20	Sig. 20: Undertake Corrective and Preventative Maintenance of Control Systems	1	Mar 2010	В
)21	Sig. 21: Undertake Corrective and Preventative Maintenance of Train Describer Systems	1	Mar 2010	В
122	Sig. 22: Undertake Corrective and Preventative Maintenance of Hot Axle Box Detector Systems	1	Mar 2010	В
23	Sig. 23: Undertake Initial Diagnosis of Failures to Determine the Necessary Course of Action	1	Mar 2010	Α
)24	Sig. 24: Effective Progression of Work and Use of Resources During Signalling Testing, Maintenance or Installation Activities	1	Mar 2010	А
)25	Sig. 25: Take And Relinquish Responsibility for Signalling Equipment	1	Mar 2010	Α
)26	Sig. 26: Implement And Monitor Safe Working Systems for Signal Engineering Maintenance and Renewal Activities	1	Mar 2010	А
)27	Sig. 27: Assemble System and Sub System Component Parts	1	Mar 2010	Α
)28	Sig. 28: Install and Terminate Wires and Cables	1	Mar 2010	Α
29	Sig. 29: Install and Configure Track Circuits	1	Mar 2010	Α
30	Sig. 30: Install and Configure Axle Counters	1	Mar 2010	A
131	Sig. 31: Install and Adjust Electro–Mechanical Point Operating Systems	1	Mar 2010	А
132	Sig. 32: Install and Adjust Mechanical Point Operating Systems	1	Mar 2010	Α
33	Sig. 33: Install and Adjust Mechanical Signals	1	Mar 2010	A
34	Sig. 34: Install and Adjust Rail Clamp Point Locks	1	Mar 2010	Α
135	Sig. 35: Install and Configure Signalling Power Supply Systems	1	Mar 2010	Α
136	Sig. 36: Control Planned and Staged Alterations to Existing Signalling Systems	1	Mar 2010	Α
37	Sig. 37: Inspect Level Crossings	1	Mar 2010	Α
38	Sig. 38: Special Inspection of S&T Equipment	1	Mar 2010	В
139	Sig. 39: Undertake Corrective and Preventative Maintenance of Points Fittings	1	Mar 2010	В
40	Sig. 40: Undertake Corrective And Preventative Maintenance of Intelligent Infrastructure Systems	1	Mar 2010	Α
)41	Sig. 41: Undertake Corrective And Preventative Maintenance of Rail Mounted Treadles	1	Mar 2010	В
)42	Sig. 42: Work Safely on Signalling Power Supplies	1	Mar 2010	Α
143	Sig. 43: Joint and Terminate Cables and Wires	1	Mar 2010	A
)44	Smth (Core): Confirm That Signalling Systems Have Been Tested to Signal Maintenance Testing Handbook Requirements Following Maintenance /Defect Repair or Renewal	1	Mar 2010	В
)45	SWT Mod 1: Tester in Charge	1	Mar 2010	С
146	SWT Mod 2: Principles Tester	1	Mar 2010	В
47	SWT Mod 3: Signalling Verification Tester	1	Mar 2010	В
148	SWT Mod 4: Signalling Functional Tester	1	Mar 2010	В
49	SWT Mod 5: Undertake Tests/Checks Under Direction of a Qualified Tester	1	Mar 2010	A
50	SWT Mod 6: Configure, Test and Introduce Electronic Systems & Equipment into Service	1	Mar 2010	В
155	Sig. 55: G1 10 Tester / Lead Tester	1	Mar 2010	В
156	Sig. 56: G1 10 Test Schedule Author / Checker	1	Mar 2010	A
)57	Sig. 57: G1 10 Test Schedule Approver	1	Mar 2010	A

NR/L2/CTM/014	Competence and Training in Overhead Line Engineering	Compliance	Replaces
	Issue 2; Mar 10	05/06/10	See below

Replaces: NR/SP/CTM/014 Iss 1; Dec 06, NR/L2/ELP/24001 Iss 5; Aug 08, NR/L2/ELP/21070 Iss 5; Aug 08
This specification sets out the minimum requirements for the assessment of personnel who undertake OLE engineering, isolation and/or switching and object removal activities on Network Rail managed infrastructure. It defines processes to be implemented and the standards to be achieved to confirm that personnel who undertake OLE engineering, isolation and/or switching and object removal activities are competent to perform the work.

Price: F

NR/L2/CTM/018	Competence and Training in Traction Power Distribution	Compliance	Replaces
	Issue 2: Mar 10	05/03/11	NR/SP/CTM/018 Iss 1: Dec 06

This specification sets out the minimum requirements for the assessment of personnel who undertake Traction Power Distribution work on Network Rail controlled infrastructure. It defines processes to be implemented and the standards to be achieved to confirm that personnel who undertake Traction Power Distribution work are competent to perform the work.

Price: E

CTM Level 2

NR/L2/CTM/021 Competence and Training in Track Safety Compliance Replaces

Issue 4; Dec 10 04/12/10 NR/L2/CTM/021 Iss 3; Sep 10

This specification sets out the minimum requirements for the training and assessment of individuals who undertake Track Safety activities on Network Rail managed infrastructure. It defines the processes that are to be implemented and the standards that are to be achieved to confirm that individuals who are required to go on or near the line are competent.

Price: F (Contains NR/BS/LI/383)

NR/L2/CTM/022 Competence and Training in the Loading and Load Compliance Examination of Infrastructure Wagons (Including Special 01/09/12 NR/L2/CTM/022 Iss 1; Jun 07

Vehicles) Issue 2; Jun 12

The purpose of this standard is to set out the minimum requirements for the training and assessment of individuals who undertake loading and load examination of infrastructure wagon activities on Network Rail managed infrastructure. It defines processes to be implemented and the standards to be achieved to confirm that individuals who undertake loading and examination of loading of infrastructure wagons activities are competent.

Price: D

NR/L2/CTM/025 Competence & Training in On Track Plant Operation Compliance Sep 18 Super 1; Sep 08 Super 1; Sep 08 Super 19 Super

This standard sets out the minimum requirements for the training and competence assessment of persons who operate On Track Plant on Network Rail managed infrastructure. It defines processes that shall be implemented and the standards that shall be achieved to confirm that persons who operate On Track Plant are competent to do so.

Price: F

NR/L2/CTM/028 Competence and Training In OLE Construction Engineering Issue 2; Jun 10 Compliance 01/07/10 Replaces NR/L2/CTM/028 Iss 1; Mar 09

This specification sets out the minimum requirements for the assessment of personnel who undertake OLE construction, renewals, enhancement and/or modification project activities on Network Rail Managed Infrastructure. It defines the processes to be implemented and the standards that are to be achieved to confirm that personnel undertaking these activities are competent to perform their tasks.

Price: E (Contains NR/BS/LI/347)

 NR/L2/CTM/201
 Competence Management Issue 2; Mar 12
 Compliance 02/06/12
 Replaces NR/L2/CTM/001 Iss 1; Dec 10

This standard sets out the requirements for managing the competence of Network Rail employees involved in work that can affect the operational safety and/or performance of Network Rail managed infrastructure. It defines the processes that Network Rail implements and maintains as part of its Competence Management System.

Price: D

NR/L2/CTM/202 Quality Assurance of Training & Assessment Organisations Compliance Issue 3; Dec 19 Compliance NR/L2/CTM/202 Iss 2; Dec 11

This business process is part of Network Rail's Competence Management System. It:

a) provides assurance that training and/or assessment organisations have safe and effective management systems in place to deliver training and/or assessments which awards a Network Rail competence; and

b) confirms that training and/or assessment organisations use approved trainers and/or assessors with the required skills and knowledge.

Price: D

NR/L2/CTM/205 Competence and Training for the Maintenance of Traction and Rolling Stock and On-track Machines Issue 1; Jun 11 02/06/12 Replaces

New at Issue 80

The purpose of this document is to define the minimum requirements for the training and assessment of individuals required to undertake maintenance and/or overhaul work on Traction and Rolling Stock (T&RS) and On-track machine (Including modules on-track plant, which have been deemed to be T&RS assets in order to reduce ambiguity and complexity), which are owned, hired and/or leased by Network Rail, or where Network Rail has an engineering responsibility.

Price: E

NR/L2/CTM/206 Competence and Training in Lookout Operated Warning Compliance Systems Issue 1; Sep 11 Compliance 03/12/11 New at Issue 81

This standard sets out the minimum requirements for the training and assessment of personnel who operate or control the operation of Lookout Operated Warning Systems (LOWS) equipment on the Network Rail Managed Infrastructure

Price: D

CTM Level 3

NR/L2/CTM/207 Competence and Training in Planning Compliance Replaces

Issue 2; Jun 12 01/06/13 NR/L2/CTM/207 Iss 1; Sep 11

The purpose of this standard is to set out the minimum requirements for the training and review/assessment of individuals who undertake the planning of work activities that takes place on, or that affects the Network Rail managed infrastructure. It defines processes that are to be implemented and the standards that are to be achieved to confirm that people who are required to undertake these activities are competent.

Price: D

NR/L2/CTM/209 Competence and Training in Safe System of Work Planner Compliance Replaces
| Issue 1; Dec 10 04/06/11 New at Issue 78

The purpose of this standard is to set out the minimum requirements for the training and assessment of individuals who plan a safe system of work (SSOW) on the Network Rail managed infrastructure. It defines processes that are to be implemented and the standards that are to be achieved to confirm that people who are required to a plan a SSOW for individuals or groups that go on or near the line are competent.

Price: D

NR/L2/CTM/220 Competence and Training in Portable Transportable and Mobile Plant Operation Issue 1; Jun 12 Compliance New at Issue 84

The purpose of this standard is to set out the minimum requirements for the training and assessment of individuals who operate and/or use portable, transportable and/or mobile plant on Network Rail managed infrastructure. It defines processes that are to be implemented and the standards that are to be achieved to confirm that individuals who operate and/or use portable, transportable and/or mobile plant are competent.

Price: F

NR/L2/CTM/222 Competence and Training in Track Welding, Weld Inspection and Ancillary Processes Issue 1; Dec 10 Compliance 04/06/11 Replaces

New at Issue 78

This standard sets out the minimum requirements for the training and competence assessment of individuals who undertake track welding activities on Network Rail managed infrastructure. It defines processes to be implemented and the standards to be achieved to confirm that individuals who undertake track welding activities are competent to do so.

Price: E

NR/L2/CTM/223 Competence and Training in Managing Site Safety Compliance Issue 1; Jun 11 Compliance New at Issue 80

This standard sets out the minimum requirements for the training and assessment of people who manage site safety on Network Rail managed infrastructure. It defines processes that shall be implemented to confirm that people who manage site safety are competent to perform the work.

Price: D

NR/L2/CTM/229 Competence and Training for Emergency Evacuation Compliance Wardens and Persons Responsible for Fire Safety 31/10/12 New at Issue 83 Issue 1; Mar 12

This standard sets out the minimum requirements for the training and assessment of Network Rail employees who are required to undertake the roles of Emergency Evacuation Wardens and Persons Responsible for Fire Safety.

Price: C

Level 3

NR/L3/CTM/131 IRSE Assessing Agency Network Rail Watford Issue 1; Sep 09 Compliance 05/09/2009 Replaces New at Issue 73

This Standard defines how Competence and Training Management operate the Maintenance IRSE Assessing Agency located at Watford.

Price: C

NR/L3/CTM/301 Management Review & Advisory Visit Process Issue 1; Jun 10 Compliance 04/09/10 Replaces

NR/L3/CTM/108 Iss 4

NR/L3/CTM/111 Iss 3

This procedure defines the information required and the processes necessary to conduct management reviews and briefs across all Network Rail C&T teams and the responsibilities, scope, methods and processes required to check/confirm the status of the compliance of Network Rail Competence and Training to required standards and the Network Rail Assurance Framework NR/SP/ASR/036.

CTM Level 3

NR/L3/CTM/302	Production and Maintenance of Training and Assessment	Compliance	Replaces
	Solutions Issue 2; Sep 18	01/12/18	NR/L3/CTM/302 Iss 1; Jun 10

This work instruction provides guidance and direction for Network Rail employees, and those acting on their behalf, so that training is appropriate, efficient, effective and safe.

This work instruction:

- Controls the risk of unsafe and inefficient working practices due to the implementation of unsuitable training and assessment solutions (T&AS);
- Provides a uniform, logical process to be applied to the production and maintenance of all training and assessment solutions.

Price: D

NR/L3/CTM/303	Trainer Approval Issue 1; Jun 10	Compliance	Replaces
		04/09/10	NR/L3/CTM/105 Iss 3
			NR/L3/CTM/106 Iss 3

This specification establishes the process to be followed to approve andmaintain trainer competence to deliver training modules. It provides a framework whereby professional and vocational competence requirements are satisfied prior to unobserved delivery of training courseware, thereby providing an auditable quality control process to maintain safe and effective delivery of training.

Price: C

NR/L3/CTM/304	Training, Planning and Administration Issue 1; Jun 10	Compliance	Replaces
		04/09/10	See below

Replaces: NR/L3/CTM/101 Iss 4, NR/L3/CTM/102 Iss 3, NR/L3/CTM/103 Iss 4, NR/L3/CTM/104 Iss 3, NR/L3/CTM/104 Iss 3
This procedure sets out the process to be followed for establishing prioritised statement of training requirements, and subsequent planning, administration and delivery of these requirements, including the provision for the procurement of training services and development of resources.

Price: D

NR/L3/CTM/305	Training Evaluation Issue 1; Jun 10	Compliance	Replaces
		04/09/10	NR/L3/CTM/104 Iss 3
			NR/L3/CTM/114 Iss 3

This standard defines the processes required to evaluate Network Rail training programmes at immediate (assessments) and reaction level (as per the Kirkpatrick model) and intermediate level evaluation (as per Network Rail's methodology). In addition it defines the process to be followed for complaints associated with Network Rail's training events.

Price: C

NR/L3/CTM/306	Skills Assessment Scheme Issue 2; Dec 15	Compliance	Replaces
		11/10/16	NR/L3/CTM/306 lss 1; Sep 10

The Skills Assessment Scheme is a competence assurance process based on risk. It applies a methodology to attain, maintain and renew competence based on the activity being performed by an individual

Price: C Standard only; Complete, E See below for details of modules and individual pricing

NR/L3/CTM/306/	Title	Issue	Issue Date	Price
01	Competence Assurance Process	1	Dec 2015	D
02	Assessor Competence	1	Dec 2015	В
03	Verification and Audit	1	Dec 2015	С

NR/L3/CTM/307	Advanced Apprenticeship Scheme and Foundation Degree	Compliance	Replaces
	(Part-time) Programme Administration Issue 1: Sep 10	04/12/10	NR/L3/CTM/133 Iss 1

The purpose of the document - NR/L3/CTM/307 - is to define the administrative processes to be followed in regard to the Advanced Apprenticeship (AA) Scheme and the Foundation Degree (FD) (part-time) programme.

Price: D

CPR Guidance

4.6. CONTRACTS & PROCUREMENT

Guidance Notes

NR/GN/CPR/401	Guidance on Contractual Health and Safety Requirements Issue 1; Dec 08	Compliance n/a	Replaces NR/SP/CPR/008 Iss E14

The purpose of this document is to show how the process and requirements specified in the obsolete standard Contract Requirements Safety (NR/SP/CPR/008) are dealt with in revised company standards and other documents.

Price: B Includes Excel Content

ELECTRICAL POWER 4.7

Specifications (including Procedures)

NR/SP/ELP/21014 Specification of Voltage Testing of High Voltage Electrical Distribution Equipment (Including Cables) on AC and DC Electrified Lines Issue 2; Dec 05

RT/E/S/21014 Iss 1; Nov 97

This specification states the Directorate's requirements for voltage testing (pressure testing) of major items of electrical distribution equipment, in the range 3.3kV to 66kV, 50Hz, on AC and DC Electrified Lines when the performance of insulation has been affected by refurbishment, modification, repair or relocation. The test voltage values and acceptance criteria are included.

Price: D

NR/SP/ELP/21018 Specification of Indoor Switchgear for 11, 22, 33kV Distribution Systems for DC Replaces

Traction Substations Issue 2: Dec 05

RT/E/S/21018 Iss 1 Aug 96

This specification states the requirements for the design, manufacture and testing of indoor 12 kV, 24 kV and 36 kV rated ac switchgear for use in DC traction substations. The switchgear is used to control, protect and distribute three phase ac electrical supplies at a nominal system voltage of 11 kV, 22 kV and 33 kV respectively.

Please see caution below

Price: D

NR/SP/ELP/21024 Specification for Impedance Protection Relay for 650/750V DC Track Feeder Circuit Breakers Issue 2; Dec 05

RT/E/S/21024 Iss 1; Mar 97

This specification states the requirements for the design, manufacture and testing of an impedance protection relay for use in association with new or existing 650/750V dc track feeder circuit breakers. When the relay is installed on existing switchgear, as a replacement for an existing protection device, this specification shall also apply to circuit breaker operation, wiring modifications external to the relay and accessories.

Price: D

NR/SP/ELP/21026 Specification for 415V and 440V Changeover Switchboards for DC Traction

Replaces

RT/E/S/21026 Iss 1; Mar 98

This specification states the requirements for the design, manufacture and testing of low voltage changeover switchboards used in DC traction substations for the control and distribution of 400 V or 440 V, 50 Hz auxiliary supplies for substation domestic and for signalling and other trackside purposes.

Price: D

NR/SP/ELP/21028 Specification for Ancillary Wiring of Electrical Distribution Equipment on AC Replaces

and DC Electrified Lines Issue 3; Feb 06

Substations Issue 2; Dec 05

NR/SP/ELP/21028 Iss 2; Dec 05

This specification states the requirements for the design, manufacture, installation and testing of ancillary wiring between main items of electrical distribution equipment including SCADA outstation equipment on ac and dc Electrified Lines together with the preparation of associated documentation. Where required, the requirements for wiring within an item of electrical distribution equipment will be specified in the procurement specification.

Price: D (Contains NR/BS/LI/342)

NR/SP/ELP/21030 Specification for Prefabricated and Modular Steel Housings for Electrical Replaces

Distribution Equipment on DC Electrified Lines Issue 2; Dec 05

RT/E/S/21030 Iss 1; Nov 97

This specification states the Directorate's requirements for secure and weatherproof prefabricated and modular housings of steel construction for indoor electrical distribution equipment for dc electrified Lines. The specification states requirements for overall performance and technical details including construction and testing.

A Please see caution below

Price: D

NR/SP/ELP/21032 Earthing Systems for DC Traction Substations, Track Paralleling Huts and Replaces

Similar Equipment Locations Issue 2; Apr 06

RT/E/S/21032 Iss 1; Oct 96

This specification states the requirements for the design, manufacture, installation and testing of equipotential bonding of equipment and earth electrode systems for d.c. traction substations, track paralleling huts and similar equipment locations (except for metal enclosures around controlled track switches).

Price: C (Contains NR/BS/LI/060)

🛕 CAUTION: The requirements for protective treatments materials and their application referred to in this specification have been superseded by: NR/L3/CIV/039 - Specification for the Assessment and Certification of Protective Coatings & Sealants; NR/GN/CIV/002 - The use of Protective Treatments & Sealants

ELP Specs

NR/SP/ELP/21033 Specification for the Welding of Transformer Tanks and Conservators During Replaces

Manufacture Issue 2; Dec 05

RT/E/S/21033 Iss 1; Dec 96

This specification states the requirements for the control of welding, including supervision, materials, welding procedures, inspection, testing and also the approval of welders and operators, to achieve the appropriate quality level during the manufacture of power transformer tanks and conservators.

Price: C

NR/SP/ELP/21041 Specification of Batteries and Battery Charging Equipment for Electrification Replaces

Applications Issue 2; Dec 05

RT/E/S/21041 Iss 1; Nov 97

This specification states the requirements for the design, manufacture and testing of batteries and battery charging equipment for use in substations and at other similar locations to provide supplies for tripping, closing, protection and control of electrical switchgear and associated electrical distribution equipment.

Please see caution below

Price: D

NR/SP/ELP/21046 Examination of DC Traction Electrification Equipment in Light Maintenance

Depots Issue 3; Apr 06

RT/E/S/21046 Iss 2; Sep 97

This specification states the requirements for the periodic examination, to determine the general condition, of dc electrification equipment installed in light maintenance depots for the purpose of supplying traction power to rolling stock.

Price: C

NR/SP/ELP/21051 Specification for Calculation of Protection Settings for DC Circuit Breakers Replaces

Issue 2; Dec 05

RT/E/S/21051 Iss 1; Oct 98

This specification states the requirements for the calculation of settings for protection against short circuit faults between the positive and negative circuits of track feeder sections.

Price: C

NR/SP/ELP/21060 Issue of Safety Documentation for Work on 650/750VDC Apparatus Replaces

Issue 2; Feb 06

RT/E/S/21060 Iss 1; Mar 98

This specification sets out the issuing of safety documentation to prevent injury or danger to persons working on or near 650/750Vdc apparatus.

Price: D (Contains NR/BS/LI/281)

NR/SP/ELP/21066 Restrictions on Entry into Substations Equipped with GEC Type KC 33kV Replaces

Switchgear Issue 4; Apr 06

RT/E/S/21066 Iss 3; Jun 99

This specification details the special arrangements necessary for persons requiring entry into certain substations equipped with GEC type KC 33kV switchgear.

Price: B

NR/SP/ELP/21073 The Siting of Pantograph Monitoring Equipment Issue 2; Apr 06 Replaces

RT/E/S/21073 Iss 1; Nov 97

This specification states the requirements for siting of trackside pantograph monitoring equipment defined in Network Rail specification NR/PS/ELP/21072, "Trackside pantograph monitoring equipment".

Price: B

NR/SP/ELP/21081 Specification of Security Palisade Fencing for Electrical Distribution

Installations for AC and DC Electrified Lines Issue 2; Dec 05

Replaces RT/E/S/21081 Iss 1; Mar 98

This specification states the requirements for the design, manufacture and installation of perimeter palisade fencing of the security type for use, when specified, around electric traction distribution installations.

Price: C

NR/SP/ELP/21082 25kV Overhead Line Equipment Insulators Issue 2; Feb 06 Replaces

RT/E/S/21082 Iss 1; Mar 98

This specification states the requirements for the design, manufacture and testing of insulators for overhead line equipment used on 25 kV ac Electrified Lines.

Price: D

🛕 CAUTION: The requirements for protective treatments materials and their application referred to in this specification have been superseded by: NR/L3/CIV/039 - Specification for the Assessment and Certification of Protective Coatings & Sealants; NR/GN/CIV/002 - The use of Protective Treatments & Sealants

4.7 ELECTRICAL POWER ELP Specs

NR/SP/ELP/21085 Design of Earthing and Bonding Systems for 25kV AC Electrified Lines Issue E3; Apr 07

Compliance Replaces NR/SP/ELP/21085 Iss 2; Apr 06

This specification states the requirements for the design of the earthing and bonding necessary to provide a continuous return circuit for traction load current and return path for fault current back to feeder stations and to ensure that accessible voltages and touch voltages of unacceptable levels do not occur on 25 kV ac electrified lines.

Price: D

NR/SP/ELP/21104 Design and Installation of Electric Track Equipment for DC Electrified Lines
Issue 2; Apr 06 Replaces
RT/E/S/21104 Iss 1; Mar 98

This specification states the requirements for the design, manufacture, installation and testing of electric track equipment, including conductor rail and negative bonding, for use on the existing third rail dc traction system areas and where extensions are proposed.

Price: D (Contains NR/BS/LI/328)

NR/SP/ELP/21106 Specification for 25kV AC System Protection Calculations Issue 2; Dec 05 Replaces
RT/E/S/21106 Iss 1; Dec 98

This specification states the requirements for system protection calculations for 25 kVac traction installations to cater for overloads and short circuit faults having negligible impedance at the point of fault.

Price: C

NR/SP/ELP/21107 Bolted Running Rail Connections for Traction Bonding on AC and DC Replaces
Electrified Lines Issue 2; Apr 06 RT/E/S/21107 Iss 1; Mar 98

This specification states the requirements for the design, manufacture and testing of bolted electrical connections for attachment to running rails. The connections are used for: a) traction bonding; b) signal track circuit connections.

Price: C

NR/SP/ELP/21112 Calculation of Protection Settings for 3-phase H.V. Distribution Systems
Issue 2; Apr 06 Replaces
RT/E/S/21112 Iss 1; Dec 98

This specification states the requirements for the calculation of settings on 3 phase h.v. distribution systems for protection against short circuit faults and, when specified in the procurement specification, overloads.

Price: B

NR/SP/ELP/21130 Technical Competency Requirements for Design of Overhead Line Equipment Replaces
| Issue 2; Feb 06 RT/E/S/21130 Iss 1; Dec 98

This specification states the requirements for technical competency and accreditation for the supply of overhead line equipment design to Network Rail.

Price: C

NR/SP/ELP/27021 Electric Track Equipment Layout Design for DC Electrified Lines Issue 2; Apr 06 Replaces
RT/E/C/27021 Iss 1; Mar 98

This guidance note states the best practice for electric track equipment layout design on Network Rail dc Electrified Lines including those which are designated 'standard current' and 'high current'.

Price: D

NR/SP/ELP/27030 Overhead Line Equipment as Installed Data Records Issue 2; Apr 06 Replaces
RT/E/C/27030 Iss 1; 1 Dec 04

This document defines the record of parameters which need to be produced and kept up to date. The data records will form the basis of any future developments in automated checking of the electrified system parameters for acceptance and maintenance.

Price: C

NR/SP/ELP/27044 Allocation of Designations for Switching Stations, Auxiliary Supply Points,
Electrical Sections, Overhead Line Switches, Circuit Breakers and the Like, for AC Electrified Lines Issue 2; Apr 06

The principles laid down in this document give the preferred method of determining designations for use on all future electrification schemes.

Price: C

A CAUTION: The requirements for protective treatments materials and their application referred to in this specification have been superseded by: NR/L3/CIV/039 - Specification for the Assessment and Certification of Protective Coatings & Sealants; NR/GN/CIV/002 - The use of Protective Treatments & Sealants

ELP Specs

NR/SP/ELP/27169

Isolation of Switching Stations at Electrical Control Room Boundaries to Comply with issue of Permits-to-work and Sanctions-for-test Certificates Issue 2; Apr 06

Replaces

RT/E/P/27169 Iss 1; Dec 04

At switching stations where the high voltage equipment is part or dual controlled from two different Electrical Control Rooms (ECR) the information defined in this specification will apply for isolation of the high voltage equipment and issue of Permit-to-Work (21067/P/1) or Sanction-for-Test (21067/S/1)

Price: B

NR/SP/ELP/27175 Acceptance of High Mast Winching Mechanisms and Associated Equipment

Issue 2: Dec 05

Issue 2; Apr 06

Replaces

RT/E/P/27175 Iss 1; Dec 04

This specification is written to ensure a common policy and assist in the fulfilment of statutory obligations for the acceptance, registration, testing and certification of high mast winching mechanisms and associated equipment.

Price: C

NR/SP/ELP/27176 Design of Retention Toilet Servicing Installations Issue 2; Feb 06

Replaces

RT/E/P/27176 Iss 1; Dec 04

The specification RT/E/P/27176 has been re-issued as a SAF3 Business Process Document NR/SP/ELP/27176.

Price: C

NR/SP/ELP/27183

50 Cycle Single Phase AC Electrification Overhead Line Equipment

Replaces

RT/E/S/27183 Iss 1; Dec 04

This standard includes drawings, descriptions, loading diagrams, calculations and instructions appertaining to the equipment shall be provided in sufficient detail to permit efficient manufacture, erection and maintenance in "polluted" and "clean" areas, of a nominal 25kV, 50 cycles, single phase ac overhead system of railway electrification.

Price: C

NR/SP/ELP/27192

Design and Installation of Negative Bonding and Associated Equipment on High Current DC Electrified Lines Issue 2; Apr 06

Replaces

RT/E/S/27192 Iss 1; Dec 04

This specification details the engineering requirements for the design and installation of negative bonding on Network Rail dc Electrified Lines which are designated "High Current".

Price: C

NR/SP/ELP/27193

Specification for Earthing and Bonding for Dollands Moor International Freight Replaces

Yard Issue 2; Feb 06

RT/E/S/27193 Iss 1; Dec 04

This document details the specific earthing and bonding requirements for Dollands Moor International Freight Yard.

Price: B

NR/SP/ELP/27195

Earthing and Bonding at North Pole International Depot Issue 2; Feb 06

Replaces

RT/E/S/27195 Iss 1; Dec 04

This Earthing and Bonding specification is unique to the North Pole Depot area and the section of the West London Lines between West Way and Mitre Bridge Junction, it should be read in conjunction with NR/SP/ELP/21085 which contains general information regarding standard bonding practices, cable sizes, use of spider plates etc.

Price: D

NR/SP/ELP/27202

Concrete for Overhead Line Equipment Structures Issue 2; Feb 06

Replaces

RT/E/S/27202 Iss 1; Dec 04

This Specification pertains to every aspect of the use of concrete for overhead line electrification foundations and associated concrete structures.

Price: D

NR/SP/ELP/27203

Provision of Isolation, Earthing and Indication Facilities Where Local Isolations are Permitted on AC Electrified Lines Issue 2; Apr 06

REPlaces RT/E/S/27203 Iss 1; Dec 04

This document covers the provisions necessary to enable the procedures to be followed within those areas and for those tasks to which local isolation instructions apply. It amplifies, but in no way modifies the requirements of NR/L3/ELP/29987.

Price: C

NR/SP/ELP/27205

Specification for the Installation and Operation of Buffer Sections and Permanently Earthed Sections in AC Overhead Line Equipment Issue 2; Apr 06

Replaces

RT/E/S/27205 Iss 1; Dec 04

This document details the installation and operational requirements for buffer sections and permanently earthed sections on ac overhead line equipment.

Price: B

ELP Specs

NR/SP/ELP/27210 Maintenance of Electro-mechanical Supervisory Equipment Issue 2; Apr 06

Replaces

RT/E/S/27170 Iss 1; Dec 04

This specification defines the minimum planned periodic maintenance that shall be carried out on electro mechanical supervisory equipment in order to ensure the safety of the electrical system.

Price: B

NR/SP/ELP/27217 Emergency Disconnection of Grid Supply Feeders for DC Electrification

Replaces

RT/E/S/27217 Iss 1; Dec 04

This standard lays down the arrangements to be adopted following the removal of emergency tripping facilities that utilised the electrification telephone circuits.

Price: B

NR/SP/ELP/27224 Specification for Installation of Cable Routes Forming Part of The Traction

Replaces

RT/E/S/27224 Iss 1; Aug 05

This document details the requirements for the design, refurbishment and construction of new cable routes and the refurbishment of existing cable routes for high voltage ac power distribution cables and associated pilot supervisory cables, signalling supply distribution and point heater cables, ac and dc traction cables and other cables used on electrical distribution systems.

Price: D (NR/BS/LI/040, NR/BS/LI/217)

Issue 2; Apr 06

NR/SP/ELP/27242

Specification of Low Voltage Electrical Installations on Railway Premises (Including Plugs, Sockets, Trailing Leads and Appliances) Issue 1; Dec 05

Replaces

This specification has been prepared to control the design and maintenance of hydraulic fluid power systems.

Price: C

NR/SP/ELP/27243 Specification for Signalling Power Supplies Issue 1; Aug 06

Distribution System Issue 2; Apr 06

Replaces

This document specifies Network Rail's requirements for signalling power supply trackside distribution systems. This document focuses on the different types of distribution feeder that can be used and the applicability of BS7671. These requirements ensure that the system design complies with the Electricity at Work Regulations 1989. This specification references supporting standards where appropriate.

Price: D (Includes NR/BS/LI/256)

NR/SP/ELP/27300

Specification for Computer Aided Design Formats for Electrification and Plant Replaces

Documentation Issue E1; Sep 05

The purpose of this document is to ensure that Cad documentation is consistent in appearance and format. The processes described in this specification shall be applied to 'drawings' which includes any document that is wholly or primarily graphical in nature.

Price: D

NR/SP/ELP/40041

Core Maintenance Specification for Overhead Trolley Jumper Systems

Replaces

Issue 2; Apr 06

RT/E/S/40041 Iss 1; Mar 96

This document is the Technical Specification for the maintenance of Overhead Trolley Jumper Systems. The document is to be read in conjunction with the relevant Contract Documentation.

Price: C

NR/SP/ELP/40042

Periodic Inspection and Testing of Electrical Installations, Appliances and

Replaces

Equipment Issue 3; Feb 06

RT/E/P/40042 Iss 2; Dec 01

This procedure defines the process for determining the frequency of testing and examination and the minium standard of testing that the installations, equipment and appliances shall undergo in order to ensure continued safe usage.

Price: C

RT/E/S/27223

Specification for Tyne and Wear Metro (Sunderland Extension) – OLE

Replaces

Maintenance Issue E1; Jun 05

This specification states the minimum requirements in order to ensure the safety and reliability of the Tyne and Wear Metro (Sunderland Extension) overhead line electrification energised at 1500V dc.

Price: C

RT/E/P/24000

Content and Preparation of Control Room Instructions Issue 3; Dec 02

Replaces

RT/E/P/24000 Iss 2; Aug 02

This procedure states the mandatory requirements for the content and preparation of electrical control room instructions by Network Rail zones for use at electrical control rooms by electrical control operators to ensure that adequate and correct procedures are followed in the control and operation of the electrification and plant equipment under their jurisdiction.

Price: F

4.7 ELECTRICAL POWER ELP Product Specs

RT/E/P/24010 Management of Warnings and Alarms Received from Trackside Pantograph Replaces
Monitoring Equipment Issue 1; Nov 97

This is a procedure for the reporting and investigating pantograph uplift exceedances detected by trackside pantograph monitoring equipment operating on 25kV overhead line electrification equipment managed by Network Rail.

Price: C

RT/E/P/27180 Operating & Maintaining Escalator Trolleys at London Victoria Issue 1; Dec 04 Replaces

formerly SP-PM-66

Former BRB standard, migrated to Network Rail template, December 04

Price: D

Product Specifications

NR/PS/ELP/00003 Resistive Type Live Line Indicators Issue 2; Feb 06 Replaces

This Product Specification states the minimum performance requirements for a resistive type live line indicating device for use on the overhead line and switching station equipment.

Price: B

NR/PS/ELP/00006 Portable DC Short Circuiting Devices Issue 2; Apr 06 Replaces

RT/E/PS/00006 Iss 1; Apr 00

This Product Specification gives the minimum performance requirements for the design, manufacture and testing of portable short circuiting devices to be used on d.c. electrified lines.

Price: D

NR/PS/ELP/00007 Product Specification for Uninterruptible Power Supplies (UPS) Issue 3; Oct 05 Replaces

RT/E/PS/00007 Iss 2; Jun 03

This product specification states the requirements for Uninterruptible Power Supply (UPS) units when installed to provide power for Network Rail's operational infrastructure.

Price: D

NR/PS/ELP/00008 Product Specification for High Voltage Cables and Accessories for Traction Supplies Issue 3; Dec 05 RT/E/PS/00008 Iss 2; Dec 01

This Product Specification states the Directorate's requirements for polymeric insulated 6.35/11 kV, 12.7/22 kV and 19/33 kV single and three-core cables for DC Electrified Lines and 25 kV two-core concentric and single-core cables and accessories for AC Electrified Lines.

Price: D

NR/PS/ELP/00021 Product Specification for Standby Diesel Generators for Signalling Supplies Replaces
| Issue 2; Oct 05 RT/E/PS/00021 Iss 1; Oct 01

This product specification states the minimum requirements for diesel generating sets installed as fixed installations in order to provide standby power supplies for signalling equipment on Network Rail's operational infrastructure.

Price: D

NR/PS/ELP/00022 400V 3-phase AC Shore Supply Equipment for use in non Electrified Areas Issue 2; Feb 06 RT/E/PS/00022 Iss 1; Apr 01

This product specification states the requirements for the design, manufacture, testing, installation and commissioning of 400 V, 3 phase, 3 wire, 50 Hz shore supply equipment for use in non electrified areas in depots etc, to provide power supplies for train auxiliaries when the train is stabled and the on-board auxiliary power supplies are not in service.

Price: D

Note: NR/PS/ELP/00022 Issue 2, (aka NR/L2/RMVP/00022) is no longer mandatory, as of July 2012

NR/PS/ELP/21072 Trackside Pantograph Monitoring Equipment Issue 2; Apr 06 Replaces
RT/E/S/21072 Iss 1; Nov 97

This specification states the Directorate's performance requirements for equipment to monitor the dynamic performance of pantographs fitted to passing trains.

Price: D

Product Specs

NR/PS/ELP/21101 Track Cable for DC Electrified Lines Issue 2; Apr 06

Replaces

RT/F/S/21101 Iss 1: Mar 98

This specification states the requirements for the design, manufacture, testing at works and at site, and delivery ex works of track cables for use on d.c. traction systems to provide, the 650/750 V d.c. supply from traction substations and track paralleling huts to the conductor rails and negative cable connections and, where appropriate, bonding.

Price: C

NR/PS/ELP/27182 Insulating Shroud for Foot of Conductor Rail Issue 2; Apr 06

Replaces

RT/E/S/27182 Iss 1; Dec 04

This product specification covers the design, manufacture and testing of a conductor rail shroud for use in conjunction with Network Rail standard conductor rail systems other than the dc Electrified lines in the Liverpool area.

Price: D

NR/PS/ELP/27187 Product Specification for Fused Isolators Issue 2; Apr 06

Switchgear Issue 2; Feb 06

Replaces

RT/E/S/27187 Iss 1; Dec 04

The Specification covers the design, manufacture and testing of silicone-rubber covered "primary" live-line insulated poles for use in live-line testing and earthing on electrified lines.

Price: B

NR/PS/ELP/27188

Silicone–Rubber Covered Primary Live Line Insulated Poles Issue 2; Apr 06

Replaces

RT/E/S/27188 Iss 1; Dec 04

The Specification covers the design, manufacture and testing of silicone-rubber covered "primary" live-line insulated poles for use in live-line testing and earthing on electrified lines.

Price: D

NR/PS/ELP/27189

Ancillary Equipment Enclosures for 25kV Structure Mounted Outdoor

Replaces

RT/E/S/27189 Iss 1; Dec 04

This specification covers the requirements for the design, manufacture and installation of these types of enclosures together with the preparation of associated drawings, manuals, provision of certain electrical fittings and their installation.

Price: D

NR/PS/ELP/27196

Specification for Outdoor Ancillary Cubicles for 25kV AC Isolation Transformers Issue 2; Feb 06 Replaces

RT/E/S/27196 Iss 1; Dec 04

This specification covers the electrical supply and pilot cables to the isolating transformers, from outdoor ancillary cubicles, installation and commissioning of outdoor ancillary cubicles and the electrical equipment housed within the cubicle. This specification includes the design, manufacture, erection, factory & site testing/commissioning and for the supply and installation testing/commissioning of the cubicle and electrical installation.

Price: D

NR/PS/ELP/27219

750V DC Track Voltage Relays Issue 2; Apr 06

Replaces

RT/E/S/27219 Iss 1; Dec 04

This general specification covers the design and manufacture of track voltage relay systems, based on solid state technology, for use on 750V dc third rail electrification systems. The system specified in this document are to be used for indicating the state of energisation of a track section and to trip the associated dc circuit breakers in the event of a fault that creates low voltage conditions.

Price: C

NR/PS/ELP/27220

Paired Core Compound Filled Supervisory Cable Issue 2; Apr 06

Replaces

RT/E/S/27220 Iss 1; Dec 04

This specification details the requirements for paired core compound filled supervisory cables for modem based supervisory systems operating in the VF range 300 to 3000 Hz.

Price: C

NR/PS/ELP/27236

25kVAC Single Phase Switchgear and Ancillary Equipment Issue 2; Dec 05

Replaces

RT/SEL/04 Iss 1; Oct 00

This product specification states the requirements for indoor and outdoor switchgear and ancillary equipment for 25 kVac switching stations.

Price: D

Level 1

NR/L1/ELP/27000	Asset Management Policy for Electrical Power Assets	Compliance	Replaces
	Issue 2; Mar 17	03/06/17	NR/L1/ELP/27000 Iss 1; Jun 11

The purpose of the electrical power (EP) asset policy within Network Rail is to provide reliable and safe operation of the network to:

- · Provide for the safety of employees, contractors, users of the infrastructure and third parties,
- · Meet and maintain statutory obligations,
- Optimise the life and performance of assets and the network,
- Maintain quality of service by minimising disruption to customers.

Price: G

Level 2

NR/L2/ELP/1007	Specification for 25kV A.C. Disconnectors, Earthing	Compliance	Replaces
	Switches and Switches Issue 3; Jun 19	07/09/19	NR/L2/ELP/1007 lss 2; Mar 17

The purpose of this document is to define the specific requirements for Network Rail's 25 kV A.C. single-pole and two-pole disconnectors, earthing switches and switches for on-load applications, following as closely as possible those identified within the applicable British Standard BS EN 50152-2:2012

Price: D

NR/L2/ELP/21015 Maintenance of Negative Traction Cables and Bonding for DC Conductor Rail Systems Issue 4; Sep 17 Compliance 02/12/17 Replaces NR/L2/ELP/21015 Iss 3; Jun 15

The purpose of this standard is to specify the planned periodic maintenance for negative traction cables and bonding on DC conductor rail traction power electrified lines.

Price: C

NR/L2/ELP/21048 Maintenance of Positive Conductor Rail and Traction Cables for DC Conductor Rail Systems Issue 2; Sep 17 Conductor Rail Systems Issue 2; Sep 17 Replaces

NR/L2/ELP/21048 Iss 1

NR/SP/ELP/27048 Iss 2

The purpose of this standard is to specify the planned periodic maintenance for positive conductor rail and associated cables on DC conductor rail traction power electrified lines.

Price: B

NR/L2/ELP/21087 Specification of Maintenance Frequency and Defect Compliance Prioritisation of Overhead Line Electrification Equipment | 01/12/18 | NR/L2/ELP/21087 Iss 7; Mar 17 | Issue 8; Sep 18

This specification defines the required delivery frequency of maintenance work activities on Overhead Line Electrification Equipment by detailing the asset technical requirements to produce the optimum frequencies for inspection and defect removal, maximising availability through Risk Based Maintenance.

Price: F Includes Excel Content

NR/L2/ELP/21088 General Maintenance Parameters for Overhead Line Electrification Equipment Issue 3; Dec 15 Compliance NR/SP/ELP/21088 Iss 2; Apr 06

This standard defines the general maintenance parameters for all OLE systems currently in use on Network Rail controlled infrastructure. The maintenance parameters for each OLE system are detailed within the modules which support this standard.

Price: C Standard only; Complete, F See below for details of modules and individual pricing

NR/L2/ELP/21088/	Title	Issue	Issue Date	Price
01	Glossary	1	Dec 2015	Α
02	Mark 1 Maintenance Parameters	1	Dec 2015	С
03	Mark 2 Maintenance Parameters	1	Dec 2015	В
04	Mark 3 Maintenance Parameters	1	Dec 2015	В
05	Mark 3A Maintenance Parameters	1	Dec 2015	С
06	Mark 3B Maintenance Parameters	1	Dec 2015	С
07	Mark 3C Maintenance Parameters	1	Dec 2015	В
08	Mark 3D Maintenance Parameters	1	Dec 2015	С
09	Mark 5 Maintenance Parameters	1	Dec 2015	В
10	BBC Maintenance Parameters	1	Dec 2015	В
11	GE-MSW Maintenance Parameters	1	Dec 2015	С
12	SCS Maintenance Parameters	1	Dec 2015	В
13	Sunderland Direct Maintenance Parameters	1	Dec 2015	В
14	SICAT Maintenance Parameters	1	Dec 2015	В
15	UK1 Maintenance Parameters	1	Dec 2015	С

ELP Level 2

NR/L2/ELP/21088/	Title	Issue	Issue Date	Price
16	Series 1 Maintenance Parameters	1	Dec 2015	С
17	Series 2 Maintenance Parameters	1	Dec 2015	С

NR/L2/ELP/21120	E&P Records Management Process Issue 1 Jun 08	Compliance	Replaces
			New at Issue 68

This document describes the management of new and altered Electrification and Plant Business Critical records for which the Network Records Group are custodians

Price: C

NR/L2/ELP/21131 Warning and Other Signs for A.C. and D.C. Electrified Lines Compliance Issue 3; Dec 19 Compliance 01/01/20 Replaces NR/L2/ELP/21131 Iss 2; Dec 18

The purpose of this document is to provide a specification for the design and display of signs on Network Rail infrastructure to warn and provide safety information to persons on or near a.c and/or d.c electrified lines.

Price: E

NR/L2/ELP/23003 Technical Requirements for Transformers, Rectifiers, and Oil Containment Systems Used in A.C. & D.C. Electrification Issue 1; Mar 20 Compliance See below

Replaces: NR/L2/ELP/27400, NR/PS/ELP/27185, NR/SP/ELP/21019, NR/SP/ELP/21020, NR/SP/ELP/21021, NR/SP/ELP/21036, NR/SP/ELP/21075 (All Iss 2) This standard states the specific requirements of the design, manufacture, and testing of transformers and transformer rectifier units used for traction supplies on Network Rail infrastructure. It also includes the requirements of oil containment systems applicable to liquid-filled transformers utilised for this purpose.

Price: C Standard only; Complete, F See below for details of modules and individual pricing

NR/L2/ELP/23003/	Title	Issue	Issue Date	Price
MOD A	Technical Requirements for A.C. Electrification Transformers	1	Mar 2020	E
MOD B	Technical Requirements for D.C. Electrification Transformers and Rectifiers	1	Mar 2020	E
MOD C	Insulating Oil and Secondary Oil Containment Measures for Transformers used in A.C. & D.C. Electrification	1	Mar 2020	D

NR/L2/ELP/24011	Booster Transformer Outages Issue 3; Jun 08	Compliance	Replaces
			NR/SP/ELP/24011 Iss 2; Dec 05

This specification defines the process for managing the outages of booster transformers on Network Rail's 25 kV a.c., 50 Hz electrified lines. It details the actions required to be taken. Further and more detailed information on booster transformer outages can be found in the Network Rail guidance notes NR/GN/ELP/24015

Price: C

NR/L2/ELP/24013	Notification of Energisation of New AC and DC Electrified	Compliance	Replaces
	Lines Issue 4; Dec 10	05/03/11	NR/SP/ELP/24013 Iss 3; Apr 06

This procedure states the requirements for the design and the display of posters, the publication of notices and the provision of advice concerning the energisation of new, or extensions to ac and dc electrified lines and distribution equipment forming part of the traction distribution system.

Price: C

NR/L2/ELP/25001	Electrical Safety Principles for New Electrification	Compliance	Replaces
	Issue 1; Sep 17	02/10/17	New at Issue 105

This document provides design principles for new electrification projects that will mitigate the risks of working on or near electrified railways.

Price: C

NR/L2/ELP/27009	Overhead Line Equipment Campaign Changes	Compliance	Replaces
	Issue 3; Mar 17	03/06/17	NR/L2/ELP/27009 Iss 2; Dec 11

This standard is a catalogue of all approved campaign changes which apply to overhead line equipment (OLE) installed on the Network Rail infrastructure. It enables improved OLE asset performance by achieving a clear understanding of the extent of the risk of the overhead contact system (OCS) failing.

Price: C Standard only; Complete, G See below for details of modules and individual pricing

Mod	Title	Issue	Issue Date	Price
C01	Replacement of Cam Type 753 Copper Loop Droppers.	1	Dec 2011	Α
C02	Replacement of BICC Double Ceramic Bead Skidded Neutral Sections.	1	Dec 2011	Α
C03	Replacement of Solid 3/16" Copper 'V' Droppers Prone to Fatigue Failure.	1	Dec 2011	Α
C04	Replacement of Solid 3/16" Copper Windstay Droppers prone to Fatigue Failure.	1	Dec 2011	Α
C05	Replacement of Illegible Structure Number Plates (Stencilled Types).	1	Dec 2011	Α
C06	Replacement of Illegible Structure Number Plates (Self Adhesive Plastic Types).	1	Dec 2011	Α

Mod	Title	Issue	Issue Date	Price
C07	Upgrading of In-Span Catenary to Contact Wire Jumpers to Minimise Current Related Dropper / Catenary Burning.	1	Dec 2011	Α
C08	Replacement of Solid Core Porcelain Insulators in Terminations Vulnerable to Vandalism Catastrophic Failure.	1	Dec 2011	Α
C09	Replacement of Claw Type Copper Return Conductor Support Insulators Prone to Damaging Return Conductor Stranding.	1	Dec 2011	Α
C10	Damage to Stranded Catenary from Bird Initiated Short Circuits at Portal Structure Supports.	1	Dec 2011	Α
C11	Replacement of Plastic Dropper Sleeves Prone to Ultra Violet Degradation.	1	Dec 2011	Α
C12	Modification of Seized Mechanically Independent Registration (MIR) Hinge Assemblies.	1	Dec 2011	Α
C13	Replace PTFE Spacer Ceramic Beads	1	Dec 2011	Α
C14	Replacement of Bearings In Termination & Support Pulleys Prone to Seizure due to Insufficient Clearance.	1	Dec 2011	В
C15	Replacement of Roller Bearings in Termination Pulleys.	1	Dec 2011	Α
C16	Replacement of Butyl Rubber U/Br and in Span Rod Insulation Prone to Ultra Violet Degradation.	1	Dec 2011	Α
C17	Replace Copper Ply Span and Tail Wire	1	Dec 2011	Α
C18	Replacement of Taylor Tunnicliff Gas Filled Hollow Support Insulators Prone to Failure.	1	Dec 2011	Α
C19	Replacement of Steatite and Porcelain Products Insulators Prone to Failure.	1	Dec 2011	Α
C20	Catenary Wear at Pulley Wheel Supports.	1	Dec 2011	Α
C21	Rapid Wear of the Steady Arm Eye Due to Normal Movement of the Wind Stay Dropper.	1	Dec 2011	В
C22	Fouling of Deep Curved Steady Arm Anti-Wind Stirrups / Protective Saddles.	1	Dec 2011	В
C23	Replacement of 'Dunted' Porcelain Insulators	1	Dec 2011	A
C24	Replacement of 19/3.2Mm Copper Dead End Grips	1	Dec 2011	В
C25	Rapid Wear of Aluminium & Copper Dropper Saddles in Awac & 19/2.1mm Catenary.	1	Dec 2011	В
C26		1	Dec 2011	A
	Burning at 'Tee Off' Bi-Metal Termination Feeder Connections	+		_
C27	Failure of Cross Span Wire to Tube Clamps When Disturbed.	1	Dec 2011	A
C28	Modification of Cross - Contact Bridge Assemblies.	1	Dec 2011	В
C29	Removal of 'Goal Post' Uplift Stop Assemblies for Flat Registrations	1	Dec 2011	A
C30	Replacement of PTFE Rod Insulators With 'O' Ring End Fitting Seals.	1	Dec 2011	Α
C31	Damage to Stranded Catenary From Bird Initiated Short Circuits at Overbridges.	1	Dec 2011	Α
C32	Damage to Contenary or Contact Wire From Short Circuits at to Concrete / Non Metallic Overbridges.	1	Dec 2011	Α
C33	Damage to Stress Graded Bridge Arm End Fittings From Bird Related Short Circuits at Overbridges	1	Dec 2011	Α
C34	Modification of LEL (BPE) Tubular Blade Isolators Prone To Current Burning / Loose Blade - Jaw Fit.	1	Dec 2011	Α
C35	Modification of South Wales (LEL) Tubular Blade Isolators.	1	Dec 2011	Α
C36	Modification of Morris Line Type Isolator Jaw Connection Plate.	1	Dec 2011	Α
C37	Replacement of BICC High Speed Section Insulator Armour Plate Glass Insulation.	1	Dec 2011	Α
C38	Skidded Neutral Sections and Skidless Ceramic Beads for Class 373 Pantographs	1	Dec 2011	Α
C39	Revised Stagger and Mid Span Offset Criteria for Enhanced Sway Characteristics.	1	Dec 2011	Α
C40	Replacement of 'Pea Shooter' Type Bi Metal Connections to AWAC Catenary	1	Dec 2011	Α
C41	Replacement of 10.5Mm Deformed Type Bi Metal Connections To Awac Catenary	1	Dec 2011	Α
C42	Failure of In-Span Jumper Support Straps 'White Arrow' Type.	1	Dec 2011	Α
C43	Replacement of 'Cad Weld' Traction Bond Rail Connections.	1	Dec 2011	Α
C44	Replacement of 4mm Stainless Steel Solid Droppers.	1	Dec 2011	Α
C45	Replacement of Adjustable 'Rat Trap' Type Dropper Assemblies in Bridge Approach Spans.	1	Dec 2011	Α
C46	Flashover Damage to Ceramic Beads 'Earth End' in Skidless Neutral Section Assemblies.	1	Dec 2011	Α
C47	Removal of Contact Wire Splices Installed Next to Registrations or in 1St Dropper Panels.	1	Dec 2011	Α
C48	Replacement of Porcelain Insulators Prone to Vandalism Damage.	1	Dec 2011	Α
C49	Damage to Catenary from Bird Short Circuits to Return Conductor.	1	Dec 2011	Α
C50	Replacement of Corroded 'Steel Stranded' Type Structure to Rail Bonds.	1	Dec 2011	Α
C51	General Wire Creep Compensation Work.	1	Dec 2011	Α
C52	Conversion of Obsolete Mark 2 Equipment.	1	Dec 2011	Α
C53	Revised Return Conductor Support Design at Booster Transformer Connection Locations.	1	Dec 2011	Α
C54	Replacement of Defective Cap & Pin Insulators.	1	Dec 2011	Α
C55	Modification of Morris Line Type Motorised Mechanisms.	1	Dec 2011	Α
C56	Modification of Morris Line Type Motorised Isolators Prone to Blade Misalignment.	1	Dec 2011	Α
C57	Loosening of Siemens Elasticated Bridge Support Arm.	1	Dec 2011	Α
C58	Insulator Flashover Damage to Stainless Steel Bridles at O/Lap Anchor Terminations.	1	Dec 2011	Α
C59	Modification of Cross Track Feeder Wire Electrical Separation.	1	Dec 2011	Α
C60	Modification of Track Feeder Wires With >3M Unsupported Wire.	1	Dec 2011	Α
C61	Modification of Arthur Flury Section Insulators Prone To Premature Skid Failure.	1	Dec 2011	Α
C62	Modification of Arthur Flury 'Skidded' Neutral Section Insulators	1	Dec 2011	Α
C63	Renew High Risk Porcelain Insulators (Spanwire, Tensile And A682) Prone to Failure due to Discing.	1	Dec 2011	Α
C64	Renew Awac Catenary Prone to Failure Due to Corrosion of the Stainless Steel Inner Cores.	1	Dec 2011	A
C65	Renew 'Korean' Style Registrations in Tunnel Assemblies.	1	Dec 2011	В
C66	Renew Arc Damaged Registrations in Headspan Assemblies.	1	Dec 2011	A
C67	Modify Balance Weight Anchor Tubes in Balfour Beatty Sunderland Direct OLE Equipment.	1	Dec 2011	A
	, and the second	1 .		1.,

Mod	Title	Issue	Issue Date	Price
C68	Renew Half-Flying-Duck Insulators in Overlap Spans.	1	Dec 2011	Α
C69	Renew Slow Speed 'Symmetrical' Section Insulators.	1	Dec 2011	Α
C70	Renew Dep Stalks Without End Nuts.	1	Dec 2011	Α
C71	Balance Weight Anchor Guide Tube Supports	1	Dec 2011	Α
C72	Replacement of A653 Registrations	1	Dec 2011	Α
C73	Insufficient Radial Loading on Uk1 Registrations	1	Dec 2011	Α
C74	Damage To Bridle Wire Due to Current Transfer Through Bridle Wire and Pulley Wheel	1	Dec 2011	Α
C75	Modification of Refurbished MIR Swivel Brackets	1	Dec 2011	Α
C76	Level Arm Modification to Arthur Flury Neutral Sections	1	Dec 2011	Α
C80	Earth Wire Failure due to Water Ingress/Corrosion in Tunnels	1	Mar 2017	Α
C86	Reposition Contact Wire Knuckle	1	Mar 2017	Α
C87	Replace Worn Stainless Steel Bridles	1	Mar 2017	Α
C90	Metallic Bridge Porcelain Insulator Replacement	1	Mar 2017	Α
C91	Removal of Auxiliary Catenary	1	Mar 2017	Α

NR/L2/ELP/27032	Management of Incidents Involving Damage to the OLE	Compliance	Replaces
	Issue 1; Jun 15	01/06/16	NR/GN/ELP/00003 Iss 2; Apr 06

This procedure mandates the response by Network Rail staff when damaged overhead line equipment (OLE) has to be restored following an incident. This includes:

- · Route Operations and Control staff
- Maintenance recovery teams
- Route asset management teams

It is intended principally for those cases where the severity of damage requires the appointment of a Rail Incident Officer (RIO) on site in accordance with NR/L2/OCS/250 - Network Rail National Emergency Plan

Price: D

NR/L2/ELP/27212	Maintenance of Mark I Overhead Line Equipment Issue 3; Aug 08	Compliance 26/08/08	Replaces NR/SP/ELP/27212
			lss 2; Apr 06

This specification details the maintenance tolerances for mark i design overhead line equipment and shows the background information and method of formulation.

Price: D

NR/L2/ELP/27213	Maintenance of Mark Illa Overhead Line Equipment	Compliance	Replaces
	Issue 3; Aug 08	26/08/08	NR/SP/ELP/27213
			Iss 2; Apr 06

This specification details the maintenance tolerances for mark iiia design overhead line equipment and shows the background information and method of formulation.

Price: D

NR/L2/ELP/27214	Maintenance of Mark IIIb Overhead Line Equipment Issue 3; Aug 08	Compliance 26/08/08	Replaces NR/SP/ELP/27214
			Iss 2; Apr 06

This specification details the maintenance tolerances for mark iiib design overhead line equipment and shows the background information and method of formulation.

Price: E

NR/L2/ELP/27229	Specification for Remote Control Equipment for Electrical	Compliance	Replaces
	Distribution Systems Issue 2; Aug 08	26/08/08	See below

Replaces: NR/L2/ELP/27229 Iss 1; Oct 05; RT/E/WI/27124 Iss 1; Dec 04; RT/E/WI/27129 Iss 1; Dec 04; RT/E/WI/27222 Iss 1; Dec 04
This specification states the directorate's minimum requirements for remote control equipment (also known as supervisory control and data acquisition, SCADA equipment) and systems for remote monitoring and control to electric traction power supply equipment on ac and dc traction systems from Electrical Control Rooms.

Price: F (Contains NR/BS/LI/427) Includes PowerPoint attachment

Network Rail Standards

NR/L2/ELP/27238	Maintenance Specification for Fixed Plant Equipment	Compliance	Replaces
	Issue 7; Jul 14	01/11/14	NR/L2/ELP/27238 Iss 6; Sep 11

This Network Rail standard specifies the general requirements and specific tasks to be performed upon on Network Rail's mechanical and electrical fixed plant.

Price: C Standard only; Complete, F See below for details of modules and individual pricing

NR/L2/ELP/27238/	Title	Issue	Issue Date	Price
APP-A	Standby Generators	Issue 6	Sep 2011	В

Page 55

Issue 115: 07 March - 05 June 2020

NR/L2/ELP/27238/	Title	Issue	Issue Date	Price
APP-B	Electrical Points Heating Installations	Issue 7	Sep 2011	В
APP-C	Gas/Oil Fired Heating Systems	Issue 6	Sep 2011	В
APP-D	Air Conditioning and Ventilation Equipment	Issue 6	Sep 2011	А
APP-E	Electrical Installations and Equipment	Issue 6	Sep 2011	Α
APP-F	Lighting Installations	Issue 6	Sep 2011	А
APP-G	Emergency Lighting Equipment	Issue 6	Sep 2011	А
APP-H	Water Distribution Systems	Issue 6	Sep 2011	А
APP-I	Fire Alarm Systems	Issue 6	Sep 2011	А
APP-J	Sewage Disposal Plant	Issue 6	Sep 2011	А
APP-K	Building Maintenance Platforms	Issue 6	Sep 2011	В
APP-L	Winches	Issue 6	Sep 2011	А
APP-M	Hydraulic Buffer Stops	Issue 6	Sep 2011	В
APP-N	Maintenance of Uninterruptible Power Supply Equipment	Issue 6	Sep 2011	В
APP-O	Non-traction High Voltage Electrical Equipment	Issue 6	Sep 2011	А
APP-P	Pumping Installations	Issue 6	Sep 2011	А
APP-Q	Signalling and Safety Related Power Supplies	Issue 6	Sep 2011	В
APP-R	Moving Bridges	Issue 6	Sep 2011	А

NR/L2/ELP/27239	Maintenance Specification for Electrification Distribution	Compliance	Replaces
	Equipment Issue 2; Jun 08	26/08/08	NR/SP/ELP/27239 lss 1; Oct 05

This specification states the Directorate's general requirements that apply to all maintenance undertaken on Network Rail's electrical and plant equipment.

Price: D (Contains NR/BS/LI/026 (Expired), NR/BS/LI/384)

NR/L2/ELP/27275	A.C. Electric Traction Energy Subsystems - System Design	Compliance	Replaces
	Principles Issue 1; Dec 17	03/03/18	New at Issue 106

The purpose of this standard is to:

- describe the design principles for a.c. electric traction power systems that would lead to compliance with the legislative requirements of Commission Regulation (EU) No. 1301/2014 of 18 November 2014 on the technical specifications for interoperability relating to the 'energy' subsystem of the rail system in the Union;
- allow equipment to be specified so as to prevent danger (as required by the Electricity at Work Regulations 1989);
- provide a standardised approach for the design, dimensioning and assessment of a.c. traction power systems and the provision of
 economically efficient system designs.

Price: E

NR/L2/ELP/27307	Management of M&EE Safety Related Event Reports	Compliance	Replaces
	Issue 4; Dec 17	03/03/18	NR/L2/ELP/27307 Iss 3; Sep 17

This standard provides a common safety related event (SRE) reporting process for M&EE comprising Power Distribution HV/LV, Contact Systems AC/DC, Traction and Rolling stock (T&RS) and Plant.

Price: C Includes Excel Content

NR/L2/ELP/27311	Engineering Assurance Requirements for Design and	Compliance	Replaces
	Implementation of Electrical Power Issue 5; Jun 19	07/09/19	NR/L2/ELP/27311 Iss 4; Jun 11

The purpose of this specification is to support the control of risk to Network Rail's infrastructure and railway operations that may arise as a result of any changes to electrical power assets by mandating an electrical power specific engineering assurance process in support of the main engineering assurance process described in NR/L2/INI/02009.

Price: D

NR/L2/ELP/27314	Construction Assurance for Overhead Contact Systems	Compliance	Replaces
	Issue 2; Sep 19	07/12/19	NR/L2/ELP/27314 lss 1; Dec 17

The purpose of this standard is to define the Construction Assurance requirements for new or modified Overhead Contact Systems (OCS).

Price: E Standard only; Complete, F (IIII Includes Excel Content) See below for details of modules and individual pricing

NR/L2/ELP/27314/	Module	Issue	Issue Date	Price
01	Material Control	1	Sep 2019	В
02	Installation	1	Sep 2019	В
03	Testing and Commissioning	1	Sep 2019	В
04	Post Commissioning	1	Sep 2019	В

ELP Level 2

NR/L2/ELP/27320 Fixed Plant Equipment Reporting Issue 2; Aug 08 Compliance 26/08/08 Replaces NR/L2/ELP/27320 Iss 1; Jun 07

This specification details the information required to be reported on Network Rail's fixed plant equipment.

Price: B

NR/L2/ELP/27325 Train Borne Monitoring of Traction Power Contact Systems Compliance Issue 1; Mar 16 Compliance New at Issue 99

This standard specifies the requirements for train borne monitoring of Traction Power Contact Systems. The purpose is to standardise monitoring provisions and drive improvements in safety, economy and performance.

Price: D

NR/L2/ELP/27401 Configuration Management and Change to Protection and Compliance Control Systems Issue 1; Dec 09 Control Systems Issue 74

This standard states the requirement for the management of hardware and software configuration of electrical fault protection and control devices.

Price: D (Contains NR/BS/LI/372)

NR/L2/ELP/27402 Specification for Protection and Control Devices for Electrical Systems Issue 1; Dec 09 Systems Issue 1; Dec 0

This specification states the requirements for the design, manufacture and type testing of protection and control devices.

Price: B

NR/L2/ELP/27411 Product Specification for Polymeric Insulators for Top-Contact Conductor Rails Issue 1; Mar 12 Compliance New at Issue 83

This specification defines technical and performance requirements for polymeric insulators for support of conductor rails for third and fourth rail electrified lines on Network Rail infrastructure.

Price: C

NR/L2/ELP/27428 Product Specification for National Procurement of OLE Compliance Components Issue 1; Dec 16 Compliance New at Issue 102

This Product Specification has been prepared to supplement the provisions of the relevant European, British & International Standards; and codes of practice for the purchase, quality control and inspection of OLE components for use on 25kV AC Electrified Lines..

Price: B Standard only; Complete, F See below for details of modules and individual pricing

NR/L2/ELP/27428/	Module	Issue	Issue Date	Price
01	Fixings for Railway Electrification Equipment	1	Dec 2016	С
02	25kV A.C. Discrete Sectioning Devices for Railway Electrification Equipment	1	Dec 2016	D
03	25kV A.C. Tensioning Devices for Railway Electrification Equipment	1	Dec 2016	D
04	25kV A.C. Insulators for Railway Electrification Equipment	1	Dec 2016	D
05	25kV A.C. Clips and Clamps for Railway Electrification Equipment	1	Dec 2016	D
06	25kV A.C. Overhead Contact Line Droppers for Railway Electrification Equipment	1	Dec 2016	D
07	25kV A.C. Overhead Contact Line Cantilever Assemblies for Railway Electrification Equipment	1	Dec 2016	D

NR/L2/ELP/27500	Production of Comprehensive Track Diagrams and	Compliance	Replaces
	Operations Diagrams Issue 2; Dec 17	03/03/18	NR/L2/ELP/27500 Iss 1; Mar 10

This standard sets out the detailed requirements necessary for all Comprehensive Track Diagrams (CTDs) and Operations Diagrams .produced by or on behalf of Network Rail to maintain a consistent standard in terms of content, format and overall appearance.

Price: C

NR/L2/ELP/27550 Traction Power Isolation Documentation Issue 3; Dec 19 Compliance 07/03/20 Replaces NR/L2/ELP/27550 Iss 2; Jun 19

This standard sets out the detailed requirements necessary for all Traction Power Isolation documentation produced by or on behalf of Network Rail to maintain a consistent standard in terms of content, format and overall appearance.

Price: C Standard only; Complete, E See below for details of modules and individual pricing

* Includes PowerPoint Briefing

NR/L2/ELP/27550/	Module	Issue	Issue Date	Price
01	Production and Control of Isolation Diagrams and Instructions	2*	Jun 2019	E
1A	Layout and Technical Content of Isolation Diagrams and Instructions	2*	Dec 2019	D

ELP Level 2

NR/L2/ELP/27715 Overhead Contact System Design Specification Compliance Replaces
| Issue 3: Sep 18 | 01/09/18 | NR/L2/ELP/27715 | Iss 2: Mar 18 |

The purpose of this standard is to specify the Network Rail requirements to achieve safety, economy and performance when developing Overhead Contact System design for an electrified railway

Price: D Standard only; Complete, F See below for details of modules and individual pricing

NR/L2/ELP/27715/	Module	Issue	Issue Date	Price
01	Fundamental Design Requirements	1	Mar 2018	D
02	Allocation Design Principles	1	Mar 2018	D
03	Design of Auto Transformer Feeder and Ancillary Conductors	1	Mar 2018	С
04	Electrical and Mechanical Clearances and Separation	3	Sep 2018	D
05	Engineering Deliverables	1	Mar 2018	С
06	Governance of Overhead Contact System Design Ranges	1	Mar 2018	В

 NR/L2/ELP/27730
 Specification for 750V dc Switchgear Issue 2; Mar 18
 Compliance 03/03/18
 Replaces NR/L2/ELP/27730 Iss 1, Jun 17

The purpose of this document is to define the specific requirements for Network Rail's 750 V d.c. switchgear, following as closely as possible those identified within the applicable British Standard BS EN 50123 parts 1 – 4, 6, 7 Railway applications – Fixed installations – D.C. Switchgear.

Price: E

NR/L2/ELP/27801 Portable 25 kV Earths and Earth Continuity Jumpers Compliance Replaces
| Issue 1; Mar 20 06/06/20 New at Issue 115

The purpose of this standard is to define the functionality and performance requirements for 25 kV portable earthing equipment such that, when devices are maintained, stored and operated correctly, the risk of staff being subjected to an electric shock is mitigated should an electrical isolation be inadvertently re-energised or become charged.

Price: D

 NR/L2/ELP/40045
 Electric Point Heating Issue 6; Aug 08
 Compliance
 Replaces

 26/08/08
 NR/SP/ELP/40045 Iss 5; Dec 05

This Specification states the minimum requirements for the components and systems comprising the electric point heating installations for use on Network Rail infrastructure

Price: E (Contains NR/BS/LI/106)

NR/L2/ELP/40068 Principal Supply Point (DNO + DG) Specification Compliance Replaces
| Issue 1; Aug 07 | Compliance Replaces | O6/10/07 | Compliance | O6/10/07 | Compliance |

This specification describes the requirements for a 'DNO and DG' (Distribution Network Operator and Diesel Generator set) based principal supply points.

Price: C

NR/L2/ELP/40069 Specification for Railway Pumping Installations Compliance Replaces

Issue 1; Aug 07 Compliance Replaces
06/10/07

This Network Rail standard specifies the fundamental requirements for all railway pumping installations on Network Rail Infrastructure.

Price: C

NR/L2/ELP/CTM015 Competence & Training in DC Conductor Rail Engineering Issue 2; Jun 19 Compliance 05/06/21 Replaces NR/SP/CTM/015 iss 1; Dec 06

This specification sets out the minimum requirements for the assessment of personnel who undertake DC Conductor Rail maintenance and/or isolation work on Network Rail controlled infrastructure. It defines processes that shall be implemented and the standards that shall be achieved to ensure that personnel who undertake d.c. conductor rail maintenance and/or isolation work are competent to perform the work.

Price: E Standard only; Complete, F Includes PowerPoint attachment See below for details of modules and individual pricing

NR/L2/ELP/CTM015/	Module	Issue	Issue Date	Price
001	DCCR 1: Undertake Installation of Conductor Rail Equipment.	2	Jun 2019	Α
002	DCCR 2: Install or Replace DC Conductor Rail and Associated Components in Accordance with Design Drawings and Specifications	2	Jun 2019	В
003	DCCR 3: Install or Undertake Corrective Maintenance on Traction Cable & Bonding Systems	2	Jun 2019	В
004	DCCR 4: Inspect the DC Conductor Rail Equipment	2	Jun 2019	Α
005	DCCR 5: Inspect Negative Bonding Systems	2	Jun 2019	Α
006	DCCR 6: The Effective Progression of DC Conductor Rail Maintenance or Renewal Activities	2	Jun 2019	С

NR/L2/ELP/CTM015/	Module	Issue	Issue Date	Price
007	DCCR 7: Maintenance of Conductor Rail Equipment in DC Depots	2	Jun 2019	Α
008	DCCR 8: Manually Switch the Electrical Supply to DC Conductor Rail Equipment to Meet Defined Requirements	2	Jun 2019	В
009	DCCR 9: Test and Strap DC Conductor Rail Equipment to Meet Defined Isolation Requirements	2	Jun 2019	В
010	DCCR 10: Contribute to Minimising Risk When Working On or Near Live DC Conductor Rail or Electrical Power Supply Equipment	2	Jun 2019	В
011	DCCR 11: Manage the Isolation and Earthing / Short Circuiting of Equipment	2	Jun 2019	В

ev	
	E.

NR/L3/ELP/00110	Maintenance of Electrification, Plant, Signalling and	Compliance	Replaces
	Telecommunications Equipment, Incorporating Asbestos	26/08/08	RT/E/WI/00110 Iss E1; May 04
	Materials or Components Issue 2; Jun 08		

This Work Instruction supplements existing maintenance instructions with asbestos related requirements for electrification, plant, signalling and telecommunications equipment incorporating asbestos materials or components to ensure compliance with current legislation.

Price: D (Contains NR/BS/LI/034)

NR/L3/ELP/3091	DC Conductor Rail Electrified Lines Working Instructions	Compliance	Replaces
	Issue 5; Sep 19	07/12/19	NR/L3/ELP/3091 Iss 4; Sep 18

This Level 3 standard comprises of a suite of main modules and supporting modules. These modules provide a consistent approach to working on the operational railway with d.c. conductor rail electrification, in relation to the dangers arising from working on, or near to exposed live parts. This standard sets out the requirements associated

Price: D Standard only; Complete, F See below for details of modules and individual pricing

NR/L3/ELP/3091/	Module	Issue	Issue Date	Price
01	General Requirements	1	Sep 2019	С
02	Assessing Electrical Risks When Working on or about the Operational Railway with Conductor Rail Electrification	1	Sep 2019	Α
03	Planning of Conductor Rail Isolations	1	Sep 2019	В
04	Disconnection, Securing, Testing and Short Circuiting Conductor Rail Isolations	1	Sep 2019	С
06	Electrical Safety Documentation	1	Sep 2019	В
07	Altering the Extent of a Conductor Rail Isolation	1	Sep 2019	В
08	Restoring the Conductor Rail Equipment	1	Sep 2019	Α
09	Emergency Switch Off and Rescue of Persons	1	Sep 2019	В
10	Temporary Isolations	1	Sep 2019	В
11	Machine Switch Out	1	Sep 2019	В
Supporting Modules	3			
A	List of Isolation Documents and Forms	1	Sep 2019	Α
С	Local Isolation Instructions	1	Sep 2019	В
D	Short Circuiting Conductor Rail Equipment	1	Sep 2019	Α
Е	Traction System Return and Bonding	1	Sep 2019	Α
F	Contact Details for Electrical Control Operators	1	Sep 2019	А
G	Introduction to DC Conductor Rail Systems	1	Sep 2019	Α
Н	Working on DC Track Feeder Cables and Equipment connected between the Track Circuit Breaker and the Conductor Rail	1	Sep 2019	В

NR/L3/ELP/21067	Instructions for Making out Issuing and Cancelling High	Compliance	Replaces
	Voltage Permits to Work, Sanctions for Test and Circuit State	03/12/11	NR/L3/ELP/21067 lss 4; Jun 11
	Certificates Issue 5; Dec 11		

This Level 3 Standard gives instructions for the making out, issuing and cancelling of Permits-to-Work, Sanctions-for-Test and Circuit State Certificates for work on high voltage equipment as detailed in Section 2. It forms part of a set of Network Rail Standards which govern safe working on or near all its electrical equipment, distribution systems and traction supply systems.

Price: D Includes Excel Content

NR/L3/ELP/22001	Procedure and Competence Requirements for Persons Undertaking Works in the Vicinity of High Voltage Cables	Compliance 26/08/08	Replaces
	Issue 1; Aug 08		

This standard is to confirm works undertaken in the vicinity of High Voltage cables are conducted in a manner which minimises risk to persons, cables and the environment.

NR/L3/ELP/25000 Electrical Safety Measures for Working on the Operational Compliance Replaces
Railway with Overhead Electrification (Trial Areas Only) 02/03/20 New at Issue 113
Issue 1; Sep 19

This modular standard provides a consistent approach to working on the operational railway with overhead electrification, in relation to the dangers arising from working on, or near to, exposed Live parts.

Price: E Standard only; Complete, G See below for details of modules and individual pricing

NR/L3/ELP/25000/	Module	Issue	Issue Date	Price
MOD01	General Requirements	1	Sep 2019	В
MOD02	Assessing Electrical Risk When Working On the Operational Railway with Overhead Electrification	1	Sep 2019	E
MOD03	Planning of Earthed Isolations	1	Sep 2019	С
MOD04	Disconnection, Securing, Testing and Earthing of Overhead Line Equipment	1	Sep 2019	D
MOD05	Site Control Measures to Establish the Electrical Safe System of Work	1	Sep 2019	С
MOD06	Electrical Safety Documentation	1	Sep 2019	С
MOD07	Altering the Extent of an Existing Earthed Isolation	1	Sep 2019	В
MOD08	Restoring the Overhead Line Equipment	1	Sep 2019	В
MOD09	Emergency Switch-Off and Arranging an Earthed Isolation at Short Notice	1	Sep 2019	С
Supporting Modules		<u>'</u>		
MODA	List of Electrical Safety Documents and Forms	1	Sep 2019	D
MODB	Outage Planning Process	1	Sep 2019	В
MODC	Local Earthed Isolations	1	Sep 2019	С
MODD	Earthing of the Overhead Line Equipment	1	Sep 2019	D
MODE	Traction Return System and Bonding	1	Sep 2019	С
MODF	Contact Details for Electrical Control Operators	1	Sep 2019	В
MODG	Introduction to Overhead Line Equipment	1	Sep 2019	В

NR/L3/ELP/27051	Working Instructions for DC Electrified Lines in the Liverpool	Compliance	Replaces
	Area - Manual Issue 6; Sep 19	03/01/20	NR/L3/ELP/27051 Iss 5; Dec 17

The purpose of this standard is to set:

- electrical safety requirements for persons working on or near to 3rd rail DC. electrified lines in the Liverpool area that will enable them carry out their duties without risk of danger from the conductor rail to themselves or other persons and
- · railway operating and safety requirements that apply specifically to the underground railway in the Liverpool area and
- · requirements for working of trains on the 3rd rail DC electrified lines and

Price: D Standard only; Complete, F Includes PowerPoint attachment See below for details of modules and individual pricing

NR/L3/ELP/27051/	Module	Issue	Issue Date	Price
01	General Instructions for Working On or Near Conductor Rail Equipment	2	Sep 2019	В
02	Isolation and Emergency Switch Off of Conductor Rails	2	Sep 2019	D
03	Working of Trains	2	Sep 2019	В
04	Additional Instructions in Respect of Mersey, Link and Loop Sections	2	Sep 2019	D
05	Fire and Dangerous Substances, Liquids etc.	2	Sep 2019	С

NR/L3/ELP/27052	Working Instructions for DC Electrified Lines on the Northern	Compliance	Replaces
	City Line Issue 5; Mar 20	06/06/20	NR/WI/ELP/27052 Iss 4; Jun 07

This document contains the working instructions for the dc electrified lines on the Northern City line.

Price: C Standard only; Complete, E See below for details of modules and individual pricing

NR/L3/ELP/27052/	Module	Issue	Issue Date	Price
01	Description of Electrification System	1	Mar 2020	В
02	General Instructions for Working On or Near Conductor Rail Equipment	1	Mar 2020	С
03	Isolation of Conductor Rails	1	Mar 2020	В
04	Working of Trains	1	Mar 2020	С
05	Engineering Work and Obstruction of the Line Within the Tunnel	1	Mar 2020	Α
06	Shut Down Arrangements	1	Mar 2020	В
07	Station Emergency Evacuation Instructions	1	Mar 2020	С

NR/L3/ELP/27077	Single to Three Phase Converter Installations Issue 3; Aug 08	Compliance	Replaces
		26/08/08	NR/MI/FI P/27077 Iss 2: Feb 06

This document describes the periodic maintenance requirements for all Single to Three Phase Converter installations associated with Signalling Supplies.

4.7 ELECTRICAL POWER ELP Level 3

NR/L3/ELP/27115	Arrangements for Isolation of the Conductor Rail for Pre-	Compliance	Replaces
	planned Possessions of the Line Issue 4; Sep 18	01/12/18	NR/L3/ELP/27115 Iss 3; Aug 08

These instructions specify the actions and documentation required for staff undertaking isolation in connection with possessions. These instructions supplement the requirements of the DC Electrified Lines Instructions, NR/L3/ELP/3091.

Price: C

NR/L3/ELP/27122	Loss of High Voltage Supply to, or the Tripping of, a High	Compliance	Replaces
	Voltage Circuit Breaker for no Known Reason in a Substation	26/08/08	NR/WI/ELP/27122 Iss 2; Apr 06
	Building Containing Metal Clad Switchgear With Bitumastic		
	Compound Filled Busbar Chambers Issue 3; Jun 08		

This instruction applies to switchgear operating at 11kV and above. If the High Voltage (HV) supply is lost or a HV circuit breaker operates for no known reason in a building equipped with metal clad switchgear with bitumastic compound filled busbar chambers and staff are present at that location, the following instructions shall be carried out. A list of substations where this instruction is applicable shall be produced within each territory and made available in the appropriate electrical control room instructions.

Price: B

NR/L3/ELP/27134	Reporting of Electric Track Equipment Defects Issue 3; Aug 08	Compliance	Replaces
			NR/WI/ELP/27134 Iss 2: Feb 06

This work instruction details the procedures to be adopted for reporting defects found during inspections of electric track equipment.

Price: B

NR/L3/ELP/27135	Recording Method for DC Safe Setting Calculations	Compliance	Replaces
	Issue 3; Jun 08	26/08/08	NR/WI/ELP/27135 Iss 2; Apr 06

This work instruction defines the responsibilities of the Area Electrification and Plant (E&P) Engineer for maintaining the up to date records of all previously calculated d.c. section "safe" settings and carrying out all future d.c. section "safe" setting calculations.

Price: B

NR/L3/ELP/27140	Application of Short Circuits for Conductor Rail Isolations	Compliance	Replaces
	Issue 4; Mar 19	02/03/19	NR/L3/ELP/27140 Iss 3; Sep 18

This Work Instruction specifies the actions necessary for the application of and removal of short circuits required for the protection of conductor rail isolations as required by:-

- the D.C. Electrified Lines Instructions (NR/L3/ELP/3091)
- the Liverpool Area DC Lines Operating Instructions (NR/L3/ELP/27051)

Price: C

NR/L3/ELP/27218	Preparation or Modification of Comprehensive Track Diagrams	Compliance	Replaces
	Issue 3; Aug 08	26/08/08	NR/SP/ELP/27218 Iss 2; Apr 06

This standard is to provide a basis for the preparation or modification of comprehensive track diagrams. It shall apply to all comprehensive track diagrams issued as from the date of this document. Each diagram completed to this standard shall be endorsed, "Drawn to NR/SP/ELP/27218". Any diagrams without this endorsement may contain dual standards for an interim period.

Price: C

NR/L3/ELP/27232 Work Instruction for Defect Reporting Issue 2; Aug 08	Compliance 26/08/08	Replaces NR/WI/ELP/27232 Iss 1; Dec 05
---	------------------------	---

This instruction details the procedure to be adopted for written reporting of defects found on:

- a) Substation plant, remote control and protection equipment using the standard defect report form TPS/P/155/1; and,
- b) HV and pilot/supervisory cables and associated equipment using a standard tick box report form TPS/P/154/1.

Price: B

NR/L3/ELP/27237	Overhead Line Work Instructions Issue 18; Mar 20	Compliance	Replaces
		07/03/20	NR/L3/ELP/27237 Iss 17; Dec 19

The OLE work instructions are provided to establish the approved methods for overhead line work.

Price: H

 NR/L3/ELP/27240
 Distribution Work Instructions
 Issue 9; Mar 20
 Compliance
 Replaces

 07/03/20
 NR/L3/ELP/27240 Iss 8; Mar 19

This document contains Distribution Work Instructions for use by competent persons to carry out maintenance and fault rectification activities.

Price: C Standard only; Complete, Phone See below for details of modules and individual pricing

NR/L3/ELP/27240/	Title	Issue	Issue Date	Price
NR/DIST INDEX	Distribution Equipment Work Instructions Index	9	Mar 2020	С
NR/DIST PERIODICITY	Distribution Equipment Maintenance Periodicity Matrix	5	Mar 2019	В
NR/DIST ABBREV.	Distribution Equipment Work Instruction Abbreviations	3	Mar 2020	А
Inspection and Mainten	ance of 25 kV Buildings		_	
NR/DIST C01	Inspection and Maintenance of 25 kV a.c. Switching Stations	4	Jun 2017	В
NR/DIST C01a	Inspection and Maintenance of WI GIS 25 kV a.c. Feeder Station and Track Sectioning Cabin Metal Buildings	3	Mar 2017	В
NR/DIST C01b	Instruction for Documents to be kept in Switching Station Buildings	3	Mar 2017	A
NR/DIST C01d	Inspection and Maintenance of GEC Alsthom Type Harmonic Filter Equipment	3	Mar 2017	А
NR/DIST C01e	Inspection of 25kV Rafts & Raft Compounds	2	Mar 2017	А
Inspection and Mainten	ance of HV Cables and Cable Routes			
NR/DIST C02	Maintenance of HV Feeder Cables and Cable Routes (Forming the Traction Distribution System)	4	Jun 2017	Α
Inspection and Mainten	ance of 25 KV a.c. Switchgear			
NR/DIST C03a	Maintenance of K11 25 kV a.c. Switchgear on A.C. Electrified Lines	3	Mar 2017	Α
NR/DIST C03b	Maintenance of GEC Type OX36 Vacuum Switchgear (Structure Mounted Outdoor Switchgear)	3	Mar 2017	Α
NR/DIST C03b(a)	Maintenance of 25kV GEC Type OX SF6 Insulated Vacuum Switchgear Incorporating Sequential Isolators and Associated Equipment	3	Mar 2017	В
NR/DIST C03c	Maintenance of ABB SACE ESA FLOUR SFE25 Structure Mounted Outdoor Switchgear	3	Mar 2017	Α
NR/DIST C03d	Maintenance of VCB Switchgear	5	Mar 2019	В
NR/DIST C03f	Maintenance of ABB FSKII Vacuum Switchgear (Structure Mounted Outdoor Switchgear)	1	Mar 2017	В
NR/DIST C03i	Maintenance of ABB ZX1.5R Switchgear	1	Mar 2016	А
NR/DIST C03j	Maintenance of Siemens ASG 25 Switchgear.	1	Mar 2017	Α
NR/DIST C03k	Maintenance of Siemens 8DA11 and 8DA12 Switchgear	1	Mar 2019	С
NR/DIST C03o	Maintenance of Hawker Siddeley VMAG25 Switchgear	2	Mar 2019	В
NR/DIST C03p	Maintenance of Areva CBR25 Structure Mounted Outdoor Switchgear	1	Jun 2017	Α
NR/DIST C03r	Routine Maintenance of Hawkgas 25 SMOS (Structure Mounted Outdoor Switchgear)	1	Jun 2017	Α
NR/DIST C03s	Routine Maintenance of Areva 25kV WI SF6 Switchgear	1	Jun 2017	В
NR/DIST C03t	Routine Maintenance of Balfour Beatty TAC1 25kV AIS Switchgear	1	Jun 2017	А
NR/DIST C03u	Routine maintenance of 25 kV GEC Type OX SF6 Insulated Vacuum Switchgear	2	Jun 2017	А
Inspection and Mainten	ance of Transformers	•		
NR/DIST C04a	Maintenance of Free Breathing and Sealed Booster Transformers	3	Mar 2017	А
NR/DIST C04b	Maintenance of Oil Filled Transformers Except Boosters	3	Mar 2017	Α
NR/DIST C04b(a)	Routine Maintenance of Oil Filled Transformers in ex AMEC Areas	2	Mar 2017	А
NR/DIST C04c	Instructions for Testing and Maintenance of Transformer and Switchgear Insulating Oil	4	Jun 2017	В
NR/DIST C04d	Routine Testing of Buchholz Relays	2	Mar 2017	Α
NR/DIST C04e	Routine Maintenance of Auxiliary Transformers	2	Mar 2017	Α
NR/DIST C04f	Inspection and maintenance of 25kV Isolating Transformer Return Current Isolating Switches	3	Mar 2017	А
Inspection and Mainten	ance of Battery Equipment			
NR/DIST C05a	Routine Maintenance of Batteries – Sealed and Top Up Type – and Associated Battery Charging Equipment	4	Mar 2019	В
NR/DIST C05d	Measurement of Battery Voltage and Impedance, using the BIDDLE C – BITE Battery Condition Tester	3	Mar 2017	А
NR/DIST C05h	Precautions to be Taken Before Disconnection of Substation Battery from Charger: Pre-War Construction Country Substations	2	Mar 2017	А
Inspection and Mainten	ance of LVAC Distribution Boards			
NR/DIST C06	Maintenance of LV AC Distribution Boards	3	Mar 2017	А
Inspection and Mainten	ance of Voltage Regulators			
NR/DIST C07a	Maintenance of Voltage Regulators And Regulating Transformers	3	Mar 2017	В

NR/L3/ELP/27240/	Title	Issue	Issue Date	Price
Inspection and Mainten	ance of SCADA Equipment	,		
NR/DIST C08a	Inspection and Maintenance of Transmitton and Foxboro SCADA Equipment	3	Mar 2017	Α
Inspection and Mainten	ance of Double Pole Disconnectors / Motorised Switches			
NR/DIST C09a	Inspection and Maintenance of South Wales Switchgear Type Rd100 Double Pole Disconnectors	3	Mar 2017	Α
NR/DIST C09b	Maintenance of Switchgear and Equipment (Bowthorpe) British Type S3M motorised switches	3	Mar 2017	В
NR/DIST C09c	Maintenance of Morris Line Equipment Motorised Switches	3	Mar 2017	A
Inspection and Mainten	ance of 25 KV Protection Relay Equipment	1		
NR/DIST C10a	Routine Inspection and Secondary Injection Testing of LFZP141 OPTIMHO Relay using the ORTS 50 test set when Installed with K11 Switchgear	3	Mar 2017	В
NR/DIST C10b	Routine Inspection and Secondary Injection Testing of YTG14 Relay using the ORTS 50 Test Set	3	Mar 2017	В
NR/DIST C10c	Routine Inspection and Secondary Injection Testing of YTG 14 Relay using ORTS 50 Test Set (West Coast Extension only)	3	Mar 2017	В
NR/DIST C10c(a)	Routine Inspection and Secondary Injection Testing of YTG 14 Relay on VCBs using ZFB Test Set	3	Mar 2017	С
NR/DIST C10d	Routine Inspection and Secondary Injection Testing of TFH Overload Relay	3	Mar 2017	A
NR/DIST C10d(a)	Routine Inspection and Secondary Injection Testing of TFH Overload Relay on OCBs	3	Mar 2017	A
NR/DIST C10e	Routine Inspection and Secondary Injection Testing of SA2 Thermal Relay (K11 25 kV only)	3	Mar 2017	Α
NR/DIST C10f(a)	Routine Inspection and Secondary Injection Testing of SA2 Thermal Relay using ORTS 50 Test Set	3	Mar 2017	Α
NR/DIST C10f(b)	Routine Inspection and Secondary Injection Testing of SA2 Thermal Relay using ORTS 100 Test Set	3	Mar 2017	Α
NR/DIST C10g(a)	Routine Inspection and Secondary Injection Testing of CAG19 Relay using ORTS 50 Test Set	3	Mar 2017	Α
NR/DIST C10g(c)	Routine Inspection and Secondary Injection Testing of CAG19 Instantaneous Overcurrent and Earth Fault Relays on VCBs using ZFB Test Set	3	Mar 2017	A
NR/DIST C10h	Routine Inspection and Secondary Injection Testing of FGL Instantaneous Attracted Armature Relay	3	Mar 2017	Α
NR/DIST C10h(a)	Routine Inspection And Secondary Injection Testing of FGL Instantaneous Attracted Armature Relay on OCBs	3	Mar 2017	А
NR/DIST C10j	Routine Inspection and Secondary Injection Testing of DZA and ZFE Protection Relay	3	Mar 2017	С
NR/DIST C10j(a)	Method of Applying Zone Reach and Timer Settings to DZA and AKE Protection Relays using BR DZ Test Set	3	Mar 2017	В
NR/DIST C10j(b)	Method of Applying Zone Reach and Timer Settings to DZA and AKE Protection Relays on OCBs	3	Mar 2017	С
NR/DIST C10k	Routine Inspection and Secondary Injection Testing of K11 Switchgear LFZP 141 OPTIMHO Relay using the ORTS 100 Test Set	3	Mar 2017	А
NR/DIST C10I	Routine Inspection and Secondary Injection Testing of PBO Overcurrent Relays at Cargo Sub-station Carlisle using the ORTS 100 Test Set	3	Mar 2017	A
NR/DIST C10m(a)	Routine Inspection and Secondary Injection Testing of LFZP 141 Optimho Relay using ORTS 50 Test Set (For K11 Locations Refer to NR/DIST C10a)	3	Mar 2017	А
NR/DIST C10m(b)	Routine Inspection and Secondary Injection Testing of LFZP 141 Optimho Relay using ORTS 100 Test Set (WCML WI GIS Locations Refer to NR/DIST C10n)	3	Mar 2017	А
NR/DIST C10n	Routine Inspection and Secondary Injection Testing of LFZP 141 Optimho Relay at WI GIS Switchgear Sites using ORTS 100 Test Set	3	Mar 2017	А
NR/DIST C10p	Maintenance of Micom P521 Protection Relay	1	Mar 2019	Α
NR/DIST C10q	Maintenance of Micom P438 Protection Relay	1	Mar 2019	Α
NR/DIST C10r	Maintenance of Micom P921 Protection Relay	1	Mar 2019	А
NR/DIST C11	Routine Inspection and secondary Injection Testing of CDG and HO4 Protection Relays	3	Mar 2017	В
NR/DIST C12	Secondary Injection Testing of PBO2 Relays using the ORTS 100 Test Set	3	Mar 2017	Α
NR/DIST C13	Maintenance of Micom P120 Protection Relay	1	Mar 2019	Α
NR/DIST C14	Maintenance of Micom P142 Protection Relay	4	Mar 2019	Α
Isolation and Earthing of	of 25 kV Switchgear			
NR/DIST C16a	Isolation and Earthing of 25 kV WI SF6 Switchgear	3	Mar 2017	В
NR/DIST C16b	The Isolation and Earthing of 25kV a.c. Switchgear Manufactured by Messrs Switchgear and Cowans Type K11 and Cable Connections Thereto	3	Mar 2017	С
NR/DIST C16c	Isolation and Earthing of 25 kV Switching Stations Incorporating Vacuum Circuit Breakers	4	Mar 2019	С
NR/DIST C16d	Isolation and Earthing of 25 kV Feeder Stations with Harmonic Filters and Vacuum Circuit Breakers	4	Mar 2019	С
NR/DIST C16e	Isolating and Earthing Structure Mounted Outdoor Switchgear (SMOS) locations (where working instructions for 25 kV electrified lines NR/SP/ELP/29987 apply)	3	Mar 2017	В
NR/DIST C16f	Isolation and Earthing of SMOS Location not Adjacent to Overhead Line Equipment, using NR/SP/ELP/21067	3	Mar 2017	А

NR/L3/ELP/27240/	Title	Issue	Issue Date	Price
NR/DIST C16g	Isolation and Earthing for Feeder Switch Maintenance for A.C. Electrified Lines	3	Mar 2017	Α
NR/DIST C16h	Isolation and Earthing at Hackney Downs No 2 Track Sectioning Cabin	4	Mar 2019	В
NR/DIST C16i	Isolation and Earthing at Incline Track Sectioning Cabin	4	Mar 2019	В
NR/DIST C16j	Isolation and Earthing at York Way Track Sectioning Cabin	4	Mar 2019	В
NR/DIST C16k	Isolation and Earthing of Isolation Transformers at Dollands Moor	3	Mar 2017	Α
NR/DIST C16I	Isolation and Earthing for Isolating Transformer, Associated Cables and Equipment at West London Junction, Mitre Bridge Junction and Scrubbs Lane	3	Mar 2017	В
NR/DIST C16m	Isolation and Earthing at Old Oak Common Feeder Station No 1 Including Cables to North Pole Depot and Interconnector Cables to Old Oak Common Feeder Station No 2 and Acton Lane and their Isolators	3	Mar 2017	С
NR/DIST C16n	Isolation and Earthing at DraytonPark A & B Track Sectioning Cabin	4	Mar 2019	В
NR/DIST C16p	Isolation and Earthing of 25 kV Siemens 8DA GIS Switchgear	1	Mar 2019	С
NR/DIST C16q	Isolation and Earthing of 25 kV ABB ZX1.5R GIS Switchgear	1	Mar 2017	С
NR/DIST C16r	Isolation & Earthing of Siemens ASG25 Air Insulated Vacuum Switchgear	1	Mar 2019	С
NR/DIST C16s	Isolation and Earthing of Balfour Beatty TAC1 25kV AIS Switchgear at Paisley TSC	1	Jun 2017	Α
NR/DIST C16t	Isolation and Earthing of Autotransformer Feeder Cables installed as part of the Autotransformer System between Welwyn B ATFS and Hitchin SATS	1	Mar 2019	А
Isolation and Earthing	of HV equipment			
NR/DIST C17a	Northern City line: Isolation of 11 kV Switchgear, HV Cables and Associated Equipment	3	Mar 2017	D
NR/DIST C17b	Electrification: use of ASEA Raft Isolation and Earthing Instructions	2	Mar 2017	Α
Condition Assessmen	ts	ļ		
NR/DIST C19a	Condition Assessment for 25 kV Distribution Assets	2	Mar 2017	В
NR/DIST C19b	Condition Assessment for HV & DC Distribution Assets	2	Mar 2017	С
	nance of DC Traction Buildings and Raft Equipment		1	
NR/DIST C20a	Routine Inspection and Maintenance of Substations and Associated Buildings on DC Electrified Lines	3	Jun 2017	Α
NR/DIST C20d	Routine Examination of Outdoor Raft Reinforced Concrete Structures	2	Mar 2017	A
NR/DIST C20d(a)	Routine Maintenance of Outdoor Raft Equipment	2	Mar 2017	A
	nance of HV Feeders (including oil filled)	-	Wai 2011	
NR/DIST C21a	Routine Maintenance and Testing Instructions for the Type 78 Low Oil Pressure Indicator Panel	2	Mar 2017	Α
Testing Procedures	Todaine Maintenance and Testing Institutions for the Type To Low On Tressure Indicator Fanci		Wai 2017	
NR/DIST C22a	Draceure Testine Dracedure	2	Mar 2017	
NR/DIST C22b	Pressure Testing Procedure Instruction for Vacuum Interrupter Pressure Test for Equipment used on 11kv VCB'S (GEC Type VMX, MXS, Brush Type FV and W&B Type CV)	2	Mar 2017 Mar 2017	B A
Increation and Mainte				
•	nance of HV 3 Phase Switchgear		M 0047	
NR/DIST C22c	Routine Maintenance of 33kv Oil Circuit Breaker GEC Type JB424 form WM3.	2	Mar 2017	A
NR/DIST C22c(a)	Routine Inspection of the Top Cap Assembly on JB424 OCB Bushings	2	Mar 2017	В
NR/DIST C22d	Routine Maintenance of 33kV, 750MVA Metalclad Switchgear GEC Type KC	2	Mar 2017	B .
NR/DIST C22e	Routine Maintenance of 33kV Switchgear – Switchgear & Cowan Type K4	2	Mar 2017	A
NR/DIST C22f	Routine Maintenance of 33kV SF6 Switchgear – South Wales Switchgear Type HAWKGAS 36	2	Mar 2017	A
NR/DIST C22g	Routine Maintenance of 11kV Switchgear – Whipp & Bourne Type CV	2	Mar 2017	A
NR/DIST C22h	Routine Maintenance of 11kV Switchgear – GEC Type KA	2	Mar 2017	A
NR/DIST C22k	Routine Maintenance of 11kV Switchgear Long and Crawford Ltd Type WPD-2 Mark I	2	Mar 2017	A
NR/DIST C22m	Routine Maintenance of 11kV Oil Circuit Breaker South Wales Switchgear Type C4X	2	Mar 2017	Α
NR/DIST C22n	Instruction for the Routine Maintenance of a Calor EMAG 33kV SF6 – Insulated Vacuum Interrupter Circuit Breaker Type ZV2.	2	Mar 2017	A
NR/DIST C22p	Routine Maintenance of ABB. 11kV AND 22kV SF6 Circuit Breakers Type "SAFESIX" and Associated Equipment within the Circuit Breaker Cubicle	2	Mar 2017	A
NR/DIST C22s	Routine Maintenance of Weatherproof Metal Enclosed SF6 Ring Main Unit Ringmaster 2, Yorkshire Switchgear Ltd.	2	Mar 2017	A
NR/DIST C22t	Routine Maintenance of 33 kV Switchgear – Reyrolle Type L800T	2	Mar 2017	Α
NR/DIST C22u	Routine Inspection, Examination and Overhaul of GEC Type VMX Switchgear	2	Mar 2017	A
NR/DIST C22v	Routine Maintenance of ABB ZX0 11 kV Gas Insulated Switchgear	1	Mar 2017	A
NR/DIST C22w	Maintenance of Schneider VISAX 12 kV and 24 kV Switchgear	1	Mar 2019	В

NR/L3/ELP/27240/	Title	Issue	Issue Date	Price
NR/DIST C22x	Routine Maintenance of ABB ZX1.1 and ZX1.2 Gas Insulated Switchgear	1	Mar 2017	А
NR/DIST C22y	Routine Maintenance of Areva WSA 33 kV Gas Insulated Switchgear	1	Mar 2017	А
NR/DIST C22z	Maintenance of Eclipse 12 kV Metalclad Vacuum Switchgear	1	Mar 2019	В
Testing of Protection	Relay Equipment (DC Electrification)			
NR/DIST C23a	Routine Testing of Reyrolle Solkor 'A' Feeder Protection Relay	2	Mar 2017	В
NR/DIST C23b	Routine Testing of Reyrolle Solkor 'B' Feeder Protection Relay	2	Mar 2017	В
NR/DIST C23c	Routine testing of GEC MIDOS Type MVAJ13 Tripping and Control Relay	2	Mar 2017	А
NR/DIST C23d	Routine Testing of GEC MIDOS Type MBC1 Translay 'S' Differential Feeder Protection Relays with GEC MIDOS Type MRTP01 Pilot Supervision Relays and Type MRTP02 Injection Filters.	2	Mar 2017	С
NR/DIST C23e	Instruction for Routine Inspection and Secondary Injection Testing of F.G.L. – Instantaneous Attracted Armature Relay	2	Mar 2017	А
NR/DIST C23f	Routine Testing of GEC MIDOS Type MCGG41 Protection Relay	2	Mar 2017	В
NR/DIST C23g	Routine Testing of GEC MIDOS Type MCGG11 Protection Relay	2	Mar 2017	В
Routine Maintenance	of Rectifier Equipment			
NR/DIST C24a	Traction Power Supply Silicon Rectifiers.	2	Mar 2017	А
NR/DIST C24b	Traction Rectifier Diode Test Procedure	2	Mar 2017	А
Routine Maintenance	and Testing of DC Switchgear		1	
NR/DIST C25a	Routine Maintenance of DC High Speed Circuit Breaker – GEC Type 831 Forms A & E	2	Mar 2017	В
NR/DIST C25b	Routine Maintenance of DC High Speed Circuit Breaker BTH/AEI Type RJR 721 Form A1, A2, A3 and E.	2	Mar 2017	В
NR/DIST C25c	Routine Maintenance DC, High Speed Circuit Breaker Bertram Thomas, Type HSE.	2	Mar 2017	Α
NR/DIST C25d	Routine Maintenance of DC HSCB Whipp & Bourne Type MM74	2	Mar 2017	В
NR/DIST C25e	Instruction for Changing the Main Pull Off Springs on a Whipp & Bourne MM 74 High Speed DC Circuit Breaker	2	Mar 2017	А
NR/DIST C25f	Routine Maintenance of D.C. High Speed Circuit Breaker – GEC Types - RJR 530 Form H, J, K, and L,: RJR 721 Form K and M, : RJR 561 Form C	2	Mar 2017	А
NR/DIST C25g	Routine Maintenance of GEC RJR 526C D.C. Rectifier High Speed Circuit Breaker	2	Mar 2017	Α
NR/DIST C25h	Routine Maintenance of DC High Speed Circuit Breaker Secheron UR36 ED 71S & UR40 ED 71S	2	Mar 2017	А
NR/DIST C25k	Procedure for Replacement and Setting of Kinetrol Dampers Fitted to RJR High Speed Circuit Breakers.	2	Mar 2017	В
NR/DIST C25m	RJR HSCB's: - Drop Out Current Adjustment when Changing a Holding Coil.	2	Mar 2017	А
NR/DIST C25n	Routine Maintenance of Whipp & Bourne Wall Mounted 200 amp (Shed) Circuit Breaker (Merseyrail)	2	Mar 2017	А
NR/DIST C25p	Routine Maintenance of GEC Wall Mounted (Shed) Circuit Breaker	2	Mar 2017	А
NR/DIST C25r	Routine Maintenance of DC High Speed Circuit Breakers Bertram Thomas Type HSE Installed at West End Lane and Bushley Substations	2	Mar 2017	А
NR/DIST C25s	Routine Maintenance of 750V DC Tecnivel Contactor Panels and Associated Equipment Installed in Traction and Rolling Stock Depots	2	Mar 2017	А
NR/DIST C25t	Routine Maintenance of 750V DC Disconnect Switches	2	Mar 2017	А
NR/DIST C25u	Routine Maintenance of Controlled Track Isolators.	2	Mar 2017	А
NR/DIST C25v	Routine Maintenance of GE Rapid High Speed DC Circuit Breaker Assembly (as Fitted in Siemens DSG and Balfour Beatty DC Switchgear)	1	Mar 2017	A
NR/DIST C25x	Routine Maintenance of Hawker Siddeley Lightning NDC Switchgear	1	Mar 2017	А
NR/DIST C25y	Routine Maintenance of d.c. Negative Short Circuiting Device 4kA Hawker Siddeley Switchgear NDC Type Bonding Switch	1	Mar 2017	А
NR/DIST C25z	Routine Maintenance of d.c. Negative Short Circuiting Device 2.5kA LC Switchgear Type 8800488	1	Mar 2017	А
NR/DIST C26a	Instruction for Measurement and Adjustment of Drop- out Current for Whipp and Bourne Type MM74 HSCB Falling Voltage Unit	2	Mar 2017	A
NR/DIST C26a(a)	Temporary Instruction for Testing Whipp & Bourne MM74 Circuit Breakers	2	Mar 2017	А
NR/DIST C26b	Measurement and Adjustment of "drop out" Current for Bertram Thomas, Type HSE, High Speed Circuit Breakers	2	Mar 2017	A
NR/DIST C26c	Measurement and Adjustment of "drop out" Current for Bertram Thomas, Type HSL, High Speed Circuit Breakers	2	Mar 2017	В
NR/DIST C26d	Measurement and Adjustment of "drop out" Current for BTH/AEI, Type RLR 151 Form A High Speed Circuit Breaker	2	Mar 2017	В
NR/DIST C26e	Measurement and Adjustment of "drop-out" Current for GEC Type RJR High Speed Circuit Breakers	2	Mar 2017	В

NR/L3/ELP/27240/	Title	Issue	Issue Date	Price
NR/DIST C26f	Testing and Examination of PCU-P 6006 Protection and Control Units fitted to Scheron High Speed Circuit Breakers	2	Mar 2017	В
NR/DIST C26g	Routine Testing of DC Frame Leakage Protection	2	Mar 2017	А
NR/DIST C26h	Routine Testing of Track Circuit Protection Unit	2	Mar 2017	А
NR/DIST C26j	T.C.R. Monitor/Trip Relays and Associated Low Voltage Alarm Setting up Procedures.	2	Mar 2017	Α
Conductor Rail Heating	g Control Panels			
NR/DIST C27a	Maintenance of Eltherm Conductor Rail Heating Control Cabinets	1	Mar 2017	Α
NR/DIST C27b	Maintenance of LCS Conductor Rail Heating Switch Panels	1	Mar 2017	В
Routine Inpsection and	Festing of Earth Electrodes / Mats / VLDs / Spark Gaps			
NR/DIST C28a	Routine Inspection and Testing of Earth Electrodes / Earth Mats at Substations and Other Supply Points.	2	Mar 2017	В
NR/DIST C28b	Maintenance of Non Linear Resistor Modules & Spark Gap (Soule) Devices	1	Mar 2017	Α
Inspection and Testing	of HV Tools and Equipment			
NR/DIST C29a	Inspection and testing of Glass-Fibre Earthing Pole used on 33kv Outdoor Raft Systems	2	Mar 2017	А
NR/DIST C29b	Testing instruction for Edgcumbe Instruments 15kV High Voltage Indicator Type F0356A and Proving Unit Type F0300A	2	Mar 2017	А
NR/DIST C29c	Examination of Edgcumbe Instruments Live Line Tester F0257B, Phasing Rods F0259B, and Proving Unit FOP01B/2 for use on 33kV AC Systems	2	Mar 2017	В
NR/DIST C29d	Maintenance and care of Edgecumbe Instruments 33kV Live Line Tester Type FO257B and Proving Unit Type FOPO1B/2	2	Mar 2017	А
NR/DIST C29e	Routine Maintenance of Portable Earthing Equipment – P&B Type for Outdoor High Voltage Equipment	2	Mar 2017	A
Miscellaneous				
NR/DIST C30a	Instruction for the Jointing Procedures of Aluminium, Copper or Plated Copper in any Combination Except Aluminium to Copper.	2	Mar 2017	А
NR/DIST C30b	Instruction for the Installation or Modification of Interconnection Wiring for Distribution Equipment	2	Mar 2017	А
NR/DIST C30c	Recovery of Traction Distribution Equipment Following Catastrophic Failure	1	Mar 2017	Α
NR/DIST C31	Reserved			
Traction Distribution E	quipment (on Trial)			
NR/DIST C32a	Routine Maintenance of d.c. Circuit Main Short Device LCS Switchgear CTDSCS [TFS] Type Control Track Disconnector Short-Circuit Switch	3	Mar 2020	С
25 kV Distribution Equ	pment			
NR/DIST C33a	Maintenance of Western Route 25kV Distribution Equipment	2	Mar 2019	А
NR/DIST C33b	Maintenance of Autotransformers	2	Mar 2019	А
NR/DIST C33c	Maintenance of 25kV autotransformer SMOS substation Auxiliary Equipment Enclosure (AEE) Buildings and Substation Compounds	2	Mar 2019	В
NR/DIST C33d	Maintenance of AquaSentry Bund Pump	2	Mar 2019	А
NR/DIST C33e	Maintenance of LV Isolating Transformers	2	Mar 2019	Α
NR/DIST C33f	Isolation and Earthing of Western Route (not Crossrail) SMOS Light Equipment not Adjacent to Overhead Line Equipment, using NR/SP/ELP/21067	2	Mar 2019	А
NR/DIST C33h	Maintenance of 25kV Track-side Driescher Motor Operated Switch (MOS) and Circuit Main Earth (CME)	2	Mar 2019	С
NR/DIST C33j	Maintenance of ABB SMOS Light 25kV Switchgear Pallets and Busbars	1	Mar 2019	D
NR/DIST C33k	Maintenance of TSS Control Cabinet	1	Mar 2019	Α

NR/L3/ELP/27241	Fixed Plant Work Instructions Issue 4; Sep 11	Compliance	Replaces
		03/09/2011	NR/L3/ELP/27241 Iss 3; Aug 08

This specification details the particular actions to be undertaken during maintenance activities performed on Network Rail's fixed plant equipment.

Price: C Standard only; Complete, F (Contains NR/BS/LI/258)

See below for details of modules and individual pricing

Ref	Title	Issue	Issue Date	Price
NR/FP A002	Exam Codes	4	Sep 2011	Α
NR/FP C001	Points Heating - Electric	4	Sep 2011	В
NR/FP C005	Condition of Points Heating - Electric	4	Sep 2011	Α
NR/FP C020	Signalling Principal Supply Point Switchgear and Control Gear	4	Sep 2011	В
NR/FP C021A	Bender IRDH265 (RS2) Readings & Test Instructions	4	Sep 2011	Α

Ref	Title	Issue	Issue Date	Price
NR/FP C022A	Portable Insulation Monitoring Tester – Operating Instructions	4	Sep 2011	Α
NR/FP C040	Fixed Standby Diesel Generators	4	Sep 2011	В
NR/FP C060	Uninterruptible Power Supplies (10 kVA & above)	4	Sep 2011	В
NR/FP C100	Functional Supply Points (FSPs)	4	Sep 2011	Α
NR/FP C101	SIGNET Automatic Recloser	4	Sep 2011	Α
NR/FP C140	Non-Traction High Voltage Apparatus & Substations/Compounds	4	Sep 2011	В
NR/FP C180	Electricity Supply Points, Distribution Cabinets Switchboards & Associated Cables Except Signalling Supplies	4	Sep 2011	В
NR/FP C181	Periodic Inspection & Testing of Fixed 'Low Voltage' Electrical Installations	4	Sep 2011	Α
NR/FP C200	Banavie Moving Bridge	4	Sep 2011	Α
NR/FP C202	Goole Moving Bridge	4	Sep 2011	D
NR/FP C203	Selby Moving Bridge	4	Sep 2011	D
NR/FP C204	Hull River Moving Bridge	4	Sep 2011	D
NR/FP C205	Keadby Moving Bridge	4	Sep 2011	С
NR/FP C220	External Fixed Lighting Installations	4	Sep 2011	Α
NR/FP C221	Internal Fixed Lighting Installations	4	Sep 2011	Α
NR/FP C270	Maintenance of Pumping Equipment	4	Sep 2011	Α
NR/FP C300	Unmanned Lineside Building Services	4	Sep 2011	Α
NR/FP C400	Maintenance of Electrical Installation & Transducer Connections for WheelChex Installations	4	Sep 2011	В
NR/FP C400/F001	WheelChex Electrical Testing Results	1	Sep 2011	Α
NR/FP C400/F002	WheelChex Electrical Inspection Record	1	Sep 2011	Α
NR/FP C500	Shore Supplies	4	Sep 2011	Α

NR/L3/ELP/27250	Conductor Rail Equipment Working Instructions	Compliance	Replaces
	Issue 4; Dec 18	02/03/2019	NR/L3/ELP/27250 Iss 3; Mar 18
			NR/L3/ELP/27424 Iss 1; Mar 18

This standard holds the index for the conductor rail work instructions modules which control a range of risks to staff, equipment and trains associated with working on conductor rail equipment.

Price: G

NR/L3/ELP/27404	Management of Request for Extended DC Feeding	Compliance	Replaces
	Arrangements Issue 1; Dec 09	05/06/10	New at Issue 74

The purpose of this procedure is to define the method to be followed on receipt of a request for extended d.c. feeding.

Price: B

NR/L3/ELP/27406	Engineering Deliverable Requirements for Electrical Power	Compliance	Replaces
	Asset Design Issue 2; Dec 11	03/03/12	NR/L3/ELP/27406 lss 1; Jun 11

The purpose of this specification is to provide the requirements for the engineering deliverables required to support the stages of assurance defined in NR/L2/ELP/27311

Price: C Standard only; Complete, E See below for details of modules and individual pricing

NR/L3/ELP/27406/	Tiitle	Issue	Date	Price
MOD A	Generic Requirements	2	Dec 2011	Α
MOD B	Contact Systems – OLE	2	Dec 2011	Α
MOD C	Contact Systems – Conductor Rail	1	Dec 2011	Α
MOD D	SCADA	1	Dec 2011	Α
MOD E	Signalling Power Supplies	1	Dec 2011	В
MOD F	Points Heating	1	Dec 2011	В
MOD G	Lighting	1	Dec 2011	Α
MOD H	AC Networks (25kV AC)	1	Dec 2011	Α
MOD I	Protection (25kV AC)	1	Dec 2011	Α
MOD J	DC Networks (DC and 3 Phase)	1	Dec 2011	Α
MOD K	Protection (DC and 3 Phase)	1	Dec 2011	Α
MOD L	AC/DC Traction Power Supply Interfaces	1	Dec 2011	Α

NR/L3/ELP/29987	Working on or About 25kV AC Electrified Lines	Compliance	Replaces
	Issue 5; Dec 18	01/06/19	NR/SP/ELP/29987 Iss 4; Sep 15

This modular standard will produce a consistent approach to working on or about 25 kV electrified lines in relation to the dangers arising from proximity to live equipment. This overarching standard for the modules will provide an introduction to the suite of modules and produce consistent use of terminology in the application of the standard.

Price: E Standard only; Complete, G (Contains NR/BS/LI/419) See below for details of modules and individual pricing

NR/L3/ELP/29987/	Tiitle	Issue	Issue Date	Price
1	General Requirements (Contains NR/BS/LI/419)	5	01/12/2018	D
2	Assessment of Electrical Risks	5	01/12/2018	В
3	Management of Electrical Risks	5	01/12/2018	С
4	Maintaining the Integrity and Safe Operation of 25 kV A.C. Electrified Lines (Contains NR/BS/LI/419)	5	01/12/2018	С
5	Particular Actions to be Taken by the Infrastructure Maintainer	5	01/12/2018	В
6	Planning of Isolations	5	01/12/2018	С
7	Isolation and Earthing of Overhead Line Equipment (Contains NR/BS/LI/419)	5	01/12/2018	E
8	Local Isolation and Earthing of Overhead Line Equipment	5	01/12/2018	В
9	Isolation and Earthing when Constructing or Dismantling Overhead Line Equipment	5	01/12/2018	Α
10	Use of Voltage Testing Devices, Portable Earthing Equipment and Temporary Continuity Jumpers	5	01/12/2018	В
11	Working On Overhead Line Equipment	5	01/12/2018	С
12	Management of Local Isolation Instructions for Overhead Line Equipment	5	01/12/2018	С
Х	Securing of points of disconnection for earthed isolations on new electrification infrastructure	2	01/12/2018	D
Υ	Isolation and Earthing of Sheffield Tram Train D.C. Overhead Electrified Lines.	2	01/12/2018	С

Work Instructions

NR/WI/ELP/27096 Work Instruction for Production of Mean and Peak Current Profiles for 25kV AC Electrification Issue 2; Dec 05 RT/E/S/27096 Iss 1; Dec 04

This instruction sets out the methods followed when producing mean and peak current profiles for the 25 kV ac, 50 Hz overhead line electrification system.

Price: C

NR/WI/ELP/27114 Work Instruction for Carrying out Testing on all Electrified Lines Issue 2; Dec 05 Replaces
RT/E/WI/27114 Iss 1; Dec 04

This instruction sets out the requirements for carrying out testing of electrification systems and equipment.

Price: B

NR/WI/ELP/27116 Standard for Replacement Components to be Used on Electrification Equipment Issue 2; Apr 06 RT/E/WI/27116 Iss 1; Dec 04

This instruction defines the requirements of replacement components to be used on electrification equipment.

Price: B

NR/WI/ELP/27127 Work Instruction for Network Rail/Euro Tunnel Electrical Interface at Folkestone Operating and Maintenance Procedures Issue 2; Dec 05 RT/E/WI/27127 Iss 1; Dec 04

This instruction sets out the electrical operating and maintenance procedures for work on the overhead catenary system, permanent way and distribution equipment at the interface between Network Rail and Eurotunnel at Folkestone.

Price: C

NR/WI/ELP/27171 Issue, Storage, Routine Inspection and Testing of Rubber Gloves
Issue 2; Apr 06 Replaces
RT/E/WI/27171 Iss 1; Dec 04

This work instruction covers the issue, storage, inspection and testing of all rubber insulating gloves used for electrical purposes.

Price: C

NR/WI/ELP/27173 Application of a BR Standard Short Circuiting Bar in an Emergency Issue 2; Apr 06 Replaces RT/E/WI/27173 Iss 1; Dec 04

This work instruction gives details of the short circuiting bars provided for use in an emergency to isolate the current to the dc third rail system, also the DC fourth rail systems between Richmond and Gunnersbury or Wimbledon and East Putney, in certain defined circumstances.

Guidance

NR/WI/ELP/27231 Work Instruction for the Operation of 11kV Supplies at Slade Green Depot, Replaces

Ashford IECC and Victoria Station Issue 1; Dec 05

This instruction covers the working arrangements for the above named sites and should be read in conjunction with the appropriate drawings.

Price: C

RT/E/WI/00112 Isolation and Earthing Instructions for Cauldwell Depot TSC Issue E1; Sept 04 Replaces

These instructions apply specifically to Cauldwell Depot TSC for the isolation and earthing of Cauldwell Depot TSC complete including interconnector cable BE/CL and outgoing feeder cable CL/635.

Price: C

RT/E/WI/27130 Local Operation Instruction – Weymouth Station Alternative Track Feeding Replaces

Arrangements Issue 1; Dec 04

TPS/O/805

Former BRB standard, migrated to Network Rail template, December 04

Price: C

Guidance Notes (including Codes of Practice)

NR/GN/ELP/00004 AC Electrified Lines Earthing and Bonding Issue 2; Apr 06 Replaces

RT/E/G/00004 Iss 1; Aug 00

This guidance note is intended to help explain Network Rail's requirements for earthing and bonding when installing plant and equipment on 25kV ac electrified lines.

Price: B

NR/GN/ELP/00011 Guidance Note for Uninterruptible Power Supply (UPS) Equipment Replaces

RT/E/G/00011 Iss 2; Aug 02

These guidance notes are intended to advise Network Rail staff about the principal considerations regarding the application of Uninterruptible Power Supplies (UPS) for railway infrastructure. This document is aimed at UPS systems with a rating of 20kVA upwards for signalling installations however much of the guidance is applicable to smaller units and other installations.

Price: D

NR/GN/ELP/00015 Guidance Note for Signalling Power Supply Design Issue 4; Feb 07 Replaces

NR/GN/ELP/00015 Iss 3; Oct 05

This guidance note provides advice to Network Rail engineers, principal contractors and designers about the process required to design a signalling power supply for railway Infrastructure. The principles contained within this guide should be applied to any signalling supply installation.

Price: E

NR/GN/ELP/24015 Guidance for the Technical Management of Booster Transformer Outages Replaces RT/E/G/24015 Iss 1; Feb 02

Issue 2: Dec 05

These guidance notes support the Network Rail Company procedure for managing the outages of booster transformers on 25kV ac 50 Hz electrified lines and assist the Zone Electrification and Plant Engineer in assessing the actions required to be taken in the event of booster transformer outage(s).

Price: C

NR/GN/ELP/27006 Calculation of Protection Settings for DC Track Feeders Issue 2; Apr 06 Replaces

RT/E/C/27006 Iss 1; Oct 98

This document sets out approved procedures and data for the calculation of protection settings for track feeders on dc electrified routes. It is designed to present best available practice in order to meet the requirements of Network Rail Business Process Standard RT/E/S/21051.

Price: F

NR/GN/ELP/27019 Design and Installation of Composite Aluminium/stainless Steel Conductor Replaces

Rail and Associated Equipment on DC Electrified Lines Issue 2; Apr 06 RT/E/C/27019 Iss 1; Mar 98

This guidance note states the best practice for the design, manufacture, installation and testing of aluminium/stainless steel composite conductor rail and associated equipment on Network Rail dc electrified lines. This document is to be read in conjunction with the electric track equipment drawings and NR/SP/ELP/21104 'Design and installation of electric track equipment for dc electrified lines'.

Price: D

4.7 ELECTRICAL POWER Guidance

NR/GN/ELP/27020 Design and Installation of Steel Conductor Rail and Associated Equipment for Replaces

DC Electrified Lines Issue 2; Apr 06 RT/E/C/27020 Iss 1; Mar 98

This guidance note states the best practice for the design and installation of steel conductor rail and associated electric track equipment on Network Rail dc electrified lines including those which are designated 'standard current' and 'high current' This document is to be read in conjunction with the electric track equipment drawings and NR/SP/ELP/21104 'Design and installation of electric track equipment for dc electrified lines'.

Price: D (Contains NR/BS/LI/091)

NR/GN/ELP/27022 Design and Installation of Negative Bonding and Associated Equipment on DC Replaces

RT/E/C/27022 Iss 1 Mar 98 Electrified Lines Issue 2; Apr 06

This specification states the best practice for the design, manufacture, installation and testing of negative bonding and associated equipment on Network Rail dc electrified lines including those which are designated 'standard current' and those designated 'high current'. This document is to be read in conjunction with the electric track equipment drawings and NR/SP/ELP/21104 'Design and installation of electric track equipment for dc electrified lines

Price: C

NR/GN/ELP/27036 Guidance for Electric Cable Installations Associated With Plant and Machinery Replaces

> in B.R. Underground and Other Specified Locations Issue 2; Dec 05 RT/E/C/27036 Iss 1; Dec 04

The objective of this document is to give guidance to plant and machinery and BES engineers who are responsible for the design and installation of cable systems in BR underground and other specified locations.

NR/GN/ELP/27043 Protection Standards and Methods of Calculation for 25kV AC Electrified Lines

Issue 2; Feb 06 RT/E/C/27043 Iss 1; Dec 04

RT/E/C/27043 has been re-issued as a SAF3 Business Process Document NR/GN/ELP/27043.

Price: D

NR/GN/FI P/27138 DC Electrified Track, Electrical Protection Arrangements for Work on or Near Replaces Conductor Rails Issue 2; Feb 06 RT/E/WI/27138 Iss 1; Dec 04

RT/E/WI/27138 has been re-issued as a SAF3 Business Process Document NR/GN/ELP/27138. This guidance note details the electrical

protection arrangements when working on or near the conductor rail.

Price: B

NR/GN/ELP/27186 The Installation of Switching Station Slab Foundation Bases Issue 2; Feb 06 Replaces

RT/E/S/27186 Iss 1; Dec 04

This guidance note describes the method of installation of concrete slab bases for switching stations.

Price: D

NR/GN/ELP/27198 Identification of Bonds on all Electrified Lines Except the Southern Areas of Replaces

Network Rail Issue 2: Apr 06 RT/E/S/27198 Iss 1; Dec 04

This document assists all staff patrolling the track who are required to report the location and identity of bond cables which they regard as being damaged or defective. Reports of damaged and defective bonding must be reported to the E.C.O. by patrolling staff.

Price: C

NR/GN/ELP/27233 **Characteristics of Railway Electrification Traction Power Supplies** Replaces

Issue 1: Dec 05

This document describes the electrification traction power systems forming part of the Network Rail's railway infrastructure.

Price: B

NR/GN/ELP/27244 Replaces Guidance for Signalling Power Supplies Issue 1; Aug 06

This document supports NR/SP/ELP/27243: Specification for signalling power supplies. This document provides guidance on the requirements of its counterpart standard.

Price: D

NR/GN/ELP/27247 Guidance for Electrical Installations on Rail Premises (Including Plugs, Replaces Sockets, Trailing Leads and Appliances) Issue 1; Dec 05

This document provides guidance on the requirements to be adopted for electrical installations on railway premises (including plugs, sockets, trailing leads and associated appliances). It should be used in conjunction with the current edition of the BS 7671 (I.E.E. Regulations for Electrical Installations) and any other relevant Regulations and Legislation.

ELP Guidance

NR/GN/ELP/27310 Management of Signalling Power Supplies Issue 1; Apr 06

Replaces

This document provides guidance on the responsibilities associated with the management of signalling power supplies. The document ensures that members of the engineering function understand their responsibilities within the current organisation.

Price: D

NR/GN/ELP/27312 Impedances of 25kV AC Overhead Lines for Classic System Issue 1; Dec 06 Replaces

This guidance note contains information on the impedances of the 25 kV ac overhead lines and related items, for use by electrical design engineers who calculate line voltage drops or the settings of the feeder protection relays.

Price: D

NR/GN/ELP/27313 Management of Building Services Issue 1; Dec 06

Replaces

This document provides guidance on the responsibilities associated with the management of building services. The document ensures that members of the engineering function understand their responsibilities within the current organisation.

Price: C

NR/GN/ELP/27315 Management of Power Supplies to Telecomms Equipment Issue 1; Aug 07 Replaces

This document provides guidance on the responsibilities associated with the management of telecomms power supplies. The document ensures that members of the engineering function understand their responsibilities within the current organisation

Price: C

NR/GN/ELP/27319 Fixed Plant Standards Maps Issue 2; Aug 07

Replaces

NR/GN/ELP/27139 Iss 1; Jun 07

The purpose of this guidance note is to provide information on the standards which apply to different areas within fixed plant. The guidance is provided in the form of maps for individual topic areas.

Price: C

NR/GN/ELP/27407 Guidance on Taking Possession of Withdrawable DC Circuit Breakers

Replaces

Issue 1; Mar 11

New at Issue 79

This Guidance Note will provide all areas where DC circuit breakers are used with access to the best practise procedure for taking and clearing possession of withdrawable DC circuit breakers under routine maintenance

Price: B

NR/GN/ELP/27415 Calculation and Analysis of Overhead Contact System Geometry

Replaces

Issue 1; Dec 15

New at Issue 98

This document describes the basic Overhead Contact System geometry calculations that are required to demonstrate compliance to the Company Standard NR/L2/ELP/21087 Specification of Maintenance of 25kV Overhead Line Electrification Equipment.

Price: C

NR/GN/ELP/27600 Index of Standard Electrical Power Forms Issue 2; Mar 17

Replaces

NR/L3/ELP/27600 Iss 1; Sep 10

This standard provides the index and version control for standard electrical power forms. These forms are used to control a range of risks across the electrification and power asset base. In particular, their use will reduce the risks associated with misunderstandings by enabling consistency of data capture and terminology.

Price: B

RT/E/C/45002 The Installation of Electric Point Heating Issue 4; Jun 2003

Replaces

RT/E/C/45002 Iss 3; Oct 01

This document states the best practice for the design, layout, installation and commissioning requirements of generic types of electric point heating systems.

Price: D

RT/E/G/27225 Guidance Manual for Stations and Depots – Equipment Maintenance

Replaces

Issue 1; Jun 05

See below

Replaces: RT/E/S/40002 - 04, 07, 08, 10, 11, 13, 15, 16, 18, 19, 21, 23, 26, 27, 32, 33, 36, 44

This guidance manual describes maintenance practices, including minimum maintenance attention, for station and depot plant and equipment, and is to be read in conjunction with the relevant contract documentation.

Price: G

Special Inspection Notices

NR/SIN/155	Warning Signs for A.C. & D.C. Switching Stations	Compliance	Replaces
	Issue 2; Nov 18	31/08/19	NR/SIN/155 Iss 1; Oct 16

This Special Inspection Notice (SIN) has been issued in response to incidents that occurred on 11kV switchgear at Kenton substation on 16 July 2009 and Milton 25kVac Feeder station on 23/08/2013.

It is also in response to an incident at Oatlands substation on 21st September 2014 where a technician received an electric shock due to not removing fuses to isolate equipment before starting work on it.

Price: C

NR/SIN/186	Special Inspection of Ring Main Units Issue 1; Feb 20	Compliance	Replaces
		03/02/21	New at Issue 115

The purpose of this Special Inspection Notice is to:

- a) Identify Ring Main Unit assets across the Network Rail estate;
- b) Record asset details;
- c) Update the Ellipse records (or other asset database records, where applicable) of all Ring Main Units; and
- d) Identify the assets liable to loss of SF6 gas and manage the risks.

Price: D Includes Excel Content Additional video content available, see page 15 for details.

NR/SIN/187	Special Inspection Notice of Distribution Buildings for Water	Compliance	Replaces
	Ingress or Dampness Issue 1; Apr 19	04/10/19	New at Issue 112

The purpose of this Special Inspection Notice (SIN) is to identify any buildings containing electrical equipment where there are signs of water ingress (however caused) or dampness causing condensation and / or degradation of the electrical equipment.

Co. Stds / Specs / Level 1 / 2

4.8 ENVIRONMENT

Company Standards

NR/CS/ENV/001 Environment Management Standard Issue 1; Apr 06

Replaces

This standard sets out the process which Network Rail shall use to manage the environmental risks associated with its operations.

Price: B

Level 1

NR/L1/ENV/100 Environment and Social Performance Policy Issue 1; Sep 17 Compliance Replaces

03/03/19 New at Issue 105

This policy mandates requirements to improve Network Rail's environment and social performance through the mitigation of risks and improved delivery of environment and social management to leave a sustainable legacy for future generations..

Price: C

Level 2

NR/L2/ENV/015 Environment and Social Minimum Requirements for Projects Compliance - Design and Construction Issue 8; Mar 19 SI/12/19 NR/L2/ENV/015 Iss 6*; Jun 18,

This standard sets out Network Rail's requirements for the management of environment and social risks and opportunities during design and/or construction activities, as defined in section 4.

Price: D

^{*} Issue 7 was published June 2018, then withdrawn and Issue 6 reinstated.

NR/L2/ENV/115	Environment and Social Management System Requirements	Compliance	Replaces
	Issue 1; Mar 18	03/03/19	New at Issue 107

This business process provides the framework requirements for Network Rail's business units to implement and maintain an Environment and Social Management System (ESMS), which relates to the management of risks associated with Environment and Social activities.

Price: D

NR/L2/ENV/120	Waste Management Issue 1; Dec 19	Compliance	Replaces
		07/03/2020	See below

Replaces: NR/GN/ENV/004 Issue 1, NR/L3/MTC/EN0100 Issue 3, NR/L3/MTC/EN0102 Issue 2

This business process enables Network Rail to:

- a) manage risks and maximise opportunities around production and management of waste to protect the business and the environment;
- b) reduce the amount of material we use and minimise the amount of waste we produce; and
- c) comply with waste management legislation and enable good practice.

Price: D

NR/L2/ENV/121	Managing Environmental and Social Impact of Noise and	Compliance	Replaces
	Vibration Issue 1; Dec 19	07/03/2020	See below

Replaces: NR/L3/MTC/EN0103 Issue 2, RT/D/P/003 Issue 2, RT/LS/G/00022 Issue 2, RT/LS/G/00023 Issue 2

This business process identifies how to design out noise and vibration impacts in the design process, as well as, how to plan and manage these to minimise noise and vibration risks, as well as statutory nuisance complaints.

Price: D

NR/L2/ENV/123	Prevention of Pollution to Land and Water Issue 1; Dec 19	Compliance	Replaces
		07/03/2020	See below

Replaces: NR/L3/MTC/EN0098 Issue 3, NR/L3/MTC/EN0101 Issue 3, NR/L3/MTC/EN0104 Issue 2

This business process discharges the legal responsibility of Network Rail and its contractors to:

- a) manage compliant discharges produced by site activities;
- b) prevent damage to the environment from:
- 1) stored fuels, chemicals and oils (e.g. diesel, petrol, waste oil, mineral oil, etc.) associated with activities on Network Rail land;
- 2) leaks and spills resulting from Network Rail activities; and
- 3) leaks and spills resulting from third party activities which impact Network Rail's land and infrastructure.

-		-

NR/L3/ENV/044	Track Maintenance Renewal or Alteration - Used Ballast and	Compliance	Replaces
	Excavation Waste Handling Issue 4; Jun 18	01/09/18	NR/L3/ENV/044 Iss 3; Sep 11

This work instruction sets out the process to:

- correctly identify and handle used ballast and other excavated infrastructure waste when disposing of it from rail worksites; and
- comply with the requirements of waste management legislation.

Price: D

NR/L3/ENV/305	How to Change Utility Supplies Issue 2; Mar 18	Compliance	Replaces
		02/06/18	NR/L3/CPR/305 Iss 1; Dec 11

The purpose of this Network Rail standard is to:

- · reduce the likelihood of supply disconnections which would disrupt the operational railway;
- identify the Network Rail approved supplier for new utility supplies;
- · identify the correct type of metering to minimise Network Rail's utility cost;
- reduce the lead times in developing and implementing new utility connections;
- · identify available utility capacity for new utility connections and requirements for increased capacity at other locations;
- improve the accuracy of the asset information held in Network Rail Energy Database (Energylink).

Price: D Includes Excel Content

Guidance Notes (including Codes of Practice)

RT/E/G/00007	Generic Environmental Management for Light Maintenance Depots	Replaces
	Issue 2; Apr 04	RT/E/G/00007 Iss 1; Apr 01

This guidance note is intended for use by Network Rail and its tenants at Light Maintenance Depots, to provide generic general advice on environmental management. It is not intended to be exhaustive nor does it constitute part of the Depot Access conditions or any other lease condition.

4.9 ERGONOMICS ERG
Specs / Level 2

4.9 ERGONOMICS

Specifications (including Procedures)

NR/SP/ERG/00005 Signalling Centre Desks Issue 1; Apr 07 Compliance Replaces 07/04/07

Signalling centre desks are an important component in ensuring that signalling staff can perform their required tasks efficiently and safely. The desk supports access to the VDU-based Signalling Control System (VSCS) and to a variety of telecommunication and information systems. The purpose of this product specification is to ensure that desks for VSCS and for related equipment support safe and efficient signalling operations for the duration of their design life.

Price: E

RT/E/S/24017 Control Room Design Specification, Process and Guidance Compliance Replaces
| Issue 2; Apr 04 RT/E/S/24017 Iss 1; Apr 03

This standard, recognises the industries increased awareness of the implication of ergonomics on the effective, safe and reliable performance delivery. This draws on the ISO Standard, but sets specific requirements appropriate to the railway environment using recent research findings.

Price: E

Level 2

NR/L2/ERG/24020	Engineering Assurance Requirements for Ergonomics Within Design and Development Projects Issue 3; Dec 11	Compliance 03/03/12	Replaces NR/SP/ERG/24020
			(RT/E/P/24020) Iss 2; Apr 04

The purpose of this standard is to support the structured application of ergonomics in the development or modification of railway infrastructure and supporting systems.

Price: D

Associated Document

NR/L2/ERG/24020/	Module	Issue	Issue Date	Price
F003	Project Classification Tables	1	Dec 2011	Α

FIR Level 1/3

4.10 FIRE SAFETY POLICY

evel '

NR/L1/FIR/100 Fire Safety Policy Issue 6; Sep 10 Compliance Replaces

04/12/10 NR/CS/FIR/100 Iss 5; Oct 06

The Company Fire Safety Policy mandates requirements applicable to the control of risks arising from fire to the safety of Network Rail workforce, contractors, customers, assets and business activity

Price: B

Level 3

NR/L3/FIR/101 Fire Safety – Managed Stations Issue 7; Sep 10 Compliance 04/12/10 Replaces NR/GN/FIR/101 Iss 6; Aug 06

This standard sets the minimum standard required to meet the requirements of Fire Safety Policy NR/L1/FIR/100.

Price: D

NR/L3/FIR/102 Fire Safety – Operational Estate Issue 7; Sep 10 Compliance Replaces 87/GN/FIR/102 Iss 6; Aug 06

This standard sets the minimum standard required to meet the requirements of Fire Safety Policy NR/L1/FIR/100.

Price: D

NR/L3/FIR/103 Fire Safety - Offices and Competency and Training Delivery Compliance Centres Issue 5; Sep 10 Compliance NR/GN/FIR/103 Iss 4; Aug 06

This standard sets the minimum standard required to meet the requirements of Fire Safety Policy NR/L1/FIR/100.

Price: C

NR/L3/FIR/105 Fire Safety - Property: Business Space, Freight & Compliance Miscellaneous Portfolios Issue 4; Sep 10 Compliance 04/12/10 NR/GN/FIR/105 Iss 3; Aug 06

This standard provides guidance to all staff with responsibility for the management of fire safety within the Business Space, Freight & Miscellaneous portfolios ("the Portfolio"). The standard sets out guidance for implementation of the fire safety policy deliverables contained within the Fire Safety Policy NR/L1/FIR/100.

Price: D

NR/L3/FIR/106 Fire Safety – Maintenance Issue 2; Sep 10 Compliance Replaces 04/12/10 NR/GN/FIR/106 Iss 1; Aug 06

This standard sets the minimum standard required within Maintenance to meet the requirements of Fire Safety Policy NR/L1/FIR/100.

Price: C

NR/L3/FIR/107 Fire Safety – Fire Risk Assessment Issue 3; Sep 10 Compliance 04/12/10 Replaces NR/GN/FIR/107 Iss 2; Aug 06

This Standard details the procedure to be taken by the Person Responsible for Fire Safety (PRFS) when undertaking fire risk assessments within Network Rail premises.

Price: D

NR/L3/FIR/108 Fire Safety – Fire Extinguishers Issue 3; Sep 10 Compliance Replaces
04/12/10 NR/GN/FIR/108 Iss 2; Aug 06

This standard provides information on fire extinguishers to all staff with the responsibility for the management of fire safety. The document sets out requirements for implementation of the fire safety policy deliverables contained within the NR/L1/FIR/100 Fire Safety Policy.

Price: B

 NR/L3/FIR/109
 Fire Safety – Fire Log Book Issue 3; Sep 10
 Compliance 04/12/10
 Replaces NR/GN/FIR/109 Iss 2; Aug 06

The fire logbook is used to record details of fire safety training, inspections, maintenance and incidents etc. as required by fire safety legislation and regulations.

4.11 INFORMATION MANAGEMENT

evel '

 NR/L1/INF/02232
 Information Security Policy Issue 2; Mar 16
 Compliance 07/06/16
 Replaces NR/L1/INF/02232 Iss 1; Dec 09

The purpose of this standard is to set Network Rail's policy and priorities for Information Security. Information Security supports Network Rail's objectives by protecting the information it requires to achieve these. Network Rail has legal and regulatory obligations relating to Information Security

Price: C

Level 2

NR/L2/INF/02018 Specification for the Management of Safety Related Compliance Replaces
Infrastructure Records Issue 6; Dec 10 05/03/11 NR/L2/INF/02018 Iss 5; Aug 08

Specification for the production and alteration of safety related records.

Price: D

NR/L2/INF/02202 Records Management of Health and Safety Files Compliance Issue 6; Mar 16 Compliance 05/06/16 NR/L2/INF/02202 Iss 5; Jun 11

This standard specifies the records management requirements for the management of health and safety (H&S) files. This standard is compliant with the Construction (Design and Management) Regulations 2015 (CDM Regulations).

Price: D

NR/L2/INF/02203 Controlled Publications - Issue and Receipt Issue 2; Dec 11 Compliance 03/03/12 Replaces NR/CS/INF/02203 Iss 1; Jun 06

This document mandates the minimum requirement for the management of the process for issuing a publication and any associated updates when acknowledgement of receipt by the recipient is required.

Price: B

NR/L2/INF/02220 Document and Records Management Issue 1; Mar 09 Compliance Replaces

This Network Rail Standard specifies requirements to fulfil the Document Management Policy and the Records Management Policy

Price: C

NR/L2/INF/02223 Information Classifications - Security Issue 3; Jun 18 Compliance 07/12/19 Replaces NR/L2/INF/02223 Iss 2; Mar 10

This standard specifies how Network Rail is aligned to the 'Government Security Classifications' policy. The classification of Network Rail data and information, and its associated special handling instructions and security controls, help to mitigate the risk of failing to protect the organisation from incidents which might lead to the loss of confidentiality, integrity or availability of data and information.

Price: C

 NR/L2/INF/02230
 Corporate Archive Policy Issue 2; Jun 15
 Compliance 31/12/15
 Replaces NR/L2/INF/02230 Iss 1; Sep 10

To provide a policy which establishes the remit under which the Network Rail Corporate Archive will operate, by establishing how records that are to be kept permanently for legal and regulatory reasons will be acquired, catalogued and managed.

Price: C

NR/L2/INF/02237 Electronic Signatures Issue 1; Mar 12 Compliance Replaces
01/09/12 New at Issue 83

The intent of this standard is to allow the use of electronic signature solutions within Network Rail that are practical, secure and that balance risk and cost and provides a framework for regulating the use of electronic signatures.

NR/L2/INF/02242	Information Security Manual Issue 4; Dec 16	Compliance	Replaces
		03/06/17	NR/L2/INF/02242 Iss 3; Sep 16

The purpose of this manual is to:

- support the consistent identification, understanding and assessment of information security risks;
- provide up to date information against government guidelines, legislation, information security industry best practise and relevant ISO standards: and
- · provide guidance to those impacted to help them make the changes necessary to people, process and technology.

Through consistent identification, understanding and assessment of information security risks, Network Rail is able to apply appropriate controls in order to manage information security risk at the appropriate level for the company.

Price: C Standard only; Complete, E See below for details of modules and individual pricing

Module	Title	Issue	Issue Date	Price
01	Acceptable use of Information and Information Systems	3	Sep 16	D
02	Information Access Management	2	Sep 16	В
03	Password Requirements for System Development and System Architecture	1	Sep 16	В
04	Security Management and Backup of Information Systems	1	Dec 16	В
05	Cloud Computing Security Principles	1	Dec 16	В

ı	Le	V	е	13

Issue 3; Dec 11 03/03/12 NR/L2/INF/02204 Iss 2; Jun 08	NR/L3/INF/02204	Controlled Publications - Process and Accountabilities Issue 3; Dec 11	Compliance 03/03/12	Replaces NR/L2/INF/02204 Iss 2; Jun 08
--	-----------------	--	------------------------	---

This standard provides a process to demonstrate that recipients have been issued with, received and acknowledged Controlled Publications.

Price: C

NR/L3/INF/02221	Document Creation and Approval Issue 1; Mar 09	Compliance	Replaces
		01/10/09	New at Issue 71

This Network Rail Standard is part of a suite of standards published to support the Document Policy and the Records Management Policy Price: C

NR/L3/INF/02222	Metadata for Documents and Records Issue 1; Mar 09	Compliance	Replaces
		01/10/09	New at Issue 71

This Network Rail standard specifies the corporate Network Rail core metadata for documents and records.

Price: B

NR/L3/INF/02224	Sharing Framework for Information Issue 2; Mar 19	Compliance	Replaces
		07/12/19	NR/L3/INF/02224 Iss 1; Mar 09

This document specifies the process by which Network Rail shares information with external parties to mitigate the risk of the uncontrolled release of data and information from Network Rail.

Price: C

NR/L3/INF/02225	Records Management Issue 1; Mar 09	Compliance	Replaces
		01/10/09	New at Issue 71

This Network Rail standard specifies the minimum required process for managing Network Rail corporate records.

Price: C

NR/L3/INF/02226	Corporate Records Retention Schedule Issue 3; Dec 17	Compliance	Replaces
		03/03/18	See below

Replaces: NR/L3/INF/0226 Iss 2 Sep 10, NR/L3/INF/0226/Schedules Iss 3; Jun 17 Implementation of a Corporate Records Retention Schedule will allow Network Rail to:

- retain records for no longer than necessary
- implement a consistent approach across Network Rail
- promote the prompt and auditable disposal of records when they are no longer required
- to be compliant with legislation and regulation relevant to the business of Network Rail including in relation to personal data the Data Protection Act and its principles – see Network Rail's Data Protection Policy
- protect Network Rail's rights and interests and those of its employees, customers, suppliers and the general public affected by its operations.

4.11 INFORMATION MANAGEMENT

Guidance

NR/L3/INF/02231 Disposal of Records Issue 1; Sep 10 Compliance Replaces
03/03/11 New at Issue 77

To provide a standard approach to the disposal of records no longer required by Network Rail in line with the Corporate Records Retention Schedule.

Price: E

 NR/L3/INF/02236
 Scanning of Documentation Issue 2; Mar 12
 Compliance 02/06/12
 Replaces NR/L3/INF/02236 Iss 1; Mar 10

Large quantities of Network Rail's records collection remain, as they were created, in hard copy. This is particularly the case with Engineering documentation such as drawings. These drawings are progressively being scanned to enable the image to be loaded and viewed on electronic systems such as CCMS and eB.

This standard provides a process to enable any future scanning activity to be carried out consistently and according to corporately-agreed principles.

Price: D

NR/L3/INF/02245 Working with Information Classifications - Security
Issue 1; Jun 18

Compliance Replaces
07/12/2019

New at issue 108

This standard sets out how users apply information security classifications to all of Network Rail data and information, and covers the marking and protection of artefacts, including those held in IT systems, and the security controls that are to be followed and provides a process to comply with NR/L2/INF/02223.

Price: D

Guidance Notes

NR/GN/INF/00850 Controlled Publications - Document Control Handbook Issue 4; Mar 11 Replaces
NR/GN/INF/00850 Iss 3; Dec 09

The purpose of this document is to update the Document Control Handbook to include latest information and publish the handbook as a Network Rail "Guidance Note"

Price: E

Level 2

NR/L2/MTC/006 Maintenance and Contents of the National Hazard Directory | Compliance | Subsect Section | Subsect Section

This specification provides the minimum content of the National Hazard Directory and stipulates the management arrangements, data maintenance and hazard notification process so that contractors and others can be supplied with current details of hazards at site-specific locations.

Price: D

NR/L2/MTC/089 Arrangements for the Exchange of Asset Data and the Compliance Continuing Maintenance of Assets Undergoing Change Issue 2; Dec 18 Compliance Compliance O1/04/19 See below

Replaces: NR/L2/ADG/003 Iss 1, NR/L2/EBM/088 Iss 4, NR/L3/EBM/089, NR/L2/MTC/MG0208 Iss 1

This document provides a process for introducing new assets or affecting existing assets on Network Rail infrastructure through the development and implementation of an asset management plan (AMP).

Price: E Includes Excel Content

NR/L2/MTC/02020 Ellipse for Network Rail Work Management Issue 7; Jun 08 Compliance 26/08/08 Replaces NR/SP/INF/02020 Iss 5; Oct 05

This standard mandates the use of Ellipse and its associated processes and procedures.

Price: C

NR/L2/MTC/10662 Process for the Creation of New or Revised Maintenance Regimes Using Reliability Centred Maintenance (RCM)

Issue 12; Mar 20 Compliance Replaces

NR/L2/MTC/10662 Iss 11; Jun 18

NR/GN/SIG/10670 Iss 2; Mar 11

This standard specifies the minimum requirements for the development and implementation of new or revised maintenance regimes developed using Reliability Centred Maintenance (RCM) analysis techniques to develop scheduled maintenance plans that will provide an acceptable level of operability, with an acceptable level of risk, in an efficient and cost effective manner.

Price: C Standard only; Complete, F See below for details of modules and individual pricing

NR/L2/MTC/10662/	Document Title	Issue	Issue Date	Price
01	Training and Mentoring for Reliability Centred Maintenance (RCM)	1	Jun 2018	В
02	Generic End to End Process	2	Mar 2020	С
03	Contact Systems End to End Process	2	Mar 2020	D
04	Signalling End to End Process	2	Mar 2020	С
05	Track End to End Process	1	Jun 2018	D

NR/L2/MTC/II0218	Intelligent Infrastructure Remote Condition Monitoring	Compliance	Replaces
	Process Issue 1; Sep 10	04/12/10	New at Issue 77

Historically, a number of Remote Condition Monitoring systems and approaches have been implemented on a local basis resulting in a non-standard approach to equipment, systems and processes. In December 2009, the Intelligent Infrastructure Remote Condition Monitoring Strategy was signed off. This has been put in place because of a need for a standard approach to Remote Condition Monitoring going forward. In future, all Remote Condition Monitoring implementations will comply with the strategy, and with these associated Standards.

Price: B

NR/L2/MTC/MG0012	Route Business (Non-Operations) Briefing Process	Compliance	Replaces
	Issue 6; Sep 18	01/12/18	NR/L2/MTC/MG0012 Iss 5; Sep 16

This standard describes the process for the briefing of general, safety and technical information to:

- . Staff in Network Rail's Route Businesses within the scope of this document; and
- · Maintenance contractors employed in contracts administered in Route Businesses.

The process is designed to achieve a thorough and consistent approach to briefing to mitigate the risk of staff (including contractors) not being made aware of key safety messages and changes to standards and controls.

Price: C

NR/L2/MTC/MG0042	The Definition and Review of Maintenance Compliance	Compliance	Replaces
	Indicators Issue 5: Sep 18	01/12/18	NR/L2/MTC/MG0042 lss 4; Mar 10

The purpose of this standard is to explain and mandate the process for defining and reporting the measures associated with Maintenance Compliance Indicators. This is to enable the business to report on issues that are aligned to risk in regard to the management of maintenance delivery and that the measure has been specified and agreed by the relevant Professional Head.

NR/L2/MTC/MG0215 Demarcation of Maintenance Boundaries Issue 1; Mar 20 Compliance Replaces

05/12/20 New at Issue 115

The purpose of this document is to reduce the risk of maintenance activities not being undertaken on the railway network as a consequence of unclear responsibility for boundary areas between maintenance entities by providing a process for managing the demarcation of boundaries on the rail network between:

a) Network Rail and third parties;

b) areas controlled by different Section Managers;

c) areas controlled by different Maintenance Engineers;

d) routes; and

e) regions

Price: C

NR/L2/MTC/PL0175	Infrastructure Maintenance Planning Handbook	Compliance	Replaces
	Issue 6; Mar 18	02/06/18	NR/L3/MTC/PL0175 lss 5; Jun 17

This manual with its modules comprises issue 5 of the Infrastructure Maintenance Planning Handbook The handbook establishes consistent national planning rules and guidance for Infrastructure Maintenance.

Price: C Standard only; Complete, F See below for details of modules and individual pricing

NR/L2/MTC/PL0175/	Document Title	Issue	Issue Date	Price
01	Handbook – Planning Introduction and Guidance	2	Mar 2018	D
02	Maintenance Processes for Planning	2	Mar 2018	С
03	Weekly Section Planning Meeting	2	Mar 2018	С
04	Daily and Weekly Visualisation Control Room Meetings	2	Mar 2018	В
05	Planning Line Blockages	2	Mar 2018	С
06	Guidance on Safety Critical Roles in Possessions or Worksite	2	Mar 2018	В

NR/L2/MTC/SE0117	Planned Assurance Inspections and Site Surveillance	Compliance	Replaces
	Issue 4; Sep 18	01/12/18	NR/L3/MTC/SE0117 Iss 3; Dec 11

This document defines the process for planning and reporting of planned assurance inspections and site surveillance which form part of the Level 1 assurance regime and are carried out to check that formal controls are being implemented correctly and unsafe acts or conditions are identified and corrected in order to deliver compliance and continual improvement for the business function.

Price: C

Level 3

NR/L3/MTC/EN0099	Protected Sites and Species Management Issue 2; Jun 08	Compliance	Replaces NR/PRC/MTC/EN0099 Iss 1: Jul 06
NIVES/WITC/LINUSS	Trotected Sites and Species Management Issue 2, Juli 00	26/08/08	

The purpose of this procedure is to define operational requirements to ensure compliance with legislation and to prevent damage to both protected sites and species. This document complements Network Rail's biodiversity action plan that provides practical guidance on good management practices that maintain biodiversity.

Price: C

NR/L3/MTC/EN0105 Pest Management Issue 2; Jun 08 Compliance 26/08/08 Replaces NR/PRC/MTC/EN0105 Issue 1; Jul 06

The purpose of this procedure is to outline the management mechanisms for the types of pests commonly encountered on Network Rail land by the maintenance function.

Price: B

NR/L3/MTC/EN0225 Environment Management System for Infrastructure Compliance Separate NR/L3/MTC/EN0123 Issue 2; Jun 08

The purpose of this standard is to outline how to comply with Network Rail's Environment Management System as specified in NR/SP/ENV/001 Corporate Environment Manual and also meets the requirements of BS EN ISO 14001: 2004 Environmental Management Systems – Requirements with guidance for use.

Price: D

Associated Document

NR/L3/MTC/EN0225/	Module	Issue	Issue Date	Price
DEP	Environment Management System for Infrastructure Maintenance : Depot Environment Pack	1	Jun 2012	С

MTC Level 3

NR/L3/MTC/EP0036 Preventive Maintenance of Operational Plant, 25kV Compliance Replaces

Distribution, ETE and ETM Assets Issue 2; Aug 08 26/08/08 NR/PRC/MTC/EP0036 Iss 1; Dec 05

The purpose of this document is to define the roles and responsibilities in the planning of routine maintenance activities of operational plant, 25kV distribution, Electric Track Equipment (ETE) and Electric Track Maintenance (ETM) assets to fit in with the national planning process and timescales in accordance with NR/SP/MTC/0056 "Specification for: Work and possession planning for the railway infrastructure (meetings management pack)".

Price: C

NR/L3/MTC/EP0037 Review and Commit Planned Work Issue 2; Aug 08 Compliance Replaces

26/08/08 NR/PRC/MTC/EP0037 Iss 1; Dec 06

This procedure describes the process of obtaining the outline work plan from Ellipse, reviewing the outline plan and confirming what tasks are to be carried out during the week under review.

Price: B

NR/L3/MTC/EP0038 Do Maintenance Task Issue 2; Aug 08 Compliance Replaces

26/08/08 NR/PRC/MTC/EP0038 Iss 1; Dec 06

The purpose of this document is to describe what must be done by any person carrying out a maintenance task on any of Network Rail's operational electrification and plant assets.

Price: B

NR/L3/MTC/EP0039 Urgent Corrective Maintenance of E&P Assets Issue 2; Aug 08 Compliance 26/08/08 Replaces NR/PRC/MTC/EP0039 Iss 1; Feb 07

The purpose of this document is to define the process for urgent corrective maintenance of Network Rail electrification & plant assets.

Price: C

NR/L3/MTC/EP0140 Procedure for Creating a Technical Query Issue 2; Aug 08 Compliance 26/08/08 Replaces NR/PRC/MTC/EP0140 Iss 1; Jul 06

The purpose of this document is to describe the procedure for managing the creation and response of technical queries.

Price: B

NR/L3/MTC/EP0141 3 Phase High Voltage Outage Management Issue 2; Aug 08 Compliance Replaces
26/08/08 NR/PRC/MTC/EP0141 Issue 1; Apr 07

The purpose of this document is to define the roles and responsibilities in the planning and execution of maintenance activities on 3 phase high voltage electrical equipment to ensure supplies are maintained to the operational railway whilst traction power equipment is removed from service, and to enable Network Rail's contractual obligations to its electricity suppliers to be met.

Price: C

NR/L3/MTC/EP0143 Inspection and Maintenance of OLE Issue 2; Jun 08 Compliance 26/08/08 Replaces NR/PRC/MTC/EP0143 Iss 1; Dec 05

The purpose of this document is to define the roles and responsibilities in the planning of routine inspection and maintenance activities of Overhead Line Equipment assets to fit in with the national planning process and timescales as described in NR/SP/MTC/0056 "Specification for: Work and possession planning for the railway infrastructure (meetings management pack)."

Price: C

NR/L3/MTC/EP0152 Working on or Adjacent to Conductor Rail Issue 5; Dec 11 Compliance Replaces
01/03/14 RPJaces
NR/L3/MTC/EP0152 Iss 4; Mar 10

This standard details the process for planning safe access for Infrastructure Maintenance staff and / or contractors working on or adjacent to conductor rail(s).

Price: D (Contains NR/BS/LI/291 (Expired))

NR/L3/MTC/EP0184 The Removal and Reporting of OLE Defects by the OCR
Team Issue 1; Jun 08

Compliance 26/08/08

New at Issue 68

This document details the procedure to be followed to make sure that in any Overhead Conditions Renewals (OCR) work areas, the OCR team have full visibility of all associated high level OLE defects in the Ellipse maintenance job bank and where any defects are removed from the line, that these defects area recorded and formally closed out.

Price: B

MTC Level 3

NR/L3/MTC/EP0185 OCR Incident Support for LNW Route E&P Engineers Compliance Replaces

Issue 1; Jun 08 26/08/08 New at issue 68

This document details London North Western Route's strategy to deliver level 3 and 4 incident support by the OCR team to incidents involving OHL equipment

Price: C

NR/L3/MTC/EP0187 The Collection and Recording of E&P Condition Data Compliance Replaces

Issue 2; Jun 08 26/08/08 NR/L3/MTC/EP0187 Iss 1; Sep 07

This document details the procedure to be followed to ensure that electrification and plant assets undergo condition assessments at the correct frequency and in accordance with the methodology specified in work instructions NR/L3/ELP/27237, NR/L3/ELP/27240 and NR/L3/ELP/27241.

Price: F

NR/L3/MTC/EP0189 Overhead Condition Renewals (OCR) - Allocation Design | Compliance | Seplaces | Se

The purpose of this document is to detail the extent of design activities undertaken by the OCR team and the design control procedures employed by the team in association with these activities.

Price: C

NR/L3/MTC/EP0196 Management and Control of Projects by the OCR Team Compliance Issue 1; Jun 08 Compliance 26/08/08 New at Issue 68

The purpose of this procedure is to detail the systems and processes utilised for the management and control of renewal projects delivered by the Overhead Condition Renewals (OCR) team.

Price: B

NR/L3/MTC/EP0232 OCR Team Materials Process Issue 1; Sep 10 Compliance Replaces
04/09/10 New at Issue 77

This document details the procedure to be followed to make sure that correct materials are made available for specific worksites

Price: B

NR/L3/MTC/II0219 Intelligent Infrastructure Remote Condition Monitoring Compliance Manual Issue 3; Mar 20 Compliance 05/09/20 NR/L3/MTC/II0219 Iss 2; Dec 18

This document provides a process for installation, use and management of II RCM remote condition monitoring systems of infrastructure assets so they are used in a correct and consistent manner to:

a) enable proactive maintenance of Network Rail assets to be undertaken based on historic performance data so that the performance of the asset continues to meet its specified level; and

b) deliver improved fault finding on failed or failing assets through identifying in specific cases the system or component that has failed, thereby directing the fault staff to this component, resulting in reduced unavailability of the system or equipment.

Price: B Standard only; Complete, D See below for details of modules and individual pricing

NR/L3/MTC/II0219/	Module	Issue	Issue Date	Price
01	Design, Configuration, Installation, Commissioning and Calibration of Intelligent Infrastructure Remote Condition Monitoring	3	Mar 2020	В
02	Management of Alerts and Alarms from Remote Condition Monitoring	3	Mar 2020	В
03	Maintenance of Assets Fitted with Remote Condition Monitoring	3	Mar 2020	В

NR/L3/MTC/MG0020 Management of Amey 3rd Line HABD Support Contract Compliance Issue 2; Aug 08 Replaces NR/PRC/MTC/MG0020 Iss 1; Feb 06

This document is to ensure that the Amey 3rd line HABD support contract is reviewed both commercially and technically within the year.

Price: C

NR/L3/MTC/MG0021 Corrective Maintenance (Faulting) of Operational Telecoms Compliance Assets Issue 2; Aug 08 Compliance 26/08/08 NR/PRC/MTC/MG0021 Iss 1; Oct 05

The purpose of this document is to define the process for corrective maintenance of Network Rail operational telecoms assets. It applies to all maintenance technical disciplines.

Price: C

NR/L3/MTC/MG0043 Audit Protocol Preparation Within Maintenance Organisation Issue 3; Dec 08 Compliance Organisation Organi

Replaces: NR/L3/MTC/MG0043 Iss 2; Jun 08, NR/L3/MTC/MG0044 Iss 2; Jun 08, NR/L3/MTC/MG0045 Iss 2; Jun 08 The procedure establishes arrangements for managing the biennial audits of the Maintenance Delivery Units which are part of Network Rail's National Core Audit Programme.

Level 3

NR/L3/MTC/MG0063 Procedure for the Requisitioning of Railway Spares Compliance Replaces NR/PRC/MTC/MG0063 Iss 1; Apr 06

Issue 2; Jun 08 02/08/08

This procedure details the processes to be followed when requisitioning railway spares and consumables via the Exel Integrator system.

Price: C

NR/L3/MTC/MG0082 **Managing Claims Within Maintenance Organisation** Compliance Replaces

NR/PRC/MTC/MG0082 Iss 1; Jun 06 Issue 2; Jun 08 02/08/08

To ensure when damage to the infrastructure is caused by a third party, the incurred cost of remedial work, plant and materials is recorded and collated so that claims can be processed by Network Rail for re-imbursement. Third party incidents are identified from the Integrated Fault Control (IFC) log.

Price: B

NR/L3/MTC/MG0164 Exploiting New Technology Issue 2; Jun 08 Compliance Replaces

02/08/08 NR/PRC/MTC/MG0164 Iss 1: Jun 07

This procedure sets out the process and controls for the introduction of new technology into the Maintenance Function within Network Rail, including sponsorship, research and development.

Price: C

NR/L3/MTC/MG0173 **Monitoring of Spoken Safety Communications** Compliance Replaces

Issue 3; Jun 19 07/09/19 NR/L3/MTC/MG0173 Iss 2; Mar 18

This document supports the delivery of NR/L2/OPS/037 and provides a process to mitigate risks to Network Rail caused by inadequate communication.

Price: C

NR/L3/MTC/MG0176 Ellipse Management Handbook Issue 5; Mar 17 Compliance Replaces NR/L3/MTC/MG0176 Iss 4; Sep 10 04/03/17

Ellipse is Network Rail's primary asset register and Maintenance Work Management system. It is used by the Maintenance function to record details of cyclic tasks, work arising and other work.

Price: C Standard only; Complete, F See below for details of modules and individual pricing

NR/L3/MTC/MG0176/	Title (and any applicable Letters of Instruction)	Issue	Issue Date	Price
01	Purpose, Scope, Definitions and Abbreviations	4	Sep 2010	W/d*
02	Business Rules for the use of Ellipse	5	Mar 2017	В
03	Ellipse Data Requirements for WAIFs	4	Mar 2017	Α
05	Key Performance Indicator Reports	3	Sep 2010	В
06	Weekly Compliance Reporting	3	Sep 2010	Α
07	KPI Reports - Examples	2	Sep 2010	D
08	Work Management Reporting Tools	3	Sep 2010	С
09	Work Management Reporting Tools – Report Examples	3	Sep 2010	В
10	Assets Out of Use Recording and Reporting	1	Mar 2017	В
11	Prioritisations, Reprioritisations and Cancellations	1	Mar 2017	Α

* = Withdrawn

Maintenance Compliance Indicator Reporting Issue 3; Sep 18 Compliance NR/L3/MTC/MG180 2; Jun 09 01/12/18

The purpose of this document is to provide a process for the reporting of the maintenance compliance indicators at all levels throughout the business. Maintenance compliance indicators are defined by each Professional Head [Discipline] to manage areas of significant risk to the business

Price: C

NR/L3/MTC/MG0183 Maintenance Timesheet process Issue 2; Jun 08 Compliance NR/L3/MTC/MG0183 Iss 1; Mar 08 26/08/08

The purpose of this procedure is to improve the quality and consistency in timesheet reporting provided by frontline Maintenance staff in support of the Productivity Framework. It does this by identifying who is responsible for the various stages during the submission and processing of timesheets and when they need to do this by

Price: B

MTC Level 3

NR/L3/MTC/MG0194 Management of Third Party Complaints Issue 4; Dec 18 Compliance Replaces

02/03/19 NR/L3/MTC/MG0194 Iss 3; Mar 12

The purpose of this document is to provide a process for Infrastructure Maintenance (IM) to assist in delivering Network Rail's Contacts & Communities Key Performance Indicator relating to managing Service Requests arising from third party enquiries received by the National Helpline.

Price: C

NR/L3/MTC/MG0197 Power Supply Outage Management Issue 2; Jun 12 Compliance Replaces

02/06/12 NR/L3/MTC/MG0197 Iss 1; Sep 11

The purpose of this Network Rail standard is to specify the key activities within the power outage management process.

Price: C

NR/L3/MTC/MG0210 Management of Maintenance Work Within a Worksite to Compliance Replaces

Prevent a Possession Overrun Issue 3; Jun 19 07/09/19 NR/L3/MTC/MG0210 Iss 2; Sep 10

This document describes the procedure for identifying works which import a level of risk and how this risk is mitigated or controlled to prevent or reduce the impact of a possession overrun.

Price: D 4 Additional videos available, see page 15 for further information.

NR/L3/MTC/MG0213 Index of Standard Maintenance Forms Issue 15; Mar 20 Compliance Replaces

06/06/20 NR/L3/MTC/MG0213 Iss 14; Dec 19

This standard provides the index and version control to the Standard Maintenance Forms

Price: C Includes Excel Content

NR/L3/MTC/MG0214 Critical Asset – Repeat Failure Escalation Process Compliance Replaces

Issue 2; Dec 18 02/03/19 NR/L3/MTC/MG0214 lss 1; Dec 09

This procedure mandates the escalation process for managing the repeat failure of designated critical assets within a Route Delivery Unit.

Price: D

NR/L3/MTC/MG0217 Infrastructure Maintenance Engineering Management Plan Compliance Replaces
for Projects Issue 1; Dec 10 05/03/11 New at Issue 78

This document specifies how Infrastructure Maintenance comply with NR/L2/INI/02009 Engineering Management for Projects. It shall be read in conjunction with NR/L2/INI/02009

Price: C

NR/L3/MTC/MG0221 Network Operations Non-Operations Staff Management Self Assurance Procedure Issue 5; Sep 18 Compliance 01/12/18 Replaces NR/L3/MTC/MG0221 Iss 4; Jun 16

To mandate the arrangements and set out the framework of self-assurance in the Network Operations function for non-operations staff.

Price: B

NR/L3/MTC/MG0224 Infrastructure Maintenance Process for the Management of Fatigue and Control of Working Hours for Employees 03/09/11 NR/L3/ERG/004 Iss 1; Mar 09 NR/L3/ERG/07 Iss 1; Dec 10

This standard defines the requirements for managing fatigue and working hours for Infrastructure Maintenance employees, and those employed under contract by Infrastructure Maintenance, who undertake safety critical work. Its purpose is to reduce the risks to health and safety that are associated with working patterns, shift work and excessive working hours.

Price: D

NR/L3/MTC/MG0229 Infrastructure Maintenance Restructure - Cross Boundary Working for S&T Response Issue 2; Sep 10 05/03/11 Replaces

The Maintenance function restructure (Phase 2bc) has included a review and optimisation of the national signalling maintenance response organisation. Signalling maintenance response teams shall now be required to respond to failures on areas where they may not be currently familiar.

This standard is principally aimed at Infrastructure Maintenance Delivery Managers, Infrastructure Maintenance Engineers, Signalling & Telecoms Maintenance Engineers (S&TME), Route Control Managers, Incident Controllers, Section Manager [Signalling], Section Supervisor [Signalling], and Signalling Maintenance Response Team Leaders.

MTC Level 3

NR/L3/MTC/MG0230 Infrastructure Maintenance Restructure – Competency Matrix Compliance Replaces

Issue 2; Dec 10 05/03/11 NR/L3/MTC/TE0230 Iss 1*

The procedure requires Line Managers to review the master competency matrix and create a bespoke 'section competency profile' for each of the roles within their section. This shall be based on the requirements of master competency matrix, company standards and business needs. The section competency profile shall be used to denote the required competencies against which each post holder may be assessed.

Price: C

NR/L3/MTC/MG0231 Infrastructure Maintenance Restructure - Implementing Compliance Replaces

Hosting Issue 2; Sep 10 05/03/11 NR/L3/MTC/TE0230 Iss 1*

This 'How to' guide gives details of the process to be followed to introduce a hosting arrangement between delivery units or specialist suppliers for maintenance and life extension/renewals activities.

Price: C

*Not formally Issued

NR/L3/MTC/PL0067 Highways Interface Planning in Infrastructure Maintenance Compliance Replaces

ssue 3: Mar 09 07/03/09 NR/L3/MTC/PL0067 lss 2; Jun 08

This procedure defines the process for complying with highways legislation for maintenance work that occupies or closes publicly maintained highways.

Price: C

NR/L3/MTC/PL0095 Planning of Overhead Line Condition Renewals
| Issue 2; Aug 08 | Same 2; Aug 08 | Same 2; Aug 08 | Same 2; Aug 08 | Compliance 26/08/08 | NR/L3/MTC/PL0095 Iss 1; Jun 08

The purpose of this document is to standardise the process, roles and responsibilities for the planning of Overhead Line Condition Renewals (OCR) activities on Network Rail Infrastructure.

Price: C

NR/L3/MTC/PL0151 Works Planning Using PossMan Issue 3; Jun 09 Compliance Replaces
05/09/09 NR/L3/MTC/PL0151 Iss 2: Aug 08

This standard maintenance procedure describes the national process for planning of work requiring track access on the railway using the PossMan software tool. In this document, 'track access' refers to possessions that affect the running of booked services. PossMan allows Infrastructure Maintenance to plan the work within access and secure the required resources. PossMan gives users accurate possession-related data with the minimum of manual intervention.

Price: C

NR/L3/MTC/PL0159 Short-term Works Planning in Infrastructure Maintenance Compliance Issue 3: Jun 09 Replaces NR/L3/MTC/PL0159 Iss 2; Aug 08

This standard maintenance procedure describes the national process for short-term planning of maintenance work on the railway infrastructure and details individual responsibilities from the issuing of the Confirmed Period Possession Plan to the completion and closure of the work.

Price: C

NR/L3/MTC/PL0160 Medium-term Works Planning in Infrastructure Maintenance Issue 3; Jun 09 Compliance 05/09/09 Replaces NR/L3/MTC/PL0160 Iss 2; Aug 08

This standard maintenance procedure describes the national process for medium-term planning of maintenance work on the railway infrastructure and details individual responsibilities from the briefing of the Annual Integrated Work Plan to the Infrastructure Maintenance Delivery Unit at QT-38 to the issue of the quarterly plan on or before T-26

Price: C

NR/L3/MTC/PL0211 Planning of Engineering Access & NDS-Supplied Resource for Infrastructure Maintenance Delivery Units Issue 1; Jun 09 05/09/09 NR/L3/TRK/3220 Iss 3; Aug 08

This standard defines how Infrastructure Maintenance Delivery Units apply, negotiate, confirm and change requests for the Planning of Engineering Access & NDS-Supplied Resource in accordance with NDS standard NR/L2/NDS/202.

Price: C

NR/L3/MTC/PL0215 Communicating with the Public Issue 1; Mar 10 Compliance Replaces
05/06/10 New at Issue 75

This document details the process and requirements for public communication associated with infrastructure work that may cause public enquiries or complaints. Work that can cause a nuisance to the public in the immediate vicinity of the work or access points include:

· High Visual Impact e.g. fencing erection, structure erection, depot alterations, vegetation removal

- High Nuisance e.g. noise, light, heavy plant movement
- · High Environmental Impact e.g. vegetation removal, permanent lighting

NR/L3/MTC/RCS0216 Risk Control Manual Issue 16; Mar 20

Compliance 06/06/20

Replaces

NR/L3/MTC/RCS0216 Iss 15; Sep 19

This standard provides the index and version control of risk control sheets that mitigate risks associated with general activities, general hazards, small plant, mobile plant, live working and functional activities (track/signalling etc) within Maintenance.

Each risk control sheet provides a summary of the key hazards and controls identified within a standard work activity risk assessment. Risk control sheets standardise safe working arrangements across Network Rail's Maintenance function.

The RCS format is the preferred means to communicate risk controls to work teams

Price: D Standard only; Complete, H See below for details of modules and individual pricing

NR/L3/MTC/RCS0216/	Title (and Sections, if applicable)	Issue	Issue Date	Price
DP01	Working On High Voltage Distribution Equipment Section A – Working on or Near High Voltage Distribution Equipment – General Requirements Section B – Accessing HV Substations Section C – Working Near HV Distribution Equipment Section D – Switching HV Distribution Equipment Section E – Testing and Earthing HV Distribution Equipment Section F – Maintaining HV Distribution Equipment	4	Mar 2020	В
DP02	Working on Protection and SCADA Control Systems Section A – General Requirements Section B – Working on Protection Section C – Working on SCADA Control Systems	3	Sep 2017	A
DP10	Working on Low Voltage Electrical equipment Section A – All Tasks Section B – Isolated Working Section C – Live Working Section D – Points Heating Section E – Fire Protection Systems Section F – Uninteruptable Power Supplies	5	Mar 2018	A
DP20	Working on Mechanical Equipment Section A – All Tasks Section B – Diesel Alternating Sets/Pumps/Moving bridges Section C – Air Systems Section D – Air Conditioning Section E- Lifting Machines and winches	2	Mar 2012	A
DP21	Lowering and Raising Hinged Columns	2	Mar 2012	Α
DP30	Working on Gas Systems	2	Mar 2012	Α
GA01	Work On Or Near The Line Section A – All risks working on or near the line Section B – Adverse Weather Section C – Work in Green Zone Section D – Work in Red Zone Section E – Cab Riding	4	Mar 2012	A
GA02	Incident Response Section A – All Response Activities Section B – Removal of Dead/Live Animals Section C – Attending Fatalities Section D – Attending Environmental Issues	2	Mar 2012	A
GA03	LOWS - Use of the back pack aerial harness and ZPW or ZFH units. Use of Booster Aerial.	3	Jun 2014	Α
GA04	Work In or Near Public Places	2	Mar 2012	Α
GA05	Lone Working (IWA)	4	Sep 2017	Α
GA06	Assisted Lifting Section A – Use of Lifting Tackle Section B – Use of Lift Trucks	2	Mar 2012	А
GA07	Loading/Unloading Wagons and Vehicles	3	Jun 2014	Α
GA08	Ground Penetration and Excavations	3	06/13	Α
GA09	Entry Into Confined Spaces	2	Mar 2012	Α
GA10	Working Over or Near Water	2	Mar 2012	Α
GA11	Working with and Mixing Concrete	2	Mar 2012	Α
GA12	Working on or near batteries	2	Mar 2012	Α
GA13	Young Persons (aged 16-18), New Recruits & New & Expectant Mothers	2	Mar 2012	Α
GA14	Attendant and Manual Operation of Level Crossings (Including Road Traffic Management) Section A – Attendance at Level Crossings Section B – Highways and Road Traffic	2	Mar 2012	А
GA15	Operation of Manual/Powered Ground Frames and Manual/Powered Points	2	Mar 2012	А
GA16	Storage, transport and use of detonators	2	Mar 2012	А
GA17	Decanting Fuel and Fuelling Small Plant	3	Jul 2013	А
GA18	Working with on Track Machines	2	Mar 2012	А
GA19	Working with or near Mobile Plant	2	Mar 2012	Α
GA20	Working Adjacent to DC Electrified Rails Risk Level 1-3 Section A – All risk Levels Section B – Risk Level 1 Mandatory Isolation Section C – Risk Level 2 Working Live <300mm Section D – Risk Level 3 Work >300mm	3	Dec 2013	A

ND# 2/MTC/DCC046/	Title (and Continue if applicable)		Janua Data	Duine
NR/L3/MTC/RCS0216/	Title (and Sections, if applicable)	Issue	Issue Date	Price
GA21	Working Near Electrical Overhead Line Equipment	3	Jun 2017	A
GA22	Removal of Discarded Needles and Syringes	2	Mar 2012	A
GA23	Jet washing of level crossings	2	Mar 2012	A
GA24	Installation of troughing	2	Mar 2012	A
GA25	Line Sde Materials and Equipment	5	Jun 2015	A
GA26	Working on Network Rail Infrastructure between Pelaw and South Hylton (All Disciplines)	1	Mar 2012	Α
GA27	Use of Jafco Concrete Lid Tilter	1	Mar 2012	Α
GH01	Manual Handling	3	Mar 2012	Α
GH02	Underfoot Conditions	3	Mar 2012	Α
GH03	Biological & Chemical Hazards Section A – Biological Hazards Section B- Chemical Hazards	3	Jun 2014	A
GH04	Working at Height Section A – All Risks Working at Height Section B – Work on Roofs Section C – Portable Ladders Section D – Fixed Ladders Section E – Portable and Trolley Mounted Scaffold Section F – Mobile Elevated Work Platform Boom or Scissor	7	Jun 2014	В
GH05	Asbestos	2	Mar 2012	Α
GH06	Working on or near HV/DC Cables/Cable Routes Section A – Working within 1m of HV cables/cable routes Section B – Working on or near DC traction power cables/cable routes	1	Sep 2017	A
GHE01	Environmental – Invasive and Injurious Plants	2	Mar 2012	Α
GHE02	Waste Storage and Segregation	2	Mar 2012	Α
GHE03	NOISE - Working near homes / schools / hospitals	2	Mar 2012	Α
GHE04	Working in or near Protected Sites	2	Mar 2012	Α
GHE05	Refuelling	2	Mar 2012	Α
GHE06	Storage of Oil, Lubricants and Chemicals	2	Mar 2012	Α
GHE07	Work that may Kill, damage animals and plants	2	Mar 2012	A
GHE08	Discharge to water	2	Mar 2012	Α
LW01	Live Booster Transformer Oil Sampling	2	Mar 2012	A
LW02	Work on Signals Near Live OLE: CE45 & CE46	2	Mar 2012	A
LW03	Work on OLE Near to Live OLE	2	Mar 2012	A
LW04	Working Under Live OLE: Dumper Mounted RRV Cranes – Lifting Operations	3	Mar 2012	A
LW05	Working Under Live OLE: Mini Diggers changing Road crossing Panels	2	Mar 2012	A
LW06	Working Under Live OLE: 360 RRV Excavators	4	Jun 2017	A
MP01	Use and Control of On Track Plant Section A – All Tasks Section B – Pre Use Checks Section C – Machine Controller Duties Section D – Crane Operator Duties	4	Jun 2017	В
MP02	Delivery, Collection and Safe Storage of OTP and Transit from storage Point to ON/OFF Tracking Point	3	Jun 2019	Α
MP03	ON/OFF Cross Tracking Self Propelled OTP, RMMM, Trailers and Attachments	2	Mar 2012	Α
MP04	Load / Unloading Materials and People onto OTP	2	Mar 2012	Α
MP05	Transit of OTP With/Without Machine Controller Present Section A – All Risks Section B – Additional Requirement for Transit without machine Controller	2	Mar 2012	A
MP06	Lifting and Thimbling Operations Section A – All Risks Section B – Risks for Tandem Lifting Section C – Risks for Thimbling	2	Mar 2012	A
MP07	Use of OTP with Attachments	2	Mar 2012	Α
MP08	Use of OTP for Excavation	2	Mar 2012	Α
MP09	Use of Mobile Elevated Work Platform - Boom	4	Jun 2014	Α
MP10	Use of Mobile Elevated Work Platform - Scissor	3	Mar 2012	Α
MP11	Use of OTP with Drainage/Jetting Units	2	Mar 2012	Α
MP12	Use of Motorised Trolleys	3	Mar 2012	Α
MP13	Use of OTP for Flailing Operations	2	Mar 2012	Α
MP14	Use of OTP Lorry	2	Mar 2012	Α
MP15	Use of OTP for Piling	2	Mar 2012	Α
MP16	Driving and Operating a Flash Butt Welding Road/Rail machine	3	Mar 2012	Α
MP17	Use of Rastic MK3 Rail Staightener Machine	2	Mar 2012	Α
MP18	Use of Mini Tamper	2	Mar 2012	Α

NR/L3/MTC/RCS0216/	Title (and Sections, if applicable)	Issue	Issue Date	Price
MP19	Use of Mini Stoneblower	2	Mar 2012	A
MP20	Use of Rozzi R53/LE Pincer Grab to Lift rails and Sleepers	2	Mar 2012	A
MP21	Use of Quick Hitch	2	Mar 2012	A
MP22	Use of Harsco Technologies Rail mover	3	Jun 2014	A
MP23	Use of Vacuum Lifting Device	2	Mar 2012	Α
MP24	Machine Operator acting as a Machine Controller whe operating OTP	2	Mar 2012	Α
MP25	Use of Rail Croppers for Scrap Rail recovery	2	Mar 2012	A
MP26	Use of Road Rail Drainage Machine	2	Mar 2012	A
MP50	Delivery and working Non rail Mounted Mobile Plant and Vehicles at Site of work	2	Mar 2012	A
MP51	Delivery and Working Non rail Mounted Plant to Depots	2	Mar 2012	A
MP52	Working of Non Rail Mounted Dumpers	2	Mar 2012	A
OCR01	Recovery and Running Out of Catenary and Contact Wire, Preparation and Clipping In of Catenary and Contact Wire	3	Mar 2012	A
OCR02	Inspection of Catenary and Contact wire	2	Mar 2012	Α
OCR03	Supporting of Balance Weights	2	Mar 2012	Α
OCR04	Autotransformer Bridge Drilling, Construction Tasks Using OTP	2	Mar 2012	Α
OCR05	Construction work Within Tunnels using RRV/Wiring Train	2	Mar 2012	Α
OCR06	Autotransformer Conductor Installation Tasks On OLE Using OFF TRACK PLANT	2	Mar 2012	A
OCR08	Construction Preparation work on OLE Using RRV	2	Mar 2012	Α
OCR09	Construction Work On OLE Using RRV	2	Mar 2012	A
OCR10	Safe Access for Isolation of OLE	2	Mar 2012	A
OCR11	Unloading ballast from Sidetipper or Autoballaster	1	Jun 18	Α
OCR12	Switch and Crossing Panel Vehicles (SPVC Tilting Wagons)	1	Jun 18	Α
OCR13	Rail Milling and Grinding Truck	1	Jun 18	Α
OCR14	Continuous Welded Rail (CWR) delivery by Rail Delivery Train (RDT)	1	Jun 18	A
OCR15	Working with On Track Machines, Tamper, Ballast Regulator, Stoneblower	1	Jun 18	A
OCR16	Working with On Track Machines, Rail Grinding and Support Teams	1	Jun 18	Α
OCR17	Working with On Track Machines, Rail Grinders	1	Jun 18	A
OCR18	Continuous Welded Rail (CWR) delivery/recovery by Long Welded Rail Train (LWRT)	1	Jun 18	A
OLE01	Ground Level Work with OLE Live, Replacement of APC Magnet, ground Level Bonding	2	Mar 2012	A
OLE02	Working on Red Bonds/Impedance Bonds	2	Mar 2012	Α
OLE03	Isolation and Earthing of OLE	3	Jun 2017	Α
OLE04	Removal of obstacles from Live OLE (including icicles)	2	Mar 2012	Α
OLE05	Taking Heights and Staggers with OLE Live	2	Mar 2012	Α
OLE06	High Level OLE Work Section A – All Tasks Section B – Use of MEWP Section C – Using Scaffold Tower Section D – Using Ladder	3	Mar 2012	A
OLE07	Dismantling of OLE and Work Under Tension	3	Mar 2012	Α
OLE08	Running Out of OLE Conductors	2	Mar 2012	Α
OLE09	Vegetation Clearance	3	Mar 2012	Α
OLE10	Rapid Response to Damaged OLE	4	Sep 2017	Α
OLE11	Temporary Bonding	2	Mar 2012	Α
OLE12	OLE Insulator Replacement	2	Mar 2012	Α
OLE13	OLE Balance weight Fault Rectification	2	Mar 2012	Α
OLE14	Use of Pole Mounted Live Line Equipment	6	Jun 2019	С
OLE15	Use of Stranded Conductor Clamp	1	Mar 2012	Α
OLE16	Use of Powered Tirfor & Dynafor	2	Jun 2014	Α
OLE17	Work associated with the Sunderland Direct Metro System when there are impedance and/or continuity Bonds damaged, missing or disconnected	1	Mar 2012	A
OLE18	OLE Lifting Activities	2	Oct 2014	A
OLE19	On/Off Tracking, Travelling and Working under a LOAC	1	Jun 2017	A
OT01	Inspect Vegetation	2	Mar 2012	A
OT02	Inspect, Maintain , Repair, Renew Fencing and Other Boundary Measures	2	Mar 2012	A
OT03	Inspect, maintain Cess path, walking Route, Access Point	2	Mar 2012	Α .
OT04	Inspect, maintain, Repair Level crossing	2	Mar 2012	A
OT05	Inspect, Maintain Drainage Including Rodding and Jetting	2	Mar 2012	A
OT06	Maintain Vegetation – Mechanised Flailing, Mowing, Mulching, Cutting	3	Mar 2012	A
OT07	Maintain Vegetation – Mechanised Weedspraying	3	Mar 2012	Α

NR/L3/MTC/RCS0216/	Title (and Sections, if applicable)	Issue	Issue Date	Price
OT08	Maintain Vegetation – Motor Manual Chipping	5	Jun 2018	A
OT09	Maintain Vegetation – Motor Manual – Brush Cutting/Scrub Clearance	4	Mar 2012	Α
OT10	Maintain Vegetation – Manual Weed Spraying	2	Mar 2012	Α
OT11	Maintain Vegetation – Manual Tree Climbing	3	Mar 2012	Α
OT12	Maintain Vegetation – Motor Manual Stump Grinding	3	Mar 2012	Α
OT13	Maintain Vegetation – Motor Manual Tree Felling	3	Mar 2012	Α
OT14	Maintain Vegetation – Motor Manual Cutting/Pruning	5	Mar 2012	A
OT15	Maintain Painting, Clearing Graffiti	2	Mar 2012	A
OT16	Maintain Litter Clearance, Fly Tipping Collection Clearance	2	Mar 2012	Α
OT17	Maintain Vermin Control	2	Mar 2012	Α
OT18	Maintain/Renew Signage	2	Mar 2012	Α
OT19	Scrap removal Manual and Mechanised	2	Mar 2012	Α
OT20	Access Improvement using Tarmac	1	Mar 2012	Α
OT21	Maintain Vegetation – Mechanised BRACKE 16A/ Cutting shredding/chipping	1	Mar 2012	A
OT22	Use of LUF Bushfighter	1	Mar 2012	A
PR01	Bitumen Boiler Usage	2	Mar 2012	A
PR02	Carpentry and Joinery	2	Mar 2012	A
PR03	Demolition of Structure	2	Mar 2012	A
PR04	Dry Lining	2	Mar 2012	A
PR05	Falsework	2	Mar 2012	A
PR06	Glazing	2	Mar 2012	A
PR07	Lead Work	2	Mar 2012	A
PR08	LPG/Gas Welding Use and Storage	2	Mar 2012	A
PR09	Painting	2	Mar 2012	A
PR10	Plumbing	2	Mar 2012	A
PR11		2	Mar 2012	
	High Pressure/Steam Washing Stonwork/Brickwork/Blockwork	2		A
PR12			Mar 2012	
PR13	Drainage/Toilets/septic Tanks	2	Mar 2012	A
PR14	Access/Egress	2	Mar 2012	A
PR15	Fixed Scaffolding/Platform	2	Mar 2012	A
SIG01	Working on Signals (Semaphore & Coloured Light), includes working on Signal Post and Gantry	3	Jul 2013	A
SIG02	Working on Point Equipment(Powered and Mechanical)	4	Jul 2013	A
SIG03	Working on Train Detection, Track Circuits and Bonds	2	Mar 2012	A
SIG04	Working on Train Protection Equipment	2	Mar 2012	A
SIG05	Working on Electrical apparatus (relay Rooms, REBs, IECCs and location cases	2	Mar 2012	A
SIG06	Working in Signal boxes	2	Mar 2012	A
SIG07	Working on Oil Lamps	2	Mar 2012	A
SIG08	Working on Ground Frames	2	Mar 2012	A
SIG09	Working on Level Crossings	2	Mar 2012	A
SIG10	Working on Signal wire Runs, Rodding, Treadles and Plungers	3	Jul 2013	A
SIG11	Working on Control and Interface Systems	2	Mar 2012	A
SIG12	Working on Hot Axle Box Detectors	2	Mar 2012	A
SIG13	Repairing and Jointing Cables	2	Mar 2012	A
SIG14	Working on CCTV Equipment	2	Mar 2012	Α
SIG15	Working on Lineside Services, Cable Routes and Troughing	3	Jul 2013	Α
SIG16	Working on Miscellaneous Signalling Equipment	2	Mar 2012	Α
SP01	Use of Abrasive Wheels and Angle Grinders	3	Jun 2014	Α
SP02	Use of Chainsaws	3	Mar 2012	A
SP03	Use of Cartridge Tools	2	Mar 2012	Α
SP04	Use of Hand Held Power Tools	2	Mar 2012	A
SP05	Use of Cable Avoidance Tool (CAT)	2	Mar 2012	Α
SP06	Use of Cobra TT / Hilti TE905 Tamping Hammers	3	Mar 2012	Α
SP07	Use of Iron Men	2	Mar 2012	Α
SP08	Use of Manual Trolleys / Rail Skate / Scooter	2	Mar 2012	Α
SP09	Use of Impact Wrench	2	Mar 2012	Α
SP10	Use of Rail & Non-Rail Disc Cutters	4	Jun 2014	Α
SP11	Use of Jacks	2	Mar 2012	Α
SP12	Use of Portable and Welding Generators	2	Mar 2012	Α
SP13	Use of Permaquip / Geismar THR542 Stressing Equipment	3	Mar 2012	Α
SP14	Use of Rail Grinders	3	Sep 2018	Α

NR/L3/MTC/RCS0216/	Title (and Sections, if applicable)	Issue	Issue Date	Price
SP15	Use of Rail / Sleeper Drill	2	Mar 2012	А
SP16	Use of Site Lights	3	Mar 2012	Α
SP17	Use of Rail Mounted Coachscrewing Machines	2	Mar 2012	Α
SP18	Use of Rail Mounted Clipping Machines	3	Mar 2012	Α
SP19	Use of Hydraulic Crimping Equipment	2	Mar 2012	Α
SP20	Use of Weld Trimmer	2	Mar 2012	A
SP21	Use of Brush Cutter / Strimmer / Hedge Trimmer / Mechanised Pole Saw	4	Mar 2012	A
SP22	Use of Electrode Ovens	2	Mar 2012	A
SP23		2	Mar 2012	A
	Use of Cold Bolt Expansion Equipment			
SP24	Use of Huck Gun	2	Mar 2012	A
SP25	Use of Hydraulic Power Packs	2	Mar 2012	A
SP27	Use of Trolley Mounted Gas Cylinder Frames	2	Mar 2012	Α
SP28	Use of Weld Alignment Devices	2	Mar 2012	Α
SP29	Use of Power Liner	1	Mar 2012	Α
SP30	Use of Leaf Blower	1	Jun 2014	Α
TA01	Working On or Near Electrical Overhead Line Equipment under NR/L3/ELP/25000 for Trial Areas	1	Sep 2019	В
TEL01	Cable Routes	3	Jul 2013	Α
TEL02	Copper, Fibre Optical Cables	2	Mar 2012	Α
TEL03	PETS	2	Mar 2012	Α
TEL04	Radio Systems	2	Mar 2012	Α
TEL05	Concentrators/Power Systems	2	Mar 2012	Α
TEL06	Cable Distribution Frames and Location cases	2	Mar 2012	Α
TEL07	Earth and Screening Systems	2	Mar 2012	Α
TEL08	Control Systems	2	Mar 2012	Α
TEL09	Lineside, non linesidephones, Plug Points and Tunnel Emergency Communication Systems (Pinch Wires)	2	Mar 2012	A
		2		A
TEL10	Digital Transmission systems	2	Mar 2012	_
TEL11	Equipment Rooms, REBs and FTN Sites		Mar 2012	A
TEL12	Station Information & Security Systems (SISS) and DOO Systems	2	Mar 2012	Α
TEL13	Working in Attics and Roof Spaces	2	Mar 2012	Α
TEL14	Climbing/Working up masts, Aerials or Poles	2	Mar 2012	Α
TEL15	Staple gun	2	Mar 2012	Α
TEL16	Water pumps	2	Mar 2012	Α
TEL17	Grease Filled Joints	2	Mar 2012	Α
TK00	Generic Track Risks	2	Mar 2012	Α
TK01	Track Patrol – Foot and Mechanical Section A – All Patrolling Section B – Foot Patrol Section C - Mechanical Patrol	2	Mar 2012	A
TK02	Track Inspections – Includes Longitudinal Timber and Flood	2	Mar 2012	Α
TK10	Unloading Ballast – Manually, from Train or OTP Section A – All Unloading Section B – Unloading Ballast from Train Section C – Unloading Ballast from OTP	2	Mar 2012	A
TK11	Working with Ballast – Regulate, Glue, Shoulder Clean, Contaminate, & Wet Beds	3	Mar 2012	Α
TK12	Use of Automatic Ballast Sampler	1	Mar 2012	Α
TK20	Fix/Fit/Remove Guage Stop Ends, restraint Plates and Tie and Stretcher Bars	3	Jun 2014	Α
TK30	Ultrasonic Testing	3	Jun 2014	A
TK31	Magnetic Particle/Liquid Penetrant Testing	2	Mar 2012	A
TK40		3	Mar 2012	A
17,40	Working with Rail- Jointed, Check and CWR Section A – All tasks Section B – Additional Requirements for CWR Section C – Additional Requirements for Insulated Block Joints Section D - Additional Requirements for Fish Plate Renewal	3	Mar 2012	A
TK41	Adjust Rail Expansion Gap and Switch	2	Mar 2012	Α
TK42	Stressing CWR and stress monitoring (Not CWR)	2	Mar 2012	Α
TK43	Pull Through and Plug Timber	2	Mar 2012	Α
TK44	Stone Blowing Hand Held	2	Mar 2012	Α
TK45	Rail Mounted Lubricators and Cold Bolt hole Expansion	2	Mar 2012	A
TK46	Track Geometry marking - Paint	2	Mar 2012	A
TK48	Cold Bolt Hole Expansion	1	Mar 2012	A
TK49	Use of Panpuller – Remove Frozen Clips	3	Mar 2012	A
TK50	Working with Switches and Crossings Section A – All tasks	4	Jun 2014	A
	Section B – Work only to be Undertaken in a Green Zone			

NR/L3/MTC/RCS0216/	Title (and Sections, if applicable)	Issue	Issue Date	Price
TK51	S&C Cast Crossing Crack Monitoring	2	Mar 2012	Α
TK52	Renew Crossing, Half Set of Switches and Check Rails	2	Mar 2012	Α
TK53	Change Bearers Timber and Concrete	2	Mar 2012	Α
TK54	Change Sleepers Timber and Concrete Section A – All Tasks Timber and Concrete Section B – Wooden Sleepers Plain Line	3	Mar 2012	A
TK55	Switch Diamond – White Paint	3	Jun 2014	Α
TK61	Alumino Thermic Welding	3	Sep 2019	Α
TK62	Electric Arc Welding	3	Sep 2019	Α
TK63	Erection, Dismantling and Use of Welding Tents/Umbrella and Support clamp	2	Mar 2012	Α
TK64	Oxygen Fuel Gas Cutting and Heating	3	Sep 2019	Α

NR/L3/MTC/SE0089	New Starters Mentoring (Passport Scheme) Issue 2; Jun 08	Compliance	Replaces
		26/08/08	NR/PRC/MTC/SE0089 lss 1; May 06

The purpose of this procedure is to ensure that the Maintenance function:

- fully understands the implications of new employees' perception of risk.
- understands and manages the needs of new employees.
- · correctly incorporates new employees into the workforce, allowing them the time and variety of work to increase their experience levels.
- identifies inability within a new or transferred member of staff to comply with the requirements of company and Railway Group requirements in an environment which exposes them to the minimum of risk.

Price: C

NR/L3/MTC/SE0090	Health & Safety Notice Boards Issue 3; Jun 10	Compliance	Replaces
		04/09/10	NR/L3/MTC/SE0090 Iss 2; Jun 08

This document details the minimum requirements for Health & Safety Notice Boards and offers a standardised approach to the content of Health and Safety Notice Boards. The document aims to provide a consistency of approach to the presentation of Health and Safety information to Network Rail Maintenance staff

Price: C

NR/L3/MTC/SE0091	Worksafe Review Procedure Issue 2; Jun 08	Compliance 26/08/08	Replaces NR/PRC/MTC/SE0091 Iss 1; Jun 06

This document is to provide maintenance staff, either directly employed by Network Rail or via a third party, with a mechanism to deal with the review of situations where staff had felt that they or others may have been in serious or imminent danger and have used the Network Rail worksafe procedure NR/SP/OHS/00112.

Price: B

NR/L3/MTC/SE0115	Confined Spaces – Working and Entry Procedure	Compliance	Replaces
	Issue 2; Jun 08	26/08/08	NR/PRC/MTC/SE0115 Iss 1; Feb 06

This procedure defines the actions and controls to be applied before entering any Confined Space, to ensure the work can be carried out safely and without risk of injury or death.

Price: C

NR/L3/MTC/SE0116	Work Activity Risk Management Issue 2; Jun 08	Compliance	Replaces
		26/08/08	NR/L3/MTC/SE0116 Iss 1; Dec 07

This procedure describes the process by which the Maintenance function will:

- assess new risks for routine and non-routine work activities carried out in Maintenance
- document and make available the findings from those risk assessments to Maintenance employees
- ensure the principles described in NR/SP/OHS/00102 are applied when carrying out Risk Assessments for new tasks in Maintenance

Price: C

NR/L3/MTC/SE0120	Supply and Maintenance of Personal Protective Equipment	Compliance	Replaces
	Issue 2; Jun 08	26/08/08	NR/PRC/MTC/SE0120 Iss 1; Dec 06

The purpose of this document is to describe how Network Rail complies with the Personal Protective Equipment (PPE) at Work Regulations, 1992. The procedure enables managers to ensure that suitable PPE is provided where staff may be exposed to a risk to their health or safety while at work.

Price: B

NR/L3/MTC/SE0195	Hand Arm Vibration Management Issue 3; Mar 10	Compliance	Replaces
		01/12/08	NR/L3/MTC/SE0195 lss 2; Dec 08

This standards details the process by which Infrastructure Maintenance:

- Assess the risks to Infrastructure Maintenance function employees performing tasks with hand held tools and machines which have the
 potential to cause Hand Arm Vibration Syndrome (HAVS) or carpal tunnel syndrome;
- Identify Infrastructure Maintenance employees affected into the prescribed level of necessary health surveillance;
- Comply with the requirements described in NR/L2/OHS/00113 are applied when carrying out health surveillance with Infrastructure Maintenance.

Price: C

NR/L3/MTC/SE0206 Introduction and Management of Lookout Operated Warning System (LOWS) Equipment Issue 1; Mar 09 Compliance 06/06/09 New at Issue 71

The purpose of this procedure is to detail the arrangements to manage the safe, consistent introduction and management of Lookout Operated Warning Sytems (LOWS) equipment into operational use on Network Rail infrastructure by Maintenance Delivery Units and other Network Rail delivery functions.

Price: D

NR/L3/MTC/SE0207 Use of Lookout Operated Warning System (LOWS) Compliance Replaces
Equipment Issue 1; Mar 09 06/06/09 New at Issue 71

The purpose of this work instruction is to detail the consistent set up and operation of Lookout Operated Warning System (LOWS) equipment in use on the infrastructure

Price: C (Contains NR/BS/LI/242 (Expired))

NR/L3/MTC/SE0212 Management of Contractors Issue 2; Mar 12 Compliance 02/06/12 Replaces NR/L3/MTC/SE0212 Iss 1; Sep 09

The purpose of this standard is to describe the controls to be applied in the safety management of Contractors undertaking work for the Network Operations (Maintenance) function in order to manage the imported safety risk.

Price: D

NR/L3/MTC/SE0220 Working Safely at Height Manual Issue 1; Dec 10 Compliance 04/03/12 Replaces New at Issue 78

This standard defines the processes to be followed within Network Rail Infrastructure Maintenance to enable employees who carry out work at heights to do so safely, and within the requirements of the Network Rail Policy NR/L2/OHS/022.

Price: E

NR/L3/MTC/SG0019 Failure Escalation of Servo Type Hot Axle Bearing Detector (HABD) Equipment Issue 2; Aug 08 Compliance 26/08/08 Replaces NR/PRC/MTC/SG0019 Iss 1; Feb 06

This document covers the failure escalation process for failures of HABD equipment on Network Rail infrastructure.

Price: C

NR/L3/MTC/TE0066 Inspection and Surveillance of Telecoms Activities Compliance Replaces
| Issue 2; Aug 08 | 26/08/08 | NR/PRC/MTC/TE0066 Iss 1; Oct 06 |

The purpose of this document is to define the process, roles and responsibilities for the inspection and surveillance of operational telecoms activities as laid out in company standard NR/SP/TEL/30033.

Price: B

Guidance Notes

NR/GN/MTC/00011 Stock Rail Bolt Torque Application Issue 1; Aug 05 Replaces

This guidance note concentrates primarily on stock rail bolts specifically. The principles for effective torque application can also however be adopted for some other switch and crossing bolts.

Price: B

NR/GN/MTC/MG0226 Infrastructure Maintenance Restructure - Guidance on the Track and Off Track Replaces Organisation Issue 2; Sep 10

This guidance note is principally aimed at Track Maintenance Engineers, Section Managers and the Section Supervisors who assist them. However, it should also be a useful reference document for Planners, Administrators, and other front line employees and contractors. The purpose of this document is to:

- 1. Explain how the new organisation (Maintenance Restructure Phase 2bc) is designed to operate.
- 2. Communicate how productivity is measured and detail ways in which it can be maximised

MTC Guidance / SINs

NR/GN/MTC/MG0227 Infrastructure Maintenance Restructure - Guidance on the Electrification & Replaces Plant Organisation Issue 2; Sep 10

This guidance note is principally aimed at Electrification and Plant Engineers, Section Managers and the Section Supervisors who assist them. However, it should also be a useful reference document for Planners, Administrators, and other front line employees and contractors. The purpose of this document is to:

- 1. Explain how the new organisation (Maintenance Restructure Phase 2bc) is designed to operate.
- 2. Communicate how productivity is measured and detail ways in which it can be maximised

Price: D

NR/GN/MTC/MG0228 Infrastructure Maintenance Restructure - Guidance on the Signalling Replaces Organisation Issue 2; Sep 10

This guidance note is principally aimed at Signalling & Telecommunication Maintenance Engineers, Section Managers and the Section Supervisors who assist them. However, it should also be a useful reference document for Planners, Planner/Administrators, Administrators, and other front line employees and contractors.

The purpose of this document is to:

- 1. Explain how the new organisation (Maintenance Restructure Phase 2bc) is designed to operate.
- 2. Communicate how productivity is measured and detail ways in which it can be maximised

Price: D

Special Inspection Notices

NR/SIN/184	Control and Documentation of Maintenance Boundaries	Compliance	Replaces
	(Track) Issue 1; Jan 19	15/09/20	New at Issue 111

The purpose of this Special Inspection Notice (SIN) is to establish and agree a single point for track maintenance boundaries. To achieve this gaps and overlaps will be corrected and demarcation signs will be installed then logged into the Ellipse system. The SIN will also put into place mitigating action to address any gaps or overlaps mitigating immediate risk.

Price: D includes Excel document. Additional video available, see page 15 for further information

4.13 INTEGRATED RISK
RSK
Level 1 / 2

4.13 INTEGRATED RISK

Level '

 NR/L1/RSK/001
 Network Rail Risk Policy Issue 3; Sep 19
 Compliance 07/12/19
 Replaces NR/L1/RSK/001 Iss 2; Mar 18

This document outlines the mandated requirements for the management of risk (threat and opportunity) within Network Rail. It provides an overview of the risk management processes and procedures in place and what is required to satisfy corporate governance requirements. This policy is in place as part of the Enterprise Risk Management Framework (ERMF).

The ERMF has been developed to support the successful delivery of Network Rail's business objectives and regulatory obligations.

Price: C

Level 2

NR/L2/RSK/001 Enterprise Risk Management Issue 3; Sep 19 Compliance Replaces 07/12/19 NR/L2/RSK/001 Iss 2; Sep 18

This standard sets out a principle-based approach for the management of Enterprise Risks in Network Rail to enable:

- a) the effective and consistent management of all risks to strategic objectives;
- b) risks to be managed in accordance with NR/L1/RSK/001 and Board approved corporate risk appetite statements;
- c) the identification, prioritisation and management of interrelated enterprise risks to support successful delivery of the Company's strategic objectives;
- d) strategic objectives to be managed in accordance with the UK Corporate Governance Code and governance requirements under licence condition 15 of the Network Licence; and
- e) clarity on risks which Network Rail have responsibility to manage as part of a wider set of industry risk mitigation activity.

4.14 INVESTMENT PROJECTS

Std Func Procs / Level 1 / 2

4.14 INVESTMENT PROJECTS

Standard Functional Procedures

NR/PRC/MPI/CP0037 Use of Work Activity Risk Assessment in a Safe System of Compliance 09/06

Work (P&E). Issue 1; Jul 06 New; Issue 1 not released.

This Standard Project Procedure describes how work activities are assessed in line with NR/SP/OHS/00102 "Work Activity Risk Assessment" and how the resulting control measures from Work Activity Risk Assessments (WARA) are to be used when setting up a Safe System of Work.

Price: C

NR/PRC/MPI/ST0029 Signalling Scheme Plan Number Controls Issue 2; Apr 06 Compliance Replaces

New; Issue 1 not released.

This document is designed to provide a clear guide to the process for allocation of signalling scheme plan numbers to be adopted in respect of all schemes that make alterations or otherwise impact on the functionality of signalling installations on Network Rail Controlled infrastructure.

Price: B

NR/PRC/MPI/TK0022 Critical Rail Temperature (CRT) Management Plan Compliance Replaces

Issue 1; Dec 05

The purpose of this document is to define procedures that are to be followed for the identification, recording and management of sites requiring CRT management by MP&I track Renewals. This procedure does not have precedence over the requirements of RT/CE/S/011.

Price: C

NR/L1/INI/P3M/100 Project, Programme and Portfolio Management (P3M) Compliance Replaces Framework Policy Issue 1; Sep 17 31/03/18 New at Issue 105

Network Rail delivers in excess of £2.5bn of CAPEX investment into use on the operation railway every year; this investment is delivered through

projects and programmes initiated through our internal Long Term Planning process undertaken by the Systems Operator or directly remitted by an external Client/Funder.

Clarity of requirements, control and transparency in delivery, and the capability to provide assurance to our stakeholders that funding is being effectively managed provides confidence that the benefits, outcomes, and outputs remitted will be delivered.

Network Rail achieves this level of control through the project, programme and portfolio management (P3M) framework, implementation of which will reduce the reputational and financial risk related to the delivery of complex projects.

Price: C

Level 2

NR/L2/INI/0300 Integrated Engineering Lifecycle for Projects (IELCP) Compliance Issue 1; Mar 19 07/09/19 New at Issue 111

The Integrated Engineering Lifecycle for Projects (IELCP) ties together the projects engineering activities, and acts as the integration, assurance and control layer between GRIP and the individual engineering discipline activities.

Price: D Includes Excel Content

NR/L2/INI/02009 Engineering Management for Projects Issue 6; Sep 15 Compliance NR/L2/INI/02009 Iss 5; Jun 11

This issue primarily seeks to align Network Rail engineering practices with UK and EU legislative instruments specifically the Construction (Design and Management) Regulations and the Common Safety Methods for Risk Evaluation and Assessment.

Includes Excel Content Price: E Standard only; Complete, F See below for details of modules and individual pricing

NR/L2/INI/02009/	Module	Issue	Issue Date	Price
01	Roles, responsibilities and accountabilities	1	Sep 15	D
02	Authority to Work (AtW) Competence Requirements	1	Sep 15	С

NR/L2/INI/CP0061	Access Through Land Belonging to an Outside Party	Compliance	Replaces
	Issue 1; Mar 09	06/06/09	New at Issue 71

This Standard is applicable to all Infrastructure Investment disciplines and should be adhered to when an outside party has been identified as having an interest in the delivery of any project. The standard identifies how the delivery team will manage outside interests, what is required from the delivery team during the life cycle of the project and finally where and when the standard must be used.

INI (

NI (IVIPI) Level 2

NR/L2/INI/CP0070	Principal Contractor Licensing Scheme Issue 5; Jun 17	Compliance	Replaces
		02/09/17	NR/L2/INI/CP0070 Iss 4; Jun 14

The implementation of this standard enables Network Rail to:

4.14 INVESTMENT PROJECTS

 verify that organisations/internal duty holders have the capability to discharge Principal Contractor (PC) duties when undertaking construction work where Network Rail is the client; and

provide ongoing assurance that the organisations/internal duty holders capabilities are maintained or improved.

Price: D

NR/L2/INI/CP0075	Entry into Operational Service Issue 2; Dec 19	Compliance	Replaces
		07/03/2020	NR/L2/INI/CP0075 lss 1; Mar 11

This purpose of this standard is to describe how Network Rail, as Infrastructure Manager, undertakes Entry Into Operational Service (EIS) of new or altered Railway Infrastructure. This is achieved by the demonstration that the assets provided, whether new, temporary or legacy assets, are suitable, sufficient and correctly configured to provide for the safe functional operational requirements of the Railway Infrastructure. This mitigates risks associated with the EIS of new or changed assets.

Price: D Includes Excel Content

NR/L2/INI/EDT/CP0091	Specification for Computer Aided Design	Compliance	Replaces
	Issue 4; Dec 18	02/03/19	NR/L2/INI/EDT/CP0091
			Iss 3; Dec 17

The purpose of this standard is to specify requirements relating to the production of Computer Aided Design (CAD) files for models and drawings representing railway infrastructure and property.

Price: D

NR/L2/INI/P3M/101	Governance for Railway Investment Projects (GRIP) –	Compliance	Replaces
	Projects (formerly NR/L1/INI/PM/GRIP/100) Issue 5; Sep 17	31/03/18	NR/L1/INI/PM/GRIP/100 Iss 4
			NR/L3/INI/PG115/PS/001 Iss 3

"Governance for Railway Investment Projects" (GRIP) describes how Network Rail manages and controls projects that enhance or renew the national rail network. It forms part of the project, programme and portfolio (P3M) framework and outlines the six Level 3 standards for projects.

Price: D

NR/L2/INI/P3M/102	Investment Decision Framework and Programme Delivery	Compliance	Replaces
	Lifecycle Issue 3; Mar 19	07/12/19	NR/L1/INI/PM/GRIP/102 Iss 2

This standard refers to 2 key process frameworks:

Investment Decision Framework, and

 Programme Delivery Lifecycle, which replaces the previous GRIP for Programmes lifecycle for the development and delivery of infrastructure programmes.

Price: D

NR/L2/INI/P3M/104	Network Rail Requirements (formerly NR/L1/INI/CP0095)	Compliance	Replaces
	Issue 2; Sep 17	31/03/18	NR/L1/INI/CP0095 Iss 1

The purpose of this standard is to further Network Rail's commitment to embedding consistent requirements practice across its business; not only to improve project and programme outcomes, but to reduce costs, and to meet client expectations, legislative governance and assurance requirements.

Price: C

NR/L2/INI/P3M/105	Assurance of Project, Programme and Portfolio Delivery	Compliance	Replaces
	Issue 2; Mar 19	01/06/19	NR/L2/INI/P3M/105 lss 1; Dec 17

The purpose of this standard is to describe the Network Rail assurance activities undertaken in relation to the renewal and enhancement project, programme and portfolio (P3M) framework and identify who is accountable for carrying out the activities. The assurance activities provide Network Rail with oversight and confidence in the progress of its infrastructure portfolio (renewals and enhancements).

Price: C

NR/L2/INI/P3M/106	Risk Management for Project, Programme and Portfolio	Compliance	Replaces
	Delivery Issue 1; Dec 19	07/03/2020	New at Issue 114

This standard sets out a principle-based approach for the management of project, programme and portfolio (P3M) risks in Network Rail to enable:

- a) the effective and consistent management of P3M Risk;
- b) an understanding of delivery confidence; and
- c) P3M risks to be managed in accordance with NR/L1/RSK/001.

4.14 INVESTMENT PROJECTS

ш	T	7	-2

NR/L3/INI/CI0029	Project Procedure for Land Negotiations (Temporary and	Compliance	Replaces
	Permanent) Issue 2: Jun 08	26/08/08	NR/PRC/MPI/Cl0029 Iss 1: Sep 05

The objective of the revised approach is to provide a consistent, cost effective and transparent approach to dealing with property negotiations. This SPP sets out the procedures to be adopted in negotiations on future land deals, recognising that, wherever possible, it will be Network Rail's preference to agree reasonable terms through negotiation.

Price: C

NR/L3/INI/CP0036 The Provision of Welfare Facilities Issue 4; Aug 08 Compliance 26/08/08 Replaces NR/L3/INI/CP0036 Iss 3; Mar 08

The purpose and intent of this document is to ensure all personnel working on P&E sites are provided with welfare facilities that are clean, comprehensively maintained and fit for purpose.

Price: C

NR/L3/INI/CP0063 Piling Adjacent to the Running Line Issue 1; Mar 10 Compliance 05/06/10 Replaces New at Issue 75

This document will define the minimum standards which must be adopted for all piling works to be undertaken adjacent to an operational railway. It is also intended to assist the designers and operational teams of both Network Rail and outside party constructors/developers to understand, at an early stage, the constraints which may be imposed on the design solution selected.

Price: D

NR/L3/INI/CP0064 Delivering Works Within Possessions Issue 5; Jun 17 Compliance 02/12/17 Replaces NR/L3/INI/CP0064 Iss 4; Sep 14

Network Rail is fully committed to reducing the number of possession overruns and their impact on both the travelling public and operational railway. The processes and controls contained within NR/L3/INI/CP0064 are key to achieving this.

Price: E

NR/L3/INI/CP0074 Project Advice Note (PAN) Process Issue 1; Sep 10 Compliance Replaces
04/12/10 New at Issue 77

The purpose of this standard is to provide a mechanism by which formal advice and instructions may be communicated rapidly in a consistent way within a Programme, an engineering discipline or an engineering team within a Programme.

Price: C

Associated Document

NR/L3/INI/CP0074/	Module	Issue	Issue Date	Price
F0030	PAN (Project Advice Note) Register	28	Dec 2019	Α

NR/L3/INI/CP0077	Signalling Pre-Commissioning Verification Requirements	Compliance	Replaces
	Issue 1; Mar 11	04/06/11	New at Issue 79

This standard describes the requirements for undertaking pre-commissioning verification prior to commencing a major signalling commissioning. The standard identifies documentation required to be produced prior to commissioning, details responsibilities for production and associated timescales which are clearly linked to points in time prior to the commissioning date in order that workload can be prioritised in a timely manner. This standard is required to be read in conjunction with NR/L3/INI/CP0064 and specifies additional requirements regarding Delivering Work within Possessions.

Price: D

NR/L3/INI/P3M/106 Risk Management for Project, Programme and Portfolio Compliance Replaces
Delivery Issue 1; Dec 19 31/03/18 New at Issue 114

This standard sets out a principle-based approach for the management of project, programme and portfolio (P3M) risks in Network Rail to enable:

- a) the effective and consistent management of P3M Risk;
- b) an understanding of delivery confidence; and
- c) P3M risks to be managed in accordance with NR/L1/RSK/001.

Price: D

NR/L3/INI/P3M/120 Governance for Railway Investment Projects (GRIP) – Compliance Starting a Project Issue 1; Sep 17 Sep 17 Sep 17 Sep 17 New at Issue 105

The overall purpose of this standard is to record the activities to be undertaken when supporting development on behalf of a Sponsor. This is in accordance with the Clienting Principles.

INI (MPI) Level 3

4.14 INVESTMENT PROJECTS

NR/L3/INI/P3M/121 Governance for Railway Investment Projects (GRIP) – Compliance Replaces
Initiating a Project Issue 1; Sep 17 31/03/18 New at Issue 105

The purpose of this standard is to mandate that all projects define core project management activities for the management of the project and assessment of its overall success.

Price: C

NR/L3/INI/P3M/122 Governance for Railway Investment Projects (GRIP) - Compliance Replaces
Leading a Project Issue 1; Sep 17 31/03/18 New at Issue 105

This standard describes how Network Rail sponsors capital investment in the railway infrastructure across all lifecycle stages.

Price: C

NR/L3/INI/P3M/123 Governance for Railway Investment Projects (GRIP) - Compliance Controlling a Stage Issue 1; Sep 17 Sep 17 Replaces New at Issue 105

The purpose of this standard is to define and mandate the processes for controlling individual project stages from initial concept to close out.

Price: C

NR/L3/INI/P3M/124 Governance for Railway Investment Projects (GRIP) - Compliance Replaces
Managing a Stage Boundary Issue 1; Sep 17 31/03/18 New at Issue 105

The purpose of this standard is to:

· provide a fixed point at which acceptance for the project product is confirmed; or

· confirm that the project has nothing more to contribute by continuing.

Price: C

NR/L3/INI/P3M/125 Governance for Railway Investment Projects (GRIP) - Closing a Project Issue 1; Sep 17 Compliance 31/03/18 Replaces New at Issue 105

The purpose of this standard is to:

provide a fixed point at which acceptance for the project product is confirmed;

- recognise that objectives set out in the original Project Initiation Documentation (PID) have been achieved/approved changes to these objectives have been achieved; or
- confirm that the project has nothing more to contribute by continuation.

Price: C

NR/L3/INI/P3M/126 Network Rail Requirements Manual Issue 1; Sep 17 Compliance Replaces 31/03/18 New at Issue 105

This manual and its associated modules provide details on how the requirements principles set out in NR/L2/INI/P3M/104 are to be implemented.

Price: C Standard only; Complete, E See below for details of modules and individual pricing

NR/L3/INI/P3M/126/	Module	Issue	Issue Date	Price
01	The Network Rail Requirements Framework	1	Sep 17	С
02	Requirements Development and Management	1	Sep 17	С
03	Project Delivery Standard Specification (PDSS)	1	Sep 17	В

NR/L3/INI/P3M/127	Peer Reviews of Project and Programme Delivery	Compliance	Replaces	
	Issue 2; Mar 19	01/06/19	NR/L3/INI/P3M/127 Iss 1	

The purpose of this standard is to describe where Peer Reviews fit into Network Rail's assurance activities as described in NR/L2/INI/P3M/105. The assurance activities provide Network Rail with an oversight and confidence in the progress of its infrastructure portfolio.

Price: D

NR/L3/INI/P3M/128	Project, Programme and Portfolio Management (P3M),	Compliance	Replaces
	Commercial and Engineering Functions Assurance	01/06/19	NR/L3/INI/P3M/128 Iss 1
	Issue 2; Mar 19		

The purpose of this standard is to describe the Network Rail assurance activities undertaken in relation to the project, programme and portfolio framework (P3M), and to identify who is accountable for carrying out the activities. The assurance activities provide Network Rail with oversight and confidence in the progress of its infrastructure portfolio and that the correct governance is being adhered to. This standard further supports and defines the controls, processes, responsibilities and accountabilities defined NR/L2/INI/P3M/105, which include the "Lines of Defence" model, see appendix A, for the assurance of activity undertaken in accordance with the P3M framework (NR/L1/INI/P3M/100).

NR/L3/INI/P3M/129	Planning and Scheduling Manual Issue 1; Jun 18	Compliance	Replaces
		01/09/18	NR/L3/INI/PG115/BIS/002 Iss 2

This manual provides guidance and mandated requirements for planning and scheduling. The modules with this manual define and mandate the schedule requirements to develop and maintain quality project schedules.

Price: C Standard only; Complete, D See below for details of modules and individual pricing

NR/L3/INI/P3M/129/	Module	Issue	Issue Date	Price
01	Schedule Adherence	1	Jun 2018	С

NR/L3/INI/P3M/130	Controls Manual Issue 1; Mar 18	Compliance	Replaces
		01/09/18	See below

Replaces: NR/L3/INI/PG115/PS/015 Iss 2, NR/L3/INI/PG115/PS/016 Iss 2, NR/L3/INI/PG115/PS/017 Iss 1

The purpose of this manual and its modules is to define and mandate the processes for controlling individual project stages from initial concept to close out. It supports NR/L3/INI/P3M/123 which is included in the P3M Framework, NR/L2/INI/P3M/101.

Price: B Standard only; Complete, D See below for details of modules and individual pricing

NR/L3/INI/P3M/130/	Module	Issue	Issue Date	Price
01	Earned Value Management	1	Mar 18	С

NR/L3/INI/P3M/131	Document Management Manual Issue 2; Dec 18	Compliance	Replaces
		02/03/19	NR/L3/INI/P3M/131 Iss 1: Mar 18

This manual specifies the Document management procedures. This manual and its modules define how documentation of all kinds should be managed from conception to close out.

Price: C Standard only; Complete, E See below for details of modules and individual pricing

NR/L3/INI/P3M/131/	Module	Issue	Issue Date	Price
01	Document Management Procedure	1	Mar 18	С
02	Document Referencing	1	Dec 18	D

NR/L3/INI/P3M/132	Portfolio Integration Manual Issue 1; Mar 18	Compliance	Replaces
		01/09/18	New at Issue 107

This manual specifies the Consolidated Planning and the Prioritisation Processes. This manual and its modules provides visibility of planned requirements for key resources to inform the future resourcing needs of the business and provides a prioritisation process to identify the methods to be followed in order to identify the key projects to take place.

Price: C Standard only; Complete, D See below for details of modules and individual pricing

NR/L3/INI/P3M/132/	Module	Issue	Issue Date	Price
01	Consolidated Planning	1	Mar 18	С
02	Prioritisation Process	1	Mar 18	С

NR/L3/INI/P3M/133	Consolidated Assurance of Project, Programme and Portfolio	Compliance	Replaces
	Delivery Issue 1; Mar 19	01/06/19	New at Issue 111

The purpose of this standard is to describe the Network Rail assurance process and activities undertaken in relation to the Consolidated Assurance process which sits within the P3M assurance framework. It will identify who is accountable for carrying out the activities. The assurance activities provide Network Rail with oversight and confidence in the progress of its infrastructure portfolio and that the correct governance is being adhered to. This standard further supports and defines the controls, processes, responsibilities and accountabilities defined NR/L2/INI/P3M/105, which include the "Lines of Defence" model, see appendix A, for the assurance of activity undertaken in accordance with the P3M framework (NR/L1/INI/P3M/100).

Price: C

NR/L3/INI/P3M/134	Quantitive Cost Risk Assessment (QCRA) for Project,	Compliance	Replaces
	Programme and Portfolio Delivery Issue 1; Dec 19	07/03/2020	New at Issue 114

The purpose of this standard is to describe the requirements for conducting a Quantitative Cost Risk Assessment (QCRA). The purpose of a QCRA is to assess the combined effect of identified risks using computerised statistical modelling techniques to understand overall delivery confidence against cost to inform management response.

Price: C

NR/L3/INI/P3M/135	Quantitive Schedule Risk Assessment (QSRA) for Project,	Compliance	Replaces
	Programme and Portfolio Delivery Issue 1; Dec 19	07/03/2020	New at Issue 114

The purpose of this standard is to describe the requirements for conducting a Quantitative Schedule Risk Assessment (QSRA). The purpose of a QSRA is to assess the combined effect of identified risks using computerised statistical modelling techniques to understand overall delivery confidence against schedule to inform management response.

4.14 INVESTMENT PROJECTS

INI (MPI) Guidance

NR/L3/INI/TK0027 Test and Inspection Plan Issue 2; Jun 08 Compliance Replaces
26/08/08 NR/PRC/MPI/TK0027 Iss 1; Jan 06

This document defines the procedures that must be followed and the documentation that must be used for recording hidden works compliance to NR Standards, site particular specifications and the contract technical specification, on track renewal sites delivered by the MP&I (Track) Programme.

Price: B

NR/L3/INI/TK0040	Reporting of Track Unit Rates (part of the Network Rail Cost	Compliance	Replaces
	Analysis Framework) Issue 2; Jun 08	26/08/08	NR/PRC/MPI/TK0040 Iss 1; May 06

Unit costs and output measurements are required for:

- · Monitoring and reviewing efficiency
- · Providing cost data for developing the Business Plan.
- · Measuring contractor performance
- Benchmarking contractors and Business Units

Price: C

	Guidance Notes		
NR/GN/INI/001	Guidance on the Management of Door to Door Work and Travel Time Issue 1; Dec 08	Compliance n/a	Replaces New at Issue 70

Excessive work and travel time can import risk to the infrastructure and the workforce. This Guidance Note identifies Network Rail's minimum expectations with regards to employers discharging their duty of care under the Health & Safety at Work Act 1974 relating to the management of work and travel time.

Price: B

NR/GN/INI/0301	Integrated Engineering Lifecycle for Projects Guidance	Compliance	Replaces
	Manual Issue 1; Mar 19	n/a	New at Issue 111

The Integrated Engineering Lifecycle for Projects (IELCP) ties together the projects engineering activities, and acts as the integration, assurance and control layer between GRIP and the individual engineering discipline activities.

It applies an integrated systems approach for project engineering activities and processes to:

- · help increase consistency across all engineering projects;
- · check the right engineering activities are completed at the right time; and
- · manage and reduce the associated

Price: C Standard only; Complete, F See below for details of modules and individual pricing

NR/GN/INI/0301/	Module	Issue	Issue Date	Price
01	Integrated Engineering Lifecycle for Projects Phase A Supporting Information	1	Mar 19	С
02	Integrated Engineering Lifecycle for Projects Phase B Supporting Information	1	Mar 19	С
03	Integrated Engineering Lifecycle for Projects Phase C Supporting Information	1	Mar 19	С
04	Integrated Engineering Lifecycle for Projects Phase D Supporting Information	1	Mar 19	С
05	Integrated Engineering Lifecycle for Projects Phase E Supporting Information	1	Mar 19	С
06	Integrated Engineering Lifecycle for Projects Phase F Supporting Information	1	Mar 19	С
07	Integrated Engineering Lifecycle for Projects Phase A-F Diagrams	1	Mar 19	D
08	Integrated Engineering Lifecycle for Projects Phase Gate Guidance	1	Mar 19	С

NR/GN/INI/P3M/150	Sponsor's Handbook Issue 1; Mar 18	Compliance	Replaces
		n/a	New at Issue 107

This guidance note describes how Network Rail sponsors capital investment in the railway infrastructure across all lifecycle stages. It should be read in conjunction with NR/L3/INI/P3M/122.

This guidance note has been developed to mitigate the risk of investment being made or used inappropriately at any stage in the lifecycle. The aim is to protect tax payers or other party's capital investment which is being managed by Network Rail.

4.15 LEVEL CROSSINGS

evel '

NR/L1/XNG/100	Level Crossing Asset Policy Issue 2; Mar 20	Compliance	Replaces
		06/06/20	NR/I 1/XNG/100 Iss 1: Jun 16

The purpose of this document is to specify the asset management policy for the whole of the Network Rail Level Crossing estate.

The Level Crossing asset management policy seeks to optimise the performance, risk and cost of ownership of the Level Crossing estate across all of its life cycle stages from concept to disposal to deliver minimum whole life cost.

Price: E Standard only; Complete, F See below for details of modules and individual pricing

NR/L1/XNG/100	Module	Issue	Issue Date	Price
01	Workbank Planning	1	Sep 2017	D
02	Level Crossing Technology Strategy	2	Mar 2020	С
06	Level Crossing Asset Data and Information	2	Mar 2020	С

NR/L2/XNG/200	Supplementary Audible Warning Device (SAWD) for Footpath	Compliance	Replaces
	and Bridleway Level Crossing Systems Protected by a	04/03/17	New at Issue 102
	Whistle Board Issue 1; Dec 16		

The purpose of this product specification is to define the requirements of a supplementary Audible Warning Device (SAWD) for footpath and bridleway level crossing systems protected by a whistle board.

Price: C

NR/L2/XNG/300	Supplementary Audible Warning Device (SAWD) Route	Compliance	Replaces
	Business Process Issue 1; Jun 17	02/09/17	New at Issue 104

The purpose of this standard is to support the wider roll out and installation of Supplementary Audible Warning Devices (SAWDs) by setting out the maintenance arrangements that have been agreed for this product.

This supports management of the risk associated with footpath and bridleway level crossings that are protected by whistle boards.

Price: C

NR/L2/XNG/310	Product Specification for an Obstacle Detection System at	Compliance	Replaces
	Level Crossings Issue 1; Sep 18	01/12/18	New at Issue 109

This specification defines the requirements of an Obstacle Detection System for use at Manually Controlled Barriers with Obstacle Detection (MCB-OD) level crossings and any similar crossing type that might be introduced later. It allows the procurement of an Obstacle Detection System that can be used at level crossings, in particular MCB-OD with minimum changes and at other level crossings where reduction in risk or automation is required.

Price: E

NR/L2/XNG/30020	Level Crossings Design Handbook Issue 1; Jun 19	Compliance	Replaces
		07/09/19	New at Issue 112

This manual sets out requirements to enable design of level crossing systems and supports:

- a) safe development and design of new and altered level crossing systems impacting on Network Rail controlled infrastructure;
- b) safe interfaces between the level crossing and its users (both on the railway and those wishing to cross it);
- c) client's specified requirements being met by systems and designs that are fit for purpose.

Price: B Standard only; Complete E Includes Excel Content See below for details of modules and individual pricing

NR/L2/XNG/30020	Module	Issue	Issue Date	Price
G22	Efficient Delivery Guidance for Overlay Miniature Stop Light Level Crossings	1	Jun 2019	E*

* Includes Excel Content

Guidance Notes

NR/GN/XNG/30048	Index of Level Crossing Bowties Issue 1; Sep 19	Compliance	Replaces
		NA	New at Issue 113

This document provides the index and version control to the Level Crossings Bowties. Bowties are diagrams that are used to visualise how risks are managed.

Price: B Standard only; Complete Phone

‡ Owing to their size, these modules are available as digital downloads only. See below for details of modules

NR/GN/XNG/30048	Module	Issue	Issue Date	Price
01	Level Crossing Bow Tie - Animal, vehicle, object or person on the line at risk of collision	1	Sep 2019	#
02	Level Crossing Bow Tie – Incident on or near Level Crossing not involving a railway vehicle	1	Sep 2019	‡

Special Inspection Notices

NR/SIN/158	Level Crossing Pedestal Trunion Bolts Issue 1; Nov 16	Compliance	Replaces
		09/12/17	New at Issue 102

The purpose of this Special Inspection Notice (SIN) is to inspect and replace all pedestal trunnion bolts fitted to BR985 hydraulic barrier packs.

Price: C

NR/SIN/160	Covtec Supplementary Audible Warning Device (SAWD)	Compliance	Replaces
	Issue 1; Dec 16	30/04/17	New at Issue 103

This Special Inspection Notice (SIN) is issued to obtain confirmation that all Supplementary Audible Warning Devices (SAWDs) installed at level crossings meet the site selection criteria set out in NR/L2/SIG/30038 and have faulting and maintenance contracts in place with the manufacturer.

Price: C

NR/SIN/165	Special Inspection of AOCL/AOCL+B and ABCL Level	Compliance	Replaces
	Crossings Including Power Supplies Issue 1; Sep 17	16/03/18	New at Issue 105

The purpose of this Special Inspection Notice (SIN) is to:

a) Review the power supply arrangements in place at all types of automatic locally monitored level crossings.

b) Evaluate the practicality of remote condition monitoring of the power supply system, and key sub-systems whose failure can have the same effect as loss of power supply, at all locally monitored level crossings, so that prompt action can be taken to manage the failure.

Price: C

NR/SIN/166	Inspection of Howells Re-Engineered Level Crossing Power	Compliance	Replaces
	Packs Issue 1; May 17	22/10/17	New at Issue 104

The purpose of this Special Inspection Notice (SIN) is to:

- · Inspect all top trunnion coupling arrangements on Howells Re-Engineered BR985 level crossing power packs; and
- to take action to eliminate the risk of binding on the external damping assembly.

Price: C Im Includes Excel Content

NR/SIN/170	Manage Risk of Extended Closure Times at Automatic Level	Compliance	Replaces
	Crossings Issue 2; Feb 19	30/06/19	NR/SIN/170 lss 1; Mar 18

This Special Inspection Notice (SIN) mandates the process to:

- assess the risk of automatic level crossings which present with excessive warning time, thus manifesting as extended level crossing closure times for the user; and
- · develop a plan of action to manage these risks.

NR/SIN/173 Management of Risk at User Worked Level Crossings Compliance Equipped with Power Gate Openers (POGOs) or with Barriers 31/7/18 New at Issue 108 and Miniature Stop Lights (MSLs) Issue 1; Apr 18

This Special Inspection Notice (SIN) has been issued to confirm:

- there are no further installations of POGO or commissioning into service of any previously installed POGOs until reliability issues with the product have been addressed;
- POGOs are only operational at sites where users fully understand how to operate crossing equipment and can safely traverse the crossing, until known issues with signage and site layout are rectified;
- the signage and instructions at crossings where POGO remains operational are clear and give no cause for confusion.

Price: C Standard (Includes Excel Content Appendix B);
Complete, D See below for details of modules and individual pricing

NR/SIN/173/	Title	Issue	Issue Date	Price
Appendix C	RAIB Urgent Safety Advice 03/2017 Signs at Level Crossings	1	Apr 2018	Α
Appendix D	Network Rail's Response to the RAIB's POGO USA	1	Apr 2018	С
Appendix E	POGO Certificate of Acceptance Suspension PA05/05508	1	Apr 2018	В
Appendix F	POGO Update February 2018 FAQ	1	Apr 2018	Α

NR/SIN/180	Level Crossing Train Detection Configuration Issue 1; Mar 18	Compliance	Replaces
		31/03/19	New at Issue 108

The purpose of this Special Inspection Notice (SIN) is to identify and assess the configuration of train detection at level crossings to manage the risk of conflict between road and rail vehicles.

Price: C Includes Excel Content

NR/SIN/188	Removal of Howells BR985 (Mk2) Re-Engineered Hydraulic	Compliance	Replaces
	Level Crossing Barrier Packs Issue 1; Mar 19	27/09/19	New at Issue 112

The purpose of this Special Inspection Notice (SIN) is to instruct the removal of Howells BR985 (Mk2) re-engineered hydraulic level crossing barrier packs (Cat No. R086/027184) from Network Rail managed infrastructure and install a replacement using SPX BR985 (Mk2) hydraulic level crossing barrier packs (Cat No. 086/027218 or R086/027218)

Price: B

4.16 NATIONAL DELIVERY SERVICE / NATIONAL SUPPLY CHAIN

4.16.1 NATIONAL DELIVERY SERVICE

NDS/NSC/SCO Level 2 / 3

4.16.1 NATIONAL DELIVERY SERVICE

Level 2

The purpose of this Company Standard is to detail to Network Rail staff and applicable support service contractors the responsibilities of delivery and collection requirements associated with Network Rail rail delivery systems planning timescales.

This Company Standard will also standardise the methodology associated with planning delivery and collection of rail by Network Rail rail delivery systems. It will mandate planning time scales and responsibilities in the process for the planning of delivery and collection of rail with the Network Rail rail delivery systems.

Price: D (Contains NR/BS/LI/210 (Expired)

Includes Excel Content

Level 3	L	e	v	el	3
---------	---	---	---	----	---

NR/L3/NDS/006	NDS Process for the Management of Fatigue and Working Hours for Employees Undertaking Safety Critical Work Issue 1: Sep 11	Compliance 03/12/11	Replaces NR/L2/ERG/006 lss 1; Jun 10
	issue i, sep ii		

This standard defines the requirements for managing fatigue and working hours for National Delivery Service (NDS) employees, and those employed under contract by NDS, who undertake safety critical work. Its purpose is to reduce the risks to health and safety that are associated with working patterns, shift work and excessive working hours.

Price: D

 NR/L3/NDS/305
 Rail Delivery and Recovery Issue 2; Dec 10
 Compliance 04/12/10
 Replaces NR/L3/NDS/305 Iss 1; Sep 10

The purpose of this Company Standard is to detail to Network Rail staff and applicable support service contractors the responsibilities of delivery and collection requirements associated with Network Rail rail delivery systems planning timescales.

This Company Standard will also standardise the methodology associated with planning the delivery and collection of rail by Network Rail rail delivery systems. It will mandate planning time scales and responsibilities in the process for the planning of delivery and collection of rail with the Network Rail rail delivery systems.

Price: D (Contains NR/BS/LI/210 (Expired))

NR/L3/NDS/306	Planned General Safety Inspections Issue 1; Jun 10	Compliance	Replaces
		04/09/10	New at Issue 76

This procedure defines the process for planning, conducting and reporting planned health, safety and environmental general inspections in the National Delivery Service (NDS) department to check that formal controls are being implemented and unsafe acts or conditions are identified. The aim is also to check the management system is effective and to identify changes to be made that will improve and develop the business

4.16 NATIONAL DELIVERY SERVICE / NATIONAL SUPPLY CHAIN

4.16.2 SUPPLY CHAIN OPERATIONS

NDS/NSC/SCO Level 3

4.16.2 SUPPLY CHAIN OPERATIONS

Level 2

NR/L2/SCO/203 Loading and Securing of Infrastructure Traffic Issue 4; Mar 19 Compliance Replaces
01/06/19 NR/L2/NDS/203 Iss 3; Mar 12

Network Rail produce loading patterns for infrastructure traffic loaded by Network Rail contractors, suppliers and their sub-contractors and carried by any freight operating company with a relevant Railway Safety Certificate, contracted to Network Rail for that purpose.

These are published in the Loading Manual for Infrastructure Traffic Employees.

Loading patterns for the safe loading and securing of infrastructure traffic are one aspect of the overall requirements for safe train operation.

Price: E

NR/L2/SCO/306 Disposal of Redundant Assets Issue 4; Sep 19 Compliance 07/12/19 Replaces NR/L2/SCO/306 Iss 3; Jun 18

This document process sets out the rules governing the Disposal of Redundant Assets. It enables Network Rail to do this efficiently and effectively to meet its safety, regulatory, financial and HM Treasury obligations.

Price: C

Level 3

NR/L3/SCO/306	Route Services - Disposal of Redundant Assets Issue 1; Sep 19	Compliance 07/12/19	Replaces New at Issue 113

This document sets out the rules which Route Services apply when undertaking the Disposal of Redundant Assets. It enables Network Rail to do this efficiently and effectively to meet its safety, regulatory, financial and HM Treasury obligations.

Price: D

NR/L3/SCO/308 Loading Manual for Infrastructure Traffic Issue 3; Mar 19 Compliance Replaces
01/06/19 NR/L3/SCO/308 Iss 2; Dec 17

This standard enables Network Rail to meet the requirements of GO/RT3056, by detailing the minimum requirements for the safe loading and load examination of Network Rail Infrastructure Traffic's on rail vehicles. This standard mitigates the following high-level safety risks:

- · Risk to Network Rail managed infrastructure from incorrectly loaded infrastructure traffic.
- · Risk to staff undertaking loading activities from inadequately defined safe systems of work.

Price: D

NR/L3/SCO/311	Supply Chain Operations, T&RS and OTM Engineering and	Compliance	Replaces
	Management Manual Issue 4; Mar 19	01/06/19	NR/L3/SCO/311 lss 3; Jun 18

This manual provides requirements and procedures to enable Supply Chain Operations (SCO) to comply with ROGS, with the requirements of NR/L1/RMVP/0001 and NR/L2/RMVP/0090 (where specified) and enables the implementation of an ISO 55001 compliant Asset Management System (AMS) within SCO.

Price: E Standard only; Complete, G See below for details of modules and individual pricing

NR/L3/SCO/311/	Title	Issue	Issue Date	Price
Management Fun	ction			
01	Entity in Charge of Maintenance	2	Mar 2019	В
02	Risk, Competence and Asset Management System	2	Mar 2019	В
03	Technical Asset Management Meeting	2	Mar 2019	В
04	Engineering Change	2	Mar 2019	D
05	Contractual Arrangements	2	Mar 2019	В
06	Safety Performance Monitoring	2	Mar 2019	С
Maintenance Dev	elopment			
07	Maintenance Document Control, Review and Revision	1	June 2018	В
Maintenance Man	agement		•	
08	Removal and Release of Trains to Traffic	2	Mar 2019	В
09	Deferral of Maintenance or Repair	2	Mar 2019	С
10	Post-Accident and Incident	2	Mar 2019	В
11	Level 1 Inspection	1	June 2018	В
12	Maintenance Programme	1	June 2018	В
Maintenance Deli	very			
13	Planning and Supervision of Maintenance	2	Mar 2019	С
14	Maintenance Recording	1	June 2018	В
15	Tools and Equipment	1	June 2018	В
16	Handling and Storage of Safety Related Components	2	Mar 2019	С
17	Asset Configuration Management	1	June 2018	В
18	Reporting of Corrective Maintenance and Repairs	1	June 2018	В

4.16 NATIONAL DELIVERY SERVICE / NATIONAL SUPPLY CHAIN 4.16.2 NATIONAL SUPPLY CHAIN

NDS/NSC/SCO Level 3

NR/L3/SCO/311/	Title	Issue	Issue Date	Price
Operations				
19	Operational Requirements for SCO Fleet	1	June 2018	В

NR/L3/SCO/313	On-Track Machines (OTMs) Driver and Operations Standards	Compliance	Replaces
	Manual Issue 7; Sep 19	07/12/19	NR/L3/SCO/313 lss 6; Jun 19

This standard provides a central reference point of:

- Safety Management System (Transport Undertaking) and the supporting safety procedures to support the Mainline Certificate; and
- information, operational and procedural requirements for the operation of OTMs.

Price: C Standard only; Complete, G See below for details of modules and individual pricing

NR/L3/SCO/313/	Title	Issue	Issue Date	Price
SP-1.01	Professional OTM Driver Policy	2	Jun 2019	В
SP-1.02	Recruitment and Selection of OTM Driver Operators	2	Jun 2018	В
SP-1.03	Medical Standards for OTM Driver Operators	2	Jun 2018	С
SP-1.03/AA	Employee List of Visual Correction Measures	2	Jun 2018	Α
SP-1.04	Training Needs Analysis for OTM Driver Operators	2	Sep 2019	В
SP-1.04/AA	Training Needs Analysis Flowchart	2	Sep 2019	Α
SP-1.06	Initial OTM Driver Training	2	Sep 2019	D
SP-1.07	Transfer of OTM Drivers	2	Jun 2019	С
SP-1.08	OTM Driver Competence Standards	2	Mar 2018	D
SP-1.09	OTM Driver Development Plan	3	Mar 2019	В
SP-1.10	OTM Driver Route Knowledge	2	Dec 2018	D
SP-1.10/FA1	Route Risk Assessment	2	Dec 2018	В
SP-1.11	OTM Type Knowledge (Traction)	1	Dec 2015	В
SP-1.12	OTM Driver Licence Certificate	2	Mar 2019	С
SP-2.01	Cab Access	2	Jun 2019	В
SP-2.01/AA	Cab Access: Cab Pass Types	2	Jun 2019	Α
SP-2.01/AC	Cab Access: Information to Driving Compartment Visitors	2	Jun 2019	Α
SP-2.01/AD	Cab Access: Information Brief for Other FOC/OTM Drivers	2	Jun 2019	Α
SP-2.02	Urgent Safety Related Operating Advice	1	Dec 2015	Α
SP-2.04	OTM Driver Personal Electronic Devices Protocol	2	Dec 2018	Α
SP-2.04/AA	OTM Driver Mobile Communications and Personal Electronic Devices Brief	2	Dec 2018	Α
SP-2.04/AB	OTM Driver Mobile Communications and Personal Electronic Devices Brief Acknowledgement form	2	Dec 2018	Α
SP-2.04/AC	Non-OTM Crew / Safety Critical Staff or Manager, Mobile Communications and Personal Electronic Devices Brief	2	Dec 2018	А
SP-2.05	Defective OTM On-train Equipment	4	Sep 2019	В
SP-2.05/AA	Defective OTM On-train Equipment – List of OTM Equipment and Actions To Be Taken	4	Sep 2019	D
SP-2.06	Safety of The Line Investigations	1	Dec 2015	В
SP-3.01	OTM Speed Management	1	Dec 2015	С
SP-3.01/AC	OTM Speed Management – Approved Radar Speed Checking Equipment	1	Dec 2015	Α
SP-3.02	On Train Data Recorder (OTDR) Operating Requirements	2	Mar 2019	С
SP-3.03	Managing Fatigue In Safety Critical Workers	1	Dec 2015	В
SP-3.04	Managing OTM Incidents	1	Dec 2015	Α
SP-3.04/AA	Managing OTM Incidents: NR Guidance Table	1	Dec 2015	А
SP-3.05	Chain of Care	2	Jun 2018	D
SP-3.06	General OTM Driver Operators Management Instructions	3	Jun 2019	С
SP-4.05	Operation of Vehicles Fitted With Wheelskates	1	Dec 2015	Α
SP-4.11	Protection Arrangements for Working on OTMs	1	Dec 2015	Α

NR/L3/SCO/314	Engineering Assurance for T&RS, OTM and OTP Projects	Compliance	Replaces
	Issue 1; Dec 18	02/03/19	New at Issue 110

This standard defines the minimum project engineering assurance arrangements for all Supply Chain Operations (SCO) capital programmes for the enhancement and renewal of Traction & Rolling Stock (T&RS), On-Track Machines (OTMs) and On Track Plant (OTP). This standard defines the best practices and processes that should be used so that project engineering assurance is correctly managed.

Price: D

Associated Documents

NR/L3/SCO/314	Title	Issue	Issue Date	Price
T01	Technical Review	1	Dec 2018	Α
T02	Technical Change Proposal	1	Dec 2018	Α

4.16 NATIONAL DELIVERY SERVICE / NATIONAL SUPPLY CHAIN 4.16.2 NATIONAL SUPPLY CHAIN

NDS/NSC/SCO Level 3

NR/L3/SCO/320 Supplier Quality Assurance (SQA) Issue 1; Sep 18 Compliance Replaces
01/12/18 New at Issue 109

This document describes the framework for completion of Supplier Quality Assurance (SQA) activities to reduce the risk and likelihood of product failure potentially attributed to safety incidents or train delay posed by the introduction of poor quality material and product lines, provided from External Suppliers/Manufactures managed by Supply Chain Operations (SCO), Route Service (RS), into the Network Rail managed infrastructure.

OCS Level 2

4.17.1 OPERATIONS & CUSTOMER SERVICES

Level 2

NR/L2/OCS/009 Network Capability Management Procedure Issue 1; Mar 10 Compliance Replaces
06/03/10 New at Issue 75

This standard sets out requirements for the management of Network Capability, so as to meet the company's regulatory and commercial obligations to its stakeholders. It defines procedures for making changes to the capability of the network and highlights that physical changes to the network shall not be made unless the correct procedure(s), including Network Change, where applicable, have been followed and completed. It also requires that the published capability of the network is amended concurrently with the completion of any physical change.

Price: D

NR/L2/OCS/042 Railway Operational Code Implementation, Variation and Review Process Issue 3; Mar 11 Compliance 05/03/11 Replaces NR/L2/OCS/042 Iss 2; Dec 08

This specification describes the sections of the Railway Operational Code, how reviews will be conducted and the arrangements and processes for dealing with variations.

Price: C

NR/L2/OCS/060 Customer requirements for the Provision of Train Running Information on Stations Issue 1; Dec 08 Compliance O1/12/08 Replaces

O1/12/08 New at Issue 70

This standard provides customers at the railway station with a consistency as to the provision of information screens. The standard describes the type of screen (in terms of the content shown) and the location of each type of screen. This is provided for each type of station based on the station size standard A - F classification and applies to new and enhancement systems, as well as renewals where sufficient funding is available.

Price: D

NR/L2/OCS/070 Major Infrastructure Changes – the Provision of Staff Briefing Compliance Material to Train Operators Issue 4; Mar 11 Compliance NR/SP/OPS/070 Iss 3; Jun 06

To define the process by which Network Rail ensures that suitable and sufficient briefing materials are supplied to Train Operators to ensure a safe transition following significant infrastructure changes. Infrastructure Projects shall have adequate procedures in place to ensure compliance with the requirements of this procedure. This will normally be covered by the 'Guide to Railway Investment Projects'.

Price: B

NR/L2/OCS/098 Management of Short-term Network Change Issue 2; Jun 09 Compliance Replaces NR/L2/OCS/098 Iss 1; Dec 07

This document advises local managers of a change in procedure covering network capability whereby a reduced level of maintenance can be applied to sections of route commensurate with a reduced capability or temporary cessation of traffic. This arrangement shall be formalised through a revised Maintenance Regime Agreement and shall be conditional upon the satisfactory conclusion of Network Change consultation, including the arrangements for re-instatement.

OPS

Co Stds / Level 1 / 2

4.17.2 OPERATIONS PRINCIPLES & STANDARDS

Company Standards

RT/LS/P/200 Network Rail Security Manual Issue 2; Apr 05

Replaces

RT/LS/P/020 Iss E1, Aug 04

The purpopse of this standard is to mandate the use of the Network Rail security manual and to describe the processes that shall be used to control the issue, use and amendment of the content.

Price: C

RT/LS/P/250 Emergency Response Manual Issue 2; Apr 05

Replaces

RT/LS/P/250 Iss 1; Aug 04

This purpose of this standard is to mandate the use of the Network Rail Emergency Response Manual and to describe the processes that shall be used to control the issue, use and amendment of the content.

Price: C

Level 1

NR/L1/OPS/010 Signals Passed at Danger (SPAD) and Signal Reversions Compliance Affecting Trains Issue 13; Sep 19 Compliance NR/L1/OPS/010 Iss 12; Mar 10

The purpose of this standard is, in accordance with the requirements applicable to an Infrastructure Manager, to provide a consistent and structured process for the immediate actions required in dealing with SPADs or Movement Authority's passed without authority, gathering evidence following a SPAD incident and subsequent management of SPAD issues within Network Rail and in conjunction with Railway Undertakings.

Price: D

This document outlines the mandated requirements for the management of Business Continuity within Network Rail. It provides an overview of the Business Continuity Management (BCM) processes and procedures in place and what is required to satisfy corporate governance requirements. This policy is in place as part of the Business Continuity Management Framework (BCMF).

Price: C

Level 2

NR/L2/OPS/015 Working of Passenger Trains Over Non-Passenger Lines Issue 2; Sep 19 Compliance 07/12/19 Replaces NR/L2/OPS/015 Iss 1; Dec 08

The purpose of this Company Standard is to detail the arrangements to be put in place by Network Rail Routes for safe working of passenger trains over non-passenger lines.

Price: C

NR/L2/OPS/021 Weather – Managing the Operational Risks Issue 8; Jun 19 Compliance 07/09/19 Replaces NR/L2/OCS/021 Iss 7; Sep 17

This document together with NR/L3/OPS/021 mandates how Network Rail:

- · prepares, manages and responds to operational risks arising from adverse and extreme weather events;
- prepares for, mitigates and manages seasonal weather related activities.

Price: D

NR/L2/OPS/031 Assessing and Assuring the Impact of Operational Risks
Relating to Changes to the Train Plan Issue 10; Sep 19

Compliance
07/03/20

Replaces
NR/L2/OCS/031 Iss 9; Sep 14

This standard provides a framework whereby Network Rail can identify, assess, evaluate and assure operational risks associated with prospective changes to the train service, prior to the publication of the Working Timetable (WTT).

Price: E

NR/L2/OPS/033

Recording Spoken Safety Critical Communications between Possession Management and Engineering Trains / On-Track Plant Drivers when Working in Possessions and Worksites

Issue 3; Jun 19

Replaces
07/03/20
NR/L2/OPS/033 Iss 2; Mar 09

The purpose of this business process is to implement a procedure which mitigates the risks associated with verbally controlling the movement of engineering trains and on track plant.

Price: C

OPS Level 2

NR/L2/OPS/034 Management of Rule Book Change Issue 2; Jun 17 Compliance Replaces

02/09/17 NR/L2/OPS/034 Iss 1; Dec 09

This business process provides a framework for Network Rail to review proposed changes and additions to the GE/RT8000 Rule Book prior to validation at the RSSB Traffic Operations Management Standards Committee.

Price: B

NR/L2/OPS/035 Dissemination of Urgent Operating Advice Issue 4; Aug 08 Compliance Replaces

26/08/08 NR/L2/OPS/035 Iss 3; Apr 07

This documents how Network Rail shall initiate or receive urgent operating advices and how these shall be distributed.

Price: C

NR/L2/OPS/037 Management of Spoken Safety Communication
Issue 2; Dec 07 Compliance Replaces
01/12/07 RT/LS/P/037 Iss 1; Oct 01

This document details Network Rail's arrangements for the management of spoken safety communications.

Price: B

NR/L2/OPS/060 The Management of Heat Related Emergency Restrictions of Speed Resulting from High Air Temperatures Issue 3; Mar 10 06/03/10 NR/L2/OPS/060 Iss 2; Aug 08

The purpose of this document is to set the procedure for the management of heat related Emergency Speed Restrictions (ESR) resulting from a forecast of Hot Weather. The purpose of the standard is to maintain operational safety yet reduce the performance impact of unnecessary heat related blanket ESR. the procedure supports NR/CS/OPS/021.

Price: C

NR/L2/OPS/095 High Risk Sites for Wrong Side Track Circuit Failures in Leaf Areas and for Low Rail Adhesion Issue 6; Jun 19 Compliance 07/09/19 NR/L2/OCS/095 Iss 5; Sep 15

To establish a process to identify, risk rank and create a removal plan for any location which may be classified as a high risk site in respect of likely occurrences of wrong side track circuit failures (WSTCFs) under leaf fall contamination conditions.

Price: C Im Includes Excel Content

NR/L2/OPS/100 Provision, Risk Assessment and Review of Level Crossings Compliance Issue 2; Jun 08 Compliance 26/08/08 NR/SP/OPS/100 Iss 1; Dec 06

This document sets out the requirements that must be complied with for Network Rail to have a robust and consistent process for determining the safety requirements for new level crossings, and the risk assessment and management processes that shall apply to both new and existing level crossings.

Price: C

NR/L2/OPS/101 Temporary Vehicular Level Crossings and Temporary Compliance Increased use of Existing Level Crossings Issue 3; Mar 10 06/03/10 NR/L2/OPS/101 Iss 2; Jun 08

The purpose of this standard is to set out the protection requirements and safety precautions applicable to the provision of temporary vehicular level crossings and temporary special use of existing private vehicular crossings. It sets out the process for authorisation of the temporary use and of the protection arrangements.

Price: C

NR/L2/OPS/104 Planning and Control of Steam Locomotive Operation Issue 1; Oct 07 Compliance 06/10/07 Replaces RT/D/S/009 Iss 3 RT/D/C/087 Iss 1

This standard has been created to enable Network Rail functions to correctly plan for steam locomotive/train operation on Network Rail Managed Infrastructure.

Price: C

NR/L2/OPS/110
Requirements for the Weekly Operating Notice, Periodical
Operating Notice and Local Operating Instructions (incl.
Sectional Appendix) Issue 3; Dec 16

Compliance
04/03/17
NR/L2/OPS/110 Iss 2; Jun 08

This document mandates requirements for the production of information related to engineering work, alterations to track and signalling arrangements, and Local Operating Instructions.

Price: B

OPS Level 3

NR/L2/OPS/202 Principles, Timescales and Functional Responsibilities for Engineering Work, Access and Heavy Resource Planning | Supe 7: Jun 17 | Supe 7: Jun 17

This business process defines the business planning process that enables engineering access to Network Rail Managed Infrastructure to undertake inspection, maintenance, renewal and enhancement of the network in compliance with the Network Code and with the objective of controlling the safety and business risks associated with arrangements for engineering access.

Price: D

NR/L2/OPS/250 Network Rail National Emergency Plan Issue 7; Mar 19 Compliance 02/03/19 Replaces NR/L2/OCS/250 Iss 6; Mar 16

This document describes the arrangements in place to provide an effective response to accidents, incidents and other emergencies on or affecting Network Rail controlled infrastructure across Great Britain. It describes the responsibilities of Network Rail, and it also outlines the responsibilities of passenger / freight operating companies and other interfacing organisations in relation to this plan. It is intended to implement the requirements of the Railway Group and Network Rail Company Standards and other applicable codes and legislation.

Price: E

NR/L2/OPS/253 Specification for Rail Operating Centres Issue 1; Mar 20 Compliance 06/06/20 Replaces

New at Issue 115

The purpose of the specification is to bring together the technical requirements of the building, with the operational requirements of the Route and the personal needs of the individuals, which allow the ROC to operate effectively. So that the ROC can respond to different levels of occupation by signalling, control and electrical control teams, and to the introduction of new technology.

Price: E

NR/L2/OPS/254 Manual for the Principles of Operational Simulation
Issue 1; Dec 17 Compliance 03/03/18 Replaces
New at issue 106

This business process states the principal requirements for operational simulation to test the operability of systems, deliver training and manage ongoing competence. The document provides a framework that matches levels of simulation to the delivery of operational competence outcomes. The document provides clarity on the level of simulation required to provide competent staff and reduce the risk of operational errors in safety critical roles.

Price: C Standard only; Complete, D See below for details of modules and individual pricing

NR/L2/OPS/254/	Title	Issue	Issue Date	Price
01	Signalling Simulation Operational Specification	1	Dec 2017	С

NR/L2/OPS/290	Business Continuity Management Issue 1; Mar 18	Compliance	Replaces
		01/09/18	New at issue 107

This standard is aligned to BS ISO 22301:2012 and BS EN ISO 22313:2014, and sets out a principles-based approach for effective BCM to

- · The effective and consistent identification of organisational priorities, asset criticality, and the risks they face;
- · Appropriate strategies and plans to be developed to manage disruption and restoration of services within the organisation's risk appetite;
- The effective governance and assurance of BCM, and consideration of BCM in the wider management and strategy decisions of Network Rail

Price: C

NR/L2/OPS/291	Railway Crime Risk Management Issue 1; Dec 19	Compliance	Replaces	
		07/03/2020	NR/L2/OCS/050 Iss 1*	

This specification sets out the high-level requirements for Network Rail's management, monitoring, risk assessment and mitigation / reduction of railway crime activity. It is set within the context of the wider management of railway crime and so contains frequent references to railway crime matters.

Price: C

* Withdrawn Dec 2018

OPS Level 3

Level 3

 NR/L3/OPS/002
 Driving Cab Passes Issue 8; Mar 19
 Compliance 02/03/19
 Replaces NR/L3/OPS/002 Iss 7; Sep 18

This document allows Network Rail employees and its contract employees to conduct safe and efficient inspections of Network Rail managed infrastructure from the driving cab of a train.

It also enables Network Rail to meet its cab access control obligations under Department for Transport security instructions and the obligations towards train operator duty holders who are responsible for the safety critical driving cab environment.

Price: D Includes Excel Content

NR/L3/OPS/009 Track Circuit Operating Device (TCOD) Identification of Locations for Use Issue 4; Dec 19 Compliance 07/03/2020 Replaces NR/L3/OPS/009 Iss 3; Aug 08

This standard specifies requirements to determine where a Track Operating Device -T-COD) may be used in order to comply with the Rule Book. It contains instructions for the use and application of Remote-Controlled Tracker Circuit Operating Devices (RC T-COD).

Price: C

 NR/L3/OPS/021
 Weather Management Index Issue 4; Mar 20
 Compliance 06/06/2020
 Replaces NR/L3/OPS/021 Iss 3; Dec 19

These weather management modules manage the risk associated with adverse, extreme and seasonal weather conditions and forecasts.

Price: C Standard only; Complete, F

NR/L3/OPS/021/	Title	Issue	Issue Date	Price
01	Autumn Management	1	Jun 2019	D
03	Winter Management	1	Dec 2019	D
05	High Winds	1	Dec 2019	В
07	Tree Management for Adverse and Extreme Weather	1	Mar 2020	В
08	Earthworks	1	Jun 2019	С
09	Management of Structures During Adverse and Extreme Weather	1	Jun 2019	В
10	Joint Seasons Management Groups	1	Sep 2019	В
13	Extreme Weather Response Process	1	Dec 2019	D

NR/L3/OPS/045 National Operating Procedures Index Issue 9; Dec 19 Compliance 07/03/20 Replaces NR/L3/OPS/045 Iss 8; Sep 19

This standard provides an index of the National Operating Procedures (NOPs) manual which contains a mandatory and unified suite of procedures for all Network Rail with operational responsibilities.

Price: C Standard only; Complete, Phone See below for details of modules and individual pricing

NR/L3/OPS/045	Title	Issue	Issue Date	Price
Section 1	Location Management & Self-Assurance			
1.01	Quarterly Health, Safety & Welfare Inspections of Staffed Operational Locations	1	Sep 2017	С
1.02	Self-Assurance	2	Jun 2018	Α
1.03	Personal Use of Technology, IT and Domestic Radios in Operational Locations	1	Sep 2019	В
1.04	Checks of Train Register / Occurrence Books	1	Dec 2019	В
Section 2	People, Training & Competence	·		
2.01	Quality Assurance in Occupational Competence	3	Dec 2019	D
2.02	Controller Competence Assessment Process	3	Dec 2019	E
2.03	Electrical Control Operator Competence and Assessment Framework	3	Jun 2018	D
2.04	Operational Competence Management	1	Dec 2019	D
2.05	Train Dispatch Competence – Assessment Process	2	Jun 2018	D
2.06	Competence Standard and Assessment Framework for Operating Signalling Equipment	2	Jun 2018	D
2.07	Level Crossing Manager Competence Framework	1	Sep 2017	С
2.08	Competency Framework to Carry Out the Role of Level Crossing Keeper	1	Dec 2019	С
2.11	Safety Critical Work	1	Sep 2017	Α
2.12	Operational Development Day and Safety Briefings	1	Sep 2017	Α
2.13	Control of Excessive Working Hours for Persons Undertaking Safety Critical Work	2	Jun 2018	С
2.14	Additional Monitoring of Employees and Support Procedure	1	Sep 2017	В
2.15	Mandatory and Additional Visits to Employees at Operating Locations	2	Jun 2018	С
2.16	Monitoring the Quality Of Spoken Communications	2	Jun 2018	С
2.17	Signalling Location Training Plans	1	Sep 2017	С
2.18	Manual Signalling Level Force Management	2	Sep 2018	D‡
2.19	Customer Service Assistance Competence Assessment Process	1	Jun 2018	D
Section 3	System Operations			
3.01	Level Crossings – Keeping a Record of Telephone Calls	1	Sep 2017	В

NR/L3/OPS/045	Title	Issue	Issue Date	Price
3.02	Preparation and Distribution of Local Instructions	2	Jun 2018	В
3.03	Preparation and Distribution of Blocked to Electric Trains (BTET) Instructions	1	Sep 2017	С
3.04	Signalling and Permanent Way Alterations Preparation of Supplementary Signalling Notices	1	Sep 2017	В
3.05	Radio Communication Failures	1	Sep 2017	С
3.06	Dynamic Risk Assessment Process	1	Sep 2017	В
3.07	Signalling System Failures, Lineside Safety Equipment Failures, Track Defects and Receiving and Responding to RT3185 Forms	2	Jun 2018	С
3.08	Risk Assessing Level Crossings	1	Sep 2017	С
3.09	Level Crossing Administration	1	Sep 2017	В
3.10	Isolations, Loss of Power or Damage to Third Rail Equipment	1	Sep 2017	Α
3.11	Electrical Isolations AC (OLE)	2	Jun 2018	В
3.12	Wrong Routing Incidents	1	Sep 2017	Α
3.13	Assistance for Disabled, Stranded and Failed Trains (Railway Operational Code)	1	Sep 2017	В
3.14	Station Stopping Incidents	1	Sep 2017	A
3.15	Defective On-Train Equipment	2	Sep 2019	В
3.16	Train Door Incidents	1	Sep 2017	Α
3.17	Weather Arrangements	2	Dec 2019	D‡
3.18	Operation and Control of Heritage Trains	1	Sep 2017	С
3.19	Speed Restrictions	2	Jun 2018	В
3.20	New / Late Change To Planned Possessions & Communications Protocol	1	Sep 2017	В
3.21	Asset Monitoring Systems Wheel Impact Load Detector (WILD) and Hot Axle Box Detector (HABD)	1	Sep 2017	С
3.22	Response to Remote Condition Monitoring Alarms	1	Sep 2017	A
3.23	Train Service Management	1	Sep 2017	В
3.24	RIS-3350-TOM – Urgent Operating Advice and RIS-8250-RST – Safety Related Defect Reports	2	Sep 2017	A C
3.25	Additional Track Access (VSTP) Management of Freight Services During Disruption	1	Jun 2018 Sep 2017	В
3.27	Briefing of Immediately Transferable Lessons From Serious Operational Incidents	1	Sep 2017	A
3.28	Monitoring of Radio Electronic Token Block (RETB)	1	Sep 2017 Sep 2017	В
3.29	Ground Frame Local Instructions	1	Sep 2017	A
3.30	Detailed Assessment for Determining Suitability of Single Lines for Modified Working and Authorising the Use of Modified Working	2	Jun 2018	C‡
3.31	Permissive Platform Working	1	Sep 2017	B‡
3.32	Temporary Block Working (TBW) & Emergency Special Working (ESW)	2	Dec 2019	В
3.33	Authorising Trains to Coast with Pantographs Lowered	1	Sep 2017	Α
3.34	Bridge Strikes from Road Vehicles and Waterborne Vessels	1	Sep 2017	С
3.35	Managing the Files and Investigation of Signals Passed at Danger (SPAD) Events	1	Sep 2017	В
3.36	Signals Passed at Danger (SPAD) or Signals Passed at RED (SPAR)	1	Sep 2017	С
3.37	Operational Workload Assessment	1	Jun 2019	C‡
Section 4	Incident Management & Security			
4.01	Evacuation and Security Management of Signalling Locations, Controls, Stations and Trains	3	Mar 2019	С
4.02	Preparation and Distribution of Emergency Plans	2	Jun 2018	D
4.03	Emergency Arrangements	1	Sep 2017	A
4.04	Incident Management – Initial Advice and Guidance	1	Sep 2017	D
4.05	Management of Infrastructure Incidents	1	Sep 2017	A
4.06	Station Overcrowding and Special Events	1	Sep 2017	Α
4.07	Taking Samples of Railhead Contamination	2	Dec 2019	С
4.08	Reporting of Dangerous Goods Events	1	Sep 2017	A
4.09	Fires	1	Sep 2017	A
4.10	Emergency Services Personnel On or Near the Line	2	Jun 2018	В
4.11	Reporting and Risk Assessing Railway Crime	2	Dec 2019	С
4.12	Gas Escapes and Gas Emergencies	1	Sep 2017	A
4.13	Air Traffic Incidents Control of Environmental Incident Procedures	1	Sep 2017	A
4.14 4.15	Control of Environmental Incident Procedures Managing Stranded Trains and Train Evacuation	2	Dec 2017 Jun 2018	В
4.16	Person Struck by Train and Fatality Management	2	Jun 2018	A
4.17	Security and Storage of Detonators	1	Sep 2017	В
4.17	Management of Station Security and Crime	2	Jun 2018	В
4.19	Station Security and Event Plans	3	Mar 2019	A
Section 5	Station Operations	-		†
5.01	Planned General Inspections and Management of Faults and Defects	1	Sep 2017	С
5.02	Management of Escalators, Lifts and Other Station Equipment	1	Sep 2017	В
5.03	Management of Station Vehicles and Other Plant	1	Sep 2017	D
	· -	1		

OPS Guidance

NR/L3/OPS/045	Title	Issue	Issue Date	Price
5.04	Management of Station Works	1	Sep 2017	D
5.05	Management of Access and Restricted Areas	1	Sep 2017	В
5.06	Management of the Operational Railway Interface	1	Sep 2017	В
5.07	Management of Filming, Photography, Exhibition Sites, Promotions and Charities	1	Sep 2017	В
5.08	Management of Retail Activities	1	Sep 2017	Α
5.09	Management of Station Safety Briefing	1	Sep 2017	С
5.10	Management of Environmental Arrangements	1	Sep 2017	С
5.11	Management of Adverse Weather at Stations	1	Sep 2017	А
5.12	Management of Risk and Change	1	Sep 2017	В

‡ = Im Includes Excel Content

NR/L3/OPS/084	Line Clear Arrangements Following Engineering Works in	Compliance	Replaces
	Axle Counter Areas - Line Clear Verification Process	06/06/20	NR/L3/OCS/084 Iss 4; Sep 18
	Issue 5; Mar 20		

The purpose of this work instruction is to manage the risk of vehicles being left on track following engineering possession subject to the Line Clear Verification (LCV) process being completed.

Price: D

NR/L3/OPS/111	Weekly Operating Notice - Format and Content Issue 4; Dec 16	Compliance	Replaces
		04/03/17	NR/L3/OCS/111 Iss 3; Mar 11

To mandate how Network Rail shall manage the format, content and production of the Weekly Operating Notice (WON) to give consistency.

Price: C

NR/L3/OPS/251	Unmanned Aircraft System (Drone / UAS) Operations	Compliance	Replaces
	Issue 3; Sep 19	07/09/19	NR/L2/OPS/251 Iss 2; Mar 19

This work instruction sets out:

a) the operating arrangements for in-house trained Drone Pilots, Framework Drone Pilots and Drone Pilots operating on behalf of lineside neighbours

b) mitigates the risk of uncontrolled operation of Small Unmanned Aircraft (SUA / Drones) being operated near, on or over Network Rail infrastructure, as these may result in:

- damage to overhead lines and electrical wires;
- · distractions for train drivers; and
- system failure resulting in injury or derailment.

Price: C

NR/L3/OPS/303	Possession of the Line for Engineering Work Delivery	Compliance	Replaces
	Requirements Issue 4; Jun 17	02/09/17	NR/L3/NDS/303 Iss 3; Jun 10

The purpose of this work instruction is (in conjunction with GE/RT8000/T3 Possession of the line for engineering work and associated Handbooks), to inform Network Rail staff and applicable support services contractors the responsibilities and delivery requirements associated with taking a possession of the line for engineering work. The work instruction reduces the potential for conflict between possessions and the operational railway during engineering work.

Price: D Includes Excel Content

Guidance	Notes
----------	-------

NR/GN/OPS/005	Control and Testing with Rolling Stock Using Special Operating Instructions Issue 2; Jun 09	Replaces RT/LS/C/005 lss 1; Aug 02
		, ,

This document provides guidance for controlling, so far as is reasonably practicable, the hazards and risks arising from the testing using rolling stock without taking an absolute possession of the line in accordance with the Rule Book Module T3.

Price: C

RMVP (RVE)
Specs / Prod Specs / Level 1 / 2

4.18 RAIL MOUNTED VEHICLE & PLANT

Specifications (including Procedures)

RT/E/S/40017 Core Maintenance Specification for Powered Scrubber/ Sweeper Replaces

Issue 1; Feb 1996

This is a generalised maintenance specification for powered scrubbers/sweepers.

Price: C

Product Specifications

RT/E/PS/00016 Lineside Hot Axle Bearing Detectors Issue 1; Oct 02 Replaces

This product specification states the technical requirements for hot axle bearing detector systems to be installed on Network Rail's operational infrastructure. Their purpose is to observe the rolling stock and identify and provide warning of an overheating axle bearing.

Price: C

Level '

NR/L1/RMVP/0001 Plant and Traction and Rolling Stock Policy Issue 5; Jun 19 Compliance Replaces
07/09/19 NR/L1/RMVP/0001 Iss 4; Sep 17

The implementation of this policy supports the management of Network Rail Plant and Traction and Rolling Stock (T&RS) assets to mitigate the following:

- · non-compliance with legislation and regulatory requirements;
- operational safety risks on Network Rail managed infrastructure; and
- · operational commercial risks caused by non-availability or failure.

Price: D

Level 2

NR/L2/RMVP/0001	Acquisition of Railbound Vehicles and On Track Plant	Compliance	Replaces
	Issue 4; Sep 19	07/12/19	NR/L2/RMVP/0001 Iss 3; Jun 17

This Standard defines the minimum requirements for all technical and engineering activities related to the safe acquisition of Railbound Vehicles and On Track Plant assets within the Plant and Traction and Rolling Stock (T&RS) portfolio.

The implementation of this standard helps to mitigate the following risks:

- ordering of vehicles, supply of safety critical products and services as defined in NR/L1/RMVP/0001 that are not fit for purpose;
- inability to get NoBo/DeBo/AB/PAB approval of new vehicles or vehicle upgrades; and
- that vehicles do not meet end user's requirements.

Price: D

NR/L2/RMVP/0002	Operation and Use of Railbound Vehicles and On-track Plant	Compliance	Replaces
	Issue 3; Sep 19	07/12/19	NR/L2/RMVP/0002 Iss 2; Jun 17

This Standard defines the minimum requirements for all technical and engineering activities related to the operation and use of Railbound Vehicles and On Track Plant (OTP) assets within the Plant and Traction and Rolling Stock (T&RS) portfolio.

The implementation of this standard helps to mitigate the following risks:

- a) dangerous use of Network Rail (NR) owned or hired in vehicles due to
 - · incorrect work planning;
 - operation by non-competent staff;
 - · poor asset condition;
 - · misuse of equipment
- b) operation of rail vehicles without the correct documentation in place; and
- c) lack of accident management process in place for rail vehicle accidents.

Price: C

NR/L2/RMVP/0003	Assurance, Performance & Monitoring of Railbound Vehicles	Compliance	Replaces
	and On Track Plant Issue 2: Sep 19	07/12/19	NR/L2/RVE/0003 Iss 1: Dec 10

This Standard defines the minimum requirements for all technical and engineering activities related to the provision of Assurance and Performance Monitoring for Railbound Vehicles and On Track Plant (OTP) assets within the Plant and Traction and Rolling Stock (T&RS) portfolio.

The implementation of this standard will control risk associated with the use of vehicles, supply of safety critical products and provision of services as defined in NR/L1/RMVP/0001 that are not fit for purpose.

Price: D

Note: NR/L2/RMVP/00022 Issue 2, (aka NR/PS/ELP/00022) is no longer mandatory, as of July 2012

RMVP (RVE) Level 2

NR/L2/RMVP/0090	Management of Maintenance and Change for Railbound	Compliance	Replaces
	Vehicles and On Track Plant Issue 4; Sep 19	07/12/19	NR/L2/RMVP/0090 Iss 3; Jun 12

This Standard defines the minimum requirements for all technical and engineering activities related to the management of maintenance and associated changes to assets or processes for Railbound Vehicles and On Track Plant (OTP) assets within the Plant and Traction and Rolling Stock (T&RS) portfolio.

The implementation of this Standard will mitigate the following:

a) The deployment of vehicles, safety critical products and services that are not fit for use; and

b) The risk to Network Rail (NR) staff, including agents acting on their behalf, contractors and the public through poorly controlled changes to assets or associated processes.

Price: D

NR/L2/RMVP/0131	Design and Installation of Fuelling, Lubrication Oil and	Compliance	Replaces
	Coolant Storage and Delivery Systems Issue 1; Dec 09	06/03/10	New at Issue 74

This standard defines the technical requirement for the Design and Installation of Fuelling, Lub oil and Coolant Storage and Delivery Systems to ensure the equipment achieves its intended design life and maintains the required levels of availability and reliability.

Price: D

NR/L2/RMVP/0139	Design and Installation of Traversers Issue 1; Dec 09	Compliance	Replaces
		06/03/10	New at Issue 74

This standard defines the technical requirements for the Design and Installation of Traversers to ensure the equipment achieves its intended design life and maintains the required levels of availability and reliability.

Price: C

NR/L2/RMVP/0140	Design and Installation of Turntables Issue 1; Dec 09	Compliance	Replaces
		06/03/10	New at Issue 74

This standard defines the technical requirements for the Design and installation of Turntables to ensure the equipment achieves its intended design life and maintains the required levels of availability and reliability.

Price: C

NR/L2/RMVP/0142	Refurbishment of Underfloor Wheel Lathes Issue 1; Dec 09	Compliance	Replaces
		06/03/10	New at Issue 74

This standard defines the technical requirements for undertaking refurbishment of fixed underfloor wheel lathes to ensure the equipment achieves its intended design life and maintains the required levels of availability and reliability.

Price: D

NR/L2/RMVP/0172	Management of the Control and Calibration of Inspection,	Compliance	Replaces
	Measuring and Test Equipment Issue 2; Sep 11	03/12/11	NR/L2/RMVP/0172 Iss 1; Mar 11

This standard provides for the control and calibration of inspection, measuring and test equipment (IMTE) and specific tools. Examples of IMTE and specific tools are:

- Track level gauges
- Signalling measuring instruments
- · Electrification & Plant height and stagger gauges
- Torque wrenches

Price: D

NR/L2/RMVP/0200	Infrastructure Plant Manual Issue 10; Dec 18	Compliance	Replaces
		02/03/19	NR/PLANT/0200 lss 9; Jun 17

This manual details requirements and guidance when using plant for the installation, renewal and maintenance of Network Rail's Managed Infrastructure.

Price: D Standard only; Complete, G Includes Excel Content See below for details of modules and individual pricing

NR/L2/RMVP/0200/	Module Title	Issue	Issue Date	Price
P100	Reporting and Investigation of Plant Related Events	3	Dec 2018	В
P101	Monitoring Plant Activities	3	Dec 2018	В
P102	Hand Arm Vibration Management	3	Dec 2018	С
P300	Plant Approval and Design	4	Dec 2018	С
P301	Road Rail Access Points	3	Dec 2018	С
P500	Competence and Fitness	3	Dec 2018	В
P501	Systems of Work	4	Dec 2018	С
P503	Lifting Operations	4	Dec 2018	D
P505	Safe Working With Plant	3	Dec 2018	С
P506	On-Track Machines	3	Dec 2018	В

RMVP (RVE) Level 2

NR/L2/RMVP/0200/	Module Title	Issue	Issue Date	Price
P508	Mobile Elevating Work Platforms (MEWPS)	3	Dec 2018	В
P509	Trailers and Attachments	3	Dec 2018	D
P511	Vegetation Management	3	Dec 2018	С
P513	Mobile Plant (Non-Rail Mounted) and Road Vehicles	3	Dec 2018	С
P514	Hand-Controlled Trolleys	4	Dec 2018	С
P515	Portable and Transportable Plant	3	Dec 2018	В
P521	On-Track Plant Operations Scheme	3	Dec 2018	D
P700	Plant Maintenance	3	Dec 2018	D

NR/L2/RMVP/1332	Wheelsets and Axle Bearings Manual Issue 5; Sep 19	Compliance	Replaces
		07/12/19	NR/L2/RMVP/1332 Iss 4; Jun 17

The implementation of this standard helps to mitigate the following risks:

- a) non-compliance with current legislation and regulatory requirements; and
- b) operational safety risks on Network Rail managed infrastructure:
- The dangerous use of Network Rail owned or hired in equipment containing wheelsets due to:
 - o incorrect work planning
 - o operation by non-competent staff
 - o poor asset condition
 - o misuse of equipment
- · operation of rail equipment containing wheelsets without the correct documentation in place; and
- · lack of accident management process in place for Equipment containing wheelsets accidents.

Price: E

NR/L2/RMVP/27178	Examination of Pressure Vessels Issue 3; Sep 19	Compliance	Replaces
		07/12/19	NR/SP/ELP/27178 Iss 2; Dec 05

This standard describes the minimum requirements for the maintenance of pressure vessels fitted within mobile and installed pressure systems and to meet the obligations of NR/L1/RMVP/0001.

The management of pressure vessels and associated works, including maintenance, must be in accordance with the latest Pressure Systems Safety Regulations (PSSR).

By the implementation of this standard, it will assist to mitigate the following risks:

- dangerous use of Network Rail owned or hired in equipment containing pressure vessels due to:
 - o incorrect work planning
 - o operation by non-competent staff
 - o poor asset condition
 - o misuse of equipment
- · operation of rail equipment containing pressure vessels without the correct documentation in place; and
- lack of accident management process in place for equipment containing pressure vessels.

Price: D

NR/L2/RMVP/27701	Management of Industrial Rail Vehicles Issue 1; Jun 17	Compliance	Replaces
		31/01/18	New at Issue 104

The implementation of this standard helps to mitigate the following risks:

- non-compliance with current legislation and regulatory requirements; and
- operational safety risks on Network Rail managed infrastructure.

Price: C

NR/L2/RVE/0130	Design and Installation of Carriage Washing Machines	Compliance	Replaces
	Issue 1; Dec 08	01/03/09	RT/E/C/27031 Iss 1; Dec 04

This standard defines the technical requirements for carriage washing machines and shall be referenced when compiling project remits and technical workscopes for renewal and enhancement schemes.

Price: C

NR/L2/RVE/0132	Design and Installation of Cranes Issue 1; Dec 08	Compliance	Replaces
		01/03/09	New at Issue 70

This specification defines the technical requirements to be considered when procuring new fixed cranes. This document shall be referenced when producing project remits and technical workscopes for the installation of cranes. It all also defines the information to be supplied to crane manufacturers when undertaking the procurement.

RMVP (RVE) Level 3

This specification lays down the technical requirements for the design and installation of underfloor wheel lathes used for the reprofiling of wheelsets whether attached to the rolling stock or individually. The standard shall be referenced whilst compiling project remits and technical workscopes for underfloor wheel lathe projects

Price: C

NR/L2/RVE/0134 Shunting Vehicles for use with Underfloor Wheel Lathe Facilities Issue 1; Dec 08 Compliance 01/03/09 Replaces New at Issue 70

This standard defines the technical requirements for battery operated shunting vehicles whether they be permanently mounted on the rail or road/rail vehicles. The shunting vehicles are to be used solely for the haulage of rolling stock over fixed underfloor wheel lathes and are a replacement for capstan winch systems that have been used historically.

Price: C

NR/L2/RVE/0135 Mobile Wheel Reprofiling Machines Issue 1; Dec 08 Compliance Replaces
01/03/09 New at Issue 70

This standard details the technical requirements for mobile wheel reprofiling machines and shall be referenced when compiling project remits and technical workscopes for the procurement of mobile wheel lathes. Mobile wheel lathes will be used as an alternative resource for tyre turning at Light Maintenance Depots whilst fixed underfloor wheel lathes are undergoing major overhaul or renewal.

Price: C

NR/L2/RVE/0136 Vehicle Lifting Jacks Issue 1; Dec 08 Compliance Replaces
01/03/09 New at Issue 70

To define the technical requirements for electrically operated screw driven lifting jacks used to lift rail vehicles. This standard shall be referenced whilst compiling project remits and technical workscopes for the procurement of new rail vehicle lifting jacks.

Price: D

NR/L2/RVE/01327 Depot Facilities Issue 1; Jun 08 Compliance Replaces
01/09/08 New at Issue 68

This Company Standard defines the minimum engineering requirements for facilities used for the servicing and maintenance of rail vehicles which are owned, hired or leased by Network Rail, where Network Rail has engineering responsibility.

Price: D

NR/L2/RVE/1350 Control of Rail Vehicle Testing Issue 1; Dec 08 Compliance Replaces
01/09/08 New at Issue 70

This standard defines the requirement for the planning and control of risks during on-track testing involving any vehicle from Network Rail fleet of rail vehicles, or any rail vehicle on behalf of other Railway Undertakings excluding routine testing which does not require a physical change to the vehicle, or is deemed part of the normal operational or maintenance regime of the vehicle.

Price: C

Level 3

NR/L3/RMVP/0201 Calibration Work Instruction Manual Issue 2; Sep 11 Compliance 03/12/11 Replaces NR/L3/MTC/ME0201 Iss 1; Mar 11

This standard provides the index and version control of Calibration Work Instructions for the internal calibration and comparison checking of Inspection, Measuring and Test Equipment (IMTE).

Price: B Standard only, Complete, G See below for details of modules and individual pricing

NR/L3/MTC/ME201/	Title	Issue	Issue Date	Price
CAL087	Calibration of Statimeter Dynamometers	1	Jun 08	А
CAL090	Calibration of Magnetic Strength & Polarity Meter Co/Man/130	1	Jun 08	А
CAL210	Calibration and Test Section of Calibration of Optical Height and Stagger Gauges	1	Jun 08	Α
CAL223	Calibration of Megger BM8/2 Insulation Tester	1	Jun 08	А
CAL224	Calibration of Metrohm 9A Insulation and Continuity Testers	1	Jun 08	Α
CAL225	Calibration of Megger CBT2 RCD Tester	1	Jun 08	Α
CAL226	Calibration of Torque Wrench	1	Jun 08	Α
CAL227	Calibration of OHLE Structure to Rail Bond Tester	1	Jun 08	Α
CAL228	Calibration of Megger Pat 2 Portable Appliance Tester	1	Jun 08	А
CAL230	Calibration of Edgcumbe 11kv Live Conductor Tester	1	Jun 08	Α
CAL231	Calibration of Robin Digital RCD Tester	1	Jun 08	Α
CAL232	Calibration of Clare High Current Ohmmeter	1	Jun 08	Α
CAL233	Calibration of Megger WM4/3 and Series 3 Insulation and Continuity Tester	1	Jun 08	Α
CAL234	Calibration of Megger ET3 and ET3/2 Earth Testers	1	Jun 08	А

NR/L3/MTC/ME201/	Title	Issue	Issue Date	Price
CAL235	Calibration of W&G Digital Level Meter Type Pmp20	1	Jun 08	Α
CAL236	Calibration of DC Ammeter/Mv Range 0 – 3000A / 75mv	1	Jun 08	Α
CAL237	Calibration on Megger Circuit Testing OHM Meter 0 – 3/30 OHMS	1	Jun 08	Α
CAL238	Calibration of Edgcumbe 33kv Live Conductor Tester	1	Jun 08	Α
CAL239	Calibration of Secondary Current Injection Test Set - Instruments Only	1	Jun 08	Α
CAL241	Calibration of Megger BM14 - 2.5kv/5kv Insulation Tester	1	Jun 08	Α
CAL242	Calibration of Beckman Digital Capacitance Meter	1	Jun 08	Α
CAL243	Calibration of Eurotherm Millivolt Source	1	Jun 08	Α
CAL244	Calibration of Comark Digital Thermometers	1	Jun 08	Α
CAL245	Calibration of Kane-May Digital Thermometers	1	Jun 08	Α
CAL246	Calibration of Metrohm Digital Insulation and Continuity Tester	1	Jun 08	Α
CAL247	Calibration of Biccotest 40KV D.C. Test Set	1	Jun 08	Α
CAL248	Calibration of Temperature Test Sets	1	Jun 08	Α
CAL249	Calibration of GEC Precision D.C. Voltmeter 0 – 1500V	1	Jun 08	A
CAL250	Calibration of Megger BM7 – 500 Insulation and Continuity Tester	1	Jun 08	Α
CAL251	Calibration of Megger BM6 Insulation and Continuity Tester	1	Jun 08	Α
CAL252	Calibration of Kane-May 3003 Digital Thermometers	1	Jun 08	A
CAL253	Calibration of Weir 6 Inch D.C. Voltmeter 0 – 50V	1	Jun 08	A
CAL254	Calibration of Weir 6 Inch D.C. Ammeter - Mv Meter Range 200A - 150mv	1	Jun 08	A
CAL254 CAL255	Calibration of Weir 6 Inch D.C. Ammeter with Internal Shunt 0 –150A -100mv Movement	1	Jun 08	A
CAL255 CAL256	Calibration of Elliott D.C. Portable Ammeter 1000A-75mv and Shunt	1	Jun 08	A
CAL256 CAL257	Calibration of Hatfield L.M.S. Type 1008A	1	Jun 08	A
CAL257 CAL258	71	1	Jun 08	A
CAL256 CAL259	Calibration of Megger MJ4-2 Insulation and Continuity Tester	1	Jun 08	A
	Calibration of Megger Series 4 Insulation and Continuity Tester			
CAL260	Calibration of Kane-May 451 Digital Thermometers	1	Jun 08	A
CAL261	Calibration of Kent Moore Four Probe Digital Thermometer	1	Jun 08	A
CAL262	Calibration of Norbar Torque Wrench	1	Jun 08	A
CAL263	Calibration of GTRM 25kv Overhead Live Line Tester	1	Jun 08	A
CAL264	Calibration of Ferranti Rail Type Multirange Clip-On Ammeter 0 to 500 A.A.C.	1	Jun 08	A
CAL265	Calibration of Optical Height and Stagger Gauge	1	Jun 08	A
CAL266	Calibration of Amprobe A.C. Clampmeter	1	Jun 08	A
CAL267	Calibration of D.C. Ammeter - Mv Range 0–5000A - 83–3mv	1	Jun 08	A
CAL268	Calibration of Megger D201 Ducter Digital Ohm Meter (20 Ohm)	1	Jun 08	A
CAL269	Calibration of Kane-May Dependatherm Analogue Thermometer Type MRC - 2	1	Jun 08	A
CAL270	Calibration of B.E.H.A. Digital Thermometer	1	Jun 08	A
CAL271	Calibration of Metertech Digital Capacitance Meter	1	Jun 08	A
CAL272	Calibration of Weir 6 Inch Analogue D.C. Ammeter 0 – 10 Amp	1	Jun 08	Α
CAL273	Calibration of Shunts	1	Jun 08	Α
CAL274	Calibration of Megger D007 Analogue Ducter Ohm Mete	1	Jun 08	Α
CAL275	Calibration of Kane-May 3000 Digital Thermometer	1	Jun 08	Α
CAL276	Calibration of Ferranti Panel Mounted Meter 0 – 100ma - 50Hz	1	Jun 08	Α
CAL277	Calibration of Ferranti Panel Mounted Meter 0 – 10 - 40kv 50 Hz - Fitted to Glove Test Set	1	Jun 08	Α
CAL278	Calibration of R.S. Digital Thermometers	1	Jun 08	Α
CAL279	Calibration of Megger D201 Ducter Digital OHM Meter - 0 – 60 Ohms	1	Jun 08	Α
CAL281	Calibration of Kane-May 450S Digital Thermometers	1	Jun 08	Α
CAL282	Calibration of Vixen Digital Thermometers	1	Jun 08	Α
CAL283	Calibration of BM100 Series Insulation and Continuity Testers	1	Jun 08	Α
CAL284	Calibration of Levell TM3A - TM3B A.C. Microvoltmeter	1	Jun 08	Α
CAL285	Calibration of Megger PAT 2-2 Portable Appliance Tester	1	Jun 08	Α
CAL286	Calibration of Megger BM200 Series Insulation and Continuity Tester.d	1	Jun 08	Α
CAL287	Calibration of Megger PAT 101 Portable Appliance Tester	1	Jun 08	Α
CAL288	Calibration of Metrohm 16D Series Digital Insulation and Continuity Testers	1	Jun 08	Α
CAL289	Calibration of Megger WM5-WM6 Insulation and Continuity Tester	1	Jun 08	Α
CAL290	Calibration of Robin 3131 Insulation and Continuity Tester	1	Jun 08	А
CAL291	Calibration of Megger PAT 32 Portable Appliance Tester	1	Jun 08	Α
CAL292	Calibration of Metrohm PAT D210 - 2 or Metrotest mpAT - 30 Portable Appliance Tester	1	Jun 08	Α
CAL293	Calibration of Megger BM400 Series Insulation and Continuity Tester	1	Jun 08	Α
CAL294	Calibration of Robin 3228K Digital Thermometer	1	Jun 08	Α
CAL295	Calibration of Megger DET5 - 2D Earth Tester	1	Jun 08	Α
CAL297	Calibration of Rhopoint Milliohmmeter Model M210	1	Jun 08	Α

NR/L3/MTC/ME201/	Title	Issue	Issue Date	Price
CAL298	Calibration of Megger BMD3 Insulation and Continuity Tester	1	Jun 08	Α
CAL299	Calibration of Megger BM80 Series Digital Insulation and Continuity Testers	1	Jun 08	Α
CAL300	Calibration of Megger MJ10 Insulation and Continuity Tester	1	Jun 08	Α
CAL301	Calibration of 0 – 1 Inch and 0 – 25mm External Micrometers	1	Jun 08	Α
CAL302	Calibration of Robin Kmp Series Digital PSC Loop Tester	1	Jun 08	Α
CAL304	Calibration of Metrohm Digital P-E Loop Testers	1	Jun 08	Α
CAL305	Calibration of Metrohm Analogue P-E Loop Tester	1	Jun 08	Α
CAL306	Calibration of RS Digital Pocket Thermometer	1	Jun 08	Α
CAL307	Calibration of Robin 3131 Insulation & Continuity Tester	1	Jun 08	Α
CAL308	Calibration of Megger LT7 Digital Loop Tester	1	Jun 08	Α
CAL309	Calibration of Track Circuit Shunt Resistor Box 0 – 11 Ohm	1	Jun 08	Α
CAL311	Calibration of a Conductor Rail Test Lamp	1	Jun 08	Α

NR/L3/RMVP/0201/	Title	Issue	Issue Date	Price
CAL211	Calibration of Laser Height and Stagger Gauges	1	Sep 11	Α
CAL400	Calibration of Track Welder Nibbed Straight Edges	1	Mar 11	Α
CAL401	Calibration of Electrode Drying Ovens	1	Mar 11	Α
CAL402	Calibration of AC Electromagnets and Permanent Magnets	1	Mar 11	Α
CAL403	Calibration of Engineers Squares	1	Mar 11	Α
CAL404	Calibration of Metric Feeler Gauges	1	Mar 11	Α
CAL405	Calibration of Rail Depth Gauges	1	Mar 11	Α
CAL406	Calibration of Starrett Taper Gauges	1	Mar 11	Α
CAL407	Calibration of Lawton Tools Combination Gauge and TW(GB) Ltd Cut-Out/200mm Edges	1	Mar 11	Α
CAL408	Calibration of Weld Inspection Gauges	1	Mar 11	Α
CAL409	Calibration of Rail Depth Gauge Validation Blocks	1	Mar 11	Α
CAL410	Calibration of Rail Head Repair Depth Gauges	1	Mar 11	Α
CAL411	Calibration of Thermit Preheaters (Propane, Acetylene)	1	Sep 11	Α
CAL501	Calibration of Oxy-Fuel Gas Equipment	2	Sep 11	D
CAL601	Calibration of CB87 Ultrasonic Calibration Block	1	Sep 11	Α
CAL602	Calibration of CB91 Ultrasonic Calibration Block	1	Sep 11	Α
CAL603	Calibration of STD2 Ultrasonic Reference Rail	1	Sep 11	Α
CAL604	Calibration of STD3 Ultrasonic Calibration Block	1	Sep 11	Α
CAL605	Calibration of Ultrasonic Flaw Detectors	1	Sep 11	В
CAL606	Calibration of Ultrasonic Transducers	1	Sep 11	В
CAL608	Calibration of Sperry RSU-RTS Pump Gauge	1	Sep 11	Α
CAL609	Visual Inspection of Ultrasonic Calibration Blocks	1	Sep 11	Α
CAL610	Functional Check of Hand Held GPS Receiver	1	Sep 11	В
CAL611	Calibration of Ultrasonic Thickness Meters	1	Sep 11	Α

NR/L3/RMVP/1006	Technical Audit Procedure for Plant and Traction and Rolling	Compliance	Replaces
	Stock Issue 2; Jun 18	01/09/18	NR/L3/RVE/1006 Iss 1; Dec 07

This procedure supports the Network Rail corporate assurance framework requirements specified in NR/L2/ASR/036 and NR/L2/RVE/0003. It is based on the guidance and principles of BS EN ISO 19011.

Price: D

 NR/L3/RMVP/40028
 Core Maintenance for Traversers Issue 2; Sep 18
 Compliance 01/12/18
 Replaces RT/E/S/40028 Iss 1; Feb 1996

This work instruction describes the minimum requirements for quarterly, twice yearly and annual maintenance routines for traversers. It supports the control; planned, preventative and reactive maintenance – inspect equipment in line with the maintenance plan and repair/replace defective parts or renew equipment. It helps to mitigate the risk; failure of fixed depot plant.

Price: C

NR/L3/RMVP/40031	Core Maintenance for Wheel/Bogie Drops Issue 2; Sep 18	Compliance	Replaces
1410/20/11/11/17	Core maintenance for Whiteh Bogie Brops 18846 2, Cop 18	Compilation	Nopidoco
		01/12/18	RT/E/S/40031 Iss 1: Feb 1996

This work instruction describes minimum requirements for the quarterly, twice yearly and annual maintenance routines for wheel/bogie drops. It supports the control: planned, preventative and reactive maintenance – inspect equipment in line with the maintenance plan and repair/replace defective parts or renew equipment. It helps to mitigate the risk of failure of fixed depot plant.

Price: C

RMVP (RVE)
Guidance

NR/L3/RMVP/40035 Rail Vehicle Welding Issue 1; Mar 19 Compliance Replaces
01/06/19 New at Issue 111

This document defines the minimum requirements to manage and conduct welding activities on rail vehicles to maintain the required safety, quality and suitability of the weld. Also, through these controls the required certifications are set out so that welding on rail vehicles is carried out with the correct competency level. With this document, the associated risks to weld failures on rail vehicles are reduced.

Price: C

Guidance Notes (including Codes of Practice)

RT/E/C/27035	Depot Protection Equipment List (formerly CP-PM-023)	Compliance	Replaces
	Issue 1; Dec 04	NA	

Former BRB standard, migrated to Network Rail template, December 04

Price: D

NR/GN/RMVP/0200 Infrastructure Plant Manual Guidance Issue 1; Dec 18 Compliance Replaces
NA New at Issue 110

This guidance note supports the NR/L2/RMVP/0200 modules when using plant for the installation, renewal and maintenance of Network Rail's managed infrastructure.

Price: D

NR/GN/RMVP/27078 Routine Inspection and Maintenance of Diesel and Electrically Driven Air Compressor Installations Issue 4; Sep 19 Compliance NR/L3/ELP/27078 Iss 3; Aug 08

It is intended that the application of this Guidance Note by a technically competent individual will enable them to author appropriate Level 3 maintenance documentation to allow the on-going routine maintenance of diesel or electrically driven compressed air installations associated with signalling supplies.

Price: D

NR/GN/RMVP/27235 Guidance for the Specification, Design and Maintenance of Hydraulic Fluid Power Systems Issue 2; Sep 19

Compliance Replaces
NR/GN/ELP/27235 Iss 1; Dec 05
NR/SP/ELP/27234 Iss 1; Dec 05

This guidance note provides guidance in relation to the specification, design and maintenance of hydraulic fluid power systems. It will provide a consistent approach and defines requirements of a hydraulic system over and above the requirements of BS EN ISO 4413

Price: E

NR/GN/RMVP/27700	Plant Product Introduction Process Issue 1; Jun 17	Compliance	Replaces
		NA	New at Issue 104

The purpose of this guidance note is to:

- · provide best practice for capturing and delivering the required function and purpose of plant products;
- indicate where to find the relevant standards, controls and processes required for compliant and effective introduction of plant products; and
- provide reference to additional information sources that might support the development of further best practice.

Price: D

NR/GN/RMVP/27702	Plant Product Acceptance Process Issue 2; Mar 18	Compliance	Replaces
		NA	NR/GN/RMVP/27702 lss 1; Jun 17

The implementation of this standard helps to:

a) provide a systematic, structured and robust assessment of risks associated with hazards during product acceptance of rail borne plant in line with the common safety method (CSM-RA) on risk evaluation and assessment. Where an alternative risk assessment approach is employed, this should adopt the principles of CSM-RA;

b) confirm the safety requirements necessary to mitigate risks to an acceptable level i.e. as low as reasonably practicable (ALARP) or so far as is reasonably practicable (SFAIRP), have been determined, complied with and safety measures put in place; place, thereby reducing the risk of in-service incidents/accidents.

4.19 SAFETY & COMPLIANCE

4.19.1 Accident Investigation

evel 2

NR/L2/INV/002	Accident and Incident Reporting and Investigation	Compliance	Replaces
	Issue 13; Dec 11	03/03/12	NR/L2/INV/002 Iss 12; Sep 10

The purpose of this Network Rail standard is to mandate the use of the Reporting and Investigation Manual:

Price: C

п	e١	

NR/L3/INV/3001	Reporting and Investigation Manual Issue 5; Jun 16	Compliance 04/06/16	Replaces NR/L3/INV/3001 Iss 4; Mar 15

The purpose of this Network Rail standard is to specify the requirements and guidance for the reporting and investigation of accidents and incidents.

Price: B Standard only; Complete, G

See below for details of modules and individual pricing

	Includes	Evac!	Cantan
10000	mennes	rx(:e)	Comen

NR/L3/INV/3001/	Title	Issue	Issue Date	Price
RIM101	Reporting of Accidents, Incidents and Occupational III Health	3	Mar 2015	D; + Excel, Phone
RIM102	Reporting of Accidents, Incidents and Occupational III Health to SMIS	1	Dec 2011	С
RIM106	Communicating With Outside Parties on Accidents and Incidents	1	Dec 2011	A
RIM110	Irregular Working – Reporting and Risk Ranking	1	Dec 2011	С
RIM113	Statutory Reporting of Accidents, Incidents and Occupational III Health	1	Dec 2011	D
RIM114	Advising Safety Representatives of Accidents and Incidents	1	Dec 2011	В
RIM115	Network Rail and National Safety Authority (ORR) Interface and Liaison Arrangements	2	Mar 2012	В
RIM116	Reporting of and Responding to Enforcement Action	3	Jun 2016	С
RIM117	Management of Recommendations from ORR Inspection Plan Reports	1	Dec 2011	С
RIM201	Deciding the Lead Organisation and Level of Investigation	2	Dec 2014	С
RIM202	External Agency Investigations	1	Dec 2011	С
RIM205	Network Rail Led Investigations	2	Dec 2014	D
RIM206	Investigations Led by Other Railway Group Members	1	Dec 2011	В
RIM301	Tracking of Investigations, Recommendations and Local Actions	1	Dec 2011	С
RIM302	Management of Recommendations and Local Actions	1	Dec 2011	D

ASR Level 2; HSS Co Stds / Level 1 / 2

4.19.2 Assurance

 ev	₩.

NR/L2/ASR/036	Network Rail Assurance Framework Issue 5; Dec 17	Compliance 03/03/18	Replaces NR/SP/ASR/036 Issue 4; Apr 07

This specification describes the framework through which:

- it is confirmed that the risk controls defined in company standards and control documents are well designed and implemented as planned;
- · the outputs from these assurance activities are analysed and reviewed;
- · action is taken to improve risk controls and the assurance activities.

Price: C

4.19.3 Health & Safety Systems

Company Standards

RT/LS/P/034 Safety Procedure Manuals Issue 3; Jun 05 Replaces
RT/LS/P/034 Iss 2; Nov 05

This standard establishes the framework and control processes for, and mandates the use of, safety procedure manuals.

Price: B

Level 1

Issue 1; Dec 16 04/12/17 New at Issue 102	NR/L1/HSS/00126		Compliance 04/12/17	Replaces New at Issue 102
---	-----------------	--	------------------------	---------------------------

This policy commits Network Rail to establish and continually improve the means of engineering or designing, the elimination or reduction of hazards and risks in areas of:

a) safety; b) health and wellbeing; c) sustainability d) environmental protection e) security; and f) inclusion.

Price: C

Level 2

NR/L2/HSS/020	Safety Validation of Organisational Change Issue 10; Sep 15	Compliance 05/12/15	Replaces NR/L2/HSS/020 Iss 9; Mar 09

This document is to provide assurance that proposals for organisational change and any consequential changes to Network Rail's Health & Safety Management System are reviewed.

Price: C

OHS Co Stds / Specs / Level 1

Replaces

4.19.4 Occupational Health & Safety

Company Standards

NR/CS/OHS/002 Policy on Working Safely Issue 1; Feb 07 Compliance Replaces 07/04/07

The purpose of this standard is to set out Network Rail's policy and related implementation arrangements to ensure that employees and contractors work safely.

Price: B

NR/CS/OHS/005 Personal Security Issue 1; Aug 06

The purpose of this standard is to set out Network Rail's policy and related implementation arrangements to control risks to the personal security of employees whilst at work.

Price: B

Specifications (including Procedures)

NR/SP/OHS/501 Track Warning Systems Issue 1; Aug 05 Replaces

The purpose of this document is to mandate the requirements for the safe use of Track Warning Systems on Network Rail controlled infrastructure.

Price: F

NR/SP/OHS/00114 Specialist Risk Assessment - Hand Arm Vibration Compliance Replaces 07/04/07

This document details the process by which Network Rail will undertake specialist risk assessments for hand-arm vibration in support of NR/SP/OHS/00102, "Work activity risk assessment"; and ensure risk assessment is undertaken in compliance with the Control of vibration at work regulations 05 for hand-arm vibration.

Price: C

NR/SP/OHS/00122 Specialist Risk Assessment - Workplace Noise Compliance Replaces
| Issue 1; Aug 06 07/04/07

This document details the process by which Network Rail will:-

- undertake specialist risk assessments for workplace noise in support of NR/SP/OHS/00102, "Work activity risk assessment"; and
- ensure risk assessment is undertaken in compliance with the Control of noise at work regulations 05.

Price: D

RT/CE/S/069 Lineside Facilities For Personal Safety Issue 2; Feb 05 Replaces
RT/CE/S/069 Iss 1; Dec 98

This specification has two purposes:

- to set out the design, construction and maintenance requirements for facilities providing access onto, along and across the track for persons whose duties require them to be on or near the line;
- to give the criteria for the provision of these facilities, in terms of linespeed and number of tracks.

Price: C

Level

 NR/L1/OHS/051
 Drugs and Alcohol Policy Issue 6; Dec 15
 Compliance 05/03/16
 Replaces NR/L1/OHS/051 Iss 5; Sep 11

Drugs and alcohol affect people's ability to work safely, which is a risk to individuals as well as to the organisation.

Implementation of this policy contributes to controlling the risk of Network Rail employees and contractors working while under the influence of drugs and alcohol.

It also helps achieve compliance with the requirements of the Transport and Works Act 1992, Network Rail's Health and Safety Management System, and Railway Group Standard GE/RT8070, Drugs and Alcohol.

Price: C

The implementation of this policy contributes to:

- achieving a high standard of safety and risk management for Network Rail's road vehicle fleet and authorised drivers;
- providing information to employees, contractors and suppliers on what actions are needed to reduce or remove road risk on business
- · the avoidance of unnecessary journeys made by road; and
- Network Rail's goal of making sure that everyone gets home safely every day.

Price: C

Level 2

NR/L2/OHS/003	Fatigue Risk Management Issue 9; Dec 19	Compliance	Replaces
		29/10/2022	NR/L2/OHS/003 Iss 8: Jun 19

The purpose of this manual is to reduce the risk of fatigue related incidents and ill health within Network Rail and its supply chain to as low as reasonably practicable (ALARP). This process also demonstrates the means by which Network Rail complies with UK Health and Safety legislation in relation to fatigue risk.

Price: C Standard only; Complete, E See below for details of modules and individual pricing

NR/L2/OHS/003/	Title	Issue	Issue Date	Price
01	Fatigue Risk Index Principles	1	Jun 2018	С
02	Roster Design and Working Patterns	1	Mar 2019	В
03	Exceedance Management	1	June 2019	В
04	Fatigue Assessment and Fatigue Management Plans	1	Dec 2019	В
05	Working Hours and On Call	1	Dec 2019	В

NR/L2/OHS/005	"High Street" Environment & Conditions for Work Outside	Compliance	Replaces
	Network Rail Managed Infrastructure Issue 7: Sep 10	04/12/10	RT/LS/P/005 Iss 5: Apr 05*

The purpose of this standard is to specify the requirements for the segregation of work activities on, or adjacent to, Network Rail Managed Infrastructure (NRMI) from railway operations. This allows work to take place without the necessity to apply the specific control measures associated with the operational railway (i.e. in a "High Street" environment), but in doing so requires other controls and a controlled environment.

Price: C

^{* (}Iss 6 withdrawn, unpublished)

NR/L2/OHS/019	Safety of People Working on or Near the Line Issue 9; Mar 17	Compliance 03/07/17	Replaces NR/L2/OHS/019 Iss 8; Sep 10
			NR/L2/OHS/133 lss 1; Mar 15

The purpose of the standard is to control the risks to personnel from site risks, activity risks and train movements by requiring effective planning of work activities "on or near the line", or which could affect the area termed "on or near the line".

Price: D Standard only; Complete, E See below for details of modules and individual pricing

NR/L2/OHS/019/	Title	Issue	Issue Date	Price
01	Planning and Working During Incident Response	1	Mar 2017	В
02	Planning and Working in a Possession	1	Mar 2017	С
03	Planning and Working Using Protection Arrangements	1	Mar 2017	С
04	Planning and Working Using Warning Arrangements	1	Mar 2017	В
BRIEFING	Briefing	1	Dec 2016	Α

NR/L2/OHS/020	Track Visitor Permits Issue 5; Aug 08	Compliance	Replaces
		01/12/08	RT/LS/S/020 Iss 4: Feb 05

To set out the revised arrangements for the issue and control of Track Visitor Permits (TVPs) issued in accordance with Network Rail Company Specification NR/SP/CTM/021 for people without Personal Track Safety (PTS) certification.

Price: B

NR/L2/OHS/021	Personal Protective Equipment and Workwear Issue 3; Jun 09	Compliance	Replaces
		06/06/09	NR/L2/OHS/021 lss 2; Jun 08

The Standard specifies the minimum levels of requirement for Personal Protective Equipment and work wear that is to be worn when working on Network Rail Controlled Infrastructure

Price: B

NR/L2/OHS/022	Working Safely at Height Issue 2; Mar 20	Compliance	Replaces
		06/06/20	NR/L2/OHS/022 lss 1; Sep 10

This business process enables employees who design, plan, manage and carry out work at heights to do so safely, and within the requirements of legislation.

It adopts a risk-based approach to working at height activities in line with the principles of the legislation and industry best practice. Under this approach measures taken to protect the safety of persons are proportionate to the risks involved.

Price: D

NR/L2/OHS/0044	Planning and Managing Construction Work Issue 5; Dec 16	Compliance	Replaces
1110/22/0110/0044	r lanning and managing construction work issue of Bee 10		
		26/01/17	NR/L3/INI/CP0044 Iss 4; Jun 10

The implementation of this standard:

- a) allows for the right information to reach the right people at the right time for them to do their job safely;
- b) contributes to the safe management and control of work and tasks at a site of work;
- c) provides a consistent layout, content and information headings for Construction Phase Plans, Work Package Plans and Task Briefing Sheets

Price: E

4.19 SAFETY & COMPLIANCE

4.19.4 Occupational Health & Safety

OHS Level 2

NR/L2/OHS/0047 Managing Health and Safety in Construction (Application of the Construction (Design and Management) Regulations to

Compliance 07/09/19

Replaces NR/L2/INI/CP0047 Iss 6; Jun 15

Network Rail) Issue 7; Jun 19

This business process sets out the requirements and principles to be implemented by Network Rail to enable compliance with the legal requirements of the Construction (Design and Management) Regulations 2015 (CDM Regulations).

Price: D

NR/L2/OHS/050 Sentinel Scheme Rules Issue 4; Mar 11 Compliance

Replaces

04/06/11

RT/LS/P/050 Iss 3; Jun 05

To specify the rules and procedures for the management of the Sentinel Scheme.

To specify the roles and responsibilities of the companies and individuals who manage the Scheme, work within the Scheme or hold competences within the scope of the Scheme

Price: D (Contains NR/BS/LI/326)

NR/L2/OHS/052 Traumatic Incident Management Issue 1; Jun 16

Compliance

Replaces

03/09/16

New at Issue 100

This standard is designed to:

a. provide an effective and consistent process for how Network Rail supports employees following traumatic incidents in the workplace;

b. manage the risk of trauma related mental ill health in the workplace; and

c. reduce the effect of traumatic incidents at work on the mental wellbeing of employees.

Price: C.

NR/L2/OHS/053 Assessing the Risk of Stress in the Workplace Issue 1: Jun 16

Compliance

Replaces

03/09/16

New at Issue 100

This standard is designed to:

a. provide an effective and consistent process for how Network Rail manages the risk of stress in the workplace; and

b. control and manage the risk of stress in the workplace to protect the health and wellbeing of employees.

Price: C

NR/L2/OHS/00102

Work Activity Risk Assessments Issue 5; Jun 17

Compliance

Replaces

02/09/17

NR/SP/OHS/00102 Iss 4; Aug 06

The standard describes the process by which Network Rail:

- conducts suitable and sufficient assessments of risk as required by Management of Health and Safety at Work Regulations 1999;
- assesses risks associated with the work activities carried out by Network Rail employees; and
- document and makes available the findings of work activity risk assessments.

Price: D

NR/L2/OHS/00103

Specialist Risk Assessment COSHH Issue 3; Mar 09

Compliance 06/06/09

Replaces

NR/SP/OHS/00103 Iss 2; Jun 05

This Level 2 standard specifies requirements for Network Rail employees working with or exposed to Substances Hazardous to Health.

Price: C

NR/L2/OHS/00106

Management of Manual Handling Risk Issue 3; Jun 18

Compliance 01/09/2018

Replaces

NR/SP/OHS/00106 lss 2; Jun 05

This Business Process allows Network Rail to:

- meet the requirements of the Manual Handling Operations Regulations 1992 (as amended); and
- eliminate or reduce the risk of injury from manual handling operations across its range of activities; from heavy engineering

Price: D

NR/L2/OHS/00107

Management Procedure - Display Screen Equipment

Replaces

05/06/10 Issue 3: Jun 10

Compliance NR/SP/OHS/00107 Iss 2; Jun 05

This management procedure describes the process for implementing the requirements of the Health & Safety (Display Screen Equipment) Regulations 1992 as amended by the Health & Safety (Miscellaneous Amendments) Regulations 2002, and reducing the risk to the health of our employees.

Price: D

NR/L2/OHS/00110

First Aid at Work Issue 6; Sep 17

Compliance

Replaces

03/03/18

NR/L2/OHS/00110 Iss 5; Mar 10

The Health and Safety (First Aid) Regulations requires employers to provide employees with access to suitable and sufficient first aid equipment and facilities while they are at work.

Price: D

Includes Excel Content

4.19 SAFETY & COMPLIANCE

4.19.4 Occupational Health & Safety

OHS Level 2

NR/L2/OHS/00112 Worksafe Procedure Issue 2; Dec 09 Compliance Replaces

05/12/09 NR/SP/OHS/00112 Iss 1; Jun 06

This document details the process by which Network Rail provides a method for employees to deal with immediate safety problems. It is designed to give employees confidence that if they question the safety of working systems their views will be given serious consideration by the organisation and they will not face recriminations. It requires work stops and the system is changed, if potential or imminent serious risk of accident or incident arises.

Price: B

NR/L2/OHS/00113 Health Surveillance and Management of Diagnoses for Hand-Arm Vibration Syndrome Issue 5; Mar 16 Compliance 04/06/16 Replaces NR/L2/OHS/00113 Iss 4; Mar 10

The implementation of this standard will help to mitigate the risk of hand-arm vibration (HAV) to employees who use hand-held vibrating tools in the workplace.

This standard complies with the requirements of the Control of Vibration at Work Regulations 2005 ('the Regulations'). Implementation of the process will enable Network Rail to comply with its legal obligations under the Regulations.

Price: D

NR/L2/OHS/00117 Specialist Risk Assessment – New and Expectant Mothers Compliance Issue 2; Mar 10 Compliance 05/06/10 NR/SP/OHS/00117 Iss 1; Jun 06

This procedure defines the process for identifying hazards and assessing risks at work that may affect the health and safety of new and expectant mothers and their child (ren). Working conditions normally considered acceptable may no longer be so during pregnancy and while breastfeeding. This procedure is in response to the requirements of Regulation 16 of the Management of Health and Safety at Work Regulations 1999. Implementation of the standard will enable Network Rail to comply with its legal obligations under the regulations and meet its duty of care for new and expectant mothers.

Price: D

NR/L2/OHS/00120 Testing for Drugs and Alcohol Issue 5; Dec 15 Compliance Replaces
05/03/16 See below

Replaces: NR/L2/OHS/00118 Iss 4; Sep 11, NR/L2/OHS/00119 Iss 4; Sep 11, NR/L2/OHS/00120 Iss 4; Sep 11 Drugs and alcohol affect people's ability to work safely, which is a risk to individuals and to Network Rail.

The implementation of this standard contributes to controlling the risk of individuals being unfit for duty due to drugs and alcohol.

Price: D

NR/L2/OHS/00123 Health Screening and Health Surveillance for Noise Induced Compliance Replaces
Hearing Loss Issue 1; Mar 08

The document describes the system of health screening and health surveillance for employees and prospective employees of Network Rail whose health may be at risk due to exposure to noise at work.

Price: C

NR/L2/OHS/00124 Competence Specific Medical Fitness Requirements and Occupational Health Provider Requirements for Medical Assessments Issue 3; Dec 16

Compliance Replaces 04/03/17 See below

Replaces: NR/L2/OHS/018 lss 5; Sep 11, NR/L2/OHS/00124 lss 2; Dec 09

The implementation of this standard contributes to:

- Controlling the risk of employees being appointed to roles they are not medically fit for;
- Reducing the risk of employees' health impacting on their work; and
- Supporting suppliers in providing safe, appropriate and effective services.

Price: D

NR/L2/OHS/157	Health Surveillance for Silica and Asbestos and the	Compliance	Replaces
	Management of Diagnosed Occupational Respiratory	03/06/17	New at Issue 103
	Conditions Issue 1; Mar 17		

The purpose of this standard is to mitigate the health risks associated with exposure to respiratory hazards through inhalation; specifically those health risks associated with silica and asbestos.

It can be applied to other respiratory hazards, such as, but not limited to, welding fumes.

Level 3

NR/L3/OHS/019-IP	Planning and Delivering Safe Work - Implementation	Compliance	Replaces
	Principles for Infrastructure Projects Issue 1; Jun 18	24/09/18	New at Issue 108

This work instruction sets out the arrangements for all Infrastructure Projects functions and its supply chain to implement the Planning and Delivering Safe Work process. It reduces the risk of incidents and accidents by:

- · increasing clarity associated with responsibilities;
- enhancing the planning process by involving those delivering the work;
- reducing the number of uncontrolled or late changes to the plan.

Price: D

NR/L3/OHS/0046	The Reporting, Investigation and Recording of Safety and	Compliance	Replaces
	Sustainable Development Events and Close Calls within	01/09/18	NR/L3/INI/CP0046 lss 2; Jun 11
	Infrastructure Projects Issue 3; Jun 18		

This work instruction outlines the process to be followed to achieve compliance with NR/L2/INV/002, the reporting and investigation manual and associated modules by Contractors delivering projects on behalf of Network Rail Infrastructure Projects. This work instruction further explains the place of Life Savings Rules and Fair Culture investigation within the overarching process and clarifies the expectations Network Rail has of its Contractors in their management and close out of Close Calls.

Price: D

NR/L3/OHS/00125	Specialist Risk Assessment - COSHH for Functions other	Compliance	Replaces
	than Maintenance, Operations and Customer Services and	06/06/09	New at Issue 71
	the National Delivery Service (NDS) Issue 1; Mar 09		

This Network Rail standard facilitates a consistent approach to the requirements contained within the Control of Substances Hazardous to Health Regulations 2002 (COSHH) and NR/L2/OHS/00103 Occupational Health and Safety Manual – Specialist Risk Assessment – Hazardous Substances/products, across all Network Rail sites.

Price: B

NR/L3/OHS/MTC/0150 Specialist Risk Assessment - COSHH for Infrastructure	Compliance	Replaces
Maintenance Issue 3; Mar 09	07/03/09	NR/L2/MTC/SE0150
		Iss 2; Jun 08

This procedure defines the process for the management of hazardous substances/products within Network Rail Maintenance using the sypol COSHH management system. The use of this COSHH compliance software helps ensure compliance with the Control of Substances Hazardous to Health (COSHH) Regulations 2002.

Price: C

NR/L3/OHS/NDS/301	Specialist Risk Assessment - COSHH For NDS	Compliance	Replaces
	Issue 1; Mar 09	06/06/09	New at Issue 71

This company standard defines the process for the management of hazardous substances and products within the National Delivery Service (NDS) utilising the Sypol COSHH Management System.

Price: C

Guidance Notes

NR/GN/OHS/00150	Infection Control Guidance Issue 3; Mar 09	Replaces
		NR/GN/OHS/00150 lss 2; Aug 06

This guidance provides information on the identification, assessment and control of potential risk of infections at work and those that employees may bring into the workplace. In addition, it details the support available to staff who are accidentally exposed to blood borne infections through needle stick injury or body splash incidents. The application of this guidance assists Network Rail to meet its legal compliance, as well as demonstrating its commitment to the health, safety and welfare of its employees.

Specifications (including Procedures)

NR/SP/SIG/02023 Requirements for TASS Infrastructure – System Design Issue 2; Dec 05

Replaces

RT/E/S/02023 Iss 1; Dec 03

This specification defines the design requirements for the Tilt Authorisation and Speed Supervision (TASS) system developed to deliver the principal requirements of Railway Group standards GE/RT8012 "Controlling the speed of tilting trains through curves" and GE/RT8019 "Tilting trains: controlling tilt systems to maintain clearances'.

Price: E

NR/SP/SIG/02024 Requirements for TASS Infrastructure – Installation, Test and Maintenance Rep

Replaces

RT/E/S/0204 Iss 1; Dec 03

This specification defines the installation, test and maintenance requirements for the track-based equipment associated with the Tilt Authorisation and Speed Supervision (TASS) system developed to deliver the principal requirements of Railway Group standards GE/RT8012 "Controlling the speed of tilting trains through curves" and GE/RT8019 "Tilting trains: controlling tilt systems to maintain clearances".

Price: D

NR/SP/SIG/10040 IECC Applications Manual Contents Issue 8; Dec 06

Issue 2; Dec 05

Issue 2; Oct 06

Replaces

RT/E/S/10040 Iss 7; Dec 04

This specification authorises the use of the Integrated Electronic Control Centre (IECC) applications manual for the design and maintenance of signalling schemes employing IECC equipment on Network Rail infrastructure. It lists all the documents contained within the IECC Applications Manual which are current and approved for use. It also provides a history of the upgrades to the IECC since April 94.

Price: D

NR/SP/SIG/11130 Requirements for the Provision of SPAD Alarms at Signalling Control Centres

Replaces

RT/E/S/11130 Iss 1; Dec 02

This specification defines the operational and technical requirements for the provision of SPAD alarms at signalling control centres. The objective is to present a consistent approach that reflects best practice and to ensure that human factors considerations are properly addressed.

Price: C

NR/SP/SIG/19253 Westinghouse Signals Style 63 Point Machine (Sigwen 002) Issue 3; Jun 07

Compliance 02/06/07

Replaces

RT/E/C/19253 Iss 2; Feb 99

This standard advises Network Rail's suppliers who manufacture, repair or service Westinghouse Signals style 63 point machines of processes that need to be adopted/amended before the equipment is released for re-use on Network Rail's infrastructure. This information is supplementary to manufacture, repair or servicing standards.

Price: C

NR/SP/SIG/19812 Cross Track Cable Management Issue 1; Feb 07

Compliance

Replaces

The purpose of this specification is to provide details of the requirements for cross track cable management.

Reed Track Circuits on the DC Railway Issue 2; Feb 07

Price: D

NR/SP/SIG/50002

Methodology for the Demonstration of Compliance with Single Rail Reed Track Circuits on the AC Railway Issue 2; Feb 07

Replaces

NR/GN/SIG/5002 Iss 1; Feb 03

The purpose of this document is to provide a methodology to demonstrate compatibility with "RT" type single rail track circuits on the ac railway on Network Rail controlled infrastructure.

Price: D

NR/SP/SIG/50003

Methodology for the Demonstration of Electrical Compatibility with Double Rail

Replaces

NR/GN/SIG/5003 lss 1; Feb 03

The purpose of this document is to provide a methodology to demonstrate electrical compatibility with "RT" type double rail reed track circuits on the dc electrified railway on Network Rail controlled infrastructure.

Price: D

NR/SP/SIG/50004

Methodology for the Demonstration of Electrical Compatibility with DC (AC-

Replaces

immune) Track Circuits Issue 2; Apr 06

RT/E/C/5004 Iss 1; Apr 03

The purpose of this document is to provide a methodology to demonstrate compatibility with ac immune dc track circuits on the ac railway on Network Rail controlled infrastructure.

SIG Specs

NR/SP/SIG/50006 Methodology for the Demonstration of Compatibility with 50Hz Double Rail Replaces

Track Circuits Issue 1; Apr 06

The purpose of this document is to provide a methodology for the demonstration of electromagnetic compatibility of rolling stock with 50 Hz double rail track circuits installed on Network Rail controlled infrastructure.

Price: D

NR/SP/SIG/50012 Methodology for the Demonstration of Compatibility with TPWS Trackside Replaces

Equipment Issue 2; Apr 06

RT/E/C/50012 Iss 1; Feb 03

The purpose of this document is to provide a methodology to demonstrate compatibility with Train Protection and Warning System (TPWS) trackside equipment on the AC and DC railways on Network Rail controlled infrastructure.

NR/SP/SIG/50015 Methodology for the Demonstration of Compatibility with Reed FDM Systems Replaces

on the AC and DC Railways Issue 2; Feb 07

RT/E/C/50015 Iss 1; Feb 03

The purpose of this document is to provide a methodology to demonstrate compatibility with reed FDM systems installed on the AC and DC electrified railway on Network Rail controlled infrastructure.

Price: D

RT/D/S/006 Retro-reflective Temporary Speed Equipment Issue 1; Mar 96 Replaces

This specification defines the appearance of temporary speed restriction retro-reflective equipment, the minimum technical requirements to achieve safety and safe interworking, and positioning of equipment clear of trains.

Price: C

RT/E/P/10024 Signaller's Operating Guide for the use of the IECC Signalling Workstation

Issue 4; Aug 04

RT/E/P/10024 Iss 3; Aug 03

This document is the signaller's operating guide for the Integrated Electronic Control Centre (IECC).

Price: E

RT/E/P/10025 IECC Timetable Processor Edit Facilities User Guide Issue 3: Dec 01 Replaces

RT/E/P/10025 Iss 2; Feb 99

This procedure provides instructions for the use of the IECC Timetable Processor User Edit Facilities.

Price: F

RT/E/S/02026 Requirements for the Provision and Management of TASS Infrastructure Data

This specification gives information to those engaged in preparing, maintaining and managing TASS infrastructure data. The details provided set out the method by which TASS infrastructure data needs to be structured in order to meet the requirements of RT/E/S/02023. TASS system requirements are detailed in the three documents referenced in section 3.

Price: E

RT/E/S/10029 Operation and Maintenance of Non-intrusive Earth Leakage Test Adapter for Replaces

Reed FDM Systems Produced to Specification EDS 01/96 MOD State 3

Issue 1; Aug 98

This standard specifies the user and maintenance requirements for the non-intrusive FDM earth leakage adapter. The adapter allows a standard multimeter to be adapted to allow it to measure the cable resistance to earth of the FDM system. Existing instruments for measuring the

Price: C

RT/E/S/10060 Vital Signalling Timer Issue 1; Feb 99 Replaces

This document has been prepared to define the performance requirements for a "Vital signalling timer" unit for use in signalling circuitry.

resistance pose the hazard of generating an interfering signal through its power supply and can therefore not be used on a live system.

Price: D

RT/E/S/10062 Requirement Specification for Performance of Long Range Colour Light Replaces

Signals Issue 1; Aug 99

This specification is for the performance requirements of long range colour light signals.

SIG **Specs**

RT/E/S/10067 VDU Based Signalling Control System Issue 2; Aug 03

RT/E/S/10067 Iss 1; May 97

The purpose of this requirement specification is to define the essential and desirable requirements for a VDU based signalling control system for signalling applications.

Price: D

RT/E/S/10073 Barrier Boom Light Units for Level Crossings Issue 1; Feb 98 Replaces

This performance specification states the requirements for light units used on level crossing barrier booms.

Price: B

RT/E/S/10081 Replaces Preventative and Corrective Maintenance of Lever Frames Issue 1; Dec 97

Replaces

This specification identifies the requirements for those managing and undertaking signalling maintenance activities on Network Rail infrastructure. It is particularly concerned with the preventative and corrective maintenance activities applicable to mechanical signalling lever frames in order that they remain available to perform their intended functions.

Price: C

RT/E/S/10083 Preventative and Corrective Maintenance of Mechanical Signalling Wire Runs Replaces and Rodding Issue 1; Dec 97

This specification identifies the requirements for those managing and undertaking signalling maintenance activities on Network Rail infrastructure. It is particularly concerned with the preventative and corrective maintenance activities applicable to mechanical signalling wire runs and rodding in order that they remain available to perform their intended functions.

Price: C

RT/E/S/10110 Requirement Specification for Performance of Position Light Signals Replaces Issue 1; Aug 99

This specification is for the performance requirements of position light signals.

Price: D

Equipment Specification for the Filament Lamp (Type SL35) for use in the Long RT/E/S/10127 Replaces Range Colour Light Signal Issue 1; Apr 99

This document specifies the requirements for SL35 filament lamps used with the Long Range Colour Light Signals.

Price: C

RT/E/S/10131 Requirement Specification for "Signals On" Controls for SSI Schemes Replaces Issue 2; Aug 03 RT/E/S/10131 Iss 1; Apr 99

The purpose of this specification is to define the requirements for "Signals On" controls for use with Railtrack infrastructure equipped with Solid State Interlocking (SSI).

Price: C

RT/E/S/10133 TPWS Signalling Interface Design Requirements Issue 3; Apr 04 Replaces

RT/E/S/10133 Iss 2; Oct 00

This specification details the requirements for the design of the signalling interface associated with the fitment of the Train Protection and Warning System (TPWS) to Network Rail infrastructure.

Price: F

RT/E/S/10134 TPWS - Track Sub-system Equipment Issue 3; Apr 04 RT/E/S/10134 Iss 2; Oct 00

This specification defines the detailed requirements for the track sub-system equipment associated with TPWS

Price: D

RT/E/S/10137 TPWS - Selection of Signals and Other Locations for Provision of Track Sub-Replaces system Issue 3; Apr 04 RT/E/S/10137 Iss 2; Oct 00

This Specification describes the process for assessing the requirement to provide Train Protection & Warning System (TPWS) equipment at signals, speed restrictions and buffer stops as defined in the Railway Safety Regulations 99.

Price: F (Contains TI 022)

SIG Specs

RT/E/S/10138 TPWS – Transmitter Loop Requirements and Positioning Issue 3; Apr 04

Replaces RT/E/S/10138 Iss 2; Oct 00

This Specification defines the criteria for the positioning of Train Protection and Warning System (TPWS) transmitter loops and determination of the need for Overspeed Sensor Systems (OSS).

Price: E (Contains TI 022)

RT/E/S/10178 TPWS in Areas Where the Control of Train Movements is by RETB Signalling Replaces Issue 1; Apr 04

This specification mandates the requirements for installing Train Protection and Warning System (TPWS) in areas where the control of movement of trains is by Radio Electronic Token Block (RETB).

RT/E/S/11752 Train Detection Issue 2; Aug 01

RT/E/S/11752 Iss 1; Dec 00

RT/E/S/10002

This specification gives the necessary requirements for train detection systems to satisfy the mandatory requirements laid down in GK/RT0011.

Price: G

RT/E/S/17004 Requirement Specification for a SSI Technician's Terminal Issue 1; Feb 99 Replaces

This document specifies a Technician's Terminal (TT) for the Solid State Interlocking system. The system specified may be used as a replacement terminal for existing SSI schemes (currently using a TT built to the specification BR1960A) or for installation in new schemes.

Price: D

RT/E/S/17005 SSI Long Line Link Telecommunications Issue 1; Aug 99 Replaces

This specification states Network Rail's functional requirements for telecommunications systems for use with solid state interlocking long line link incorporating long distance terminal modules.

Price: C

RT/E/S/17503 IECC Internal Subsystems Communications Requirements Issue 1; Jun 99 Replaces

This specification mandates the internal subsystems communications requirements for all new and existing IECC schemes.

Price: D

RT/E/S/17504 IECC Operating Specification for Signalling Control and Indications Purposes Replaces RT/E/S/17504 Iss 2: Dec 01

Issue 3: Dec 03

This operating specification defines the mandatory requirements for signalling control and indications equipment based on the use of colour visual display units (VDUs), and which forms a subsystem of the Integrated Electronic Control Centre (IECC). It does not define the requirements for the PC SPAD Monitor (PSM), which are defined elsewhere.

Price: F

RT/SRS/2001 Requirement for Powered Point Operating Equipment Issue 2; Dec 01

RT/SRS/01 Iss 1; Aug 00

This company specification details the functional, physical, interface, performance and safety requirements for point operating equipment.

Product Specifications

NR/PS/SIG/00018 ERSE Mk.4 Product Specification Issue 1; Oct 06

Replaces

This product specification gives the requirements for a device that detects electrical noise from a train whilst it occupies a specific section of track, and then applies a shunt or disconnection to the track circuit containing that section of track.

NR/PS/SIG/19802 Train Actuated Disconnector (TAD) Issue 1; Aug 06

Replaces

This product specification gives the requirements for a device that detects electrical noise from a train whilst it occupies a specific section of track, and then applies a shunt or disconnection to the track circuit containing that section of track.

Price: C

NR/SPEC/1003 Overlay Miniature Stop Light Equipment Specification

Compliance 05/09/15

Replaces New at Issue 96

This document specifies the product acceptance criteria for the Overlay Miniature Stop Light system for use at user worked, footpath and bridleway level crossings. the design of signalling works applicable to the infrastructure;

Price: C

RT/E/PS/00002 Adjustable Tie Bar for Rail Clamp Point Lock Issue 1; Dec 99 Replaces

This line specification details the design, functional, physical, interface, performance and safety requirements for an adjustable tie bar used on rail clamp point locks.

Price: C

RT/E/PS/00005 Railway Signalling Cable Issue 1; Apr 00

Issue 1; Jun 15

Replaces

GS/ES0872 lss 2; Sep 93

This document specifies the manufacturing requirements for railway signalling cables detailed in the scope of this Specification.

Price: D

RT/E/PS/00009 Message Handling and Data Transmission Requirements Between Processor Replaces

Based Systems Issue 2; May 04

RT/E/PS/00009 Iss 1; May 01

To ensure that Network Rail's electronic signalling and telecommunications systems can be expected to communicate and interact with each other, a common protocol and message classification needs to be specified. This document builds on past experience and best practice to ensure future compatibility.

Price: E

RT/E/PS/00011 Train Protection and Warning System (TPWS) - Failure Indication Unit Replaces

This specification has been prepared to define the requirements for a Train Protection and Warning System (TPWS) failure indication unit that is

to be provided for the reporting of failed TPWS trackside sub-systems within mechanically signalled areas.

Price: C

RT/E/PS/00012 Specification for the Preparation and Implementation of Train Describer Replaces

System Parameter Tables Issue 1; Aug 01

This product specification defines the necessary features and information required by a train describer database to ensure a standard format throughout Network Rail's infrastructure.

Price: F

RT/E/PS/00032 TPWS Self Powered Overspeed Sensor (SPOSS) Battery Procurement Replaces

Specification Issue 1; Dec 03

This product specification states the requirements for the design, manufacture and testing of a battery suitable for use in a Train Protection and Warning System (TPWS) Self Powered Overspeed Sensor System (SPOSS).

Price: B

RT/E/PS/00801 Requirement Specification for TDM Systems Issue 3; Apr 05 Replaces

RT/E/PS/00801 Iss 2; Feb 05

The aim of this specification is to define the requirements for a basic bit to bit Time Division Multiplex (TDM) transmission system suitable for use in a variety of signalling applications on Network Rail.

SIG Prod Specs

RT/E/PS/11755 DC Track Circuits Issue 1; Dec 00

Replaces

This line specification states the minimum requirements for DC track circuits. It includes life-cycle requirements from design, safety and environmental through to installation, testing and maintenance.

Price: E

RT/E/PS/11756 HVI Track Circuits Issue 2; Aug 01

Replaces

RT/E/PS/11756 Iss 1; Dec 00

This company specification states the minimum requirements for Alstom High Voltage Impulse (HVI) track circuits. It includes lifecycle requirements from design, safety and environmental through to installation, testing and maintenance.

Price: E

RT/E/PS/11757 AC Phase-sensitive Track Circuits Issue 1; Dec 00

Replaces

This line specification states the minimum requirements for AC phase sensitive track circuits. It includes lifecycle requirements from design, safety and environmental to installation, testing and maintenance.

Price: F

RT/E/PS/11760 Westinghouse Signals FS2600 Track Circuits Issue 1; Dec 00

Replaces

This Product Specification gives details of best practice in respect of Westinghouse Signals FS2600 track circuits in order to achieve the requirements of RT/E/S/11752.

Price: F

RT/E/PS/11762 Track Circuit Assister Interference Detectors Issue 1; Dec 00

Replaces

This line specification states the minimum requirements for track circuit assister interference detectors. It includes lifecycle requirements from design, safety and environmental to installation, testing and maintenance.

Price: E

RT/E/PS/11763 Reed Type RT Track Circuits Issue 1; Dec 00

Replaces

This line specification states the minimum requirements for Alstom Reed Type RT track circuits. It includes lifecycle requirements from design, safety and environmental to installation, testing and maintenance.

Price: E

RT/E/PS/11764 Track Circuit Interrupters Issue 1; Dec 00

Replaces

This line specification states the minimum requirements for track circuit interrupters. It includes lifecycle requirements from design, safety and environmental to installation, testing and maintenance.

Price: C

RT/E/PS/11765 Impedance Bonds Issue 1; Dec 00

Replaces

This line specification states the minimum requirements for impedance bonds. It includes lifecycle requirements from design, safety and environmental to installation, testing and maintenance.

Price: E

RT/E/S/10015 Rail Clamp Point Lock Performance Specification for the Microswitch with

Replaces

Independent Contacts Issue 1; Feb 98

This standard defines the performance requirements for microswitches with independent contacts used in rail point clamp lock detection circuitry.

Price: C

RT/E/S/10031 Miniature Stop Light Unit Issue 1; Mar 97

Replaces

This document has been prepared to define the detailed requirements for a "Miniature stop light" unit for use on a level crossing.

Price: D

RT/E/S/10041 Requirement Specification for an IECC System Monitor Terminal

Replaces

Issue 1; Dec 99

This document specifies the requirements for an IECC System Monitor (ISM) Terminal. This terminal is a replacement for the Lynwood J500 which is now obsolete and no longer available for purchase.

RT/E/S/10059 Non-intrusive Earth Leakage Test Adapter for Reed FDM Systems Replaces

Issue 1; Aug 98

This standard specifies the requirements for the non-intrusive FDM earth leakage adapter. The adapter allows a standard multi-meter to be adapted to allow it to measure the cable resistance to earth of the FDM system. Existing instruments for measuring the resistance pose the hazard of generating an interfering signal through its power supply and can therefore not be used on a live system.

Price: C

RT/E/S/10065 Requirement Specification for a Barrier Operation Relay for L.C. Barriers Replaces

Issue 1; Feb 99

This specification identifies the requirements for a barrier operation relay (24V dc working) for controlling level crossing barriers.

Price: D

RT/E/S/21136 Track Circuit Operating Device Issue 2; Oct 99 Replaces

RT/E/S/21136 Iss 1; Apr 99

This specification states the performance requirements for track circuit operating devices.

Price: D

Level 1

NR/L1/SIG/30040EMC Strategy for Network RailIssue 1; Aug 08ComplianceReplacesNR/L1/RSE/30040EMC Strategy for Network Rail01/12/08New at Issue 69

The purpose of this project is to address Network Rail's legal obligations under the EMC Directive and set high level EMC compliance statement.

Note: The renumbering of NR/L1/SIG/30040 to NR/L1/RSE/30040 denotes change of ownership only

Price: C

 NR/L1/SIG/50021
 Signalling Asset Policy Issue 3; Dec 16
 Compliance 01/04/19
 Replaces NR/L1/SIG/50021 Iss 2; Sep 16

The purpose of this document is to specify the asset management policy for Control, Command and Signalling (CCS) systems for CP6 and beyond.

Price: D Standard only; Complete, F See below for details of modules and individual pricing

NR/L1/SIG/50021	Module	Issue	Issue Date	Price
01	Workbank Planning	1	Jun 2016	D
02	Technology	2	Dec 2016	D
03	Maintenance	1	Jun 2016	С
04	Environmental and Social Performance	1	Jun 2016	В

Level 2

NR/L2/SIG/10013 Investigation of Signalling Equipment Issue 3; Sep 11 Compliance 03/09/11 Replaces NR/L2/SIG/10013 Iss 2; Aug 08

This standard defines the requirements for authorising the technical investigation of signalling equipment on Network Rail infrastructure or property, undertaking the investigation, and distributing Investigation Reports.

Price: C

NR/L2/SIG/10016 Requirements for an Asset Maintenance Process Issue 4; Sep 11 Compliance NR/L2/SIG/10016 Iss 3; Aug 08

To define the requirements for an asset maintenance process for Network Rail's infrastructure assets to consistently operate within required safety, business and technical parameters.

Price: B

NR/L2/SIG/10027 Surveillance of Signal Engineering Activities Issue 4; Dec 15 Compliance 05/03/16 Replaces NR/L2/SIG/10027 Iss 3; Sep 11

The business process for surveillance of signal engineering activities:

- provides assurance on staff competency when working on signalling assets;
- confirms that work on signalling assets is being completed correctly;
- · gathers evidence to support IRSE licensing processes.

Price: C Im Includes Excel Content

NR/L2/SIG/10028	Inspection of Signal Engineering Maintenance Assests	Compliance	Replaces
	Issue 7; Dec 15	05/03/16	NR/L2/SIG/10028 Iss 6; Sep 11

The business process for inspection of signalling assets:

- provides assurance that assets are being maintained to the correct standard;
- verifies the asset condition is as expected for the current maintenance regime and the age of installation;
- provides verification of ellipse data against the asset information specification for a sample of the asset inspected.

Price: F

NR/L2/SIG/10047	Management of Safety Related Reports for Signalling and	Compliance	Replaces
	Telecoms Failures Issue 16; Jun 17	02/09/17	NR/L2/SIG/10047 lss 15; Jun 12

This process enables the management of safety related failures of signalling & telecoms equipment and services on Network Rail Managed Infrastructure

Price: C

NR/L2/SIG/10157	Signal Sighting Assessment Process Issue 3; Mar 17	Compliance	Replaces
		03/04/17	NR/L2/SIG/10157 Iss 2; Aug 08

This business process describes the process to assess signal sighting of proposed or applied signalling assets to be read and understood by train drivers and staff influencing train movements.

Price: D

NR/L2/SIG/10158	Specification for Signal Sighting Assessment Issue 1; Mar 17	Compliance	Replaces
		03/04/17	NR/L2/SIG/10157 Iss 2; Aug 08

This specification details the requirements to be applied when assessing signal sighting of proposed or applied signalling assets to be read and understood by train drivers and staff influencing train movements.

Price: E

NR/L2/SIG/10160	Signal Engineering: Implementation of IRSE Licensing	Compliance	Replaces
	Scheme - the Route to Competence Issue 2; Sep 11	03/09/11	RT/E/P/10160 Iss 1; Apr 04

This standard sets out the requirement for the mandatory application of the IRSE Licensing Scheme to Network Rail's own engineers and technicians as well as those of its contractors and/or consultants.

Price: C

NR/L2/SIG/10173	TPWS – Track Sub-system Installation Requirements	Compliance	Replaces
	Issue 4; Aug 08	26/08/08	RT/E/S/10173 Iss 3; Apr 04

This specification has been prepared to define the detailed requirements for installation of the track sub-system equipment associated with the Train Protection and Warning System (TPWS).

Price: F

NR/L2/SIG/11010	Management of Signalling and Communication Systems	Compliance	Replaces
	Issue 3; Sep 11	03/09/11	NR/L2/SIG/11010 Iss 2; Aug 08

The purpose of this standard determines that the managerial responsibility for train control and communications systems is not divided in any way which increases risk.

Price: B

NR/L2/SIG/11107	Silver Migration Issue 4; Mar 12	Compliance	Replaces
		03/03/12	NR/L2/SIG/11107 Iss 3; Dec 11

Silver Migration can lead to wrong side failures. This standard specifies:

- The required inspection regime
- Remedial actions to be taken
- Competence for staff undertaking inspections

The high risk conditions are also described.

Price: C

NR/L2/SIG/11120	Process for Management of Signal Engineering Technical	Compliance	Replaces
	Instructions and Notice Boards Issue 10; Aug 08	26/08/08	RT/E/P/11120 Iss 9; Feb 05

This standard details the process for managing the production of information that is specific to signal engineering and needs to be published quickly to facilitate safe working and good practice.

Price: C

NR/L2/SIG/11129 Life Management of Signalling Relays, Searchlight and Banner Signals Issue 6; Sep 11 Compliance 30/09/2014 Replaces NR/L2/SIG/11129 Iss 5; Aug 08

This standard details the requirement to control the risks presented by failures of signalling relays and electromechanical searchlight and banner signal mechanisms. The aim of life management, as it relates to signalling relays, searchlight and banner signals performing safety critical or safety related functions, is to check that equipment continues to operate within its specified parameters. Relay replacement /servicing shall be considered as part of the renewals programme as it is a life extension activity. However, some applications will require periodic maintenance servicing of particular relays to demonstrate safety.

Price: D

NR/L2/SIG/11201	Signalling Design Handbook Issue 11; Jun 18	Compliance	Replaces
		01/12/2018	NR/L2/SIG/11201 lss 10; Jun 15

This standard, details mandatory requirements and mandates standards for the production of signalling design detail to support:

- · safe development and design of new and altered signalling systems impacting on Network Rail controlled infrastructure;
- · safe interfaces between all parties and systems;
- design details are prepared and presented clearly, accurately, consistently and unambiguously; and
- · client's specified requirements are met and the design is fit for purpose

Price: C Standard only; Complete, Phone See below for details of modules and individual pricing

NR/L2/SIG/11201/	Title	Issue	Issue Date	Price
Protocol	Signalling – Design Policy	1	Jun 2018	С
Mod A1-1	Competency	1	Jun 2018	В
Mod A1-2	Signalling Design- Overview	1	Jun 2018	С
Mod A1-3	Signalling Design Specifications	1	Jun 2018	С
Mod A2-1	Design Media	1	Jun 2018	В
Mod A2-2	Drawing Techniques	1	Jun 2018	В
Mod A2-3	Design Drawing Control	1	Jun 2018	С
Mod A2-4	Configuration Control (Including Title Blocks & Indexing)	1	Jun 2018	D
Mod A2-5	Source Records- Ordering & Return	1	Jun 2018	В
Mod A2-6	Source Records 'Update	1	Jun 2018	В
Mod A2-7	Source Records 'As Built' Technical Review	1	Jun 2018	В
Mod A2-8	Design Presentation & Conventions	1	Jun 2018	С
Mod A2-9	Functionally Equivalent Design	1	Jun 2018	D
Mod A2-10	Signalling Design Production Process	1	Jun 2018	С
Mod A2-11	Certification & Verification Process	1	Jun 2018	С
Mod A2-12	Overlapping & Parallel Design	1	Jun 2018	D
Mod A2-13	Signalling Stageworks & Partially Commissioned Design Work	1	Jun 2018	В
Mod A2-14	Design Logs	1	Jun 2018	В
Mod A2-16	Dependability (Including RAMS)	1	Jun 2018	В
Mod A2-17	Risk Assessments & Safety System	1	Jun 2018	С
Mod A2-19	Assessment of Signalling Systems before Signalling Design Alterations	1	Jun 2018	В
Mod A2-20	Correlation of Signalling Records	1	Jun 2018	С
Mod A2-21	Design Modifications	1	Jun 2018	С
Mod A2-23	Recovery of Redundant Assets	1	Jun 2018	С
Mod A2-24	Data Systems	1	Jun 2018	В
Mod A2-25	SSI Systems	1	Jun 2018	В
Mod A2-26	IECC Data Systems	1	Jun 2018	С
Mod A2-27	Intelligent Infrastructure	1	Jun 2018	С
Mod A3-1	Operating Requirements Review	1	Jun 2018	В
Mod A3-2	Project Requirements for Signalling Schemes	1	Jun 2018	С
Mod A3-3	Signalling Scheme Plans	1	Jun 2018	Е
Mod A3-4	Equipment Identity Grids	1	Jun 2018	В
Mod A3-5	Signal Spacing Parameters	1	Jun 2018	В
Mod A3-6	Aspect Sequence charts	1	Jun 2018	В
Mod A3-7	Signal Sighting	1	Jun 2018	В
Mod A3-10	Signalling Scheme Plans Best Practice	1	Jun 2018	В
Mod A4-2	Signalling Plan & Signal Box Notes (including GFs and Level Crossings)	1	Jun 2018	С
Mod A4-3	Location Area Plan & Cable Route Plan	1	Jun 2018	В
Mod A4-4	Bonding Plans	1	Jun 2018	В
Mod A4-5	Switch and Crossing (S&C) Plans	1	Jun 2018	В
Mod A4-6	Cable Plans & Power Schematic Plans	1	Jun 2018	С
Mod A4-7	Mechanical Locking & Mechanical Engineering Detail	1	Jun 2018	В

NR/L2/SIG/11201/	Title	Issue	Issue Date	Price
Mod A4-8	Signal Box, Interlocking & Lineside Location Circuits	1	Jun 2018	E
Mod A4-9	Electronic Systems	1	Jun 2018	В
Mod A4-10	Operation and Maintenance Details	1	Jun 2018	В
Mod A5-1	Symbols for Plans and Sketches used in Signalling Applications	1	Jun 2018	D
Mod A5-2	Symbols for Signalling Circuit Diagrams	1	Jun 2018	D
Mod A5-3	Signalling Design Control tables	1	Jun 2018	D
Mod A5-3/Appendix A	Conventions, General Notes, Dollar Notes and Signallers Route Lists	1	Jun 2018	D
Mod A5-3/Appendix B	RRI Signal and aspect control tables	1	Jun 2018	С
Mod A5-3/Appendix C	RRI point and ground frame control tables	1	Jun 2018	С
Mod A5-3/Appendix D	Control tables for level crossings	1	Jun 2018	D
Mod A5-3/Appendix E	Control tables for train warning and protection systems	1	Jun 2018	С
Mod A5-3/Appendix F	Control Tables For Staff Protection Systems (TOWS)	1	Jun 2018	В
Mod A5-3/Appendix G	Control Tables For Block Systems & Electro-mechanical	1	Jun 2018	С
Mod A5-3/Appendix H	SSI Control Tables	1	Jun 2018	Е
Mod A5-3/Appendix J	SIMIS – W Control Tables	1	Jun 2018	С
Mod A5-3/Appendix K	Signalling Control Tables – MCB-OD Level Crossings	1	Jun 2018	С
Mod A5-4	Definitions	1	Jun 2018	D
Mod A5-5	Signalling Control Centres	1	Jun 2018	F
Mod A5-6	CAD Cell Library	1	Jun 2018	С
Mod B1	Circuits - General Introduction	5	Jun 2018	В
Mod B2	Safety Hazards	5	Jun 2018	В
Mod B3	Circuits - General	7	Jun 2018	D
Mod B4	Circuits – Fusing & Looping of Signalling Circuits	5	Jun 2018	С
Mod B5	Circuits – Electromagnetic Compatibility of Electronic Equipment	5	Jun 2018	С
Mod B6	Circuits – Insulation and Earthing for Occupational Safety	5	Jun 2018	С
Mod B7	Interlockings – General	7	Jun 2018	F
Mod B8	Interlockings – Lever Frame Interlocking Guidelines	5	Jun 2018	D
Mod B9	Interlockings – Free-Wired Route Setting Interlocking Guidelines	5	Jun 2018	D
Mod B10	Interlockings – Geographical Relay Interlocking Guidelines	5	Jun 2018	D
Mod B11	Interlockings – Electronic Interlocking Guidelines	5	Jun 2018	С
Mod B12	Transmission Systems - (Cable terminations & Cable routes)	5	Jun 2018	D
Mod B13	Points - General	5	Jun 2018	С
Mod B17	Signals – General	5	Jun 2018	С
Mod B19	Signals – Relay Circuits	5	Jun 2018	С
Mod X01	Level Crossings - General	1	Sep 2011	С
Mod X02	Level Crossings - Common Design Requirements	2	Jun 2012	D
Mod X10	Level Crossings - Automatic Half Barriers (AHB)	1	Sep 2011	С
Mod X11	Level Crossings - Automatic Barrier Crossing Locally Monitored (ABCL)	2	Jun 2012	D
Mod X12	Level Crossings - Automatic Open Crossing Locally Monitored (AOCL)	2	Jun 2012	С
Mod X13	Level Crossings - Automatic Open Crossing Locally Monitored Plus Barriers (AOCL + B)	1	Sep 2011	В
Mod X14	Level Crossings - Open Crossing With Additional Flashing Lights	1	Sep 2011	В
Mod X20	Level Crossings - Manned Gated Crossings (MG)	1	Sep 2011	A
Mod X21	Level Crossings - Manually Controlled Barriers With Obstacle Detector (MCB-OD)	3	Jun 2012	C
Mod X22	Level Crossings - Manually Controlled Barriers (MCB)	2	Jun 2012	С
Mod X23	Level Crossings - Manually Controlled Barriers With Closed Circuit Television (MCB- CCTV)	1	Sep 2011	В
Mod X24	Level Crossings - On Call Barriers (MCB-OC)	2	Jun 2012	С
Mod X25	Level Crossings - Wicket Gate Magnetic Locks	1	Sep 2011	В
Mod X30	Level Crossings - Traincrew Operated Gates (TOG)	1	Sep 2011	A
Mod X31	Level Crossings - Traincrew Operated Barriers (TOB)	1	Sep 2011	C
Mod X39		1	· ·	С
	System Application Specification for Overlay Miniature Stop Light Level Crossings		Jun 2015	
Mod X40	Level Crossings - Miniature Stop Lights (MSL)	2	Jun 2012	В
Mod X41	Level Crossings - User Worked Barriers Level Crossings - Power Operated Cate Openars (POCO)	1	Sep 2011	A
Mod X42	Level Crossings - Power Operated Gate Openers (POGO) Level Crossings - History Of Level Crossing Protection	1	Sep 2011 Sep 2011	В

SIG Level 2

NR/L2/SIG/11213 Signalling Cable Equivalent Sizes Issue 2; Sep 11 Compliance 03/09/2011 RT/E/C/11213 Iss 1; Aug 00

This standard authorises the use of cables to NR/L2/SIG/00005 or GS/ES0872 as alternatives to BR 872 and older imperial sized cables which are shown on the design record. This is in order to eliminate the need to specially order obsolete types of cable where there is an equivalent in the current NR/L2/SIG/00005 range.

Price: B

This manual provides instruction and guidance on the application of HPSS on Network Rail Infrastructure.

Price: D Standard only; Complete, G See below for details of modules and individual pricing

NR/L2/SIG/11400/	Module	Issue	Issue Date	Price
ER/R/1/0037	HPSS Corrective Maintenance Procedures: HPSA Point Machine Plain Lead Switches: UIC54 & RT60	12	Mar 2019	E
ER/R/1/0111	HPSS Corrective Maintenance Procedures: Powerlink Backdrive Plain Lead Switches: UIC54 & RT60	7	Apr 2012	D
ER/R/1/0169	HPSS Power Pack: Design Guide	5	Nov 2012	С
ER/R/1/0183	HPSS Spares Catalogue	2	Oct 2012	E
ER/R/1/0224	High Performance Switch System (HPSS) Comprising High Performance Switch Actuator and Powerlink Backdrive	2	Mar 2019	Е
HPSS/IBP	New HPSS Documentation: Introductory Briefing Pack	1	Jun 2009	С

NR/L2/SIG/11655	Management of Cable & Wire Insulation Issue 3; Dec 11	Compliance	Replaces
		03/12/11	NR/L2/SIG/11655 lss 2; Aug 08

The safety integrity of the signalling system is at risk if cable/wire insulation is allowed to degrade. This standard specifies:

- The requirements for inspections
- The precautions to be taken during inspections
- · Constraints to be placed on work where degradation is detected, and
- Action to be taken to remove degraded wiring/installations.

When the insulation degrades, the inner conductor can become exposed and come into contact with other exposed wires and terminals. The risks are that:

- · Contacts are bypassed in a circuit
- · Circuits are falsely energised
- · Electrical shock, especially when carrying out hand tracing.

Price: D

NR/L2/SIG/11704	Signalling Requirements for the Application Design &	Compliance	Replaces
	Management of Points Issue 5; Dec 19	07/03/2020	NR/L2/SIG/11704 lss 4; Mar 19

This business process defines the signalling requirements to manage risk associated with application design and management of points used on Network Rail controlled infrastructure.

Price: D

NR/L2/SIG/11711	Digital Railway Ready Signalling Issue 2; Mar 18	Compliance	Replaces
		31/05/18	RT/E/C/11711 Iss 1; Jun 03

The purpose of this document is to provide a specification for a Digital Railway Ready or 'ETCS Ready' signalling renewal. This will enable any signalling works undertaken in advance of a future Digital Railway deployment to be upgraded with minimum disruption and cost to the existing signalling, allowing a staged approach to future ETCS/TMS deployment to be adopted. Therefore the ETCS trackside might not be fully operational or installed at the time a re-signalled area is commissioned into service.

Price: D

NR/L2/SIG/11766	Aster and Aster21 Track Circuit Manual Issue 1; Jun 16	Compliance	Panlagas
NK/LZ/31G/11/00	Aster and Asterzi Track Circuit Manual Issue 1, Juli 10	Compliance	Replaces
		03/09/16	New at Issue 100
		03/09/10	New at issue 100

This document mandates the application of the Aster and Aster21 application manuals and provides instruction and guidance on the application of Aster and Aster21 track circuits.

Price: B Standard only; Complete F See below for details of modules and individual pricing

NR/L2/SIG/11766	Title	Issue	Issue Date	Price
A010	The Aster Type 'U' Jointless Track Circuits for Non-Electrified Lines		Jan 1980	E
A020	Aster21 Track Circuit Application Manual	4	Jun 2016	D
A040	Modifications to EBI Track 200 TI21 Tuning Unit and ETU T1/T2 Connections and Trackside Wiring Recommendations	3	Jan 2012	В
D010	Aster21 Training Brief	1	Apr 2016	D

 NR/L2/SIG/11774
 Clamp Lock Handbook Issue 3; Jun 12
 Compliance 01/12/12
 Replaces RT/E/C/11774 Iss 2; Feb 03

This Level 2 standard has been updated and mandates the application of the Clamp Lock Handbook. It is intended to provide instruction and guidance on the application of the Rail Clamp Point Lock on Network Rail Infrastructure.

Price: C Standard only; Complete, G See below for details of modules and individual pricing

NR/L2/SIG/11774	Title	Issue	Issue Date	Price
SR0001GA	Clamp Lock Pointcare (aka NR/L2/SIG/11774/A113)	1	Jun 2012	D
SR0001GB	Clamp Lock Installation Pre-Inspection (aka NR/L2/SIG/11774/A114)	1	Jun 2012	С
SR0001IA	Clamp Lock General Information (aka NR/L2/SIG/11774/A110)	1	Jun 2012	E
SR0001IB	Clamp Lock Run-Throughs (aka NR/L2/SIG/11774/A111)	1	Jun 2012	Α
SR0001IC	Clamp Lock Associated Equipment (aka NR/L2/SIG/11774/A112)	1	Jun 2012	В
SR0001SA	Clamp Lock Equipment Catalogue (aka NR/L2/SIG/11774/A116)	1	Jun 2012	D
SR0001SB	Clamp Lock Torque Specifications (aka NR/L2/SIG/11774/A117)	1	Jun 2012	Α
SR0001SC	Clamp Lock Special Tools & Gauges (aka NR/L2/SIG/11774/A119)	1	Jun 2012	Α
SR0001SD	Clamp Lock Standard Tools (aka NR/L2/SIG/11774/A118)	1	Jun 2012	Α
SR0001SE	Clamp Lock Handbook Reference Documentation (aka NR/L2/SIG/11774/A120)	1	Jun 2012	Α
SR0001TA	Clamp Lock Fault Finding (aka NR/L2/SIG/11774/A115)	1	Jun 2012	С
SRA0101RA	Clamp Lock NR60 In-Bearer Installation (aka NR/L2/SIG/11774/B110)	1	Jun 2012	С
SRA0201RA	Clamp Lock Rail Clamp Point Lock Installation (aka NR/L2/SIG/11774/C110)	1	Jun 2012	С
SRA0301RA	Clamp Lock UIC54B Installation (aka NR/L2/SIG/11774/D110)	1	Jun 2012	С
SRA0401RA	Clamp Lock switch Diamond Installation (NR/L2/SIG/11774/E110)	1	Jun 2012	С

NR/L2/SIG/13251	Signalling Infrastructure Condition Assessment (SICA)	Compliance	Replaces
	Handbook Issue 3; Aug 08	26/08/08	RT/E/P/13251 Iss 2; Feb 05

The purpose of this specification is to define the arrangements for the management of signalling infrastructure condition assessments, undertaking SICA assessments and using the SICA model.

Price: C

Associated Document

NR/L2/SIG/13251/	Module	Issue	Issue Date	Price
SICA UM	SICA3 User Manual	1	Jun 2004	F

NR/L2/SIG/14201 Signalling Risk Assessment Handbook Issue 4; Jun 19	Compliance 01/06/19	Replaces NR/L2/SIG/14201 Iss 3; Sep 18
---	------------------------	--

This manual provides a framework for consistent production of suitable and sufficient risk assessments for the Signalling system. It sets out the procedures and the specification of tools that Network Rail uses to comply with published standards requiring signalling risk assessment.

Price: B Standard only; Complete, F See below for details of modules and individual pricing

NR/L2/SIG/14201/	Title	Issue	Issue Date	Price
Mod01	Prevention and Mitigation of Overruns - Procedure for Risk Assessment of Signals	1	Sep 2018	D
Mod02	Prevention and Mitigation of Overruns - Preliminary Assessment Specification	1	Sep 2018	В
Mod03	Prevention and Mitigation of Overruns - Junction Screening Tool Specification	1	Sep 2018	С
Mod04	Prevention and Mitigation of Overruns - Signal Overrun Risk Assessment Tool Specification	2	Mar 2019	D
Mod05	Prevention and Mitigation of Overruns - Signal Overrun Risk Assessment Tool – Level Crossing Specification	2	Mar 2019	E
Mod06	Layout Risk Workshop Specification	1	Sep 2018	D
Mod07	Competence Requirements	1	Sep 2018	С

NR/L2/SIG/17002	SSI Applications Manual Contents Issue 26; Sep 18	Compliance	Replaces
		01/12/18	NR/L2/SIG/17002 Iss 25; Sep 15

The SSI Applications Manual provides requirements and guidance, to support Solid State Interlocking (SSI) installation onto Network Rail's signalling infrastructure.

Price: C Standard only; Complete, Phone See below for details of modules and individual pricing

Number	Title	Issue	Issue Date	Price
SSI8003-10	Interlocking:			
Chapter A	Table of Contents	9	Mar 2012	В
Chapter B	Introductory Information	4	Mar 2012	D
Chapter C	Data Format, I/L ID, Identity Files, Etc.	4	Mar 2012	С
Chapter D	Data Files Source Language	3	Mar 2012	D
Chapter E	IPT, PFM and PRR Files	9	Mar 2012	D

Number	Title	Issue	Issue Date	Price
Chapter F	FOP and MAP Files	7	Mar 2012	С
Chapter G	OPT File	9	Mar 2012	D
Chapter H	Timing Constraints, Failures and Related Documentation	5	Aug 2004	В
SSI8003-20	Panel Processor:		_	
Chapter A	Table of Contents	6	Apr 2008	Α
Chapter B	Introductory Information	6	Apr 2008	С
Chapter C	Data Files and Related Documentation	7	Mar 2012	D
SSI8003-30	Diagnostic	4	Sep 2015	D
SSI8003-40	Simulator:			
Chapter A	Table of Contents	2	Feb 2002	Α
Chapter B	Introduction and TFM and Interlocking Simulation	2	Feb 2002	В
Chapter C	Train Simulation	2	Feb 2002	D
SSI8003-51	Communications With Other Interlockings:			
Chapter A	Table of Contents	9	Jun 2011	Α
Chapter B	Introduction and Simpler Boundaries	6	Dec 2010	С
Chapter C	Route Locking Across Boundaries	11	Sep 2015	Е
Chapter D	Communications with other Interlockings: Boundaries Through Crossovers, SSI/RRI Boundaries, and Relay Interfaces Between SSIs	9	Sep 18	D
Chapter E	Special and More Complex Features	5	Apr 2008	С
SSI8003-52	Timing Constraints on Interlocking Data Complexity	8	Sep 2015	D
SSI8003-53	Interfacing with IECC/ARS	6	Sep 2018	D
SSI8003-54	Data/Compiler/Program Compatibility	8	Sep 2018	D
SSI8003-55	Data Style	2	Aug 1999	С
SSI8003-56	Signal Group Replacement Control	3	Sep 2015	С
SSI8003-61	TISP and TORR	5	Sep 2015	D
SSI8003-62	Automatic and Distant Signals	7	Sep 2015	С
SSI8003-63	Route Class Selection and Overlap Releasing	10	Dec 2010	D
SSI8003-64	Ground Frames and Shunter's Releases	6	Mar 2012	D
SSI8003-65	Swinging Overlaps:			
Chapter A	Table of Contents	8	Mar 2012	В
Chapter B	Principles and Examples 1 & 2	7	Mar 2012	С
Chapter C	Examples 3 & 4	7	Sep 2015	D
Chapter D	Alternative Methods, Preferred and Non- Permitted Overlaps and Alternative Execution Clauses	7	Dec 2010	D
Chapter E	Additional Methods	6	Sep 2015	Е
SSI8003-66	Restoration of Points	9	Sep 2015	D
SSI8003-67	Searchlight Signals and Banner Repeating Signals	6	Sep 2015	D
SSI8003-68	Preset Shunts:			
Chapter A	Table of Contents	6	Oct 2005	Α
Chapter B	Principles and Data Preparation	7	Sep 2018	С
Chapter C	More Complex Data Example	9	Sep 2018	С
SSI8003-69	Junction Signalling:			
Chapter A	Table of Contents	6	Jun 2011	Α
Chapter B	Principles and Data Preparation	7	Sep 2015	D
Chapter C	More Complex Data Example	4	Aug 2004	D
SSI8003-71	Divided Sets of Points	2	Feb 2002	В
SSI8003-72	Co-Acting Signals	4	Sep 2015	С
SSI8003-73	Opposing Locking Omitted	2	Feb 2002	Α
SSI8003-74	Lockout Devices	4	Apr 2008	D
SSI8003-75	Track Circuit Interrupters and Wide-to-gauge Trap Points	2	Feb 2002	С
SSI8003-76	AWS & SPAD Inductors	7	Sep 2018	D
SSI8003-77	Bi-directional Signalling with Automatic or Semiautomatic Signals	6	Sep 2015	D
SSI8003-78	Consecutive Double Yellow Aspect Sequences	2	Feb 2002	С
SSI8003-79	Special Signal Controls	7	Sep 2018	D
SSI8003-80	One Train System Without Staff	1	Aug 2004	С
SSI8003-81	TPWS	8	Sep 2018	Е
SSI8003-82	Sequential Proving of Track Circuits	1	Feb 2002	D
SSI8003-83	Permissive Controls	4	Jun 2012	D
SSI8003-84	Relay Interfaced Signals	2	Mar 2012	D
SSI8003-85	Robust Train Protection	3	Sep 2015	D
SSI8003-91	Interlocking and Panel Processor Data Syntax Specs	2	Feb 2002	С
SSI8003-92	Obsolescent Data	1	Feb 2001	С
		1	I .	1

Number	Title	Issue	Issue Date	Price
Chapter A	Table of Contents	8	Dec 2009	С
Chapter B	Main Document	7	Sep 2015	D
Chapter C	Appendix 1	8	Sep 2015	D
Chapter D	Appendices 2 to 5	7	Sep 2015	D
Chapter E	Appendices 6, 7 & 9	11	Jun 2012	С
SSI8151	Retrospective and Other Amendments	3	Sep 2015	E
SSI8500	Design of SSI Schemes:			
Chapter A	Table of Contents	12	Mar 2012	В
Chapter B	Scope of Document	7	Sep 2015	Α
Chapter C	SSI General Description	8	Sep 2015	В
Chapter D	Signalling Schemes	16	Sep 2015	E
Chapter E	Power Supplies	6	Sep 2015	В
Chapter F	Signaller's Console	5	Mar 2012	С
Chapter G	Cabling and Connections	12	Sep 2015	D
Chapter H	Accommodation and Locations	6	Sep 2015	В
Chapter I	Equipment Procurement and Specifications	7	Sep 2015	С
Chapter J	Documentation	5	Feb 2002	Α
SSI8503	Earthing and Bonding of Solid State Interlocking Equipment	4	Mar 2011	D
SSI8505	SSI Data Procedures:			
Chapter A	Table of Contents	6	Sep 2015	В
Chapter B	General Information	6	Sep 2015	В
Chapter C	Data Production	4	Feb 2002	D
Chapter D	Installation	6	Sep 2015	D
Chapter E	Maintenance	1	Feb 2002	Α
Chapter F	Record Keeping	2	Sep 2015	В
Chapter G	EPROM and Memory Module Programming	1	Feb 2002	С
SSI8506	MkII Paged Technician's Terminal Installation Manual	2	Sep 2015	С
SSI8507	Relay Interfaced SSI	3	Dec 2011	D
SSI8508	SSI Technician's Terminal Logger Recorder User Guide	4	Dec 2009	D
SSI8509	SSI Graphical Replay User's Guide	6	Dec 2009	D
SSIDIS018	Electro-Hydraulic Trainstops	3	Jun 2005	С
SSIDIS101	Non Panel Interfaces	3	Nov 2010	В
SSIDIS105	Override Emergency Route Setting	6	Dec 2001	В
SSIDIS106	TFM Mk 111 Flashing Yellow Lamp Proving	8	Jul 2002	В
SSIDIS108	SSI Application of Bombardier Fibre Optic Colour Light Signal, Full Size Fibre Optic Alpha Numeric Route Indicator and Fibre Optic Junction Route Indicator	4	Sep 2002	В
SSIDIS109	TPWS Method 3 and Flashing Aspects	5	Dec 2002	В
SSIDIS112	Axle Counter Data	21	Jan 2013	Е
SSIDIS114	Aspect Restriction Following Axle Counter Restoration	27	Sep 2018	E
SSIDIS121	Relay Interfaced Signal Temporary Nomenclature for MCS	2	Jan 2004	Α
SSIDIS126	Axle Country Preparatory Reset and Restoration Data	4	Dec 2005	С
SSIDIS129	Crossing Stopping/Non-stopping switch Data & Non provision of Power On Input (MSL Crossings only)	8	Mar 2012	С
SSIDIS131	Sequential Calling of Point Ends with the Same Number	3	Sep 2005	В
SSIDIS136	Flashing Aspects - Proving Double Yellow	2	Dec 2006	Α
SSIDIS137	Directional Interlocking	3	Mar 2007	С
SSIDIS138	Over-run Detection	10	Aug 2011	D
SSIDIS145	MCB Level Crossing Controls	4	Jan 2008	D
SSIDIS145/ Appendix B	MCB-OD Typical Circuit Extracts	2	Apr 2007	С
SSIDIS145/ Appendix C	MCB/CCTV Stopping/Non-Stopping Controls	2	Jan 2013	В
SSIDIS146	Two and Three Aspect LED Banner Repeaters	10	Sep 2018	D
SSIDIS148	Operation of E.P Points Using SSI TFMs	2	Mar 2008	В
SSIDIS149	PoSA Signals	11	Sep 18	D
SSIDIS150	SSI Data Link Test Point Provision	3	Sep 2008	В
SSIDIS161	Directional Interlocking Cross Boundary Relay Interface and Internal Datalink	2	Nov 2009	С
SSIDIS162	Swinging Overlap across a Boundary - Crossover with Separately Numbered Point Ends	2	Nov 2009	D
SSIDIS165	Set to Work and Cross Boundary Best Practice	6	Feb 2011	В
SSIDIS166	Separate Permissive and Non Permissive Shunt Routes	2	Feb 2010	В
	D 11 . 1	1		
SSIDIS171	Directional Interlocking: 3 Position Switch	4	Sep 2018	С
SSIDIS171 SSIDIS171 Appendix A	Directional Interlocking: 3 Position Switch: Working Across a Relay Interface	3	Sep 2018 Sep 2018	В

Number	Title	Issue	Issue Date	Price
SSIDIS176	Swinging Overlaps Where Hinge Points May Be Subject to Conflicting Calls in Quick Succession	2	Feb 2013	Α
SSIDIS177	MCB-OD Level Crossing Interface	6	Sep 2018	D
SSIDIS177 – Appendix A	Appendix A – MCB-OD Interface to SSI	4	Jun 2014	С
SSIDIS178	Splitting Distant and Flashing Aspect Signals: Data Correction	2	Mar 2014	В
SSIDIS180	Problem with Obsolescent Horizontal Boundary Data	1	Jun 2013	В
SSIDIS183	Implementation of Overrun Detection and Management for IECC	1	Sep 2013	В
SSIDIS184	TPWS Zero	1	July 2013	В
SSIDIS188	Swinging Overlaps: Defensive Data	8	Sep 2018	E
SSIDIS190	Ground Frame with Route Setting Release	5	Sep 2018	С
SSIDIS192	Alstom Modular Signalling Relay-Interfaced Signals	3	Sep 2018	D
SSIDIS193	Over-Run Protection	1	Dec 2014	С
SSIDIS200	Slots and Route Releases	3	Sep 2018	С
SSIDIS206	Simplified Swinging Overlap Data	1	Sep 2018	С

NR/L2/SIG/19608	Level Crossing Asset Inspection and Implementation of	Compliance	Replaces
	Minmum Action Codes Issue 7; May 14	06/09/14	NR/L2/SIG/19608 Iss 6; Jun 11

This document provides Level Crossing Managers (LCMs) and Delivery Unit staff, see RACI in clause 4, with acceptable means of compliance for the inspection of level crossing assets.

Price: D

NR/L2/SIG/19609	Requirements for Colour Light Junction Signalling	Compliance	Replaces
	Issue 1; Oct 07	01/01/08	BP 5400 lss 1; Dec 13

With changes in driving techniques and the need for more intensive use of the network, the rules for signalling junctions have changed and developed. With the object of "one railway, one way" this standard lays down the principles to be followed and states how GK/RT0031 and GK/RT0032 should be interpreted in the light of various national derogations.

Price: D

NR/L2/SIG/19803	Signalling Scope of Work for Switch and Crossing Renewal	Compliance	Replaces
	Projects Issue 2; Aug 08	26/08/08	NR/SP/SIG/19803 lss 1; Dec 06

This Level 2 document provides clarity of what signalling should be included within the track budget for S&C work and ensures a consistent approach.

Price: C

NR/L2/SIG/19807	Prioritisation of Signal Engineering Equipment Defects	Compliance	Replaces
	Issue 3; Jun 10	04/09/10	NR/L2/SIG/19807 Iss 2; Aug 07

This Level 2 document provides uniform guidance for prioritising signal engineering defects (i.e. work arising from signalling maintenance activities or asset inspection where the task cannot be undertaken at the time it was indentified.)

Price: D

NR/L2/SIG/19809	Business Process for Selection of Point Operating	Compliance	Replaces
	Equipment Issue 2; Sep 16	04/03/17	NR/SP/SIG/19809 Iss E1; Apr 07

This document enables Routes to select the Point Operating Equipment (POE) to meet the company's safety, reliability and performance objectives in line with whole life costs.

Price: C

NR/L2/SIG/19820	Signalling and Level Crossing Product Specifications	Compliance	Replaces
	Issue 5; Mar 20	06/06/2020	NR/L2/SIG/19820 Iss 4; Sep 19
			NR/L3/SIG/10120 lss 1;

This manual contains Signalling product specifications that define Network Rail customer requirements. Product specifications provide the following benefits:

- a) Signalling products are developed and manufactured to Network Rail requirements;
- b) improved asset compatibility and reliability through the setting of customer requirements to follow the process set out in NR/L2/RSE/0005:
- c) helps manufacturers to understand Network Rail's requirements and gain product acceptance.

Price: C Standard only; Complete, F See below for details of modules and individual pricing

NR/L2/SIG/19820/	Title	Issue	Issue Date	Price
B01	Electronic Vital Signalling Timer	1	Sep 2019	С
C01	Electronic Treadle	2	Mar 2020	D
E01	Combined Alphanumeric Route Indicator	1	Jun 2018	С
E02	Dispatcher Indicator Unit	1	Dec 2018	С
F01	Signalling Voltage Conditioner	1	Sep 2019	В

NR/L2/SIG/19820/	Title	Issue	Issue Date	Price
H01	Automated Route Setting System	1	Mar 2020	E
J01	Digital Video Recorders for Use at Level Crossings	1	Mar 2019	В
J02	Magnetic Lock and Automatic Closer	1	Sep 2019	В

NR/L2/SIG/30004	CAD Cell Library Issue 2; Jun 10	Compliance	Replaces
		05/06/10	NR/L2/SIG/30004 lss 1; Dec 07

This document, in support of Company standard NR/SP/SIG/11201, "Signalling design: production", defines the symbols, nomenclature and presentation for use on all CAD signalling circuit diagrams to ensure that the correct information is always conveyed without ambiguity. It specifies the characteristics of the cells and the process for requesting additions and changes to the library.

Price: C

NR/L2/SIG/30009	Signalling Principles Handbook Issue 18; Dec 19	Compliance	Replaces
		07/03/2020	NR/L2/SIG/30009 lss 17; Sep 19

This document mandates the application of the sections of the Signalling Principles Handbook which is intended to provide instruction and guidance to signalling designers, testers and operators on the application of signalling principles on Network Rail Infrastructure.

Price: C Standard only; Complete, H See below for details of modules and individual pricing

NR/L2/SIG/30009/	Title	Issue	Issue Date	Price
C320	Interface between Running Lines and Sidings or Depots	1	Sep 2018	С
C410	Application fo Tail Light Cameras	1	Mar 2010	В
D120	Identification of Primary and Slotted Signals	1	Dec 2007	В
D220	Signal Spacing	1	Dec 2009	С
D225	Former SR Two Thirds Rule	1	Dec 2008	С
D310	Control of Signals	3	Jun 2017	С
D410	Trapping Protection	1	Sep 2009	С
E063	Approach Locking and Train Operated Route Release	1	Mar 2018	С
E120	Replacement Facilities	1	Dec 2008	В
E420	Overrun Detection and Management	3	Mar 2019	С
E421	Application of Overrun Management	2	Dec 2019	D
E430	Provision of Derailment Detectors	1	Dec 2007	В
E450	Overlap	2	Sep 2018	D
E610	Signalling Principles Handbook - Restoration of Trapping Protection	1	Sep 2009	В
E710	Provision of Flank Protection	1	Sep 2019	С
E810	Reasonable Opportunity Assessment for Signalling Alterations	3	Dec 2019	С
F140	Aspect and Indication Proving	1	Sep 2009	В
F210	Application of Banner Signals	2	Jun 2012	В
Z110	Staff Protection Systems	1	Sep 2009	D
Z115	Train Activated Warning Systems	1	Dec 2011	В
Z210	National Deviations and Variations	2	Jun 2016	В
GKRT0039	Semaphore And Mechanical Signalling (Former Railway Group Standard GK/RT0039)	1	Sep 2014	Α
GKRT0041	Track Circuit Block (Former Railway Group Standard GK/RT0041)	1	Sep 2014	Α
GKRT0042	Absolute Block (Former Railway Group Standard GK/RT0042)	1	Sep 2014	Α
GKRT0051	Single Line Control (Former Railway Group Standard GK/RT0051)	2	Sep 2014	А
GKRT0054	Radio Electronic Token Block (Former Railway Group Standard GK/RT0054)	2	Mar 2015	D
GKRT0060	Interlocking Principles (Former Railway Group Standard GK/RT0060)	2	Mar 2015	D
GKRT0061	Shunters Releases, Ground Frames, Switch Panels and Gate Boxes (Former Railway Group Standard GK/RT0061)	1	Sep 2014	А
GERT8071	Control Facilities for use during Lineside Signalling Failures	1	Mar 2015	D

NR/L2/SIG/30010	Tracklink 2/HSD2000 Platform Identification Beacon System	Compliance	Replaces
	(PIBS) For Selective Door Operation (SDO) Issue 1; Dec 09	06/03/10	New at Issue 74

The purpose of this standard is to define Network Rail's role in the operation of the Platform Identification Beacon System (PIBS) that works in conjunction with the "base SDO system" on Class 377 Electric Multiple Units, which, in turn, is based on Global Positioning System (GPS) technology.

Price: D

 NR/L2/SIG/30014
 Signalling Works Testing Handbook Issue 16; Mar 19
 Compliance 06/06/2020
 Replaces NR/L2/SIG/30014 Iss 15; Dec 19

This document mandates the application of the sections of the Signalling Works Testing Handbook.

It provides instruction and guidance to testers on the procedures and process controls so that new signalling installations, and alterations to existing installations, are independently tested in a manner that confirms:

• Compliance with the project Concept Design and Engineering Details, and fitness for purpose before the signalling system is offered for entry into service.

The Signalling Works Testing Handbook has been created to collate together all the documents describing the procedures and process controls for signal works testing.

Price: F Standard only; Complete, Phone See below for details of modules and individual pricing

Module	Title	Issue	Issue Date	Price
A100	Selection of Standards for Signalling Testing	01	Sep 2011	В
A110	Signalling Works Testing	05	Dec 2019	E
A210	Design and Testing Processes for Minor or Repetitive Alterations	03	Sep 2014	В
A310	Signalling Testing Processes for Modular S&C Schemes	01	Sep 2014	С
B110	Signalling Works Testing IRSE Licensing Requirements	02	Dec 2011	В
B210	Appointment of Signalling Works Testing Certificate of Competency Authorisers	02	Dec 2011	В
B310	Signalling Works Testing Training and Competence Modules	03	Jun 2012	D
B410	Signalling Works Testing Staff Competence Assessment	02	Jun 2012	D
3510	Project Specific Appointment of Signalling Testers In Charge	03	Sep 2014	С
C110	Testing Strategy	02	Jun 2012	С
C120	Test Plans	04	Dec 2019	D
C210	Acceptance of Testing Planning Documentation	03	Dec 2019	D
C310	Check Marking and Recording on Test Copies	04	Sep 2014	E
C410	Error Reporting	03	Jun 2012	D
C510	Handover for Signalling Works Testing	02	Dec 2019	D
0110	Signalling Works Test Specification and Certificate Requirements	06	Dec 2019	D
D115/DT1-01	Defined Inspection Check - Check for Correct Type	01	Mar 2011	A
D115/DT1-02	Defined Inspection Check - Check for No Damage	02	Jun 2012	A
D115/DT1-03	Defined Inspection Check - Check for Correct Position	01	Mar 2011	Α
D115/DT1-04	Defined Inspection Check - Check for Correct Labelling	01	Mar 2011	A
D115/DT1-11	Defined Inspection Check - Check for Correct Commissioning Copies	01	Mar 2011	A
D115/DT2-01	Defined Technical Verification Test - Wire Count	02	Jun 2012	A
D115/DT2-02	Defined Technical Verification Test - Continuity Test	02	Jun 2012	A
D115/DT2-11	Defined Technical Verification Test - SSI Plug Coupler Verification	01	Mar 2011	A
D115/DT2-15	Defined Technical Verification Test - Changeover Preparation Check	01	Jun 2012	A
D115/DT2-21	Defined Technical Verification Test - Recovery Identification Check	02	Jun 2012	A
D115/DT2-22	Defined Technical Verification Test - Wiring Recoveries	03	Sep 2014	A
D115/DT3-01	Defined Function Test - Power Supply Tests	02	Jun 2012	A
D115/DT3-11	Defined Function Test - Relay Circuitry Set to Work Test	01	Mar 2011	A
D115/DT3-12	Defined Function Test - Circuit Function Test	04	Mar 2018	A
D115/DT3-12	Defined Function Test - Strap and Function Test	04	Mar 2018	A
D115/DT3-14	Defined Function Test - Strap and Function Test Defined Function Test - Test for Timers Adjusted and Sealed	01	Mar 2011	A
D115/DT3-14 D115/DT3-21	Defined Function Test - Test for Finite's Adjusted and Gealed Defined Function Test - SSI TFM Exercise Test	01	Mar 2011	A
D115/DT3-21 D115/DT3-51	Defined Function Test - Point Local Function Tests	02	Sep 2014	A
D115/DT3-51	Defined Function Test - Point Educati unclidit lests Defined Function Test - Point Current and Motor Timer Cut-Off Tests	02	Sep 2014	A
D115/DT3-52 D115/DT3-61	Defined Function Test - Busbar Earth Tests	01	Mar 2011	A
D115/DT3-61	Defined Function Test - Busbal Latti Tests Defined Function Test - Earth Electrode Test	01	Jun 2012	A
		02		A
D115/DT4-01	Defined Correspondence Test - Point Control, Detection and Correspondence Tests Defined Changeauer Testing Led Changeauer		Sep 2014	
D115/DT5-01	Defined Changeover Technique - Testing Led Changeover	03	Mar 2018	A
D115/DT5-02	Defined Changeover Technique - Construction Led Changeover	03	Mar 2018	A
0120/TS3-01	Cable Signalling Works Test Specification	04	Jun 2019	В
0120/TS4-01	Equipment Housing Signalling Works Test Specification	02	Sep 2014	A
0120/TS5-01	DC Track Circuit Test Specification	03	Jun 2012	В
0120/TS5-05	Diode Track Circuit Signalling Works Test Specification	03	Sep 2014	A
0120/TS5-11	EBI Track 200 TI21 Track Circuit Signalling Works Test Specification	04	Dec 2019	D
0120/TS5-21	AC Double Rail Track Circuit Signalling Works Test Specification	03	Sep 2014	A
0120/TS5-22	AC Single Rail Track Circuit Signalling Works Test Specification	03	Sep 2014	A
0120/TS5-23	AC VT1 (SP) Track Circuit Signalling Works Test Specification	03	Sep 2014	A
0120/TS5-31	FS2600 Track Circuit Signalling Works Test Specification	03	Sep 2014	С
D120/TS5-41	HVI Track Circuit Signalling Works Test Specification	03	Sep 2014	В
D120/TS5-51	Track Circuit Interrupter Signalling Works Test Specification	04	Sep 2014	A

Module	Title	Issue	Issue Date	Price
D120/TS5-62	Thales AzLM Axle Counter Data Link Test Specification	01	June 2012	Α
D120/TS5-65	Frauscher RSR123 Wheel Sensor Signalling Works Test Specification	01	Sep 2014	Α
D120/TS5-66	Frauscher FAdC Axle Counter Evaluator System Signalling Works Test Specification	01	Sep 2014	В
D120/TS5-67	Frauscher Axle Counter Communications System Signalling Works Test Specification	01	Sep 2014	В
D120/TS5-71	Siemens AzSM Axle Counter Signalling Works Test Specification	03	Sep 2014	В
D120/TS5-72	Siemens ACM 100 WSD Wheel Detector Signalling Works Test Specification	02	Sep 2014	В
D120/TS5-73	Siemens ACM 100 Axle Counter System Test Specification	01	Dec 2012	В
D120/TS5-74	Siemens ZPD43 Wheel Detector and Trackside Connection Box Signalling Works Test Specification	01	Sep 2014	В
D120/TS5-75	Siemens Az S 350 U Axle Counter Evaluator System Signalling Works Test Specification	01	Sep 2014	С
D120/TS5-81	GETS Treadle System Test Specification	01	Dec 2016	В
D120/TS5-91	Physical Dimensions Track Circuit Test Specification	04	Dec 2012	Α
D120/TS5-95	Mechanical Treadle Signalling Works Test Specification	02	Sep 2014	A
D120/TS5-99	Generic Axle Counter Physical Dimensions Signalling Works Test Specification	01	Sep 2014	Α
D120/TS6-01	Point End Inspection and Mechanical Set Up Handover Specification	01	Sep 2014	A
D120/TS6-11	Mechanically Operated Point End Signalling Works Test Specification	03	Dec 2016	В
D120/TS6-21	Point Machine Signalling Works Test Specification	02	Dec 2016	В
D120/TS6-31	Rail Clamp Point Lock (RCPL) Test Specification	04	Jun 2019	В
D120/TS6-35	In Bearer Clamp Lock (IBCL) Test Specification	03	Jun 2019	В
D120/TS6-61	HPSS Signalling Works Testing Specification	01	Mar 18	С
D120/TS7-01	Filament or LED Type Signal Signalling Works Test Specification	02	Sep 2014	В
D120/TS7-11	Semaphore Signal Signalling Works Test Specification	02	Sep 2014	A
D120/TS7-31	Siemens Application Filament Signal Test Specification	01	Dec 2012	А
D120/TS7-51	Signage Signalling Works Test Specification	02	Sep 2014	A
D120/TS7-91	Inspection to SSF and Signal Signalling Works Test Specification	02	Sep 2014	В
D120/TS8-01	AWS Signalling Works Test Specification	05	Mar 2018	В
D120/TS8-11	TPWS (Standard Fitment) Signalling Works Test Specification	05	Jun 2019	С
D120/TS8-12	TPWS (SPOSS) Signalling Works Test Specification	05	Jun 2019	В
D120/TS8-21	ATP Beacon / Loop (GWML) Test Specification	01	Dec 2012	В
D120/TS8-25	ATP Loop (Chilterns) Test Specification	01	Dec 2012	Α
D120/TS8-31	TASS Balise Test Specification	01	Jun 2012	Α
D120/TS9-01	Operator's Control / Indication Panel	02	Mar 2018	Α
D120/TS10-01	Mechanical Signal Box Test Specification and Checklist	03	Dec 2016	В
D120/TS10-10	Block Systems Test Specification	01	Mar 2012	В
D120/TS11-01	Control Tables and Principles Testing Test Specification	02	Sep 2014	A
D120/TS12-01	SSI Central Interlocking Test Specification	01	Jun 2012	D
D120/TS12-02	SSI Data Link Test Specification	01	Jun 2012	С
D120/TS12-04	SSI Technician's Terminal Test Specification	01	Jun 2012	D
D120/TS12-05	SSI to VDU based SCS Integration Test Specification	01	Dec 2012	В
D120/TS13-01	Train Describer (TD) Test Specification	01	Dec 2012	С
D120/TS13-11	Reed FDM System Test Specification	01	Jun 2012	В
D120/TS13-21	TDM Remote Control System Test Specification	01	Dec 2012	A
D120/TS13-51	Panel Multiplexer (PMUX) System Test Specification	01	Dec 2012	Α
D120/TS13-61	CCTV System Test Specification	01	Jun 2012	В
D120/TS13-71	Hot Axle Box Detector (HABD) System Test Specification	01	Dec 2012	Α
D120/TS14-01	Automatic Half Barrier Crossing (AHBC) Test Specification	02	Sep 2010	D
D120/TS14-02	Automatic Barrier Crossing Locally Monitored (ABCL) Test Specification	02	Sep 2010	D
D120/TS14-03	Automatic Open Crossing Locally Monitored (AOCL) Test Specification	02	Sep 2010	D
D120/TS14-04	Miniature Stop Light Crossing (MSL) Test Specification	02	Sep 2010	D
D120/TS14-05	Manually Controlled Barriers (MCB) Test Specification	02	Sep 2010	D
D120/TS14-21	Test a Manually Controlled Barrier Crossing (MCB-OD) [4 Barrier]	02	Dec 2016	F
D120/TS14-42	Vamos OMSL Signalling Works Testing Specification	01	Dec 2019	D
D120/TS14-81	Test an Obstacle Detector RADAR	03	Dec 2019	A
D120/TS14-82	Test an Obstacle Detector LIDAR	04	Dec 2019	В
D120/TS14-83	Level Crossing Appello Sounders	01	Mar 2018	A
D120/TS15-01	Staff Protection Device / System	01	Dec 2011	A
D120/TS15-10	Operator's Control Unit	01	Dec 2011	A
D120/TS16-01	Scheme Plan Verification Test Specification	01	Dec 2012	A
D120/TS17-01	Integration Testing - Relay Through Circuit Test Specification	02	Mar 2018	A
D120/TS17-02	Integration Testing - SSI Module Test Specification	01	Dec 2012	A
D120/TS17-51	Integration Testing - Correspondence Test Specification	01	Dec 2012	A
D120/TS17-61	Integration Testing – Supplementary Tests Test Specification	01	Dec 2012	A
D120/TS19-01	Disconnection and Recovery of Redundant Trackside Equipment Test Specification	01	Dec 2019	В

Module	Title	Issue	Issue Date	Price
E110	Signalling Works Testing Glossary	02	Jun 2012	D
F110	The Verification and Validation of Relay Based Interlockings	02	Sep 2014	E
F120	The Verification and Validation of Western Region E10,000 Relay Interlockings	01	Sep 2014	D
F210	The Verification and Validation of Electronic Interlockings	01	Sep 2014	Е
G110	Signalling Non-Conceptual Works and Emergency Testing	01	Sep 2011	С
G130/A&R01	Temporary Alteration to Point Detection	01	Sep 2011	А
G130/A&R02	Temporary Alteration to Track Circuit Bonding	01	Sep 2011	А
G130/A&R03	Temporary Single Railing of 50Hz AC Double Rail Track Circuits	01	Sep 2011	Α
G130/A&R04	Temporary Alteration to Signal Proving	01	Sep 2011	Α
G130/A&R05	Temporary Alteration to Ground Frame Proving	01	Sep 2011	Α
G130/AP51	Install a TPWS Filter Module	01	Sep 2011	Α
G130/EL51	Install a Track Circuit Relay Counter	01	Sep 2011	Α
G130/EL52	Install a Varistor Surge Protector	01	Sep 2011	Α
G130/EL53	Convert PIN Code 202 (Style QS1) Relay and Plugboard to PIN Code 201 (Style QS2) Relay and Plugboard	01	Jun 2012	A
G130/SG51	Fitment of LED DCIs	01	Sep 2011	Α
G130/SG52	Fitment of LED MSLs	01	Sep 2011	А
G130/SG53	Fitment of LED Level Crossing Road Traffic Lights	01	Sep 2011	Α
G130/SS51	Install a New or Replacement SSI LDT Filter	01	Sep 2011	Α

NR/L2/SIG/30015	Specification for Station, Footpath, Bridleway, and User	Compliance	Replaces
	Worked Level Crossings Issue 1; Mar 10	05/06/10	New at Issue 75

This specification provides the preferred layouts for renewal of crossings as defined in the Scope, and is applicable to new crossings or those assets that are to be renewed during maintenance works. The standard guides the installer/maintainer on how to position equipment based on regulation and the latest human factors research.

Price: E

NR/L2/SIG/30017	Requirements for Level Crossings Issue 2; Sep 11	Compliance	Replaces
		03/09/11	NR/L2/SIG/30017 lss 1; Sep 09

This document mandates the requirements for the design, construction, inspection, maintenance, operation and decommissioning of level crossings.

Price: C Standard only; Complete, E See below for details of modules and individual pricing

NR/L2/SIG/30017/	Module	Issue	Issue Date	Price
Module D	Telephone Systems at Level Crossings	1	Sep 09	В
Module F	Track and Electrification Systems at Level Crossings	1	Sep 09	Α
Module G	Level Crossing Geometry and Surfaces	1	Sep 09	В
Module H	Lighting and CCTV Systems at Level Crossings	1	Sep 09	В
Module J	Construction, Testing and Commissioning of Level Crossings	1	Sep 09	Α
Module K	Operation, Maintenance and Inspection of Level Crossings	1	Sep 09	В
Module L	Change of Legal Status and Decommissioning of Level Crossings Following Closure	1	Sep 09	Α

NR/L2/SIG/30019	Process for Closing or Downgrading Public Level Crossings	Compliance	Replaces
	Issue 1; Sep 10	04/09/10	New at Issue 77

The purpose of yjis standard is to define the process for public level crossing closure or downgrade through provision of all relevant information and formal consultation of interested parties. This will enable the provision of an accurate remit for the renewal, closure or reclassification of public level crossings.

Price: B

NR/L2/SIG/30021	Alterations to Authorised Line Speeds Issue 2; Sep 11	Compliance	Replaces
		03/03/11	NR/L2/SIG/30021 Iss 1; Aug 08

The purpose of this standard is to set out the process requirements prior to making alterations to Authorised Line Speeds. The aim is to provide a consistent means of managing such changes so that the risk to passengers, the workforce and public is reduced so far as is reasonably practicable. It also defines the documentation to be produced and retained of the considerations made and decisions taken in the process.

Price: D

NR/L2/SIG/30027	Product Specification - Plug Couplers for Connection of	Compliance	Replaces
	Cables to Lineside Signalling Equipment Issue 2; Dec 10	04/12/10	NR/L2/SIG/30027 Iss 1; Sep 09

This specification has been created to identify a standardised family of accepted plug coupler products that can be selected for use on future signalling schemes.

Price: C

SIG Level 2

NR/L2/SIG/30035 Signalling and Level Crossing Scheme Approval Process Compliance Replaces

Issue 4; Sep 19

07/12/19

NR/L2/SIG/30035 Iss 3: Jun 12 NR/L2/SIG/30003 Iss 1; Jun 11

This business process delivers signalling and level crossing schemes that are consistent in interpretation and application of principles across the Network. The application of this business process gives a level of assurance that the signalling proposal and the protection system choice for level crossing is fit for purpose.

Price: D

NR/L2/SIG/30036 Intelligent Infrastructure Management - Data Logging Compliance Replaces

Specification Issue 1; Jun 09

RT/E/P/11305 Iss 1; Feb 03 RT/E/S/11304 Iss 1; Feb 03

This standard for data logging, which replaces both NR/SP/SIG/11304 and NR/SP/SIG/11305, addresses existing Non-Compliances pending standards change, and includes the required interface for the Network Rail Data Management System

Price: D

NR/L2/SIG/30038 Supplementary Audible Warning Devices (AWDs) at Footpath Compliance Replaces 03/09/16 and Bridleway Level Crossings Protected by a Whistle Board New at Issue 100

This document defines the application constraints and describes the operating characteristics for a Supplementary Audible Warning Device (AWD) for use at footpath and bridleway level crossings protected by a whistle board. It enables the identification of sites suitable for the installation of a supplementary AWD where it can provide a safety benefit.

Price: C

NR/L2/SIG/30050 Signalling Power Circuit Principles Issue 1; Dec 08 Compliance Replaces 06/06/09 New at Issue 70

This standard states the requirements on designers, suppliers, installers and testers of functional signalling power supply circuits and equipment. Additionally it identifies the need for the designer of the functional circuits to agree load requirements and protection arrangements with the designer of the distribution system.

Price: C

NR/L2/SIG/30060 **Product Specification for AzLM Axle Counter Cable** Compliance Replaces 02/06/12 NR/L2/SIG/30060 Iss 2; Sep 11 Issue 3: Mar 12

The aim of this standard is to clearly define to cable manufacturers the construction and performance requirements for AzLM Axle Counter cable. Manufacturers should therefore submit evidence intended to demonstrate compliance with this standard when seeking Network Rail Product Acceptance. It also provides background information to Signalling Designers, Signalling Installers and Signalling Maintainers.

Price: C

NR/L2/SIG/30070 Signalling of Modular Switch and Crossing Renewals Compliance Replaces Issue 1: Jun 09 06/06/09 New at Issue 72

This standard details the signalling processes to be followed when planning and implementing a switch and crossing renewal using the prefabricated, modular techniques.

Price: D

NR/L2/SIG/30080 Axle Counter System – Operational and safety principles Compliance Replaces Issue 1; Sep 09 NR/SP/SIG/10129 Iss 2; Apr 06

This standard details the operational rules and safety principles for axle counter systems including the methods of reset following failure, provisions for engineering work and for trains which may fail to count correctly. The standard includes details of the core functionality to enable signallers to fulfil their responsibilities and identifies the core procedural steps to be enforced by the systems.

Price: E

NR/L2/SIG/30081 **Axle Counter System Design Principles & Generic** Compliance Replaces Application Rules Issue 1; Sep 09

Replaces: NR/SP/SIG/10129 Iss 2; Apr 06, NR/GN/SIG11900 Iss 1; Apr 06, NR/GN/SIG11901 Iss 1; Apr 06

This standard details Network Rail's generic application rules for axle counter systems and the fundamental design principles to be adopted. This standard relates to the physical attributes that the system should have and technical application of various systems.

Price: D

NR/L2/SIG/30097/001 Modular Signalling Handbook Issue 3; Apr 14

Compliance I

Replaces

NR/L2/SIG/30097 Iss 2: Jun 12

This Level 2 standard introduces Modular Signalling and mandates use of module NR/L2/SIG/30097/001 Modular Signalling Handbook when developing and implementing a Modular Signalling Scheme.

Price: D Standard only; Complete, H See below for details of modules and individual pricing

L2/SIG/30097/	Title	Issue	Issue Date	Price
AppA	Appendix A: System Architecture	3	Apr 2014	С
АррВ	Appendices B and B1: System Components	3	Apr 2014	С
AppC	Appendix C: System Functionality	3	Apr 2014	D
AppD	Appendix D: Non-functional Requirements	3	Apr 2014	С
AppD1	Appendix D1: Ergonomic Requirements	2	Jun 2012	С
AppE	Appendix E: Maintenance	3	Apr 2014	С
AppF	Appendix F: Statement of Application & Compliance	2	Apr 2014	G
AppG	Appendix G: Governance and Procurement	2	Jun 2012	С
АррН	Appendix H: GRIP Stages 1 and 3 - Feasibility Assessment and Requirements Analysis	3	Apr 2014	D
AppH1	Appendix H1: Implementation and Commissioning Planning	3	Apr 2014	С
AppH2	Appendix H2: Implementation and Commissioning Outline Designs	3	Apr 2014	D
AppH3	Appendix H3: Scheme Design Guidance	3	Apr 2014	D
AppH4	Appendix H4: Signal Overrun Risk Assessment	3	Apr 2014	С
AppH5	Appendix H5: Equipment and Drawing Identification	2	Jun 2012	С
Appl	Appendix I: GRIP Stage 4 - Preliminary Scheme Design	3	Apr 2014	С
AppJ	Appendix J: GRIP Stage 5 - Signalling Detailed Design	3	Apr 2014	С
AppK	Appendix K: Verification and Validation (Testing)	2	Jun 2012	С
AppL	Appendix L: GRIP Stage 6 - Installation and Commissioning	2	Jun 2012	С
АррМ	Appendix M: Hand Back to Operations & Maintenance (GRIP Stage 7 & 8)	2	Jun 2012	D
AppN	Appendix N: Non-signalling Designs	2	Jun 2012	В
AppO	Appendix O: Assurance	2	Jun 2012	В

NR/L2/SIG/30099	Mechanical Locking Handbook Issue 1; Jun 12	Compliance	Replaces
		01/12/12	NR/L3/SIG/SG0190 lss 2; Sep 11

The purpose of this Handbook is to consolidate processes and requirements relating to the maintenance and overhaul of mechanical signalling equipment into one place. These processes and requirements are currently contained in various standards and some requirements have yet to published in an appropriate document.

Price: B Standard only; Complete D Includes Excel Content See below for details of modules and individual pricing

Module	Title	Issue	Issue Date	Price
005	Mechanical Locking: Process & Management	1	Jun 2012	В
010	Mechanical Locking: Lever Frame Overhaul – 10 Yearly Periodic Activity	1	Jun 2012	Α
011	Mechanical Locking: Electrical Locking Equipment Overhaul - 7 Yearly Activity	1	Jun 2012	Α
091	Mechanical Locking: Replace an Annette's Key	1	Jun 2012	A
092	Mechanical Locking: Replace an Annette's Lock	1	Jun 2012	Α
093	Mechanical Locking: Replace a Token Keys	1	Jun 2012	Α
094	Mechanical Locking: Replace a Token Lock	1	Jun 2012	А

NR/L2/SIG/50010	Methodology for the Demonstration of Electrical	Compliance	Replaces
	Compatibility with Train Detection System in use on Non-	26/08/08	NR/L2/SIG/50010
	Electrified Lines Issue 2; Aug 08		Iss 1; Dec 07

The methodologies provided in these documents apply to rolling stock manufacturers and infrastructure maintenance project managers, who are providing the EMC safety case with respective parts of Network Rail controlled infrastructure as part of the acceptance process.

Price: E

NR/L2/SIG/50019	Control of the Issue of S & T Keys from Unipart Rail	Compliance	Replaces
	Issue 4; Mar 12	03/03/12	NR/L2/SIG/50019 lss 3; Sep 10

To explain the agreed process between Network Rail and Unipart Rail for control of S&T key issue.

To control the issue of S&T keys allowing access to operational signalling and telecoms equipment so that only competent people can access sites and minimise risk to the operational railway.

SIG Level 2

NR/L2/SIG/50030 Management of ERTMS National Identities Issue 1; Mar 20 Compliance Replaces
06/06/20 New at Issue 115

Interoperable European Rail Traffic Management System (ERTMS) equipment is primarily used for ERTMS applications, however, it can also be used for other national applications utilising Packet 44. All systems using the equipment need to be able to identify the equipment uniquely.

Price: D

NR/L2/SIGELP/27408 Product Specification for Signalling Power Distribution Compliance Cables Issue 3; Mar 17 Compliance NR/L2/ELP/27408 Iss 2; Jun 15

This specification defines cable construction and performance requirements for signalling power distribution cables to be used in railway signalling systems.

Price: C

NR/L2/SIGELP/27409 Product Specification for Functional Supply Points (FSP) Compliance Issue 2; Jun 15 Compliance NR/L2/ELP/27409 Iss 1; Dec 11

This specification details the product manufacturers requirements for Class I and Class II functional supply point (FSP) switchgear assemblies and FSP assemblies for use within railway infrastructure signalling power distribution systems.

Price: D

NR/L2/SIGELP/27410 Specification for Class II Based Signalling Power Distribution Compliance Systems Issue 2; Jun 15 Compliance 06/06/15 Replaces NR/L2/ELP/27410 Iss 1; Dec 11

This document specifies the requirements for the design, installation and testing of Class II based signalling power distribution systems on Network rail managed infrastructure. This specification also includes requirements for introducing Class II equipment into legacy signalling power distribution systems to provide fault protection.

Price: D

NR/L2/SIGELP/27416 Alterations to Signalling Power Systems Issue 1; Mar 17 Compliance 03/06/17 Replaces New at Issue 98

This standard defines the functional and electrical requirements to be applied when undertaking alterations to existing Signalling Power Systems (SPSs).

Price: E

NR/L2/SIGELP/27417 Signalling Power Distribution Diagrams Issue 1; Dec 15 Compliance 05/03/16 Replaces New at Issue 98

This standard sets out the detailed requirements for the provision, management and maintenance of signalling power supply network drawings and associated documentation, to enable safe isolations for any purpose, including:

- Stage work;
- · Entry into service;
- · Operational planning;
- · Maintenance;
- · Fault finding;
- · Signalling possession planning;
- Emergency shutdown works;
- Recoveries

Price: D Standard only; Complete E See below for details of modules and individual pricing

NR/L2/SIGELP/27417	Title	Issue	Issue Date	Price
MOD A	Requirements for Technical Content of Each Type of Schematic	1	Dec 2015	D
MOD B	Guidance on Arrangement and Presentation of Drawings	1	Dec 2015	В
MOD C	CAD Cell Symbol Library – EP Low Voltage Operational Equipment	1	Dec 2015	С

NR/L2/SIGELP/27418	Design, Installation and Testing of Earthing in Signalling	Compliance	Replaces
	Power Systems Issue 1; Sep 15	05/09/15	New at Issue 97

This specification details the design, installation, construction, testing and commissioning requirements for safety earthing systems to limit touch voltage potentials on exposed conductive parts forming part of signalling power systems, to meet the requirements of BS EN 50122-1.

Price: D Standard only; Complete E See below for details of modules and individual pricing

NR/L2/SIGELP/27418	Title	Issue	Issue Date	Price
MOD A	Earth Electrode Installation Process	1	Sep 2015	В
MOD B	Earth Mat Installation Process	1	Sep 2015	Α
MOD C	Template Earthing Construction Drawings	1	Sep 2015	D
MOD D	Earthing Testing Methods	1	Sep 2015	Α
MOD E	RDU Scanner Selection	1	Sep 2015	Α

SIG Level 2

NR/L2/SIGELP/27419 Product Specification for Distribution Interface Transformer Compliance Replaces
Assemblies (DITA) for Signalling Power Distribution Systems 06/06/15 New at Issue 96

Issue 1; Jun 15

This specification defines the requirements for the design, installation, integration and testing of distribution interface transformer assemblies (DITA) into Network Rail managed infrastructure.

Price: D

NR/L2/SIGELP/27421 Product Specification - Flexible Conduits for Class II Based Signalling Power Distribution Systems Issue 1; Jun 15 O6/06/15 New at Issue 96

This specification defines the requirements for flexible insulating conduits to be used in Class II based signalling power distribution systems.

Price: B

NR/L2/SIGELP/27422 Product Specification - Cable Glands for use in Class II Based Compliance Signalling Power Distribution Systems Issue 1; Jun 15 06/06/15 New at Issue 96

This specification defines the requirements for glands suitable for flexible insulating conduits to be used in Class II based signalling power distribution systems.

Price: B

NR/L2/SIGELP/27423 Product Specification for Connectors and Joints for Signalling Power Cables Issue 1; Sep 15 Compliance 05/09/15 New at Issue 97

This specification details the performance, construction and test requirements for connectors and joints suitable for connecting armoured and unarmoured power cables, used in signalling power distribution systems.

Price: C

NR/L2/SIGELP/27501 Temporary Insulating Covers for Network Rail Signalling
Location Cases Issue 1; Dec 16

Compliance
04/03/17

New at Issue 102

The standard defines the requirements for an electrically insulating temporary insulating cover for Network Rail signalling location cases which will assist in promoting electrical safety to align with the Electricity at Work Regulations 1989, specifically by preventing persons touching the external metalwork of a location case which may have an unsafe touch potential under certain circumstances.

Price: B

NR/L2/SIGELP/27725 Insulation Monitoring and Fault Location Systems for Use on Signalling Power Systems Issue 1; Mar 17 Compliance 03/06/17 Replaces New at Issue 103

This standard defines Network Rail's requirements for Insulation Monitoring Devices/Systems (IMDs) and Insulation Fault Location Systems (IFLSs).

Price: D

NR/L2/SIGELP/30007 Product Specification for Power Transformers for Signalling
Systems Issue 3; Jun 15

Compliance
31/12/15

NR/L2/SIG/30007 Iss 2; Dec 11

This specification defines the requirements for signalling functional supply point (FSP) isolating transformers and any intermediate transformers used to power signalling loads. The primary function of this specification is to clearly define to manufacturers the minimum performance requirements that need to be achieved for product acceptance to be considered. The secondary function of this specification is to provide background information to Electrical power designers, Signalling designers, Signalling installers and Signalling maintainers.

Price: D

NR/L2/SIGELP/50000 Safe Working and Maintenance on or near Signalling Power Distribution Equipment above 175 Volts Issue 3; Mar 17 03/06/17 See below

Replaces: NR/GN/ELP/27318 lss 1; Apr 07, NR/L2/SIGELP/50000 lss 2; Dec 16

This standard describes the minimum requirements for working on or near signalling power distribution equipment above 175 Volts on Network Rail managed Infrastructure, which includes:

- Safe working practices.
- · Maintenance and testing requirements.
- Active fault and defect management.

This standard describes the means of compliance with the requirements of the Electricity at Work Regulations 1989 when working on or near signalling power supplies. This has been written in accordance with HSE publication HSG85 – Electricity at Work Safe Working Practices (3rd Edition).

Price: D Standard only; Complete, D See below for details of modules and individual pricing

NR/L2/SIGELP/50000	Title	Issue	Issue Date	Price
MOD A	Inspection and Maintenance Periodicities (including risk based maintenance criteria) for Signalling Power Distribution Equipment above 175 Volts	1	Dec 2016	В

NR/L3/SIG/10046	SINCS (Signalling) For Network Rail Fault Management Issue 1: Mar 11	Compliance 29/05/11	Replaces NR/GN/SIG/18301 Iss 2; Aug 08
			NR/L3/SIG/SG0165 lss 2; Aug 07

To provide a consistent method of data entry to SINCS. Records should be

- Accurate
- Auditable
- · Cross referenced to other documentation.

Complete and that it addresses both immediate and underlying deficiencies.

This supports Railway Group Standard GE/RT8106 - Management of Safety Related Control, Command and Signalling (CCS) System Failures

Price: B

NR/L3/SIG/10064	General Instructions to Staff Working on S & T Equipment	Compliance	Replaces
	Issue 8; Jun 19	07/09/19	NR/L2/SIG/10064 lss 7; Sep 18

This Handbook covers personal safety issues and the essential features of S&T equipment. The handbook also includes information not covered by the Rule Book which is necessary for any S&T staff involved in lineside or technical work.

Price: H

NR/L3/SIG/10661	Signalling Maintenance Task Intervals Issue 19; Mar 20	Compliance	Replaces
		06/06/20	NR/L3/SIG/10661 Iss 18; Jun 19

The purpose of this document is to set the safety and performance intervals applicable for carrying out signalling maintenance tasks and tests. The intervals shown are intended to maintain the designed safety and reliability by detecting and correcting deficiencies to signalling infrastructure before there is deterioration or failure.

Price: D

NR/L3/SIG/10663	Signal Maintenance Specifications Issue 11; Mar 20	Compliance	Replaces
		06/06/20	NR/L3/SIG/10663 Iss 10; Jun 19

This document contains the index to the Signal Maintenance Specifications (NR/SMS) for signalling equipment on Network Rail Managed Infrastructure (NRMI).

Price: E Standard only; Complete, Phone See below for details of modules and individual pricing

NR/SMS/Part	Title	Issue	Issue Date	Price
SMS/SMTH	PowerPoint Briefing		Jun 2019	D
Α	General	12	Mar 2020	D
В	Tests	14	Mar 2020	Н
С	Tasks	16	Mar 2020	Phone
D	Annual Level Crossing Tests	12	Mar 2020	G
E	Assets not Owned by Signalling	9	Mar 2020	D
L	Local Instructions	7	Mar 2020	G
R	Maintenance Record Cards	11	Mar 2020	G
Т	Telecom Assets	7	Mar 2020	D
Z	Reference Values	13	Mar 2020	D
Appendix	Appendices	8	Mar 2020	Н

NR/L3/SIG/10665	Reliability Centred Maintenance of Signalling Equipment	Compliance	Replaces
	Issue 18; Mar 20	06/06/20	NR/L3/SIG/10665 lss 17; Jun 19

This document contains the prerequisites, allowing Reliability-Centred Maintenance to be implemented on signalling equipment as an alternative to the default maintenance regime.

Price: D

NR/L3/SIG/11231	Signalling Maintenance Testing Handbook Issue 14; Mar 20	Compliance	Replaces
		06/06/20	NR/L3/SIG/11231 Iss 13; Jun 19

The SMTH provides a maintenance testing regime for the replacement or installation of signalling equipment that does not affect the application logic of the system, or the controls of the system that have previously been tested to signal works testing specifications

Price: E Standard only; Complete, Phone See below for details of modules and individual pricing

Section	Title	Issue	Date	Price
SMS/SMTH	PowerPoint Briefing		Jun 2019	D
Part 01	Reference Documents & Definitions	6	Mar 2020	В
Part 02	SMT Process	8	Mar 2020	D
Part 03	Defined Checks & Tests	8	Mar 2020	E

Section	Title	Issue	Date	Price
Part 04	Test Plans	13	Mar 2020	Н
Part M04	Missing Test Plans	10	Mar 2020	Е
Part 05	Failure Investigation	14	Mar 2020	G
Part 06	Telecom Test Plans	5	Mar 2020	D
Part 07	Pre Planned Testing	7	Mar 2020	Е

NR/L3/SIG/11303	Signalling Installation Issue 8; Mar 19	Compliance	Replaces
		01/06/19	NR/L3/SIG/11303 Iss 7; Dec 16

- This standard requires that any installation of signalling equipment on Network Rail Managed Infrastructure provides:

 An operationally safe installation of new or altered systems and equipment, with safe interfaces between systems;
- That safe methods of work are adopted, with safe interfaces between all parties involved or affected;
- A correct and consistent interpretation of design detail;
- A neat and tidy appearance;
- Compliance with the client's specified requirements, so that the installation is dependable, fit for purpose and free from defect;
- Adequate testability; and
- Safe and easy maintenance.

Price: E Standard only; Complete, H See below for details of modules and individual pricing

Reference	Title	Issue	Issue Date	Price
1B05	Safety: Introduction	2	Sep 2010	С
1D05	Electrical Wiring: Installation Diagrams and Symbols	2	Sep 2010	D
1D10	Electrical Wiring: Wires and Cables	2	Sep 2010	В
1D15	Electrical Wiring: Wiring Up and Termination	2	Sep 2010	С
1D20	Electrical Wiring: Alterations to an existing installation	2	Sep 2010	С
1D25	Electrical Wiring: Stagework Techniques	2	Sep 2010	В
1H05	Tools and Techniques: Wire Connections and Crimping	2	Sep 2010	D
1H10	Tools and Techniques: Stripping Wires and Cables	2	Sep 2010	В
1H15	Tools and Techniques: Soldering	2	Sep 2010	В
1H20	Tools and Techniques: Wire Wrapping	2	Sep 2010	Α
1H25	Tools and Techniques: Torque Wrenches	2	Sep 2010	Α
1M01	Labelling: Safety Signs	2	Sep 2010	В
1M05	Labelling: Wires and Cables	2	Sep 2010	С
1M10	Labelling: Internal Equipment	2	Sep 2010	Α
1M20	Labelling Balises for TASS	2	Sep 2010	В
1Q05	Fixings: Nuts, Bolts, Screws, Washers, etc.	2	Sep 2010	С
1U10	Pre-commissioning Work: Setting up and Quality Checks	2	Sep 2010	В
1X05	General Advice: Good Housekeeping Practice	2	Sep 2010	В
1X10	General Advice: Common Pitfalls	2	Sep 2010	Α
2A10	Cabling: Jointing and Termination	2	Sep 2010	С
2C05	Relays: Basic Principles	3	Mar 2011	В
2C10	Relays: Plugboard Configuration	2	Sep 2010	A
2E05	Equipment Rooms: Equipment and Wiring Practice	2	Sep 2010	С
2F05	Signal Boxes and Ground Frames: Electrical Equipment	2	Sep 2010	С
2F10	Signal Boxes: Lever Locks and Contacts	2	Sep 2010	С
2G05	Locations: Construction	5	Dec 2016	С
2G10	Locations: Fitting Out	2	Sep 2010	С
2J01	Power and Earthing: Electrical Safety	2	Sep 2010	С
2J05	Power and Earthing: Power Supplies	2	Sep 2010	A
2K05	Batteries: Primary Cells	2	Sep 2010	В
2K10	Batteries: Secondary Cells	2	Sep 2010	В
2M05	Signals: General	2	Sep 2010	С
2M10	Signals: Signals Not in Use	3	Dec 2016	В
2M15	Signals: Signs and Boards	2	Sep 2010	С
2P01	Track Circuits: Definitions	2	Sep 2010	В
2P05	Track Circuits: General	2	Sep 2010	С
2P10	Track Circuits: Rail Terminations	2	Sep 2010	В
2P15	Track Circuits: Bonding	2	Sep 2010	С
2P20	Track Circuits: DC	2	Sep 2010	В
2P25	Track Circuits: DC High Sensitivity	2	Sep 2010	В
2P30	Track Circuits: Jointless Track Circuits	2	Sep 2010	A
2P35	Track Circuits: Aster 'U' and SF15 Types	2	Sep 2010	В
2P40	Track Circuits: EBI Track 200 TI21 Types	2	Sep 2010	В
2P45	Track Circuits: Reed (Jointed) Type	2	Sep 2010	В

Reference	Title	Issue	Issue Date	Price
2P60	Track Circuits: Westinghouse Quick Release Type	2	Sep 2010	В
2Q05	Train Detection: Treadles: Silec Type	2	Sep 2010	С
2\$05	Points: General	2	Sep 2010	С
2S10	Points: Electric Point Machines	2	Sep 2010	С
2S20	Points: Detection	2	Sep 2010	С
2S25	Points: Train Operated Point Systems	1	Mar 2011	В
2U05	Train Warning and Protection Systems: Automatic Warning System (AWS)	3	Dec 2010	С
2U15	Train Warning and Protection Systems: Train Stops	2	Sep 2010	Α
2W05	Electronic Equipment: General	2	Sep 2010	В
2W10	Electronic Equipment: SSI and IECC Systems	3	Sep 2010	В
2X05	Level Crossings: Road Traffic Signals	2	Sep 2010	В
2X10	Level Crossings: Lifting Barrier Machines (BR 843 Mks 1 & 2)	2	Sep 2010	В
2X15	Level Crossings: CCTV	2	Sep 2010	В
2X20	Installation of M82-FGBM and M82-GBM Magnetic Lock and Adapt-A-Gate Closer for Wicket Gates	1	Mar 2019	D
2X25	Pre-installation Survey (Protection Caging)	1*	Mar 2019	D
2X30	Installation of Newgate Level Crossing Barrier Protection Caging	1	Mar 2019	D
2Y05	Balises: TASS Balise	2	Sep 2010	С

^{*} Available in Excel format only.

NR/L3/SIG/11761	Handbook for EBI Track 200 Audio Frequency Track Circuit	Compliance	Replaces
	Issue 5; Dec 17	03/03/18	NR/L3/SIG/11761 Iss 4; Dec 15

This Level 3 standard mandates the application of the sections of EBI Track 200 Handbook which is intended to provide instruction and guidance to signalling designers, installers, maintainers and trainers on the application of EBI Track 200 on Network Rail Infrastructure in order to achieve the requirements of NR/SP/SIG/11752.

Price: C Standard only; Complete, H See below for details of modules and individual pricing

Module	Title	Issue.	Issue Date	Price
L0_A010	Network Rail EBI Track 200 Application Manual	3	Dec 17	F
L1_B010	EBI Track 200 Tl21 Audio Frequency Track Circuit - Technical Manual	5	Jan 15	F
L1_B020	EBI Track 200 Tl21 Audio Frequency Track Circuit - Single Rail Application	4	Mar 14	E
L2_C010	EBI Track 200/300/400 Application Note : Points and Crossings	8	Dec 14	D
L2_C020	EBI Track 200/300/400 Track Circuits Guidance Notes for Traction Bonding	4	Jun 15	D
L3-D010	EBI Track 200, 300 & 400 Track Circuits - Operation with Concrete Slab Track with Steel reinforcing or Iron Lined Tunnels	1	Sep 08	В
L3-D020	Summary of Fusing and Surge Arrestor Arrangements	5	Aug 12	В
L3-D040	ETX00 Check Rail Design Note with Application Rules for Tuned Zone Lengths	2	21-Sep-15*	С
L3-D060	ET200 Traction Bonding Impact on Parallel TC's Hazard Review and Rules	2	21-Sep-15*	С
Tools				
L3-D110	TI21 Test Meter (TTM) Operating Instructions	4	Oct 03	Α
L3-D140	ET200 / TI21 Audio Frequency Track Circuit - Tuning Unit, End Termination Unit and Surge Protected End Termination Unit Test Rig	2	Sep 13	D
L3-D150	TI21 Sleeper Insulation Tester (SIT) Operating Instructions	2	Oct 02	Α
Condition Mon	itoring			
L3_D210	EBI Track 200 - Track Circuit Condition Monitoring (Guide to using the CM interface)	1	Mar 10	С
L3_D220	PC Application User's Manual : Customer Version	2	Nov 11	С
Reliability				
L3_D310	EBI Track 200 TI21 Use of Compensating Capacitors	1	Oct 12	С
L3_D320	Modifications to EBI Track 200 TI21 Tuning Unit and ETU T1/T2 Connections and Trackside Wiring Recommendations	3	Jan 12	В
E010	Reliability Centred Maintenance of Signalling Equipment (ROSE) – NR/ROSE/Test/253 EBITRACK 200 Tl21	1	Sep 11	
F010	EBI Track 200 Lesson Plans for Single Rail and Double Rail Applications	1	-	
G010	EBI Track 200 Audio Frequency Track Circuit	16 or later	-	
G020	EBI Track 200 TI21 Track Circuit Cases	1	Oct 09	
G030	Application of "Gain of 9 restriction" to TI21 track circuits on LT&S Resignalling Project containing not more than one impedance bond where a buried earth wire is provided for earth bonding.	1	Dec 11	

^{*} Published in standards and controls framework 2-Dec-17

NR/L3/SIG/11767 Handbook for EBI Track 400 Audio Frequency Track Circuit Compliance Issue 1; Mar 18 Compliance 02/06/18 Replaces New at Issue 107

This document mandates the application of the sections of the EBI Track 400 Handbook which is intended to provide instruction and guidance to signalling designers, installers, maintainers and trainers on the application of EBI Track 400 on Network Rail Infrastructure in order to achieve the requirements of NR/L2/SIG/11752.

Price: C Standard only; Complete, H See below for details of modules and individual pricing

NR/L3/SIG/11767/	Title	Issue.	Issue Date	Price
A010	Network Rail EBI Track 400 Application Manual	Issue 1	Mar 2018	F
B010	EBI Track 400 Coded Track Circuit - Technical Manual for Open Line Applications	Issue 1	Oct 2014	F
B020	EBI Track 400 Coded Track Circuit - Technical Manual Supplement for Station Areas	Issue 1	Oct 2014	F
B030	EBI Track 400 Audio Frequency Track Circuit - Addendum to the Open Line Manual - Single Rail Application	Issue 1	Nov 2014	D
C010	EBI Track 400/300/400 Application Note: Points and Crossings	Issue 1	Dec 2014	D
C020	EBI Track 400/300/400 Track Circuits Guidance Notes for Traction Bonding	Issue 1	Jun 2015	D
C030	EBI Track 400 Infrastructure Compatibility - Review of the Compatibility of EBI Track 400 with Network Rail Infrastructure	Issue 1	Feb 14	D
D010	EBI Track 200, 300 & 400 Track Circuits - Operation with Concrete Slab Track with Steel reinforcing or Iron Lined Tunnels	Issue 1	Aug 2008	В
D020	EBI Track200 - Summary of Fusing and Surge Arrestor Arrangements	Issue 1	Aug 2012	В
D030	EBI Track 400 - Earth Leakage Testing of 48VDC Supplies	Issue 1	Oct 2014	Α
D040	ETX00 Check Rail Design Note with Application Rules for Tuned Zone lengths	Issue 1	Sep 2015	С
D060	ET200 Traction Bonding Impact on Parallel TC's Hazard Review and Rules	Issue 1	Feb 2017	С
D110	TI21 Test Meter (TTM) Operating Instructions	Issue 1	Oct 2003	Α
D120	TI21 Test Meter (MTM) Operating Instructions	Issue 1	Oct 2003	Α
D130	Bombardier MTM & TTM Additional Operating Instructions	Issue 1	Mar 2018	Α
D140	ET200 / TI21 Audio Frequency Track Circuit - Tuning Unit, End Termination Unit and Surge Protected End Termination Unit Test Rig	Issue 1	Sep 2013	D
D210	EBI Track 400 - Track Circuit Condition Monitoring (Guide to using the CM interface)	Issue 1	Mar 2010	С
D220	PC Application User's Manual : Customer Version	Issue 1	Nov 2011	С

NR/L3/SIG/19102 Advanced SSI Go/No-Go Tester Specification Issue 1; Aug 08 Compliance 01/12/08 Replaces New at Issue 69

This document is the Network Rail Specification for a second-generation SSI (Solid State Interlocking) Go/No-Go Tester.

Price: E

NR/L3/SIG/19272 Signalling Equipment Workshop Engineering Notice (SIGWEN021) Signalling Relays Issue 5; Jun 11 Compliance 04/06/11 NR/L3/SIG/19272 Iss 4; Dec 10

This standard has been prepared to advise manufacturers, repair and service agents about problems affecting railway signalling relays used on Network Rail's Signalling Infrastructure. The methods and processes used to satisfy the requirements of this standard should be detailed within the manufacturers and/or service agents documented procedures, as applicable.

Price: D

NR/L3/SIG/19808 Hy-Drive Supplementary Point Drive System Issue 4; Mar 20 Compliance Replaces
06/06/20 NR/L3/SIG/19808 Iss 3; Aug 14

This work instruction supports the installation and maintenance of the Hy-Drive Supplementary Point Drive System. It is intended to control the risk of incorrect componentry and setup being applied in Hy-Drive systems. It is a reference document to support staff working with the system.

Price: D

NR/L3/SIG/19810 Signal Engineering Involvement in Civil Engineering Work Issue 2; Aug 08 Compliance 26/08/08 Replaces NR/WI/SIG/19810 Iss E1; Feb 07

This standard is to check that signal engineering resources are coordinated in support of civil and permanent way engineering work for maintenance and minor renewals.

Price: D

NR/L3/SIG/20047 Management of Safety Related Reports for Signalling Compliance Replaces
Failures Appendix Issue 2; Jun 17 02/09/17 NR/L3/SIG/20047 Iss 1; Jun 12

This document contains the hazard index system and the MCF (Monitored common failures) of safety related failures of signalling equipment and services, owned by Network Rail or provided by third parties for railway operational purposes.

Price: E

SIG Level 3

NR/L3/SIG/30011	Signalling Equipment Support Specification Issue 1; Jun 08	Compliance	Replaces
		01/09/08	New at Issue 68

This standard specifies the minimum support levels to be provided under contract for the principal categories of signalling equipment. The service levels are defined for the required support tasks to ensure consistency across all signalling support contracts.

Price: D

NR/L3/SIG/30051	Signalling Functional Power Loads Data Management	Compliance	Replaces
	Issue 1; Mar 10	05/06/10	New at Issue 75

This document describes the processes that shall be used to capture and update electrical characteristic data related to signalling products for the signalling functional power loads database. This procedure supports Network Rail standard NR/L2/SIG/30050 and applies to all signalling electrical products that have product approval certification or have been submitted for approval.

Price: C

NR/L3/SIG/30071	Specification For Point Interface Location Issue 1; Jun 09	Compliance	Replaces
		06/06/09	New at Issue 72

The Point Interface Location is a concept to enable a new point operating equipment to be connected to the existing control location with minimal alteration to the existing circuitry and power supplies.

This specification describes:-

- · the interfaces required for the new point operating equipment,
- the interfaces required for connection to the existing control circuitry (and how those interfaces may be configured) and
- · the facilities provided for maintenance.

Price: C

NR/L3/SIG/30082	Axle Counter System Handbook Issue 2; Dec 10	Compliance	Replaces
		05/03/11	NR/L3/SIG/30082 lss 1; Mar 10

This handbook defines requirements and provides guidance to those involved with axle counter systems for use on Network Rail infrastructure. It has been produced following lessons learnt from a number of applications.

Price: C Standard only; Complete, F See below for details of modules and individual pricing

NR/L3/SIG/30082/	Title	Issue	Issue Date	Price
002	Axle Counter Installation, Testing and Commissioning Requirements	1	Mar 2010	E
003	Axle Counter Software / Data Rules	1	Dec 2010	С
004	Product Specification for Axle Counter Equipment	1	Mar 2010	D
010	Design and Application Rules - Thales Axle Counter Systems	1	Dec 2010	D

NR/L3/SIG/31655	Inspection of Cable & Wire Degradation Issue 1; Dec 11	Compliance	Replaces
		03/12/11	NR/L3/SIG/SG0059 Iss 2; Aug 08

This standard describes how an inspection of signalling cabling and wiring is to be undertaken to identify signs of degradation When the insulation degrades, the inner conductor may become exposed and come into contact with other exposed wires and terminals. The risks are that:

- Contacts are bypassed in a circuit
- · Introduction of connections between different circuits The other risk being to staff is of electrical

Price: C

NR/L3/SIG/MG0110	Imposition and Removal of Emergency and Temporary Speed	Compliance	Replaces
	Restrictions Issue 3; Jun 12	01/09/12	NR/L3/SIG/MG0110 lss 2; Aug 08

This procedure details the process for the imposition and subsequent removal of emergency and temporary speed restrictions by maintenance staff on Network Rail infrastructure.

Price: C

NR/L3/SIG/SG0053	Preventative Maintenance of Signalling Assets	Compliance	Replaces
	Issue 3; Sep 11	03/09/11	NR/L3/SIG/SG0053 Iss 2; Aug 08

This procedure details the roles and responsibilities in the planning of all routine preventative maintenance activities on signalling assets to fit in with the national planning process and timescales as detailed in NR/PRC/MTC/PL0056.

Price: C

NR/L3/SIG/SG0054	Corrective Maintenance of Signalling Assets Issue 3; Aug 08	Compliance 26/08/08	Replaces NR/PRC/MTC/SG0054 Iss 2; Apr 07
		20,00,00	

The purpose of this document is to define the process for corrective maintenance of Network Rail signalling assets.

Price: C

SIG Level 3

NR/L3/SIG/SG0057 Management of Signal Relay Reservicing Issue 2; Aug 08 Compliance 26/08/08 NR/PRC/MTC/SG0057 Iss 1; Jun 07

This procedure details the responsibilities for establishing and maintaining a signal relay reservicing database along with a relay reservicing programme.

Price: B

NR/L3/SIG/SG0058 Management of Defective Cables Issue 2; Sep 11 Compliance 03/09/11 Replaces NR/L3/SIG/SG0058 Iss 1; Sep 08

The purpose of this procedure is to define the specific responsibilities of maintenance staff for the diversion of working circuits following identification of one or more faulty cable cores, and the associated testing and monitoring of cables.

Price: B

NR/L3/SIG/SG0065 Management of Disconnections that Affect Signalling Equipment Issue 2; Aug 08 Compliance 26/08/08 Replaces NR/PRC/MTC/SG0065 ss 1; Jun 07

This procedure details the roles and responsibilities for the disconnection of signalling equipment for preventative or corrective maintenance, minor renewals, or safety that will or may affect the normal running of trains.

Price: C

NR/L3/SIG/SG0079 Signalling Responsibilities for S&C Maintenance Compliance Replaces
| Issue 3; Jun 10 | 04/09/10 | NR/L3/SIG/SG0079 Iss 2; Aug 08 |

This document defines the additional signalling procedures for S&C inspection and maintenance over and above that detailed in NR/L3/SIG/SG0053 (preventative maintenance of signalling assets) and NR/L3/SIG/SG0054 (corrective maintenance of signalling assets).

Price: C

NR/L3/SIG/SG0093 Signalling Equipment Affected by Emergency and Temporary Compliance Speed Restrictions Issue 2; Aug 08 PRC/MTC/SG009 Iss 1; Jun 07

This procedure details the process for situations where the imposition of an emergency or temporary speed restriction will result in existing signalling warning equipment (e.g. automatic warning systems or automatic train protection) giving contrary or misleading indications to the driver of an approaching train to that of the warning system associated with the speed restriction.

Price: C

NR/L3/SIG/SG0108 Signalling Maintenance Vehicle Stock Check and Replenishment Issue 2; Aug 08 Compliance 26/08/08 NR/PRC/MTC/SG0108 Iss 1

This document details the process for routinely checking signalling maintenance rapid response vehicles of all types for minimum spares holding, and that stock shortages are replenished from local minor stocking points.

Price: C

NR/L3/SIG/SG0111 Design of Emergency and Temporary Speed Restrictions Issue 3; Sep 11 Compliance 03/09/11 Replaces NR/L3/SIG/SG0111 Iss 2; Aug 08

This procedure identifies the process and allocates responsibilities for the design of both emergency and temporary speed restriction that are requested by maintenance.

Price: C

NR/L3/SIG/SG0138 Management of Signalling Wrong Side Failures Compliance Issue 2; Aug 08 Compliance 26/08/08 NR/PRC/MTC/SG0138 Iss 1; Apr 07

This document details the process to ensure that the investigation, escalation, rectification, and recording of signalling wrong side failures is undertaken by maintenance according to Network Rail company specifications NR/SP/SIG/10047 and NR/SP/SIG/11231.

Price: C

NR/L3/SIG/SG0139 Management of Right On Arrival and Repeat Signal Failures Issue 2; Aug 08 Compliance 26/08/08 Replaces NR/PRC/MTC/SG0139 Iss 1; Apr 07

This document details the process to ensure that right on arrival and repeated failures are investigated sufficiently to ensure the fundamental cause of the failure is found and rectified.

Price: C

SIG Level 3

NR/L3/SIG/SG0154 Management of Signalling Defects Issue 2; Aug 08 Compliance Replaces

26/08/08 NR/PRC/MTC/SG0154 Iss 1; Apr 07

This document details the process to ensure signalling defects that have been found during preventative or corrective maintenance and cannot be corrected at the time of their discovery are entered on the Ellipse system and are managed to conclusion according to the engineering standard NR/SP/SIG/19807.

Price: B

NR/L3/SIG/SG0155 Management of Isolation, Re-sets & Restoration On Axle Compliance Counter Equipment Issue 2; Aug 08 Counter Equipment Issue 2; Aug 08 Replaces NR/PRC/MTC/SG0155 Iss 1; Jun 07

This document details the procedure for the isolation of axle counter equipment from the interlocking for preventative or corrective maintenance activities along with the re-set and restoration of the equipment back to the interlocking.

Price: C

NR/L3/SIG/SG0162 Management of Signalling Maintenance Diagrams
Issue 2; Aug 08 Compliance 26/08/08 Replaces
NR/PRC/MTC/SG0162 Iss 1; Jun 07

The purpose of this procedure is to define the methods of control of maintenance diagrams within signalling maintenance. Such controls shall ensure that the correct issue of diagrams are maintained at the work sites, that amendments are carried out in a controlled manner, and that obsolete diagrams are removed to avoid inadvertent use.

Price: B

NR/L3/SIG/SG0163 Management of Data from Logging Systems & Event Recorders Issue 3; Sep 11 Compliance 03/09/11 Replaces NR/L3/SIG/SG0163 Iss 2; Aug 08

This document details the process of retrieving, checking and storing data from signalling logging systems connected to or part of interlockings, control systems or control centres. It also covers the process of retrieving, checking and storing data from signalling event recorders that are permanently or temporarily connected to signalling equipment.

Price: C

NR/L3/SIG/SG0166 Management of Operational Signalling Equipment Involved in Wrong Side Failures and Incidents Issue 2; Aug 08 Compliance 26/08/08 NR/PRC/MTC/SG0166 Iss 1; Aug 07

This document details the process for the Network Rail signal maintenance function managing operational signalling equipment that has or has been suspected of causing a wrong side failure or major incident and is required to undergo an independent specialist or technical investigation to find the fundamental or root cause of the reason for the equipment failing or causing a failure.

Price: B

NR/L3/SIGELP/27420 Target Earth Calculation Methodology for Signalling Power Systems Issue 1; Jun 15 Compliance New at Issue 96

This standard sets out a method for calculating the maximum target earth value at signalling apparatus housings and power supply sources to afford protection against electric shock in the event of first earth fault in Class I and Class II signalling power distribution systems using IT electrical systems.

Price: D

NR/L3/SIGELP/27425 Equivalent Cable Sizes for Signalling Power Distribution Compliance Cables Issue 1; Sep 16 Compliance New at Issue 101

This standard authorises, subject to constraints specified, the replacement of signalling power supply cables complying with BR 880, BR 872 or RT/E/PS/00005 with cables complying with NR/L2/SIGELP/27408. This standard is intended to facilitate replacement of cables without resorting to design, subject to exclusions, in order to improve the availability and safety of signalling power supply systems.

Price: D

NR/L3/SIGELP/27427 Identification and Colours for Signalling Power Distribution Compliance Cables Issue 1; Sep 16 Compliance New at Issue 101

This standard specifies the cable identification requirements for signalling power supply distribution cables. This reduces the risk of cables being mis-identified during installation, isolations and incorrect connections leading to potential mal operation of signalling systems.

Price: C

NR/L3/SIGELP/50001 Signalling Power Distribution Equipment above 175 Volts Compliance Issue 3; Mar 17 Compliance NR/L3/SIGELP/50001 Iss 3; Mar 17

This manual contains the work instructions which are to used when maintaining, fault finding and repairing signalling power distribution equipment above 175 V.

Price: D Standard only; Complete, F See below for details of modules and individual pricing

NR/SPS/	Title	Issue	Issue Date	Price
A001	Maintenance Periodicities	1	Dec 2017	Α
A002	Use of Joints and Terminations for Aluminium Signalling Power Distribution Cables	1	Dec 2017	Α
G001	Guidance for the use of Editable PDF Forms	1	Dec 2017	В
M001	FSP and Cabling Maintenance (Signalling Power Distribution Equipment above 175 V AC)	3	Dec 2017	С
M002	Defect Management for Signalling Power Distribution Equipment above 175 V AC	4	Dec 2017	С
M003	Insulation Resistance Monitor Management and Maintenance	3	Dec 2017	В
M005	Interrupter Cables Management and Maintenance	2	Dec 2016	В
M006	Maintenance of Auto Reconfiguration Equipment	1	Dec 2016	Α
M007	Inspection of Temporary Protective Measures at Location Cases	1	Dec 2016	Α
M010	Distribution Interface Transformer Assembly (DITA) Maintenance	1	Dec 2017	Α
T001	Earth Electrode Testing	2	Dec 2016	В
T002	Cable Insulation Resistance Test	2	Dec 2016	Α
T003	Conductor and CPC Continuity Tests	2	Dec 2016	Α
T004	Insulation Resistance Monitor Equipment Test	2	Dec 2016	Α
T006	Transformer Insulation Resistance Test	3	Dec 2017	Α
T007	Earth Loop Impedance Test (TN & TT systems)	1	Dec 2016	Α

NR/L3/SIGELP/50002 Safe Working Practices When Working on or Near Signalling Power Distribution Equipment Above 175 Volts

| Sum 1; Dec 16 | Replaces | 03/06/17 | New at Issue 102 | 102 | 103 | 103 | 103 | 103 | 103 | 103 | 103 | 103 | 103 | 103 | 103 | 103 | 103 | 103 | 103 | 103 | 103 | 103 | 103 | 103 | 103 | 103 | 103 | 103 | 103 | 103 | 103 | 103 | 103 | 103 | 103 | 103 | 103 | 103 | 103 | 103 | 103 | 103 | 103 | 103 | 103 | 103 | 103 | 103 | 103 | 103 | 103 | 103 | 103 | 103 | 103 | 103 | 103 | 103 | 103 | 103 | 103 | 103 | 103 | 103 | 103 | 103 | 103 | 103 | 103 | 103 | 103 | 103 | 103 | 103 | 103 | 103 | 103 | 103 | 103 | 103 | 103 | 103 | 103 | 103 | 103 | 103 | 103 | 103 | 103 | 103 | 103 | 103 | 103 | 103 | 103 | 103 | 103 | 103 | 103 | 103 | 103 | 103 | 103 | 103 | 103 | 103 | 103 | 103 | 103 | 103 | 103 | 103 | 103 | 103 | 103 | 103 | 103 | 103 | 103 | 103 | 103 | 103 | 103 | 103 | 103 | 103 | 103 | 103 | 103 | 103 | 103 | 103 | 103 | 103 | 103 | 103 | 103 | 103 | 103 | 103 | 103 | 103 | 103 | 103 | 103 | 103 | 103 | 103 | 103 | 103 | 103 | 103 | 103 | 103 | 103 | 103 | 103 | 103 | 103 | 103 | 103 | 103 | 103 | 103 | 103 | 103 | 103 | 103 | 103 | 103 | 103 | 103 | 103 | 103 | 103 | 103 | 103 | 103 | 103 | 103 | 103 | 103 | 103 | 103 | 103 | 103 | 103 | 103 | 103 | 103 | 103 | 103 | 103 | 103 | 103 | 103 | 103 | 103 | 103 | 103 | 103 | 103 | 103 | 103 | 103 | 103 | 103 | 103 | 103 | 103 | 103 | 103 | 103 | 103 | 103 | 103 | 103 | 103 | 103 | 103 | 103 | 103 | 103 | 103 | 103 | 103 | 103 | 103 | 103 | 103 | 103 | 103 | 103 | 103 | 103 | 103 | 103 | 103 | 103 | 103 | 103 | 103 | 103 | 103 | 103 | 103 | 103 | 103 | 103 | 103 | 103 | 103 | 103 | 103 | 103 | 103 | 103 | 103 | 103 | 103 | 103 | 103 | 103 | 103 | 103 | 103 | 103 | 103 | 103 | 103 | 103 | 103 | 103 | 103 | 103 | 103 | 103 | 103 | 103 | 103 | 103 | 103 | 103 | 103 | 103 | 103 | 103 | 103 | 103 | 103 | 103 | 103 | 103 | 103 | 103 | 103 | 103 | 103 | 103 | 103 | 103 | 103 | 103 | 103 | 103 | 103 | 103 | 103 | 103 | 103 | 103 | 103 | 103 | 103

The purpose of this standard is to define the safe working practices to be employed when working on or near signalling power distribution equipment above 175 V.

Price: D Includes Excel Content

Associated Document

NR/L3/SIGELP/ 50002/	Title	Issue	Issue Date	Price
BRIEFING	Briefing	1	Dec 2016	Е

NR/L3/SIGELP/50003	Safe Working Practices When Working on or Near Signalling	Compliance	Replaces
	Equipment Issue 1; Mar 18	02/06/18	New at Issue 107

This standard provides guidance on the potential electrical safety risks that exist when working on or near signalling equipment and defines the safety requirements for different work activities. By reviewing the risks of a particular work activity and applying the safety requirements in this standard, work can be pre-planned so that the necessary safeguards are in place for work to be carried out safely.

Price: D

Work Instruction

NR/WI/SIG/00111	Points General – Supplementary Drives – Mechanical	Compliance	Replaces
	Issue 2; Apr 06	31/07/07	•

This standard gives additional information to supplement and support the information given in RT/E/C/11772, regarding best practice for the installation and adjustment of mechanically operated supplementary (back) drives.

Price: D

Guidance Notes (including Codes of Practice)

NR/GN/SIG/02022	Requirements for TASS Infrastructure – System Description Issue 2; Dec 05	Replaces
		RT/E/C/02022 Iss 1; Dec 03

This guidance note describes the Tilt Authorisation And Speed Supervision (TASS) system developed to deliver the principal requirements of Railway Group standards GE/RT8012 "Controlling the speed of tilting trains through curves" and GE/RT8019 "Tilting trains: controlling tilt systems to maintain clearances".

Price: D

NR/GN/SIG/02025	Guidance for Consideration of TASS Balises During Railway Engineering	Replaces
	Activities Issue 2; Dec 05	RT/E/G/02025 Iss 1; Dec 03

This guidance note gives advice to those engaged in various engineering activities on the treatment of the TASS system and the precautions they should take in respect of it.

SIG

Work Inst / Guidance

NR/GN/SIG/17901 SSI Configuration Guide Issue 4; Jun 12 Replaces

RT/E/C/17901 Iss 3; Oct 99

This document is a guide to the permitted configurations of SSI hardware, as in use by Network Rail.

Price: E

Associated Document

NR/GN/SIG/17901/	Module	Issue	Issue Date	Price
Α	Appendix	1	Jun 12	D

NR/GN/SIG/17902 SSI Program and Data Problems Issue 5; Mar 09 Replaces

RT/E/C/17902 Iss 4; Dec 04

This Guidance Note describes installed program and site specific data problems that have occurred with Solid State Interlocking (SSI) equipment, and been notified to Network Rail. The guidance includes a description of the problem, and states where to find information in Standards to prevent re-occurrence.

Price: F

NR/GN/SIG/17903 SSI Hardware Problems Issue 4; Mar 11

RT/E/C/17903 Iss 3: Dec 04

This Guidance Note summarises significant SSI hardware problems that have been identified on Network Rail infrastructure as a result of technical investigation, and the resultant changes made. It supersedes RT/E/C/17903 Issue 3. This information will be useful to those wishing to fully understand the reasoning behind a particular change to SSI equipment or its application.

Price: E

NR/GN/SIG/19002 WRSL - Style 63 Point Machine (SIGTAN 002) Issue 3; Jun 07 Replaces

RT/E/C/19002 Iss 2; Aug 98

This SIGTAN has been prepared to provide advice on significant problems associated with Westinghouse Signals style 63 point machines.

Price: C

NR/GN/SIG/19012

SIGTAN012 Cables and Wiring Used for Signalling Systems Issue 4; Aug 08

Replaces

RT/E/C/19012 Iss 3; Feb 01

This Guidance Note provides information relating to cables and wiring insulation, both degradation that has been encountered on Network Rail Signalling Infrastructure and testing methods. It also contains relevant technical information and the historical background. Some notes on inspection techniques, alterations to affected wiring and some miscellaneous cable problems are included in the appendices. The purpose of insulation testing is to detect the deterioration or failure of the insulation of wires, cables and other circuit components. Testing may be by continuous monitoring or by regular testing depending on the required level of integrity.

Price: D

NR/GN/SIG/19020

Signalling Relays (SIGTAN020) Issue 7; Sep 11

Replaces

NR/L3/SIG/19020 Iss 6; Jun 11

This document has been prepared to summarise problems affecting railway signalling relays used on Network Rail's Signalling Infrastructure.

Price: D

NR/GN/SIG/19047

SIGTAN047 Points (General) Issue 3 Aug 08

Replaces

RT/E/C/19047 Iss 2; Dec 02

This code of practice summarises a range of general issues relating to points on Network Rail's signalling infrastructure

Price: D

NR/GN/SIG/19053

IECC Technicians Manual Issue 2; Dec 08

Replaces

NR/GN/SIG/19053 Iss 1; Dec 05

This Manual authorises the use of the IECC Technicians Manual for signalling schemes employing Integrated Electronic Control Centre equipment on Network Rail infrastructure, and lists all documents therein to provide a record of which constituent documents are current and approved for use.

Price: Phone

NR/GN/SIG/19054

SSI Technicians Manual (Parts A, B & C) Issue 2; Dec 09

Replaces

NR/GN/SIG/19054 Iss 1; Dec 05

This document is to provide an updated version of the SSI guidance provided to maintainers, and to eliminate temporary standards such as TIs and NBs where possible.

Price: B Standard only; Complete, G See below for details of modules and individual pricing

NR/GN/SIG/19054/	Title	Issue	Issue Date	Price
1	Part 1 Introduction	2	Dec 2009	Α
2	Part 2 System Description	2	Dec 2009	Α
3	Part 3 General Information	2	Dec 2009	В
4	Part 4 Multi-Processor Module (MPM)	2	Dec 2009	Е
5	Part 5 Panel Processor Module (PPM)	2	Dec 2009	С
6	Part 6 Signal Module (SM)	2	Dec 2009	D
7	Part 7 Points Module (PM)	2	Dec 2009	С
8	Part 8 Data Link Module (DLM)	2	Dec 2009	В
9	Part 9 Long Distance Terminal (LDT)	2	Dec 2009	С
10	Part 10 Technicians Terminal (TT)	2	Dec 2009	D
11	Part 11 SSI Data Link Testing	2	Dec 2009	Е
12	Part 12 Guide to SSI Earthing and Bonding	2	Dec 2009	С

NR/GN/SIG/19101 Good Practice Guide - Acic Track Circuit Leaf Fall Detection Unit Issue 1; Aug 05

A new standard: to provide guidance on the provision and use of the ACIC track circuit leaf fall detection unit.

Price: B

NR/GN/SIG/19800 Bedford - Bletchley: Control and use of VHLC Local Panels Issue 1; Feb 06 Replaces

This document describes the control and operating principles of the Vital Harmon Logic Controller (VHLC) Local Control Panels (LCPs).

Price: D

NR/GN/SIG/19801 Sittingbourne - Sheerness: Control and use of VHLC Local Control Panels Replaces
Issue 1; Feb 06

This document describes the control and operating principles of the Vital Harmon Logic Controller (VHLC) Local Control Panels (LCPs).

Price: D

NR/GN/SIG/50011 Methodology for the Demonstration of Compatibility with Axle Counters
Issue 2; Mar 20 Replaces
NR/SP/SIG/50011 Iss 1; Apr 06

This Guidance Note aids safe and reliable rolling stock introduction by:

a) defining how interference from electric traction systems can enter axle counter systems; and

b) providing a methodology for demonstration of compatibility.

Price: D

NR/GN/SIG/50013 Methodology for the Demonstration of Compatibility with Route Relay and Solid State Interlockings Issue 2; Sep 19 RT/E/C/50013 Iss 1; Feb 03

By describing how interference from electric tractions systems can enter RRI and SSI interlocking systems and providing a methodology for demonstration of compatibility, this Guidance Note aids safe and reliable rolling stock introduction.

Price: C

NR/GN/SIG/50014 Methodology for the Demonstration of Compatibility with Lineside Equipment Issue 2; Aug 08 RT/E/G/50014 Iss 1; Feb 03

The purpose of this document is to provide a methodology to demonstrate compatibility with lineside equipment installed on the ac and dc electrified railway on Network Rail controlled infrastructure.

Price: D

This code of practice has been produced in support of GK/RT 0209 and company specification RT/E/S/11221. The contents are designed as examples of test specification content that might be employed to ensure that suitable and sufficient testing has been carried out to infrastructure products during the process of signalling works testing.

Price: E

RT/E/C/11772 Supplementary Point Drives and Detection Issue 1; Apr 01 Replaces

This code of practice contains information which represents current best practice for supplementary point drives and detection developed under British Rail.

Price: F

SIG Guidance

Replaces

RT/E/C/11821 Siting Requirements for Lineside Apparatus Housings Issue 1; Aug 00 Replaces

This code of practice defines best practice for the support of, and safe working area around lineside apparatus housings in order to minimise the risks associated with work on lineside signalling equipment and satisfy Railway Group Standard GK/RT0208, Installation of Signalling and Operational Telecommunications Equipment, and Line Specification RT/E/S/11303, Requirements for Signalling Installation.

Price: C

RT/E/C/17904 Risk Analysis of Signalling Relays Issue 1; Aug 04

This code of practice defines a process to assess the risks presented by failure of specific applications of signalling control relays. By applying the process it is possible to determine which relays (if any) may be exempt from routine replacement for a specific interlocking design.

Price: C

RT/E/C/19008 SIGTAN008 Sangamo/Schlumberger Time Switches Used at Level Crossings Issue 2; Oct 00 RT/E/C/19008 Iss 1; Jun 95

An investigation (Technical Investigation Report 94507) into the setting of Sangamo time switches highlighted the lack of information available to staff relating to the use of these devices. Also, a separate investigation (Technical Investigation Report 94535) into an incident at a level crossing identified the slow running timer switches, provide advice on their subsequent replacement and to inform staff of the correct application of these devices.

Price: B

RT/E/C/19010 SIGTAN010 Circuit Controllers Used with BR843 Level Crossing Lifting Replaces Barriers Issue 1; Jun 96

In 95, Opal Engineering were commissioned to investigate the reliability of circuit controllers used with the BR 843 Standard Mk1 and Mk2 lifting barriers. The study reported that some re-serviced circuit controllers were not supplied pre-set for installation and recommended that existing stocks should be examined and any unsuitable circuit controllers withdrawn and not used. This document provides advice on identifying these unsuitable circuit controllers and also addresses the method for carrying out fine adjustment during installation, when this is made necessary by individual site conditions.

Price: B

RT/E/C/19014 SIGTAN014 Mechanical Handbook Issue 1; Mar 97 Replaces

This SIGTAN contains a draft copy of the mechanical handbook and is intended as a guidance document only.

Price: E

RT/E/C/19015 SIGTAN015 Relay Plugboard Problems Issue 1; Feb 98 Replaces

As a result of an investigation (Technical Investigation report 96626), into the contamination of relay plugboards, this document has been prepared to give advice on dealing with such contamination. Advice on recognition, contributory factors and preventative measures is also provided.

Price: B

RT/E/C/19016 SIGTAN016 Westinghouse M3 Point Machine Issue 1; Feb 98 Replaces

An investigation (Technical Investigation Report 96508) revealed various Westinghouse M3 point machine problems. This document provides advice on examining the locking of the main shaft bearing and includes the temporary measures necessary until the point machine can be replaced.

Price: B

RT/E/C/19019 SIGTAN019 Westinghouse Signal Machines Issue 2; Apr 99 Replaces RT/E/C/19019 Iss 1; Apr 98

Investigations (Technical Investigation Reports 96051 and 98070) into two separate incidents, where signals were stuck in the "off" position due to jammed signal machines have revealed that on both occasions, some onsite repairs had been carried out and replacement components had been incorrectly fitted. This document has been prepared to discuss the problems associated with carrying out on-site repairs and recommends that all repairs (other than those considered to be associated with first line maintenance) and re-servicing are carried out in a controlled workshop environment by staff who have received specialised craft training.

Price: B

RT/E/C/19023 SIGTAN023 Signal Post Replacement Switches Issue 1; Jun 00 Replaces

This document has been prepared to provide advice on significant problems associated with the signal post replacement Switch.

... SIG

Guidance

RT/E/C/19024 SIGTAN024 Signalling Control Panels Issue 1; Apr 99

Replaces

This document has been prepared to provide advice on problems affecting equipment/components associated with signalling control panels.

Price: B

RT/E/C/19025 SIGTAN025 Electric Lever Locks and Circuit Controllers Issue 2; Feb 01

Replaces

RT/E/C/19025 Iss 1 Apr 99

This code of practice summarises technical information and advice on problems relating to electric lever locks and circuit controllers that form part of Network Rail's signalling infrastructure.

Price: C

RT/E/C/19026 SIGTAN026 Track Circuit Equipment Issue 1; Dec 99

Replaces

This document has been prepared to provide advice on problems affecting track circuit equipment that forms part of the railway infrastructure signalling control system.

Price: B

RT/E/C/19030 SIGTAN030 Earth Testing of Bus-bars Issue 1; Oct 00

Replaces

This document has been prepared to provide advice on earth testing of bus-bars.

Price: B

RT/E/C/19032 SIGTAN032 Alignment of Colour Light Signals Issue 1; Oct 00

Replaces

This code of practice details the methods to be used for checking and adjusting the beam alignment of colour light signals, so as to achieve compliance with Network Rail group standard GK/RT0037 "Signal sighting", Issue 3.

Price: C

RT/E/C/19036 SIGTAN036 Test and Measurement Meters Issue 1; Feb 01

Replaces

This document has been prepared to provide advice on significant problems associated with the use of certain models of Fluke® digital multimeters.

Price: B

RT/E/C/19039 SIGTAN039 Signals (General) Issue 1; Feb 01

Replaces

This document summarises a range of general issues relating to signals on Network Rail's signalling infrastructure

Price: D

RT/E/C/19040 SIGTAN040 Train Protection Systems Issue 2; Aug 01

Replaces

This code of practice summarises a range of general issues relating to train protection systems on Network Rail's signalling infrastructure.

Price: D

RT/E/C/19041 SIGTAN041 Battery Cells Issue 1; Feb 01

Replaces

This document summarises a range of general issues relating to cells on Network Rail's signalling infrastructure

Price: C

RT/E/C/19044 SIGTAN044 Level Crossings Issue 1; Feb 01

Replaces

This code of practice summarises a range of general issues relating to level crossings on Network Rail's signalling infrastructure

Price: E

RT/E/C/19045 SIGTAN045 Power Supplies Issue 1; Feb 01

Replaces

This code of practice summarises a range of general issues relating to power supplies on Network Rail's signalling infrastructure

Price: B

RT/E/C/19046 SIGTAN046 Treadles Issue 1; Feb 01

Replaces

This code of practice summarises a range of general issues relating to treadles on Network Rail's signalling infrastructure

SIG Guidance

RT/E/C/19048 SIGTAN048 TPWS Trackside Equipment Issue 1; Apr 03

Replaces

This Code of Practice provides a record of best practice general information relating to the trackside sub-system of the Train Protection and Warning System (TPWS) used on Network Rail signalling infrastructure, together with relevant technical information

Price: D

RT/E/C/19050 SIGTAN050 Western Region Type Barrier Machine Hydraulic Ram - Ram Pin Failure Issue 1; Dec 02

Replaces

This document has been prepared to provide advice on a potential failure mode of level crossing barrier machines manufactured by the former Western Region. The pins that connect the hydraulic ram to the rear strut of the barrier machine side arms and the bottom fulcrum bracket may not be compliant with the design specification.

RT/E/C/19051 SIGTAN051 GEC FDM Reed Equipment Issue 1; Dec 02

Replaces

The aim of this code of practice is to describe the nature of certain in-service problems that have arisen with GEC reed equipment, the symptoms manifested, show how they can be avoided and where possible, what remedial action can be taken if these problems are experienced. It also describes best practice for jointing the transmission line cable used on reed systems.

Price: C

RT/E/C/19052 SIGTAN052 TPWS in Radio Electronic Token Block (RETB) - Faulting Guidance Replaces

This code of practice provides details of the faulting procedures, or cross-references to other faulting information necessary to locate anomalies in the operation of the Trackside Radio Control Unit and its associated subsystems, such that a fault can be determined down to the level of a Line Replaceable Unit.

For further information regarding the Train Protection and Warning System/Radio Electronic Token Block system see RT/E/S/10178.

Price: D

SIGWEN003 GEC-GS HW Point Machine Issue 4; Dec 02 RT/E/C/19254

Replaces

RT/E/C/19254 Iss 3: Apr 98

This document advises Network Rail's suppliers who manufacture, repair or service the GEC-GS types HW 1000 and HW 00 point machines of additional/revised processes to be applied before the equipment is released to the customer. This information is supplementary to manufacturing, repair or servicing standards.

Price: C

RT/E/C/19257 SIGWEN006 Smiths Industries Clamp Lock Power Pack Issue 1; Aug 95

Replaces

This document advises Network Rail's suppliers who manufacture, repair or service the Smiths Industries clamp lock power pack of additional/ revised processes to be applied before the equipment is released to the customer. This information is supplementary to manufacturing, repair or servicing standards.

Price: A

RT/E/C/19258 SIGWEN007 BR843 Level Crossing Lifting Barriers Issue 1; Jun 96

This document advises Network Rail's suppliers who manufacture, repair or service BR843 level crossing lifting barriers, including composite components, of additional/revised processes that need to be applied adopted before the equipment is released to the customer. This information is supplementary to manufacturing, repair or servicing standards.

Price: A

RT/E/C/19259 SIGWEN008 Westinghouse Signal Machines Issue 1; Apr 98

Replaces

This document advises Network Rail's suppliers who repair or service Westinghouse signal machines of processes that need to be adopted/ amended before the equipment is released for re-use on Network Rail's infrastructure. This information is supplementary to repair or servicing standards.

Price: B

RT/E/C/19262 SIGWEN011 BR817 Hydraulic Clamp Lock Power Packs Issue 2; Dec 02

Replaces

This document advises Network Rail's suppliers who repair or service hydraulic clamp lock power packs to BR817 of processes that need to be adopted/amended before the equipment is released for re-use on Network Rail's infrastructure. This information is supplementary to manufacture, repair or servicing standards.

SIG Guidance

RT/E/C/19265 SIGWEN014 Labelling of Signalling Equipment Issue 1; Jun 03

Replaces

This document advises servicing agents who repair or service signalling equipment of the labelling requirements that should be applied before the equipment is released for re-use onto Network Rail's Infrastructure.

Price: B

RT/E/C/19269 SIGWEN018 GEC FDM Reed Equipment Issue 1; Dec 02

Replaces

The aim of this document is to identify to servicing agents specific additional servicing requirements that are required on GEC FDM reed receiver amplifiers.

Price: B

RT/E/C/50005

Methodology for the Demonstration of Compatibility with 50Hz Single Rail Track Circuits Issue 1; Feb 03

Replaces

The purpose of this document is to provide a methodology for the demonstration of electromagnetic compatibility of rolling stock with 50Hz single rail track circuits installed on Network Rail controlled infrastructure. It is based upon previously accepted safety assessments which were undertaken for traction and rolling stock thereby allowing them to operate over 50Hz single rail track circuits.

Price: D

RT/E/C/50007

Methodology for the Demonstration of Compatibility with HVI Track Circuits Rep

Replaces

issue 1; Feb 03

The purpose of this document is to provide a methodology to demonstrate compatibility of trains with HVI track circuits on the ac and dc railways on Network Rail controlled infrastructure.

Price: D

RT/E/C/50008

Methodology for the Demonstration of Compatibility with

Replaces

TI 21 Track Circuits Issue 1; Feb 03

The purpose of this procedure is to provide a method for calculating the safe permissible maximum levels of electrical interference that may be generated by electric trains designed to be used on tracks employing TI 21 track circuits. The procedure lists all of the infrastructure aspects to be taken into account, characteristics of the TI 21 track circuits and possible failure modes. Worked examples are given for calculating maximum permissible levels of electrical interference due to traction current, and axle-to-axle voltages.

Price: D

RT/E/C/50009

Methodology for the Demonstration of Compatibility with FA2600 Track Circuits on the DC Railway Issue 1; Feb 03

Replaces

The purpose of this document is to provide a methodology to demonstrate compatibility with FS2600 track circuits on Network Rail 750Vdc electrified railway.

Price: D

RT/E/C/50018

Methodology for the Determination of Interaction with Neighbouring Railways Replaces

Issue 1; Feb 03

The purpose of this code of practice is to provide a methodology to demonstrate compatibility of traction and rolling stock operating on Network Rail electrified lines with the infrastructure of neighbouring railways & vice versa.

Price: D

RT/E/G/00013

Guidance For Consideration of TPWS During Railway Engineering Activities

Replaces

issue 1, Juli 02

This guidance note gives advice to those engaged in various activities on the treatment of TPWS and the precautions they should take in respect of TPWS.

Price: B

RT/E/G/00028

General Guidelines on Train Protection and the Provision of Signalling

Replaces

Issue 1; Dec 03

These guidelines form a detailed set of methodologies to cover this concept. The development of a significant number of signalling schemes are presently at that critical position, where much signalling would be built without these provisions, unless they are adopted for projects being developed and designed now. These principles are already being applied to the west coast main line upgrade and speed enhancement projects.

Price: E

Special Inspection Notices

NR/SIN/126	Risk Based Campaign for the Installation of Tubular	Compliance	Replaces
	Stretcher Bars Issue 4; Sep 17	30/04/18	NR/SIN/126 lss 3; Jul 17

This SIN covers the installation of the new tubular stretcher bar in existing switches as part of a programme to reduce risk.

Price: D

NR/SIN/161 Permanent Speed Restrictions Fitted with TPWS Compliance Issue 1; Feb 17 Compliance 20/02/18 Replaces New at Issue 103

The purpose of this Special Inspection Notice (SIN) is to identify and assess the effectiveness of infrastructure controls provided to manage the risk of overspeed at Permanent Speed Restrictions.

Price: B Includes Excel Content

NR/SIN/162 Inspection of Dorman Classic and CLS LITE LED Signals | Compliance | Succession | Suc

The purpose of this Special Inspection Notice (SIN) is to inspect E-clips and vertical tilt adjustment clamp assemblies to inspect/replace missing E-clips on Unipart Dorman Classic LED and CLS LITE Signals and to rectify any issues arising from the inspection.

Price: C

NR/SIN/169 VT1 Type Relays Inspection Issue 2; Jan 19 Compliance Replaces
30/06/20 NR/SIN/169 Iss 1; Jan 18

The purpose of this Special Inspection Notice (SIN) is to:

- inspect the vane front-stop assemblies of all VT1 style relays;
- · inspect all the slipper stop and vane stop-plates;
- locate all the Westalite stabiliser unit manufactured by NRS;
- replace any relays deemed to be defective.

Price: D

NR/SIN/181 Signal Overrun Risk Assessment - Gap Analysis Compliance Replaces

Issue 1; July 18 25/09/18 New at Issue 109

This Special Inspection Notice (SIN) has been issued to identify the number of plain line signals requiring steady state Signalling Overrun Risk Assessment (SORA) and the type of assessment required.

Price: C Includes Excel Content

4.21 SYSTEM ENGINEERING

4.21.1 Engineering Programme Management

AMG/EBM

Level 1 / 2 / 3

4.21 SYSTEM ENGINEERING

4.21.1 Engineering Programme Management

Level 1

NR/L1/AMG/1010 Policy on Working Safely in the Vicinity of Buried Services Compliance Issue 1; Dec 08 Replaces New at issue 70

To set out Network Rail's policy and related implementation arrangements for employees and contractors to be able to work safely in the vicinity of buried services.

Price: B

Level 2

 NR/L2/AMG/1020
 Buried Services Data Provision Issue 1; Dec 08
 Compliance 01/03/09
 Replaces NR/L2/AMG/028 Iss 4; Jun 08 NR/L3/AMG/00114

This standard defines a consistent method for obtaining buried services search information before work is started on site.

Price: D

NR/L2/AMG/1030 Working Safely in the Vicinity of Buried Services Compliance Issue 1; Dec 08 Compliance 01/03/09 See below

Replaces: NR/SP/BUS/011, NR/L3/INI/CP024, NR/L3/INI/CP0026, NR/L3/MTC/SE0113

This standard identifies the process for a consistent method of planning a safe system of work and how to work safely with these assets when on site.

Price: E

NR/L2/AMG/1040 Buried Services Data Feedback Issue 1; Dec 08 Compliance 8 Replaces 01/03/09 New at issue 70

This standard identifies the process for the supply of as-built buried services drawings/plans following completion of ground disturbance work on Network Rail infrastructure.

Price: C

NR/L2/AMG/02106

The Provision of Track Category and Traffic Data - Procedure
(Formerly – Management of the Effects of Changing Traffic Flows on Maintenance) Issue 4; Jun 08

Compliance 26/08/08
NR/L2/BUS/02106
Iss 3; Dec 07

This document defines the process for identifying, evaluating and providing information about track category, planned traffic flows and short-term changes to traffic. This enables informed decisions to be made about asset stewardship, inspection, maintenance and renewal.

Price: D (Contains NR/BS/LI/305)

NR/L2/HAM/02201 Management of Risk Arising from Deferred Renewals
Issue 5; Jun 16 Compliance Replaces
03/09/16 NR/L2/HAM/02201 Iss 4; Mar 12

This standard sets out the process to mitigate the risks arising from a re-scheduled prioritised renewal or an incomplete delivery of the scope of a renewal.

Price: B

Level 3

NR/L3/AMG/02107 Provision of Track Category and Traffic Data - Work Instruction Issue 3; Jun 08 Compliance 01/12/07 Replaces NR/L3/BUS/02107 Iss 2; Dec 07

This standard defines the process for identifying, evaluating and providing information about track category, planned traffic flows and short-term changes to traffic. This enables informed decisions to be made about asset stewardship, inspection, maintenance and renewal.

Price: D

4.21.3 Railway System Engineering

Level 2

NR/L2/RSE/0005 Product Design for Reliability Issue 4; Mar 20 Compliance Replaces 07/03/20 NR/L2/RSE/0005 Iss 3; Mar 19

This business process integrates proven tools and methodologies into a supplier's existing design processes to create documented, traceable, controlled evidence of reliability, availability and maintainability. It helps enable compliance with BS EN 50126 before product acceptance (PA) is granted by Network Rail and addresses train delay risk resulting from asset reliability.

Price: F

NR/L2/RSE/070	Engineering Verification Issue 2; Dec 11	Compliance	Replaces
		03/03/12	NR/L3/EBM/070 Iss 1
			NR/L3/EBM/071 Iss 1

Engineering Verification is a part of Network Rail's assurance process for confirming that infrastructure assets are fit for purpose.

Price: D

NR/L2/RSE/100	Network Rail Assurance Panel Processes Issue 5; Jun 19	Compliance	Replaces
		07/09/19	NR/L2/RSE/100 Iss 4; Dec 17

Network Rail Assurance Panel (NRAP) governs a number of Network Rail processes on behalf of Network Rail's Executive through the STE Business Performance Management Group (STE BPMG).

These processes help Network Rail comply with its statutory responsibilities and Health and Safety Management System when a change is introduced that could change the risk profile of Network Rail Infrastructure.

This module sets out how NRAP carries out these responsibilities and delegates authority to bodies and individuals within Network Rail.

Price: C Standard only; Complete, F See below for details of modules and individual pricing

NR/L2/RSE/100/	Module	Issue	Issue Date	Price
01	Network Rail Assurance Panel	2	Dec 2015	С
02	Application of the Common Safety Method for Risk Evaluation and Assessment	3	Dec 2015	E
03	The Application of the Interoperability Regulations for Insfrastructure Projects	2	Dec 2015	D
04	Introduction of New or Modified Vehicles	2	Dec 2015	В
05	Product Acceptance and Change to Network Rail Operational Infrastructure	3	Dec 2017	D
07	System Review Panels	3	Jun 2019	С

NR/L2/RSE/30041	Electromagnetic Compatibility (EMC) Assurance Process	Compliance	Replaces
	Issue 2: Jun 12	01/09/12	NR/L2/RSE/30041 Iss 1: Sep 08

This standard specifies how Network Rail manages the risks of asset failure associated with known uncontrolled electromagnetic phenomena. It supports the Network Rail policy requirements as specified in NR/L1/RSE/30040, Electromagnetic Compatibility (EMC) Strategy for Network Rail, and its legal obligations under the EMC Regulations (2006).

Price: D

Company Standards

NR/CS/TEL/30101 Telecoms Assurance and Compliance Issue 1; Feb 06

Replaces

This company standard sets out the process which Network Rail shall use to ensure compliance of telecoms assets with regulations and the requirements of the service and that staff working on the assets are competent to do so.

Price: C

Specifications

NR/SP/TEL/30024 Fault Priority and Response Times for Operational Telecommunications Services Issue 4; Dec 06 Compliance 03/03/07 RT/E/S/30024 Iss 3; Jun 05

This document defines the fault priority and associated response and target corrective action times which shall be applied as a minimum requirement for Operational Telecommunications Services.

Price: B

NR/SP/TEL/30032 Positioning and Labelling of Lineside Telephones Issue 3; Apr 06

Replaces

RT/E/S/30032 Iss 2; Aug 03

This specification defines how the requirements of the Railway Group Standard GE/RT8048 issue 1 - Positioning and Labelling of Lineside Telephones, are to be applied to Network Rail controlled infrastructure. It revises the emergency issue of RT/E/S/30032 to include retrospective actions to bring the position of telephones installed since April 02 into compliance and to bring the labelling of all telephones irrespective of age up to date

Price: C

NR/SP/TEL/30035 Telecoms Network Terminating Points Issue 2; Dec 05

Replaces

RT/E/S/30035 Iss 1; Jun 03

This specification defines the boundaries between different parts of the telecoms network. It sets out a clear demarcation of maintenance responsibilities. In particular, it provides clear direction when failures arise as to what extent a contractor needs to investigate to establish whether their equipment is working normally.

Price: D

NR/SP/TEL/50016

Methodology for the Demonstration of Compatibility with Telecoms Systems

Replaces

NR/GN/TEL/50016 Iss 2; Dec 05

The purpose of this document is to provide a methodology to demonstrate electro-magnetic compatibility with operational telecommunications equipment and systems on the ac and dc electrified railway on Network Rail controlled infrastructure.

Price: D

RT/E/S/11189

Testing Telephones at Level Crossings Issue 3; Jun 05

Replaces

RT/E/S/11189 Iss 2; Aug 01

This instruction details the tests and inspection required for the commissioning of new and altered level crossing installations equipped with a level crossing telephone system.

Price: C

Product Specifications

NR/PS/TEL/00014 Telecommunications Optical Fibre Cable Issue 4; Apr 06

Replaces

RT/E/PS/00014 Iss 3; Jun 03

This document is for use in procuring polyethylene sheathed ZHLS sheathed optical fibre trunk telecommunications cables.

Price: D

NR/PS/TEL/00015

Unit Twin Copper Telecommunications Cable Issue 3; Apr 06

Replaces

RT/E/PS/00015 Iss 2; Jun 03

This document is for use in procurement contracts for polyethylene sheathed and ZHLS sheathed external copper telecommunications cables.

Price: D

NR/PS/TEL/00025

Synchronous Digital Hierarchy Multiplexing Equipment Issue 2; Apr 06

Replaces

RT/E/PS/00025 Iss 1; Feb 02

This product specification states the minimum requirements for synchronous digital hierarchy multiplexing equipment forming part of telecommunications systems providing services for operational railway and business applications.

Price: C

Prod Specs

NR/PS/TEL/00026 Primary PCM Multiplex Equipment Issue 2; Apr 06 Replaces

RT/F/PS/00026 Iss 1: Feb 02

This product specification states the minimum requirements for primary PCM multiplex equipment forming part of telecommunications systems providing services for operational railway and business applications.

Price: C

NR/PS/TEL/00027 Digital Subscriber Line Transmission Equipment Issue 2; Apr 06

Replaces

RT/E/PS/00027 Iss 1; Feb 02

This product specification states the minimum requirements for digital subscriber line transmission equipment forming part of telecommunications systems providing services for operational railway and business applications.

NR/PS/TEL/00028 Controlled Climate Trackside Housing for Telecommunications Equipment

RT/E/PS/00028 Iss 1; Feb 02

This Product Specification states the minimum requirements for Controlled Climate Trackside Housings for Telecommunications Equipment supporting operational railway and business services.

Price: C

NR/PS/TEL/30107 Telecoms Lineside Copper Cable Enclosures Issue 1; Jun 06 Replaces

To specify the core requirements for non-climate controlled, non power fed lineside telecom copper cable enclosures. The primary function of these enclosures is to accommodate copper cable terminations, and as such the enclosures may be in the form of cabinets or small distribution boxes mounted on their associated posts.

Price: D

NR/PS/TEL/31102 Screening Conductor for the Immunisation of Telecommunications Cables Replaces

Issue 1: Dec 06

Issue 2; Apr 06

A product specification which shall be used when procuring a screening conductor for the immunisation of telecommunications cables on Network Rail infrastructure.

Price: D

NR/L1/TEL/30029 Telecoms Installation Issue 4; Mar 10 Compliance 06/03/10

Replaces

NR/L1/TEL/30029 Iss 3; Aug 08

This company standard details the process which shall be used for the installation of telecoms assets on Network Rail infrastructure.

Price: B

NR/L1/TEL/30092 **Telecoms Testing and Commissioning Procedure** Compliance

Replaces

Issue 4; Dec 16

04/03/17

NR/L1/TEL/30092 Iss 3; Mar 10

The purpose of the standard is to detail the procedure for testing and commissioning of telecoms equipment and systems installed on Network Rail controlled infrastructure

The testing and commissioning activity is essential for validating and verifying the design meets the requirements.

Price: C

NR/L1/TEL/30099

Telecoms Asset Management Issue 4; Mar 10

This standard sets out the process which Network Rail shall use to manage its telecoms assets.

Compliance 06/03/10

Price: C

NR/L1/TEL/30100

Telecoms Design Issue 3; Mar 10

Compliance

Replaces

06/03/10

NR/L1/TEL/30100 Iss 2; Aug 08

NR/L1/TEL/30099 Iss 3; Aug 08

This company standard details the procedure for the design of telecoms equipment and systems on Network Rail controlled infrastructure. It also details the procedure for the management, control and safety requirements of the design process.

Price: D

NR/L1/TEL/30102 Network Rail Asset Management Policy – Telecommunications Compliance Replaces
Engineering Issue 1; Sep 09 05/09/09 New at Issue 73

The purpose of this document is to set the principles of how Telecommunications Assets are to be managed through their life-cycle to meet the defined output requirements of each Route.

Price: C

Level 2

NR/L2/TEL/00013 Specification for Cable Troughing Issue 4; Mar 16 Compliance 04/06/16 Replaces NR/L2/TEL/00013 Iss 3; Mar 10

This document is to provide a performance specification for cable troughing products. The specification recognises that apart from the traditional reinforced concrete troughing, troughing can be made from a wide range of materials.

Price: D

NR/L2/TEL/013 Competence in Telecommunications Engineering
Issue 3; Mar 20 Compliance Replaces
06/06/20 NR/L2/CTM/013 Iss 2; Sep 10

This document sets out the minimum requirements for the training and competency assessment of individuals who undertake telecoms engineering activities on Network Rail managed infrastructure to confirm that individuals who undertake telecoms engineering work are competent and have the individual role profile to perform the work safely and correctly.

Price: C

 NR/L2/TEL/30002
 Operational Concentrator System (OCS) Issue 5; Mar 20
 Compliance 06/06/20
 Replaces NR/SP/TEL/30002 Iss 4; Apr 06 NR/SP/TEL/30031 Iss 2; Apr 06

This document defines the minimum technical requirements for new Operational Internet Protocol Concentrator System (OCS) concentrators using IP technology. These systems are used in Network Rail to facilitate communications and mitigate the risk of communications being directed to the incorrect person.

Price: D

NR/L2/TEL/30003 Immunity Test Requirements for Lineside Communications Systems Issue 4; Dec 16 Compliance 04/03/17 Replaces NR/L2/TEL/30003 Iss 3; Jun 09

Network Rail's overhead AC electrification infrastructure can induce interference into lineside copper telecommunications cables. This process provides the methodology to test telecommunications equipment and systems for performance suitability when connected to these copper cables with induced interference.

Price: D

NR/L2/TEL/30022 Engineering Assurance Arrangements for Communications Engineering Schemes and Services Issue 7; Jun 11 Compliance NR/L2/TEL/30022 Iss 6; Mar 10

To define procedures for the technical acceptance requirements for changes to the infrastructure to telecommunications schemes and services.

Price: C

NR/L2/TEL/30025 Standby Power Supply Requirements for Telecommunications Equipment Issue 5; Dec 17 Compliance 03/03/18 Replaces NR/L2/TEL/30025 Iss 4; Sep 09

This specification sets out requirements for the provision of a standby power supply to enable Network Rail owned operational telecommunications equipment to continue to operate for a given period after the loss of the normal or primary power supply source.

Price: C

NR/L2/TEL/30028 Installation of Operational Telecommunications Equipment Issue 3; Mar 10 Compliance Replaces NR/SP/TEL/30028 Iss 2; Oct 05

This specification in support of NR/L1/TEL/30029 sets out the minimum requirements for the management of installation of Operational Telecommunications equipment on Network Rail Infrastructure. These requirements are based on Railway Group Standard GK/RT0208.

Price: C

NR/L2/TEL/30033 Inspection and Surveillance of Telecommunications Engineering Activities Issue 7; Mar 10 Compliance 06/03/10 Replaces NR/L2/TEL/30033 Iss 6; Jun 08

This specification is intended to verify that maintenance contractors are effective in the application of group and company standards and have a suitable understanding of the maintenance requirements

TEL Level 2

NR/L2/TEL/30034 Radio Mast Lightning Protection and Earthing Systems
Susue 4: Mar 10 Compliance Replaces
NR/L2/TEL/30034 Iss 3: Aug 08

This standard details the design requirements for a lightning protection and earthing system (LP&ES) for permanent radio mast or tower structures located on Network Rail land, property or TOC leased land to minimise the risk to personnel and equipment.

Price: D

NR/L2/TEL/30036 Booster Transformer Outages: Managing the Consequences for Telecommunication Systems Issue 4; Aug 08 Compliance 26/08/08 Replaces NR/SP/TEL/30036 Iss 3; Apr 06

This specification details the actions to be taken during a booster transformer outage to protect staff from the possibility of receiving an electric shock from contact with telecoms cables or circuits connected to them.

Price: C

NR/L2/TEL/30066 Signalling and Telecommunications Telecoms Clearance for Fixed Transmitters Issue 7; Mar 10 Compliance 06/03/10 Replaces NR/L2/TEL/30066 Iss 6; Aug 08

The purpose of this procedure is to detail the telecoms clearance process to reduce the risk of interference from fixed transmitters to as low as reasonably practicable (ALARP).

Price: D

NR/L2/TEL/30067 The Transmission of Safety Related Information Issue 2; Dec 11 Compliance Replaces
03/03/12 NR/L2/TEL/30067 Iss 1; Jun 11

This standard specifies control measures to reduce risks associated with the transmission of Safety Related Information across Network Rail Communications Infrastructure and independently owned infrastructure so far as is reasonably practicable (SFAIRP).

Price: B

NR/L2/TEL/30069 Specification for the Inspection and Minor Maintenance of Lineside S&T Cable Routes Issue 2; Mar 09 Compliance 05/09/09 Replaces NR/WI/TEL/30069 Iss 1; Jun 06

This telecoms maintenance instruction defines the inspection and minor maintenance requirements for S&T lineside cable routes so that they can be kept in good order to suitably protect the cables within.

Price: C

NR/L2/TEL/30070 Specification for the Maintenance of Telecoms Copper Cables | Compliance | September 1997 | September 2017 |

This telecoms maintenance instruction defines the maintenance requirements for copper cables in use on Network Rail infrastructure

Price: C

NR/L2/TEL/30072 Specification for the Maintenance of DOO(P) CCTV, Guard-Assisted CCTV and DOO Mirror Systems Issue 3; Dec 12 Compliance 02/03/13 Replaces NR/L2/TEL/30072 Iss 2; Mar 09

This standard defines the maintenance requirements for DOO CCTV(Driver Only Operated Closed Circuit television) guard-assisted and DOO mirror systems used on Network Rail infrastructure.

Price: C

NR/L2/TEL/30075 Specification for the Maintenance of Electro-mechanical Compliance Office Off

This instruction defines the maintenance requirements for electro-mechanical concentrators used by Network Rail.

Price: D

NR/L2/TEL/30078 Specification for the Maintenance of Network Control Processor Systems Issue 2; Mar 09 Compliance 05/09/09 Replaces NR/WI/TEL/30078 Iss 1; Jun 06

This instruction defines the maintenance requirements for Network control processor systems in use on Network Rail infrastructure.

Price: B

NR/L2/TEL/30080 Specification for the Maintenance of Whiteley PETS Compliance | September 1997 | September 2014 | September 2

The purpose of maintaining and testing Whiteley public emergency telephone system (PETS) is to decrease the incidence of failures through deterioration and to identify potential failures before they become service affecting.

TEL Level 2

NR/L2/TEL/30083	Specification for the Maintenance of Telephone Instruments in	Compliance	Replaces
	Operational Buildings Issue 2; Mar 09	05/09/09	NR/WI/TEL/30083 lss 1; Jun 06

This telecoms maintenance instruction defines the maintenance and functional testing that Network Rail require for their telephones used in operational buildings.

Price: C

NR/L2/TEL/30084 Specification for the Maintenance of Lineside Telephones and Tail Cables Issue 3; Jun 14 Compliance 06/09/14 Replaces NR/WI/TEL/30084 Iss 2; Mar 09

The purpose of maintaining and testing lineside telecom services is to decrease the incidence of failures through deterioration and to identify potential failures before they become service affecting.

Price: D

NR/L2/TEL/30085 Specification for the Maintenance of Electronic PABX Compliance Concentrators Issue 2; Mar 09 Compliance NR/WI/TEL/30085 Iss 1; Jun 06

This instruction defines the maintenance requirements for Electronic PABX concentrators used by Network Rail.

Price: D

NR/L2/TEL/30086 Specification for the Maintenance of Telecoms Digital Transmission Systems Issue 3; Dec 12 Compliance 02/03/13 Replaces NR/L2/TEL/30086 Iss 2; Mar 09

This telecoms maintenance instruction defines the maintenance requirements form telecoms digital transmission systems in use on Network Rail infrastructure.

Price: C

NR/L2/TEL/30087 Specification for the Maintenance of UHF Spot Scheme and Marine Radio Systems Issue 2; Mar 09 Compliance 05/09/09 Replaces NR/WI/TEL/30087 Iss 1; Jun 06

This instruction defines the maintenance requirements for UHF spot and marine radio system in use on Network Rail infrastructure.

Price: C

NR/L2/TEL/30094 Installation of Telecommunications Equipment and Systems
Issue 2; Mar 10 Compliance 06/03/10 Replaces
NR/SP/TEL/30094 Iss 1; Jun 06

This specification, in support of Company Standard NR/L1/TEL/30029 - Telecoms Installation, details the minimum acceptable requirements for the installation of Telecommunications equipment on Network Rail infrastructure through the use of associated business process documents.

Price: B

NR/L2/TEL/30095 Specification for the Maintenance of Radio Electronic Token Block Telecoms Equipment Issue 2; Mar 09 Compliance 05/09/09 Replaces NR/WI/TEL/30095 Iss 1; Jun 06

This instruction defines the telecoms maintenance requirements for Radio Electronic Token Block in use on Network Rail infrastructure.

Price: C

NR/L2/TEL/30097 Specification for the Maintenance of Lineside Plug Points Compliance and Tunnel Emergency Communication Systems (Pinch Wires) Issue 2; Mar 09 Compliance 05/09/09 NR/WI/TEL/30097 Iss 1; Jun 06

This telecoms maintenance instruction defines the maintenance and functional testing that Network Rail requires for their lineside telephone plug points and tunnel emergency communications systems (excludes Severn Tunnel installations).

Price: C

NR/L2/TEL/30098 Testing and Commissioning of Telecommunications Compliance Replaces
Equipment and Systems Issue 2; Aug 08 26/08/08 NR/SP/TEL/30098
Iss 1: Feb 06

This specification, in support of Company Standard NR/CS/TEL/30092 Telecommunication Testing and Commissioning Procedure, expands upon the requirements for the testing and commissioning of telecoms assets on Network Rail controlled infrastructure.

Price: D

This specification mandates the use of Fixed Telecoms Network design criteria for projects supplying telecoms cables and transmission equipment for use as Network Rail infrastructure

TEL Level 2

NR/L2/TEL/30109 Maintenance of Plasma Displays (SISS) Compliance Replaces

Issue 2; Jun 10 05/06/10 NR/WI/TEL/30109 Iss 1; Aug 06

This instruction defines the requirements for an inspection regime by the telecoms maintainers of Plasma screen displays used by Network Rail and/or the SFO. The purpose of undertaking maintenance is to ensure that plasma screen displays where used as part of a passenger information display is functional and to identify defects before they become service effecting.

Price: B

NR/L2/TEL/30110 Specification for the Maintenance of CCTV Cameras
Issue 2; Mar 09 Compliance 05/09/09 Replaces
NR/WI/TEL/30110 Iss 1; Aug 06

This instruction defines the requirements for an inspection regime by the telecoms maintainers of CCTV cameras used by Network Rail and/or the SFO.

Price: B

NR/L2/TEL/30111 Specification for the Maintenance of CCTV Monitoring Equipment Issue 2; Mar 09 Compliance 05/09/09 Replaces NR/WI/TEL/30111 Iss 1; Aug 06

This instruction defines the requirements for an inspection regime by the telecoms maintainers of CCTV monitoring equipment used by Network Rail and/or the SFO.

Price: B

NR/L2/TEL/30112 Specification for the Maintenance of Customer Information System Monitors Issue 2; Mar 09 Compliance 05/09/09 Replaces NR/WI/TEL/30112 Iss 1; Aug 06

This instruction defines the requirements for an inspection regime by the telecoms maintainers of customer information system monitors used by Network Rail and/or the SFO.

Price: B

NR/L2/TEL/30113 Specification for the Maintenance of Clocks Issue 2; Mar 09 Compliance 05/09/09 Replaces NR/WI/TEL/30113 Iss 1; Aug 06

This instruction defines the requirements for an inspection regime by the telecoms maintainers of clocks used by Network Rail and/or the SFO.

Price: B

NR/L2/TEL/30114 Specification for the Maintenance of CIS Computers
| Issue 2; Mar 09 | Specification for the Maintenance of CIS Computers | Compliance | Replaces | NR/WI/TEL/30114 Iss 1; Aug 06 | NR/WI/TEL/30114 Iss 1; Aug

This instruction defines the requirements for an inspection regime by the telecoms maintainers of customer information system computers used by Network Rail and/or the SFO.

Price: B

NR/L2/TEL/30115 Specification for the Maintenance of CCTV Video Recorders lsue 2; Mar 09 Compliance 05/09/09 Replaces NR/WI/TEL/30115 lss 1; Aug 06

This instruction defines the requirements for an inspection regime by the telecoms maintainers of CCTV video recorders used by Network Rail and/or the SFO.

Price: B

NR/L2/TEL/30117 Specification for the Maintenance of Help Points Compliance Replaces
| Issue 2; Mar 09 | 05/09/09 | NR/WI/TEL/30117 Iss 1; Aug 06

This instruction defines the requirements for an inspection regime by the telecoms maintainers of help points used by Network Rail and/or the SFO.

Price: B

NR/L2/TEL/30118 Specification for the Maintenance of LCD/LED Displays Compliance Issue 2; Mar 09 Specification for the Maintenance of LCD/LED Displays O5/09/09 NR/WI/TEL/30118 Iss 1; Aug 06

This instruction defines the requirements for an inspection regime by the telecoms maintainers of LCD/LED displays used by Network Rail and/or the SFO.

Price: B

NR/L2/TEL/30119 Specification for the Maintenance of Public Address PCs Issue 2; Mar 09 Compliance 05/09/09 NR/WI/TEL/30119 Iss 1; Aug 06

This instruction defines the requirements for an inspection regime by the telecoms maintainers of public address PC's used by Network Rail and/or the SFO.

TEL Level 2

Systems Issue 2; Mar 09 05/09/09 NR/WI/TEL/30120 Iss 1; Aug 06

This instruction defines the requirements for an inspection regime by the telecoms maintainers of public address systems used by Network Rail and/or the SFO.

Price: B

NR/L2/TEL/30121 Specification for the Maintenance of Recorded Announcement Equipment Issue 2; Mar 09 Compliance 05/09/09 Replaces NR/WI/TEL/30121 Iss 1; Aug 06

This instruction defines the requirements for an inspection regime by the telecoms maintainers of recorded announcement equipment used by Network Rail and/or the SFO.

Price: E

NR/L2/TEL/30122 Specification for the Maintenance of Electronic PABX Compliance Switches Issue 2; Mar 09 Compliance 05/09/09 NR/WI/TEL/30122 Iss 1; Aug 06

The purpose of maintaining PABX switches is to decrease the incidence of failures through deterioration and to identify potential failures before they become service affecting.

Price: B

NR/L2/TEL/30124 Specification for the Maintenance of GSM-R Radio BTS, BSC, Compliance TCU, Repeater & IVRS Equipment Issue 2; Dec 12 O2/03/13 Replaces NR/L2/TEL/30124 Iss 1; Mar 09

The purpose of maintaining and testing these radio systems is to decrease the incidence of failures through deterioration and to identify potential failures before they become service affecting.

Price: C (Contains NR/BS/LI/314 (Expired))

NR/L2/TEL/30125 Communications with Electrical Control Rooms - ETD
Network Testing Specification Issue 1; Mar 09

Compliance Replaces
05/09/09
New at Issue 71

This document defines the requirements for the functional testing of the 17x short code dialling service provided on the railway voice communications system either by Network Rail's own operational switches or those provided to Network Rail under contractual agreements by third parties.

Price: B

NR/L2/TEL/30126 Specification for the Maintenance of Analogue Transmission Systems Issue 1; Mar 10 Compliance 06/03/10 Replaces New at Issue 75

This telecoms maintenance instruction defines the maintenance requirements for Telecoms Analogue Transmission systems in use on Network Rail infrastructure.

Price: B

NR/L2/TEL/30127 GSM-R Air Interface Functionality, Availability Management and Compliance Validation Issue 4; Jun 18 Compliance Validation Issue 4; Jun 18 Replaces NR/L2/TEL/30127 Iss 3; Mar 10

This specification defines how the technical and operational functionality of the Global System for Mobile Communications (Rail) (GSM-R) system air interface will be assured throughout its operational life.

Price: C

NR/L2/TEL/30130 Electronic Visual Customer Information Systems Compliance Issue 3; Sep 09 02/11/09 NR/L2/TEL/30130 Iss 2; Aug 08

This standard sets out the minimum requirements that shall be met by electronic visual customer information systems installed on stations. These minimum standards have been defined to meet statutory requirements and to ensure that there is some consistency between installations undertaken in different locations and by different contractors/suppliers.

Price: D

NR/L2/TEL/30132 Asset Management of Station Information and Surveillance Systems (SISS) Issue 1; Jun 11 Compliance 03/09/11 Replaces New at Issue 80

The purpose of this standard is to define the process to be undertaken when a change is made to any part of the 'Station Information Security Systems' (SISS) owned by Network Rail on any Franchised or managed station.

Price: C

TEL Level 2

NR/L2/TEL/30134 Design and Installation Requirements for Public Compliance Replaces

Announcement, Voice Alarm and Long Line Public 05/12/09 NR/L2/TEL/30134 lss 1; Dec 07

Announcement Systems Issue 2; Sep 09

This standard details the requirements for public announcement, voice alarm and long line public announcement systems on Network Rail infrastructure.

Price: D

NR/L2/TEL/30135 Video Surveillance Systems (CCTV) Issue 4; Dec 19 Compliance Replaces

07/03/2020 NR/L2/TEL/30135 Iss 3; Mar 10

NR/GN/TEL/50017 Iss 1; Aug 06

This standard provides a minimum performance level for high quality Video Surveillance Systems (VSS) to improve passenger safety, station operation and to combat crime, terrorism and disorder.

Price: D

NR/L2/TEL/30136 Testing Requirements - Security CCTV Issue 1; Jun 09 Compliance Replaces New at Issue 72

This Standard, in support of NR/L2/TEL/30098 – Testing and Commissioning of Telecommunications Equipment and Systems, details the tests that are required to be carried out on a Security CCTV installation that falls under the scope of NR/L1/TEL/30092, Telecommunication Testing and Commissioning Procedure.

Price: C

NR/L2/TEL/30141 Tunnel Emergency Communication Wire Product Compliance Specification Issue 1; Jun 10 Compliance New at Issue 76

This document details the parameters which Tunnel Emergency Communication wires shall be assessed to demonstrate their suitability to be used on Network Rail's infrastructure.

Price: B

NR/L2/TEL/30143 Line Side Telephones Product Specification Issue 1; Jun 10 Compliance Replaces
04/09/10 New at Issue 76

Provides a reference for line side telephone product specification proposed for operational communications.

Price: C

NR/L2/TEL/30146 Product Specification for UMTS, GSM and GSM-R Modems | Compliance | September | Septem

Provides requirements and guidance for the selection of a UMTS/GSM/GSM-R modem capable of transmitting speech and/or data to a defined control point via the public UMTS/GSM/GPRS networks, or via Network Rail's GSM-R network.

Price: B

NR/L2/TEL/30147 Product Specification for Wireless Connectivity Solutions
| Issue 1; Sep 10 | O4/09/10 | New at Issue 77 | Sep 10 | O4/09/10 |

Provides requirements and guidance for the selection of wireless devices exempt of product acceptance requirements.

Price: B

NR/L2/TEL/30151 Design and Installation of Station Cabling Issue 1; Dec 10 Compliance 05/03/11 Replaces New at Issue 78

The purpose of this standard is to promote better cabling standards on stations. Its aims are to deploy best practice, to encourage standardisation, to promote fitness for purpose and longevity, to provide for future needs and to produce visually pleasing station cabling. Through this standard, Network Rail as the Infrastructure Manager or Landlord sets out the telecom cabling requirements for all stations owned by Network Rail, including franchised stations.

Price: C

NR/L2/TEL/30156 Functional Requirements for Safety Related Communications Compliance Equipment for On Track Plant Working Issue 1; Dec 11 03/03/12 New at Issue 82

Provides technical requirements and guidance for the selection of a full duplex voice communication system to allow conference style communication, which can be utilised during On Track Plant (OTP) activities, such as Tandem Lifting. There is a requirement for such a system during safety critical OTP operations where constant communication between machinery & its operators are essential.

The specification must be used as a part of wider suite of documentation describing the equipment and processes forming a safe system of work.

TEL Level 2

NR/L2/TEL/30160 Specification for Optical Fibre Network Design Compliance Replaces

Issue 2: Mar 17 03/09/11 NR/L2/TEL/30160 Iss 1: Jun 11

The purpose of this standard is to set out the principles and considerations to be taken into account for additions to, or modifications of, Network Rail's optical fibre infrastructure with the objectives of maximise its potential capacity and applying a consistent approach that will perpetuate reliability, availability and maintainability.

Price: D

NR/L2/TEL/30161 Supply of Optical Fibre Patchcord and Pigtail Assemblies Compliance Supply of Optical Fibre Patchcord and Pigtail Assemblies 03/09/11 New at Issue 80

This standard sets out the technical requirements that optical patchcords and pigtails procured for use in Network Rail's optical fibre telecommunications network shall meet.

Price: D

NR/L2/TEL/30175 Ethernet Services Commissioning Tests Issue 1; Mar 20 Compliance Replaces
06/06/20 New at Issue 115

This document details the tests which enable Ethernet transport circuits and Ethernet services on Network Rail's packet-based transmission networks to be commissioned uniformly and provide assurance that the services are fit for handover to operations.

Price: D

NR/L2/TEL/30182 Specification for Secure Configuration and Management of Network Rail Telecom Internet Protocol (IP) Networks, Systems and Devices Issue 2; Mar 19

Specification for Secure Configuration and Management 01/06/19

NR/L2/TEL/30182 Iss 1; Mar 17

The purpose of this standard is to specify the application of security controls required to protect Network Rail Telecom Internet Protocol (IP) networks in order to manage security risks to IP networks, network devices and connected systems throughout their operational lifecycle.

Price: C

NR/L2/TEL/30184 Specification for Network Rail Telecoms Systems Compliance Architecture, Technical Design and Test Assurance 02/09/17 New at Issue 104 Issue 1; Jun 17

The purpose of this L2 Specification is to set the necessary standards and controls to be applied to all Systems Architecture, Technical Design and Test Assurance activities required for business capability deployment, capability uplift, changes to current Business Support Systems (BSS), Operations Support Systems (OSS) applications and/or IT infrastructure.

Price: D

NR/L2/TEL/30185 Principles for Operational Telecommunications, Signalling and E&P Sub-Access Internet Protocol Networks | Susue 1; Jun 19 | Compliance | Replaces | 07/09/19 | New at Issue 112

This principles document defines a set of consistent rules for the design of sub-access telecommunication networks to support Operational Railway Systems or Applications allowing:

- · consistent end-to-end architecture and configuration;
- · remotely managed and monitored networks;
- consistent Internet Protocol (IP) address usage and management;
- · consistent products and product life cycles; and
- modelled end-to-end services and infrastructure in a Telecommunications Network Assets tool.

Price: D

NR/L2/TEL/31001 Telecom Maintenance Testing & Fault Investigation Process | Compliance | Replaces | NR/L2/TEL/31001 Iss 3; Dec 09

The purpose of the Telecom Maintenance Testing & Fault Investigation Process handbook (TMT&FIP) is to manage and minimise risks associated with Moving Train / Loss of /miscommunication of voice and data transmission for Safety and Operational Critical Services (e.g. SSI, Axle Counters, SCADA) by making certain the fundamental causes of safety related telecommunications failures are identified and through maintenance testing, equipment is returned to service in a safe and controlled manner and that any replacements are working correctly

Price: F

 NR/L2/TEL/31002
 Maintenance of Telecommunications Equipment
 Compliance
 Replaces

 Issue 5; Jun 18
 01/09/18
 NR/L1/TEL/30093 Iss 3; Mar 10, NR/L2/TEL/31002 Iss 4; Mar 10

This specification sets out the maintenance and management responsibilities for persons engaged in the maintenance of telecommunication equipment used by Network Rail.

Price: C

TEL Level 3

NR/L2/TEL/31107 Limits and Test Method of Induced Voltages on Compliance Replaces

Telecommunications Cables due to Electrification Systems 06/03/10 NR/L2/TEL/31107 lss 1; Jun 09

Issue 2: Mar 10

This standard defines the test limits and test methods for induced voltages on copper telecommunications cables due to AC electrification systems in normal and credible failure modes.

Price: D Includes Excel Content

NR/L2/TEL/31108 Specification for B.T. Circuits – Procurement Requirements Issue 3; Mar 10 Compliance 06/03/10 Replaces NR/L2/TEL/31108 Iss 2; Aug 08

This standard defines the requirements to be used when BT circuits are procured by Network Rail for use in signalling, operational

telecommunications or traction electrification control systems.

NR/L2/TEL/31111 Design and Installation Requirements for Driver Only Compliance

Design and Installation Requirements for Driver Only
Operation (Passenger) Systems Issue 3; Jun 11

Compliance
Replaces
NR/L2/TEL/31111 Iss 2; Dec 09

This standard in support of NR/L1/TEL/30100 – Telecoms Design, mandates the requirements for the design of Driver Only Operation (DOO) viewing systems on Network Rail infrastructure when this is the chosen method of train dispatch.

Price: D

Price: D

NR/L2/TEL/31114 Product Specification For Telecoms Jumper Wire Compliance Replaces
| Issue 1; Dec 08 | O1/03/09 | New at Issue 70 | O1/03/09 |

This specification details the requirements for single twisted pair telecommunications jumper wire which is suitable for use on Network Rail's infrastructure.

Price: D

Level 3

NR/L3/TEL/0022 Preventive Maintenance of Operational Telecoms Assets
| Issue 3; Mar 10 | Compliance | NR/L3/MTC/TE0022 | Iss 2; Aug 08 | Compliance | Replaces | NR/L3/MTC/TE0022 | Iss 2; Aug 08 | Compliance | Replaces | NR/L3/MTC/TE0022 | Iss 2; Aug 08 | Compliance | NR/L3/MTC/TE0022 | Iss 2; Aug 08 | Compliance | NR/L3/MTC/TE0022 | Iss 2; Aug 08 | Compliance | NR/L3/MTC/TE0022 | Iss 2; Aug 08 | Compliance | NR/L3/MTC/TE0022 | Iss 2; Aug 08 | Compliance | NR/L3/MTC/TE0022 | Iss 2; Aug 08 | Compliance | NR/L3/MTC/TE0022 | Iss 2; Aug 08 | Compliance | NR/L3/MTC/TE0022 | Iss 2; Aug 08 | Compliance | NR/L3/MTC/TE0022 | Iss 2; Aug 08 | Compliance | NR/L3/MTC/TE0022 | Iss 2; Aug 08 | Compliance | NR/L3/MTC/TE0022 | Iss 2; Aug 08 | Compliance | NR/L3/MTC/TE0022 | Iss 2; Aug 08 | Compliance | NR/L3/MTC/TE0022 | Iss 2; Aug 08 | Compliance | NR/L3/MTC/TE0022 | Iss 2; Aug 08 | Compliance | NR/L3/MTC/TE0022 | Iss 2; Aug 08 | Compliance | NR/L3/MTC/TE0022 | Iss 2; Aug 08 | Compliance | NR/L3/MTC/TE0022 | Iss 2; Aug 08 | Compliance | NR/L3/MTC/TE0022 | Iss 2; Aug 08 | Compliance | NR/L3/MTC/TE0022 | Iss 2; Aug 08 | Compliance | NR/L3/MTC/TE0022 | Iss 2; Aug 08 | Compliance | NR/L3/MTC/TE0022 | Iss 2; Aug 08 | Compliance | NR/L3/MTC/TE0022 | Iss 2; Aug 08 | Compliance | NR/L3/MTC/TE0022 | Iss 2; Aug 08 | Compliance | NR/L3/MTC/TE0022 | Iss 2; Aug 08 | Compliance | NR/L3/MTC/TE0022 | Iss 2; Aug 08 | Compliance | Compliance | NR/L3/MTC/TE0022 | Iss 2; Aug 08 | Compliance | Compli

The purpose of this document is to define the roles and responsibilities in the planning of routine maintenance activities of telecom assets to fit in with the national planning process and timescales. It applies to Network Rail maintenance staff.

Price: C

NR/L3/TEL/0023 Management of SINCS Records for Telecoms Assets Compliance Issue 3; Mar 10 Compliance 26/08/08 NR/L3/MTC/TE0023 Iss 2; Aug 08

The purpose of this procedure is to define the management of the SINCS sign off process for telecoms assets maintained by Network Rail maintenance staff.

Price: C

NR/L3/TEL/0092 Process for the Disconnection and at Risk Process for Telecom Bearer Circuits and Systems
Issue 5; Jun 17

Process for the Disconnection and at Risk Process for 02/09/17

Replaces
02/09/17

NR/L3/TEL/0092 Iss 4; Jun 11

The purpose of this standard is to define the processes to be followed and the requirement to reach a clear understanding when applying for and agreeing the method of temporary handover/ hand-back of Network Rail telecom assets or on any other equipment that can affect operational telecoms equipment that may carry safety critical circuits between NRT and authorised site engineer. Application of the process minimises the risk to the safety of the operational railway and personal injury to staff and customers of the railway.

Price: C

NR/L3/TEL/30005 Working at Height When Accessing Telecoms Assets Compliance Issue 1; Dec 19 Compliance O7/03/2020 Replaces New at Issue 114

This instruction defines the maintenance requirements for optical fibre cables and fibre terminations in use on Network Rail telecoms infrastructure.

Price: C

NR/L3/TEL/30071 Specification for the Maintenance of Telecoms Optical Fibre Compliance Cables Issue 3; Sep 11 Compliance 03/09/11 NR/L2/TEL/30071 Iss 2; Mar 09

The purpose of this standard is to provide a process for safe access and working practices when working on telecom assets where Working at Height Regulations 2005 apply.

TEL Level 3

NR/L3/TEL/30074	Specification for the Maintenance of Telecommunication	Compliance	Replaces
	Earths and Screening Systems Issue 3; Sep 11	03/09/11	NR/L2/TEL/30074 Iss 2; Mar 09

This instruction defines the maintenance requirements for telecoms earths and screening systems in use on Network Rail infrastructure.

Price: B

NR/L3/TEL/30076 The Maintenance of Processor Controlled Concentrators Issue 3; Mar 18 Compliance 02/06/18 Replaces NR/L2/TEL/30076 Iss 2; Mar 09

This instruction directs the maintainer to the requirements for the maintenance of processor controlled concentrators in use within Network Rail. It is intended to maintain the required availability and manage the asset life efficiently; this is intended to mitigate the risk of loss of or miscommunication at level crossings.

Price: C

NR/L3/TEL/30077	Specification for the Maintenance of Cable Distribution	Compliance	Replaces
	Frames and Location Cases Issue 3; Sep 11	03/09/11	NR/L2/TEL/30077 Iss 2; Mar 09

This telecoms maintenance instruction defines the maintenance and inspection requirements for telecommunications cable distribution frames, distribution cases and location cases used for cable terminations in use on Network Rail infrastructure.

Price: C

NR/L3/TEL/30081 Work Instruction for the Maintenance of Telecommunication Power Plant, Batteries, Inverters and Uninterruptible Power Supplies Issue 4; Dec 17 Compliance 03/03/18 Replaces NR/L2/TEL/30081 Iss 3; Jun 14

The purpose of the document is to set out the requirements for maintaining and testing telecoms power plant, inverters, batteries and uninterruptible power supplies in order to decrease the incidence of failures through deterioration and to identify potential failures before they become service affecting.

Price: C

NR/L3/TEL/30082 Work Instruction for the Maintenance of Voice Recorders Compliance | Saue 4; Jun 17 | Saue 4; Jun 18 | Saue 4

The purpose of this standard is to mandate the maintenancerequirements for voice recorders in use on Network Rail telecoms infrastructure.

Price: C

NR/L3/TEL/30088 Radio Structure Inspections and Maintenance of Antenna Sytems and Feeders Issue 5; Dec 19 Compliance 06/06/2020 Replaces NR/L3/TEL/30088 Iss 4; Dec 16

The purpose of this document is to specify a set of maintenance requirements designed to provide assurance to the asset owners that the equipment will achieve its required availability and asset life.

Price: D

NR/L3/TEL/30090 Inspection of Telecoms Equipment Rooms Issue 4; Jun 18 Compliance 01/09/18 Replaces NR/L3/TEL/30090 Iss 3; Sep 11

The purpose of this standard is to mitigate the risks associated with the condition and environment in which Network Rail Telecom (NRT) assets are housed by mandating checks and methods of recording to allow better visibility and rapid rectification.

Price: C

NR/L3/TEL/30105 Installation of Operational Voice Recorders Issue 3; Mar 10 Compliance 06/03/10 Replaces NR/L3/TEL/30105 Iss 2; Aug 08

This work instruction in support of NR/SP/TEL/30094 - "Installation of telecoms equipment and systems", mandates the requirements for the installation of operational voice recorders on Network Rail infrastructure which are used to record operational voice circuits.

Price: C

NR/L3/TEL/30106 Installation of Lineside Telephones Issue 2; Aug 08 Compliance 26/08/08 NR/WI/TEL/30106 Iss 1; Jun 06

This work instruction in support of NR/SP/TE/30094 – "Installation of telecommunications equipment and systems", mandates the installation requirements for the installation of lineside telephones on Network Rail infrastructure.

Price: C

TEL Level 3

NR/L3/TEL/30108 Work Instruction for the Manual Installation of Compliance Replaces
Telecommunications Cables Issue 1; Aug 07 01/10/07

This document sets out the principles to be adopted when installing all types of telecommunications cables by hand pulling techniques or the use of motorised winches.

Price: C

NR/L3/TEL/30123 Communications with Emergency Services - ETD Network Testing Procedure Issue 2; Jun 19 Compliance 07/09/19 Replaces NR/WI/TEL/30123 Iss 1; Dec 06

This instruction defines the requirements for the functional testing of the emergency facilities provided on Network Rail telecoms infrastructure or that provided to Network Rail under contractual agreements. The testing of emergency calls assures connection to the emergency operator can be successfully established and the correct location of calling party is recorded on the emergency operator database.

Price: C

NR/L3/TEL/30133 Asset Condition Assessments for Telecoms Renewals & Compliance Enhancement Planning Issue 2; Jun 18 Compliance 01/09/18 NR/SP/TEL/30133 Iss 1; Apr 07

The purpose of this business process is to define the methodology by which information is to be gathered during asset condition assessment of Telecoms Assets to mitigate the risk associated with management of a large portfolio of assets by considering the asset maintainability, operability, condition, reliability, policy and Route requirements in prioritisation of renewal interventions across the portfolio.

Price: C

NR/L3/TEL/30162 Work Instruction for Jointing, Terminating and Testing Optical Fibre Cables Issue 2; Mar 17 Compliance 03/06/17 Replaces NR/L2/TEL/30162 Iss 1; Jun 11

This standard sets out the specific requirements and parameters for jointing, terminating and site acceptance testing of optical fibre cables that comprise, or connect to, Network Rail's optical fibre infrastructure.

Price: D Includes Excel Content

NR/L3/TEL/30170 Work Instruction for the Maintenance of Public Address Voice Alarm (PAVA) Equipment Issue 2; Sep 19 Compliance NR/L3/TEL/30170 Iss 1; Dec 16

The purpose of this document is to manage the risk arising from the failure of Public Address Voice Alarm (PAVA) equipment by providing a process for a set of periodic tests to assure that the asset is fit for purpose.

Price: C

NR/L3/TEL/30175 Ethernet Services Commissioning Tests Issue 1; Mar 20 Compliance Replaces
06/06/20 New at Issue 115

This document details the tests which enable Ethernet transport circuits and Ethernet services on Network Rail's packet-based transmission networks to be commissioned uniformly and provide assurance that the services are fit for handover to operations.

Price: D

 NR/L3/TEL/30181
 Telecoms Maintenance Work Instructions Handbook
 Compliance
 Replaces

 Issue 3; Dec 19
 07/03/2020
 NR/L3/TEL/30181 Iss 2; Jun 18

 NR/L3/TEL/30077 Iss 3; Sep 11

This document specifies work instructions for maintenance activities on Network Rail telecoms equipment. This contributes to reducing the risk of equipment failure.

Price: C Standard only; Complete, E See below for details of modules and individual pricing

NR/L3/TEL/30181/	Title	Issue	Issue Date	Price
001	Netrix Switch	1	Mar 2016	В
002	Thameslink Cisco Layer 2/3 Switches	1	Mar 2016	В
004	FTNx Infinera Maintenance	1	Mar 2016	В
005	Northgate Call Touch	1	Mar 2016	Α
006	GSM-R/GSM Lineside Telephones	1	Jun 2018	В
007	CISCO Unified Communications Manager (CUCM)	1	Dec 2019	В
008	BT Trader Board (Formerly IP Trade Turret) and HMI Backup Telephone Maintenance	1	Dec 2019	В
009	Maintenance of Telecoms Cable/Equipment Housings	1	Dec 2019	С

NR/L3/TEL/31103	Energisation of Commercial and Operational Radio Antenna	Compliance	Replaces
	Systems Issue 3; Mar 10	06/03/10	NR/L3/TEL/31103 lss 2; Aug 08

This Work Instruction specifies the requirements for testing new and upgraded radio antenna systems for compliance with the electric field limits specified in NR/L2/TEL/30066 prior to introducing the system into service.

TEL Level 3

NR/L3/TEL/31104	Process for Managing Telecoms Software/Hardware Changes	Compliance	Replaces
	Issue 3; Mar 10	06/03/10	NR/L3/TEL/31104 lss 2; Aug 08

This work instruction addresses the requirements of product acceptance when changing hardware or software on systems that have previously gained acceptance.

Price: C

NR/L3/TEL/33000 Document Index for In-sourcing of Thales Issue 3; Jun 10 Compliance 05/06/10 Replaces NR/L3/TEL/33000 Iss 2; Jun 09

This document lists the master index of former Thales documentation that has been transferred into Network Rail as part of the in-sourcing project.

Price: C

NR/L3/TEL/33001 Document Index for Transfer of Stoke Telecoms Engineering Compliance Centre Staff from the FTN/GSM-R Project Issue 1; Mar 10 06/03/10 New at Issue 75

This document lists the master index of former FTN/GSM-R documentation that has been transferred into Infrastructure Maintenance. These documents have been updated and are presently published on the Telecoms Technical Documentation pages of Connect.

Price: B

NR/L3/TEL/40047 Management of Safety Related Reports for Telecoms Failures Compliance Appendix Issue 2; Jun 17 03/06/17 Replaces NR/L3/TEL/40047 Iss 1; Jun 12

This process contains the hazard index system of safety related failures of telecommunications equipment and services, owned by Network Rail or provided by third parties for railway operational purposes.

Work Inst / Guidance

Work Instructions

NR/WI/TEL/30102 Testing Requirements – Operational Voice Recorders Issue 1; Feb 06

Replaces

This work instruction, in support of NR/SP/TEL/30098 – "Testing and commissioning of telecommunications equipment and systems", details the tests that are required to be carried out on a voice recorder installation that falls under the scope of NR/CS/TEL/30092, "Telecommunication testing and commissioning procedure".

Price: C

NR/WI/TEL/30103 Testing Requirements – Public Emergency Telephone Systems Issue 1; Apr 06 Replaces

This work instruction in support of NR/SP/TEL/30098 – "Testing and commissioning of telecommunications equipment and systems" details the tests that are required to be carried out on a public emergency telephone system installation that falls under the scope of NR/CS/TEL/30092 - "Telecommunication testing and commissioning procedure".

Price: B

NR/WI/TEL/30104 Testing Requirements – Signal Box Concentrator Issue 1; Apr 06

Replaces

This work instruction in support of NR/SP/TEL/30098 – "Testing and commissioning of telecommunications equipment and systems" details the tests that are required to be carried out on a telephone concentrator installation that falls under the scope of NR/CS/TEL/30092, "Telecommunication testing and commissioning procedure.

Price: C

RT/E/WI/00113 Wiring of Copper Telecoms Terminations Issue 1; Apr 05

Replaces

The purpose of this standard is to ensure that all Network Rail employees, contractors and maintenance employees who are responsible for the installation and maintenance of infrastructure telecommunications cables are aware of the fundamental principles that shall be adhered to regarding: cable terminations, distribution frame labelling and circuit jumpering.

Price: C

Guidance Notes (including Codes of Practice)

NR/GN/TEL/30037 Office Telephone System Installations Issue 2; Apr 06

Replaces

RT/E/C/30037 Iss 1; Aug 03

This Code of Practice provides information on details to be considered when designing, configuring and installing telephone systems in Network Rail offices. Its purpose is to provide comprehensive advice on all aspects of telephone system design and installation and to recommend a standardised approach from initial work requests to complete telephone system and peripheral equipment installations.

Price: E

NR/GN/TEL/30065 Guidance Note for the Management of Safety Related Reports for Telecoms

Replaces

Failures Issue 3; Jun 08

lss 2; Dec 05

The purpose of this guidance note is to provide information, help and worked examples to Network Rail and its contractors to ensure compliance with Network Rail specification NR/SP/TEL/30047.

Price: C

NR/GN/TEL/30137 Loudspeaker Selection for PA and VA Systems Issue 1; Dec 09

Replaces

New at Issue 74

This document provides guidance for the selection of loudspeakers for PA and VA. It does not provide any detailed design guidance for system installation. It supports NR/L2/TEL/30134 which mandates the Design and Installation requirements.

Price: C

NR/GN/TEL/30138

Buried Cable Route and Cable Route Through Station Platform Issue 1; Mar 10

Replaces
New at Issue 75

This document provides guidance to the Principal Contractor for the provisioning of new lineside cable routes buried in the cess as well as cable routes through station platforms.

Price: C

NR/GN/TEL/30139

The Survey and Design of Telecoms Cable and Route Issue 1; Mar 10

Replaces

New at Issue 75

This document provides guidance to the design and surveying of telecom cables and telecoms cable route.

TEL SINs

NR/GN/TEL/30140 Telecom Cable and Route Installation Issue 1; Jun 10 Replaces
New at Issue 76

This document provides guidance to the installation of telecom cables and telecoms cable route.

Price: D

NR/GN/TEL/31106 Overview of Electromagnetic Coupling Between Traction Systems and Telecommunications Cables Issue 1; Jun 09 New at Issue 72

This guidance note provides an overview of the coupling between traction current and induced voltages on lineside cables and the effects this has on personal safety, and equipment malfunction.

Price: E

NR/GN/TEL/31109 Telecoms Back Up Power Selection Guidance Issue 1; Aug 08 Replaces
New at Issue 69

This document aims to explain at a fairly generic level the functions of the various different power plant systems used by telecoms and provide some guidance in compiling the required systems from the approved modules.

Price: D

Special Inspection Notices

NR/SIN/092	STS Concentrator Auto Line Card Issue 2; Aug 08	Compliance 26/08/08	Replaces NR/SIN/092 Iss 1; Apr 06
		20/00/00	1417/3114/092 155 1, Apr 00

To address two separate technical issues affecting the STS Auto Line card when used to terminate either a Whiteley PETS system or BT exchange lines.

Price: B

Specifications (including Procedures)

NR/SP/TRK/0133 Control of Wheel Impact Forces Issue 3; Jun 06 Compliance Replaces

RT/LS/P/030 Iss E2; Dec 00

This specification mandates the action to be taken when vertical wheel-rail forces exceed 200kN due to wheel flats or other vehicle irregularities.

Price: C

NR/SP/TRK/1110 Qualification and Certification of NDT Personnel Written Compliance Replaces
Practice – Ultrasonic Testing Issue 1; Feb 06 01/06/07

This Written Practice establishes the control and administration system for the training, examination and certification programme for personnel who perform non-destructive testing (NDT) on Network Rail infrastructure.

Responds to BS EN 473 / ISO 9712 and guidelines laid down in SNT-TC-1A (01).

Price: D

NR/SP/TRK/8011 Management of Pan 8 and Lockspiked Track Issue 1; Dec 05 Compliance Replaces

The failure of the lockspike is difficult to detect as it tends to occur beneath the baseplate. Therefore the following specification must be applied to the management of Pan 8 and other lockspiked track.

Price: C (Contains NR/BS/LI/145 (Expired))

NR/SP/TRK/9003 Installation and Maintenance of Longitudinal Timbers Compliance Replaces

This specification provides direction on the installation, maintenance and inspection of longitudinal timber systems on Network Rail infrastructure. It also provides requirements on design matters. Requirements for the installation, maintenance and inspection of supporting structures is not provided

Price: F

RT/CE/P/018 Requirements for the Operation of the Dynamic Track Stabiliser on or Adjacent Replaces to Structures Issue 1; Aug 97

This procedure defines the procedures to be followed to permit the use of the dynamic track stabiliser and the limitations on its use over or adjacent to structures to ensure the integrity of structures is safeguarded.

Responds to GC/RT5100

Price: B

RT/CE/P/027 Use of Ballast Gluing to Increase the Lateral Resistance of Track Issue 1; Jan 96

This procedure sets out the Network Rail's policy on ballast gluing as means of providing increased lateral restraint of the permanent way. Responds to GC/RT5014

Price: A

RT/CE/S/002 Serviceable Rail for use in Running Lines and Sidings Issue 2; Aug 99 Replaces
RT/CE/S/002 Iss 1A; Oct 97

This specification gives the requirements for the selection and use of serviceable rail in jointed and welded applications, and for replacement of isolated defects.

Responds to GC/RT5019

Price: C

RT/CE/S/008 Saw and Disc Cutting and Drilling of Rail Issue 2; Feb 98 Replaces

RT/CE/S/008 lss 1; Feb 95

This specification gives the quality of finish and dimensional tolerance requirements for saw- or disc-cut rail ends and for holes drilled in rails, both factory and site situation.

Responds to GC/RT5019, GC/RT5020

Price: B

RT/CE/S/009 Track Ballast Returned by Automatic Ballast Cleaners Issue 1; Jul 96 Replaces

This specification gives the requirements for track ballast returned directly to the track by use of ontrack automatic ballast cleaners, including physical properties and test.

Material specification. Responds to GC/RT5014

Price: A

Specs

RT/CE/S/014 Rail Testing - Detection Criteria Issue 1A; Oct 97 Replaces

This document defines the performance specification for non - destructive testing of normal (pearlitic) rail and is expressed in terms of defect size thresholds and their probabilities of detection.

Responds to GC/RT5019

Price: B

RT/CE/S/034 Requirements for Processes for Cold-expanding Fishbolt Holes by the Split Replaces Sleeve Method Issue 1; Aug 97

This specification gives the requirements for processes to be used for the cold-expansion of fish bolt holes in railway rails and cast crossings using the split sleeve method. Responds to GC/RT5020

RT/CE/S/037 Requirements for Maintenance of Trackwork in Depots by Depot Facility

Operators Issue 3; Dec 00

RT/CE/S/037 Iss 2; Jun 98

This document specifies the requirements for inspection and maintenance of trackwork within depots by depot facility operators having depot leasing agreements with Network Rail.

Can only mandate through terms of lease.

Price: B

RT/CE/S/042 Track Geometry Recording Issue 1; Apr 95

Replaces

This specification gives the requirements for the provision of a track geometry recording service. It defines the parameters to be recorded, the types of report to be produced and the mode of up - loading recording data to the mainframe Track Quality System. It is intended to accord with, but in some respects enhance, Railway Group standard GC/HE038 "Track recording handbook". Responds to GC/RT5010, GC/RT5017.

Price: C

RT/CF/S/050 Process for Cold-expanding New Fishbolt Holes by the Split Sleeve Method Replaces

Using FTI Tooling and Consumables Issue 1; Jan 96

This specification gives the procedure to be used for the cold-expansion of new fishbolt holes in railway rails and cast crossings using the split sleeve method and FTI tooling and consumables.

Responds to GC/RT5019, GC/RT5020

Price: C

RT/CE/S/051 Process for Cold-expanding Existing Fishbolt Holes by the Split Sleeve Method Replaces

Using FTI Tooling and Consumables Issue 1; Jan 96

This specification gives the method to be used for the coldexpansion of existing fishbolt holes in railway rails by the split sleeve process, using FTI tooling and consumables.

Responds to GC/RT5019, GC/RT5020

Price: C

RT/CE/S/056 Rail Testing: Non-ultrasonic Procedures Issue 1; Mar 96

Replaces

This specification defines the procedures to be adopted for the testing of rail by nonultrasonic means. The methods described are magnetic particle inspection, dye penetrant inspection, visual examination and rail measurement using calipers. Responds to GC/RT5019

Price: C

RT/CE/S/057 Rail Failure Handbook Issue 4; Oct 01

Replaces

RT/CE/S/057 Iss 3; Aug 01

This specification defines reporting requirements for rail failures and the different types of rail failure that may occur. Responds to GC/RT5019

Price: G

RT/CE/S/063 Serviceable Switches and Crossings Issue 1; Oct 96

Replaces

This specification sets out the minimum standards to be observed for serviceable switches and crossings being considered for reinstallation in Network Rail infrastructure.

Responds to GC/RT5011

Prod Specs

RT/CE/S/064 Assembly of BR Mk111 4-and 6-hole insulated Joints Issue 2; Dec 03

Replaces

RT/CE/S/064 Iss 1; Mar 96

To set out the process for the assembly of BR MkIII glued insulated rail joints, so that when installed in Network Rail's infrastructure they are reliable and durable.

Price: C

RT/CE/S/077 Storage, Installation & Testing of TSR & ESR AWS Magnets Issue 1; Oct 03 Replaces

This specification defines the storage, installation and testing requirements for AWS speed restriction magnets. It is primarily aimed at front line staff responsible for the correct installation of speed restriction magnets.

Price: D (Contains NR/BS/LI/101)

Product Specifications

RT/CE/S/001 Flash-weld Rails: Depot-welded Strings Issue 3; Aug 03 Replaces

RT/CE/S/001 Iss 2; Dec 98

This specification covers long welded strings manufactured by the flash welding of new rails at fixed plant. Only joints between rails of the same grade are covered.

Price: F

RT/CE/S/005 Rail Testing: Portable Ultrasonic Equipment Issue 1; Aug 96 Replaces

This document defines the performance specification for portable ultrasonic rail flaw detector units used for testing rail on Network Rail owned permanent way. This document applies to all portable ultrasonic rail flaw detectors used to carry out the procedures defined in Network Rail line specification RT/CE/S/055 "Railtesting: ultrasonic procedures".

Responds to GC/RT5019

Price: B

RT/CE/S/010 Geotextiles Issue 2; Oct 96

Replaces

RT/CE/S/010 Iss 1; Nov 95

This specification gives the requirements for geotextiles, including physical properties and tests.

Responds to GC/RT5014

Price: B

RT/CE/S/013 Electroslag Welded Vees for Part-welded Crossings Issue 1; Jun 96

Replaces

This specification gives the requirements for welded crossings manufactured using the electroslag welding process. Responds to GC/RT5011

Price: D

RT/CE/S/016 33C1 Check Rails Issue 1; Oct 97

Replaces

This specification lays down the requirements for new check rails of the 33C1 profile (previously known as U69 or UIC33) to be supplied to Network Rail or for use on Network Rail's infrastructure.

Responds to GC/RT5019

Price: B

RT/CE/S/019 Cast Chairs, Baseplates and Blocks Issue 1; Apr 95

Replaces

This specification gives the requirements for the material and dimensions of cast chairs, baseplates and blocks for use in Network Rail's permanent way.

Responds to GC/RT5015

Price: B

RT/CE/S/021 Steel Sleepers Issue 2; Feb 03

Replaces

RT/CE/S/021 Iss 1; Aug 97

This material specification gives the requirements for the performance of steel sleepers which are to be installed for use in Network Rail's permanent way.

Responds to GC/RT5015

Prod Specs

RT/CE/S/023 Insulated Rail Joints Issue 1; Mar 96

Replaces

This specification gives the requirements for the geometry and the mechanical and electrical performance of insulated rail joints for use in Network Rail.

Responds to GC/RT5020

Price: C

RT/CE/S/024 Component Kits for BR MkIII 4- and 6-Hole Glued Insulated Joints

Replaces

ssue 1; Mar 96

This specification defines the items required (excluding rails, bolts, MGL pins and adhesive) to make up a component kit for the production of glued insulated rail joints of the BR MkIII 4- or 6-hole design.

Responds to GC/RT5020

Price: A

RT/CE/S/025 Steel Keys for Bullhead Rail Issue 1A; Oct 97

Replaces

This specification gives the requirements for the material and dimensions (by reference to drawings) of steel rail keys for use in Network Rail's permanent way.

Responds to GC/RT5013

Price: A

RT/CE/S/026 Oak Keys For Bullhead Rail Issue 1; May 95

Replaces

This specification gives the requirements for the material and dimensions of oak rail keys for use in Network Rail's permanent way. Responds to GC/RT5013

Price: A

RT/CE/S/027 Plastic Ferrules Issue 1; Apr 95

Replaces

This material specification gives the requirements for the materials and dimensions of plastic ferrules for use in Network Rail's permanent way. Responds to GC/RT5013

Price: B

RT/CE/S/028 Insulators for Concrete Sleepers with Pandrol Shoulders Issue 1; Apr 95

Replaces

This specification gives the requirements for the material and dimensions of thermoplastic insulators for use with concrete sleepers with 'Pandrol' shoulders.

Responds to GC/RT5013

Price: B

RT/CE/S/033 Track Blanketing Sand Issue 2; Feb 98

Replaces

RT/CE/S/033 Iss 1; Jan 95

This specification gives the requirements for blanketing sand, including physical properties and tests, for use as filter layers in track substructures. Responds to GC/RT5014

Price: B

RT/CE/S/043 Rail Anchors Issue 1A; Oct 97

Replaces

This specification gives the performance requirements for rail anchors.

Responds to GC/RT5010, GC/RT5013.

Price: B

RT/CE/S/052 Rail and Baseplate Pads Issue 3; Oct 02

Replaces

RT/CE/S/052 Iss 2; Oct 00

This specification gives the requirements for the resilient rail pads for use between either flat bottom rails and concrete sleepers, flat bottom rails and cast iron baseplates; or flat bottom rails and steel sleepers.

Responds to GC/RT5013

Price: C

RT/CE/S/130 Flash-welded Rails: Site-welded Strings Issue 1; Aug 03

Replaces

This specification is to ensure the serviceability of flash welded strings installed in Network Rail's permanent way.

Price: D (Contains NR/BS/LI/163, NR/BS/LI/380)

RT/CE/S/131 Flash-welded Rails: Crossings, Switch Rails and Transition Rails Replaces

Issue 1; Aug 03

This specification is to ensure the serviceability of flash welded joints incorporated in cast austenitic manganese steel crossings, switch rails and transition rails.

Price: D

Level 1

NR/L1/TRK/002 Categorisation of Track Issue 1; Mar 11 Compliance Replaces
05/03/11 New at Issue 79

This standard specifies the process for categorising track in running lines by usage and speed.

Price: C

NR/L1/TRK/100 Management of Track Assets Issue 1; Mar 20 Compliance Replaces
07/03/20 New at Issue 115

This standard sets out the high level requirements to be followed when undertaking any activity as part of the life cycle management of the track asset.

Price: B

Level 2

 NR/L2/OTK/5100
 Boundary Measures Manual Issue 3; Mar 20
 Compliance 07/03/20
 Replaces NR/L2/OTK/5100 Iss 2; Mar 19

The management of the boundary measure is a process using risk assessment that contributes to the safe performance of the railway infrastructure and our duty of care to the public. Loss of an effective boundary measure affects the safety and performance of the railway.

Price: D Standard only; Complete, E Includes Excel Content See below for details of modules and individual pricing

NR/L2/OTK/5100/	Title	Issue	Issue Date	Price
01	Boundary Measure Inspection and Risk Assessment	3	Mar 2020	С
02	Boundary Measure Repair by Maintenance or Renewal	1	Mar 2018	С

NR/L2/OTK/5201 Lineside Vegetation Management Manual Issue 4; Mar 20 Compliance Replaces 05/09/20 NR/L2/OTK/5201 Iss 3; Sep 19

Lineside vegetation management is a process that uses risk assessment to contribute to the safe running of the railway infrastructure.

Price: D Standard only; Complete, E Includes Excel Content See below for details of modules and individual pricing

NR/L2/OTK/5201/	Title	Issue	Issue Date	Price
01	Lineside Vegetation Inspection and Risk Assessment	3	Sep 2019	С
02	Lineside Vegetation Management Requirements	3	Sep 2019	С
03	Route Vegetation Management Plans	1	Mar 2020	С

NR/L2/TRK/001	Inspection and Maintenance of Permanent Way	Compliance	Replaces
	Issue 15: Mar 20	06/06/2020	NR/L2/TRK/001 Iss 14: Dec 19

The purpose of this standard is to prescribe the inspections, limits and actions required to prevent track caused derailments, and To describe the inspections, limits and actions required to optimise track performance, cost and asset life.

Price: C Standard only; Complete, H (Contains NR/BS/Ll/423) See below for details of modules and individual pricing

NR/L2/TRK/001/	Title (and any applicable Letters of Instruction)	Issue	Issue Date	Price
mod01	Glossary	6	Dec 2012	С
mod02	Track Inspection (Contains NR/BS/LI/263 (Expired))	7	Sep 2015	E
mod03	Plain Line Track	8	Sep 2016	С
mod04	Rail Joints	6	Dec 2012	С
mod05	Switches and Crossings (S&C)	7	Jun 2017	D
mod06	Visual Inspection and Ultrasonic and Eddy Current Testing of Rails	9	Mar 2020	D
mod07	Management of Rail Defects (Contains NR/BS/LI/423)	8	Sep 2018	Е
mod08	Broken or Damaged Rails	6	Dec 2012	С
mod09	Loss of Rail Section	6	Dec 2012	С
mod10	Rail Profile Management	6	Dec 2012	Α
mod11	Track Geometry – Inspections and Minimum Actions	8	Sep 2015	D

NR/L2/TRK/001/	Title (and any applicable Letters of Instruction)	Issue	Issue Date	Price
mod12	Track Geometry – Maintenance Design Requirements	8	Sep 2019	С
mod13	Track Hand Back; Confirming Track is Safe for Selected Line Speed after Engineering Work	8	Sep 2019	С
mod14	Managing Track in Hot Weather	6	Dec 2012	D
mod15	Managing Track in Cold Weather	6	Dec 2012	Α
mod16	Adjustment Switches	7	Sep 2014	В
mod17	Sidings	6	Dec 2012	Α
mod18	Buffer Stops	6	Dec 2012	Α
mod19	Track Inspection Handbook	6	Dec 2012	D
mod20	Plain Line Pattern Recognition Management	1	Dec 2019	С

Associated Document

NR/L2/TRK/001/BRIEFING Technical Briefing Document Issue 2; Sep 18

This document is aimed to assist with the briefing of the two modules (6 and 7) with the changed sections highlighted along with explanations and further guidance as appropriate.

Price: E

NR/L2/TRK/012	Railway Crossings Issue 3; Mar 19	Compliance	Replaces
		07/09/19	RT/CE/S/012 Iss 2; Feb 02

The purpose of this module is to define the product specification and requirements that control safety and performance risks associated with cast Austenitic Manganese Steel crossings. Compliance with this specification supports mitigation of the risks associated with in-service failure of cast crossing components.

Price: D Standard only; Complete, E See below for details of modules and individual pricing

NR/L2/TRK012/	Title	Issue	Issue Date	Price
01	Production Process for Cast Austenitic Manganese Steel Crossings	1	Mar 2019	С
02	Fatigue Life Evaluation and Structural Integrity	1	Mar 2019	D

NR/L2/TRK/029	Wood Sleepers, Bearers and Longitudinal Timbers	Compliance	Replaces
	Issue 5; Sep 15	05/12/15	NR/PS/TRK/029 Iss 4; Dec 05

The purpose of this product specification is to define Network Rail's requirements for the supply of wood sleepers, wood bearers and longitudinal timbers.

Price: D

NR/L2/TRK/030	Specification: Concrete Sleepers and Bearers Issue 4; Mar 16	Compliance	Replaces
		05/03/16	NR/L2/TRK/030 Iss 3; Dec 15

The purpose of this product specification is to define Network Rail's requirements for the supply of concrete sleepers and bearers.

Price: D

NR/L2/TRK/0032	Joining of Rails by Aluminothermic Welding Issue 7; Mar 18	Compliance	Replaces
		02/06/18	NR/L2/TRK/0032 Iss 6; Jun 17

This specification defines the standards to be achieved when aluminothermic welding is carried out, whether in or out of the track, and defines the welding procedures to be used. By adhering to the specifications and standards within this document, the risk of weld failure/break is reduced. The quality of the weld cast is improved and kept within the process supplier's parameters. The safety of the traveling public and staff undertaking aluminothermic welding activities is maintained to the highest levels.

Price: D

NR/L2/TRK/036	Gauge Compatibility Certification and Gauging Delegated	Compliance	Replaces
	Authority Issue 3; Sep 19	07/12/19	NR/L2/TRK/036 Iss 2; Dec 17

This standard specifies the process to be used to certify gauge compatibility of rail vehicles, the required levels of delegated authority (gauging) and applicable ruleset for Out of Gauge load movements applied to RIS-2773-RST compliant static vehicle models. This ties into the design/install/renew optimised track system, non-track infrastructure infringement and vehicle compatibility process controls on the gauging bowtie NR/GN/TRK/8001/0701.

Price: C

NR/L2/TRK/038	Track Geometry: Management of Recording and of Intervention and Immediate Actions Limits Issue 6; Jun 18	Compliance 01/09/2018	Replaces NR/L2/TRK/038 Iss 5; Aug 08,
			RT/D/P/085 Iss 4; Apr 04

The purpose of this document is to describe the control process to prevent the risk of derailment caused by track faults of a severity known as 'Immediate Action Level' & 'Intervention Level' faults. This document specifies process to be taken where sub-standard track is identified. It is the prequel to actions undertaken by NR/L2/TRK/001/mod11; so that the safety of the line can be maintained until any necessary track repair is completed.

Price: C Standard only; Complete, D See below for details of modules and individual pricing

IRK Level 2

NR/L2/TRK/038/	Module	Issue	Issue Date	Price
01	Train Borne Recording	1	Jun 2018	В
02	Manual Track Geometry Recording	1	Jun 2018	В

NR/L2/TRK/053	Inspection and Repair to Control the Risk of Derailment at	Compliance	Replaces
	Switches Issue 9; Mar 20	07/03/20	NR/L2/TRK/053 Iss 8; Sep 19

This specification describes the inspection and monitoring procedures and essential maintenance to be undertaken at switches to reduce the risk of derailment. It identifies the potential derailment hazards associated with switch wear and damage and the remedial measures necessary.

Price: C Standard only; Complete, F 4 additional videos available, see page 15 for further details See below for details of modules and individual pricing

NR/L2/TRK/053/	Module	Issue	Issue Date	Price
Mod01	Glossary and Tooling	3	Mar 2020	С
Mod02	Inspection	4	Mar 2020	D
Mod03	Repair of Switches	3	Sep 2019	С
Mod04	Technical Information	3	Sep 2019	С

NR/L2/TRK/061	Pearlitic Rails Issue 3; Sep 15	Compliance	Replaces
		05/09/15	RT/CE/S/061 Iss 2; Aug 02

The purpose of this product specification is to define Network Rail's requirements for the manufacture of pearlitic rails and the properties required of the rail.

Price: D

NR/L2/TRK/070 S&C System Specification for the Design of Switches and Compliance Replaces 31/08/07

To define the system specification for the design of S&C systems This is a high level document which defines the interface arrangements for S&C components between the Track, Signalling and Electrification and Plant functions.

Price: D

NR/L2/TRK/0132 Maintenance Arc Welding of Rails, Switches and Crossings Compliance Issue 6; Dec 10 04/06/10 NR/L2/TRK/0132 Iss 5; Aug 08

This specification defines the methods to be used when weld repairs to plain rail and switch and crossing components are carried out. The document has been amended to reflect the previous Engineering re-organisation and has had the requirements for Training and Competence removed. The Standard specifies the addition of hardened rails, changes to proximities to rail features and requirements for weld repair to rail features previously not permitted. The Standard also specifies the restriction on weld repairs when carried out in Red Zones

Price: E (Contains NR/BS/LI/305)

NR/L2/TRK/1019	Lighting Requirements for Visual Track Inspection	Compliance	Replaces
	Issue 1; Mar 18	01/09/18	New at Issue 107

This standard defines the minimum lighting required:

- for effective visual track inspection so defects are detectable and can be reported; and
- to comply with legislation, European standards and NR/L2/TRK/001.

Price: D

NR/L2/TRK/1054	Inspection, Maintenance and Repair Procedures for Cast,	Compliance	Replaces
	Welded and Fabricated Crossings in the Track Issue 5; Oct 14	31/10/14	NR/L2/TRK/1054 Iss 4; Jun 12

The majority of defects and wear detected in crossings are repairable if detected at an early enough stage. The identification and timely rectification of crossing wear, or associated track condition issues, will reduce the risk of crossing failure or premature replacement. The early detection of a crack in all steel grades is paramount.

The benefits of this standard are the early identification and rectification of defects which, when discovered in a timely manner, will prevent costly replacement of crossings. Risks of crossing failure will also be reduced as a result.

This Network Rail standard specifies the requirements for the inspection and identification of defects and wear in crossings. The specification now includes guidance for maintenance arc weld repair with appropriate minimum actions and also gives details of minimum actions to be taken when significant defects are discovered.

This standard is intended to be read in conjunction with other standards concerning the inspection and rectification of defects in crossings.

NR/L2/TRK/2102 Design and Construction of Track Issue 8; Sep 16 Compliance Replaces

01/03/17 NR/L2/TRK/2102 Iss 7; Dec 15

This standard is intended to control the risk of incorrect materials and components being specified and to control the required quality of installation of track. It specifies the design principles and minimum standards for the construction of new or relayed track, including the materials to be used. It also specifies acceptance criteria for new or relayed track in terms of workmanship and the track geometry requirements for both newly installed and existing track.

Price: F

Associated Document

NR/L2/TRK/2102/BRIEFING Briefing Materials for NR/L2/TRK/2102 Issue 8: Design and Construction of Track - Summary and Details of Changes and Further Explanation Behind Changes Issue 1; Sep 16

This document explains the principal changes made to NR/L2/TRK/2102 issue 6 in the drafting of issue 8 and where possible, provision of additional information as to why the changes have been made. The document explains the changes between issue 6 and issue 8 as issue 7 was not thoroughly briefed or varied into contracts with many users still working to issue 6.

Price: E

NR/L2/TRK/2500	Engineering Assurance Arrangements for Track Engineering	Compliance	Replaces
	Projects Issue 3; Jun 11	03/09/11	RT/L2/TRK/02500 Iss 2; Aug 08

This document describes the engineering assurance processes for changes to Track Infrastructure.

Price: C

NR/L2/TRK/3011	Continuous Welded Rail (CWR) Track Issue 7; Dec 12	Compliance	Replaces
		01/12/12	NR/L2/TRK/3011 Iss 6; Jun 08

This specification defines the requirements for the design, installation and maintenance of continuous welded rail (CWR) track (for the purposes of this specification "design" means "configuration"). It also specifies the methods to be used when stressing CWR in plain line and switches and crossings.

Price: E (Contains NR/BS/LI/154)

NR/L2/TRK/3038	Longitudinal Bearer Systems – Inspection, Maintenance and	Compliance	Replaces
	Design Issue 7; Mar 20	30/06/20	NR/L2/TRK/3038 Iss 6; Sep 14

The purpose of this manual is to prescribe:

- a) the inspections required to support prevention of derailments caused by longitudinal bearer systems;
- b) the inspections, limits and actions required to support optimisation of longitudinal bearer performance, cost and asset life; and
- c) the survey and design requirements for the replacement of a Longitudinal Bearer System (LBS).

Price: B Standard only; Complete, D See below for details of modules and individual pricing

NR/L2/TRK/3038/	Title	Issue	Issue Date	Price
01	Definitions, Types and Responsibilities	1	Mar 2020	С
02	Management Plans, Inspections and Examinations of Longitudinal Bearer Systems	1	Mar 2020	С
03	Survey, Design and Replacement of a Longitudinal Bearer System	1	Mar 2020	С

NR/L2/TRK/3100	Topographic, Engineering, Land and Measured Building	Compliance	Replaces
	Surveying - Strategy and General Issue 5: Mar 19	01/06/19	NR/L2/TRK/3100 Iss 4: Dec 17

The standard sets out requirements for the project manager and engineer to specify topographic survey work, by identifying key stages to deliver good quality work for current and future needs. This lowers the risks associated with poor survey work for projects. "Survey once and use many times" also provides better value for the money spent.

Price: F Standard only; Complete, G See below for details of modules and individual pricing

NR/L2/TRK/3100/	VL2/TRK/3100/ Title		Issue Date	Price
Mod 01	Topographic, Engineering, Land and Measured Building Surveying – Track	2	Sep 2017	F
Mod 03	Topographic, Engineering, Land and Measured Building Surveying – Survey and Mapping Techniques	2	Sep 2017	E
Mod 04	Asset Data Extraction and Topographic Surveying – Signalling (formerly NR/L3/TRK/3104)	3	Dec 2017	С
Mod 05	Topographic, Engineering, Land and Measured Building Surveying - Overhead Line Electrification	1	Mar 2019	E

NR/L2/TRK/3201	Management of Tight Clearances and Track Position	Compliance	Replaces
	Issue 3: Dec 10	04/12/10	NR/L2/TRK/3201 Iss 2: Jun 08

This document sets out the activities and control mechanisms which shall be applied across the network to define, monitor, assess, correct and advise gauge and clearances on routes to enable the safe passage of prescribed rolling stock.

TRK Level 2

NR/L2/TRK/3203 Structure Gauge Recording Issue 1; Sep 11 Compliance Replaces
03/12/11 New at Issue 81

This system specification gives the minimum requirements for Gauging Surveying and the data within Network Rail's National Gauging Database (NGD). This Standard specifies detail of Network Rail compliance with GC/RT5212 Sections E and K.

Price: D

NR/L2/TRK/4040 Level Crossing Surface Systems Issue 2; Dec 10 Compliance Replaces 04/06/11 RT/CE/S/040 Iss 1; Dec 97

This standard specifies the performance of manufactured proprietary level crossing surface systems so that they are fit for purpose and have an adequate life expectancy.

Price: C

NR/L2/TRK/4100 Serviceable Concrete Sleepers for use in Running Lines and Sidings Issue 4; Sep 11 Compliance 03/09/11 RT/CE/S/062 Iss 3; Oct 01

This specification is for use in the selection of serviceable concrete sleepers for installation in Network Rail Infrastructure's running lines and sidings.

Price: C

NR/L2/TRK/4239 Track Bed Investigation, Design and Installation | Compliance | Seplaces | Seplaces

The document sets out a consistent technical approach to track bed diagnosis, investigation and design. This is to reduce the risk of premature track bed failures and high frequency of maintenance interventions following track renewals work.

Price: C

NR/L2/TRK/4900 Inspection Gauges for Plain Line Track and S&C Compliance Susue 2; Mar 20 Compliance NR/L3/TRK/4900 Iss 1; Mar 11

This standard facilitates consistent and quality manufacture of track gauges which allows for accurate recording of elements of the track system so that any identified corrective maintenance work can be planned and actioned accordingly.

Price: D

NR/L2/TRK/6001 Renewals Workbank Management Issue 2; Aug 08 Compliance 26/08/08 Replaces NR/PRC/TRK/6001 Iss 1

To define the *pr*ocesses for the management of work items to create annual workbanks which reflect our customers needs, business priorities and the asset policy.

Price: D

NR/L2/TRK/6100 The Installation and Maintenance of Stretcher Bars Compliance Stretcher Bars 02/09/17 Replaces NR/L2/TRK/6100 Iss 2; Jun 16

This standard provides one reference document for stretcher bars. It details the limits and actions required to prevent derailments associated with stretcher bar components.

Price: B Standard only; Complete, G See below for details of modules and individual pricing

NR/L2/TRK/6100/	Title	Issue	Issue Date	Price
mod01	Glossary of Stretcher Bar Terminology	1	Mar 2015	С
mod02	Roles and Responsibilities for Installation, Inspection and Maintenance of Stretcher Bars	1	Mar 2015	В
mod03	Installing Stretcher Bars and Setting Them to the Correct Length	3	Jun 2017	D
mod04	Tubular Stretcher Bars	3	Jun 2017	Е
mod05	Fixed Stretcher Bars	1	Mar 2015	D
mod06	35mm Adjustable Stretcher Bars	1	Mar 2015	D
mod07	Lock Stretcher Bars	1	Mar 2015	В
mod08	Action Tables	2	Jun 2017	D
mod09	Stretcher Bar Equipment Catalogue	2	Jun 2016	D

NR/L2/TRK/8100	Railway Ballast and Stoneblower Aggregate Issue 4; Jun 09	Compliance	Replaces
		06/06/09	RT/CE/S/006 Iss 3; Aug 00

This product specification gives the requirements for Railway Ballast and Stoneblower Aggregate.

NR/L2/TRK/9016	Assessment of Strength of Rails with Localised Head Loss	Compliance	Replaces
	Issue 2; Dec 09	05/12/09	NR/SP/TRK/9016 Iss 1; Dec 05

This specification sets out a recommended procedure for assessing rail strength where localised head loss has occurred, so that the appropriate decision can be taken regarding rail replacement.

Price: C

NR/L2/TRK/9020	Structural Expansion Joints - Design, Installation and	Compliance	Replaces
	Maintenance Issue 2; Mar 20	07/03/20	NR/L2/TRK/9020 Iss 1; Sep 19

The purpose of this standard is to provide requirements and guidance on the design, installation, inspection and maintenance of structural expansion joints on Network Rail infrastructure to control primarily the risk around the track system buckling.

Price: B Standard only; Complete, D See below for details of modules and individual pricing

NR/L2/TRK/9020/	Title	Issue	Issue Date	Price
01	Design and Installation of Structural Expansion Joints	1	Sep 2019	В
02	Inspection and Maintenance of Structural Expansion Joints	1	Sep 2019	В

ľ	ΑV	ام	3

NR/L3/TRK/002	Track Maintenance Handbook Issue 7; Jun 11	Compliance	Replaces
		04/06/11	NR/L3/TRK/002 lss 6; Sep 10

This Work Instruction introduces the Track Maintenance Handbook (TMH). The handbook is a collection of Track and Off Track Work Instructions some of which existed in previous forms as Network Rail Standard Operating Procedures. The issue of the preface establishes consistent content and format for all areas

Price: C Standard only; Complete, G See below for details of modules and individual pricing

Ref	Title	Issue	Issue Date	Price
Inspection				
NR/L3/TRK/002/A01	Track Patrol (Foot & Mechanised)	5.0	Sep 2010	А
NR/L3/TRK/002/A02	Track Inspection – Supervisor	4.0	Sep 2010	Α
NR/L3/TRK/002/A03	Track Inspection – Engineer	2.0	Aug 2007	Α
NR/L3/TRK/002/A04	Cab Riding	2.0	Aug 2007	Α
NR/L3/TRK/002/A05	S&C – Crossing – Inspect	2.0	Aug 2007	Α
NR/L3/TRK/002/A06	S&C – Detailed Inspection of Switches	3.0	Mar 2008	В
NR/L3/TRK/002/A07	Longitudinal Timber Detailed Inspection	2.0	Aug 2007	Α
NR/L3/TRK/002/A08	Flood Warning Inspection	2.0	Aug 2007	Α
NR/L3/TRK/002/A09	Visual Inspection of Stretcher Bars and Lock Stretcher Bars	1.0	Jun 2011	С
Ballast				
NR/L3/TRK/002/B01	Ballast – Unload – Other	2.0	Aug 2007	Α
NR/L3/TRK/002/B02	Ballast – Unload by Train	2.0	Aug 2007	Α
NR/L3/TRK/002/B03	Ballast – Regulate – Manual	2.0	Aug 2007	Α
NR/L3/TRK/002/B04	Ballast – Regulate – Mechanical	2.0	Aug 2007	Α
NR/L3/TRK/002/B05	Ballast – Shoulder Clean – Manual	2.0	Aug 2007	Α
NR/L3/TRK/002/B06	Ballast – Shoulder Clean – Mechanical	2.0	Aug 2007	Α
NR/L3/TRK/002/B07	Ballast – Dig Out Contaminant	2.0	Aug 2007	Α
NR/L3/TRK/002/B08	Track - Dig Wet Bed - Manual	2.0	Aug 2007	Α
NR/L3/TRK/002/B09	Track - Dig Wet Bed - Mechanical	2.0	Aug 2007	Α
NR/L3/TRK/002/B10	Track – Glue Ballast	2.0	Aug 2007	Α
Maintenance				•
NR/L3/TRK/002/C01	Fit & Remove Tie Bar	2.0	Aug 2007	Α
NR/L3/TRK/002/C02	Fit End Restraint Plate	2.0	Aug 2007	Α
NR/L3/TRK/002/C03	Drilling of Rail	2.0	Aug 2007	Α
NR/L3/TRK/002/C04	Saw and Disc Cutting	2.0	Aug 2007	Α
NR/L3/TRK/002/C05	Track – Cold Bolt Hole Expansion	2.0	Aug 2007	Α
NR/L3/TRK/002/C06	Track – Grind Rails	2.0	Aug 2007	А
NR/L3/TRK/002/C07	Track – Fix Gauge Stops	2.0	Aug 2007	А
Off Track				
NR/L3/TRK/002/D01	Lift/Replace Foot Crossing Wooden Unit	2.0	Aug 2007	Α
NR/L3/TRK/002/D02	Lift/Replace Foot Crossing Sleeper Based	2.0	Aug 2007	А
NR/L3/TRK/002/D07	Open Channels and Ditch Maintenance	1.0	Aug 2007	А
NR/L3/TRK/002/D08	Piped Drainage and Catchpit Maintenance	1.0	Aug 2007	A
NR/L3/TRK/002/D09	Pest And Vermin Control	1.0	Aug 2007	Α
NR/L3/TRK/002/D10	Maintain Fencing And Boundary Measures	1.0	Aug 2007	Α
NR/L3/TRK/002/D11	Vegetation ~ Inspection	1.0	Aug 2007	Α
NR/L3/TRK/002/D12	Vegetation Clearance ~ Manual	2.0	Aug 2008	Α

Ref	Title	Issue	Issue Date	Price
NR/L3/TRK/002/D13	Vegetation Clearance ~ Mechanical	2.0	Aug 2008	A
NR/L3/TRK/002/D14	Off Track – Management of Invasive and Hazardous Weeds	1.0	Mar 2008	Α
NR/L3/TRK/002/D15	Access Points – Inspect	1.0	Aug 2007	Α
NR/L3/TRK/002/D16	Lineside Facilities – Maintain	1.0	Aug 2007	Α
NR/L3/TRK/002/D17	Boundary – Inspection	1.0	Aug 2007	Α
NR/L3/TRK/002/D18	Drainage Inspection	1.0	Aug 2007	Α
NR/L3/TRK/002/D20	Sign Maintenance And Renewal	1.0	Aug 2007	Α
NR/L3/TRK/002/D21	Waste And Flytipping Clearance	1.0	Aug 2007	Α
On Track Machines	- · · · · ·	'		
NR/L3/TRK/002/E01	Plain Line Tamping	1.0	Mar 2008	Α
NR/L3/TRK/002/E02	Dynamic Track Stabiliser	1.0	Mar 2008	Α
NR/L3/TRK/002/E03	S&C Tamping	1.0	Mar 2008	Α
NR/L3/TRK/002/E04	TRAMM Works	1.0	Mar 2008	Α
NR/L3/TRK/002/E06	Mechanical Stoneblower	1.0	Mar 2008	Α
Plain Line				
NR/L3/TRK/002/F01	Replace Jointed Rail	2.0	Aug 2007	Α
NR/L3/TRK/002/F02	Insulated Block Joint (Dry) Renew	2.0	Aug 2007	Α
NR/L3/TRK/002/F03	Track – Renew Fishplates	2.0	Aug 2007	Α
NR/L3/TRK/002/F04	Track – PI – Fit Fishplate Shims	2.0	Aug 2007	Α
NR/L3/TRK/002/F05	Track – Lubricate Fishplates	2.0	Aug 2007	Α
NR/L3/TRK/002/F06	Track – Adjust Rail Expansion Gaps	2.0	Aug 2007	Α
NR/L3/TRK/002/F07	Adjustment Switch – Reset Overlap	2.0	Aug 2007	Α
NR/L3/TRK/002/F08	Adjustment Switch – Maintain	2.0	Aug 2007	Α
NR/L3/TRK/002/F09	Track – Stress Monitoring (NDT CWR)	2.0	Aug 2007	Α
NR/L3/TRK/002/F10	Track – Preliminary Survey for CWR Stressing	2.0	Aug 2007	Α
NR/L3/TRK/002/F11	Track – Stress Restoration	2.0	Aug 2007	Α
NR/L3/TRK/002/F12	Track – PL – Tensor Stressing	2.0	Aug 2007	Α
NR/L3/TRK/002/F13	Track – CWR – Natural Stressing	2.0	Aug 2007	Α
NR/L3/TRK/002/F14	Track – CWR – Renew Due to Wear or Rail Defects	2.0	Aug 2007	Α
NR/L3/TRK/002/F15	Track – PL – Renew Check Rail	2.0	Aug 2007	Α
NR/L3/TRK/002/F16	Track – Pull Through/Turn & Plug Timber	2.0	Aug 2007	Α
NR/L3/TRK/002/F17	Track – PL – Straighten Rail End	2.0	Aug 2007	Α
NR/L3/TRK/002/F18	Track – PL – Manual Slueing	2.0	Aug 2007	Α
NR/L3/TRK/002/F19	Track – PL – Lift and Pack	2.0	Aug 2007	Α
NR/L3/TRK/002/F20	Track – PL – Lift and Pack Joint	2.0	Aug 2007	Α
NR/L3/TRK/002/F21	Track – PL – Stoneblowing – Handheld	2.0	Aug 2007	Α
NR/L3/TRK/002/F22	Track – Rail Mounted Lubricators	2.0	Aug 2007	Α
NR/L3/TRK/002/F23	Track Geometry Markings – Paint	2.0	Aug 2007	Α
NR/L3/TRK/002/F24	Track – PL – Replace Sleeper	1.0	Aug 2007	Α
NR/L3/TRK/002/F25	Guard Board Maintenance	1.0	Mar 2008	Α
NR/L3/TRK/002/F26	Conductor Rail Maintenance	1.0	Mar 2008	Α
NR/L3/TRK/002/F27	Turning Rails Within Jointed Track	1.0	Mar 2008	Α
NR/L3/TRK/002/F28	Inspection of Buffer Stops	1.0	Mar 2008	Α
Switch and Crossings		1	Г	
NR/L3/TRK/002/G01	S&C – Cast Crossing – Crack Monitoring	2.0	Aug 2007	Α
NR/L3/TRK/002/G02	S&C – Renew Half Set of Switches	2.0	Aug 2007	Α
NR/L3/TRK/002/G03	S&C – Renew Crossing	2.0	Aug 2007	Α
NR/L3/TRK/002/G04	S&C – Renew Check Rail	2.0	Aug 2007	Α
NR/L3/TRK/002/G05	Track – CWR – S&C Tensor Stressing	2.0	Aug 2007	Α
NR/L3/TRK/002/G06	S&C – Change Timber Bearer	2.0	Aug 2007	Α
NR/L3/TRK/002/G07	S&C – Pack Timber / Bearer	2.0	Aug 2007	Α
NR/L3/TRK/002/G08	S&C – Change Concrete Bearer	2.0	Aug 2007	A
NR/L3/TRK/002/G09	S&C – Stoneblowing – Handheld	2.0	Aug 2007	A
NR/L3/TRK/002/G10	S&C – Manual Alignment	2.0	Aug 2007	Α
NR/L3/TRK/002/G11	S&C – RCF Prevention – Hand Grind	2.0	Aug 2007	Α
NR/L3/TRK/002/G12	S&C – Switch Diamond – White Paint	2.0	Aug 2007	Α
NR/L3/TRK/002/G13	Renew Heater Pads	1.0	Mar 2008	Α
NR/L3/TRK/002/G14	Switch Slide Plate Lubrication	1.0	Mar 2008	Α
NR/L3/TRK/002/G15	Switch Roller Installation Set Up and Maintenance	1.0	Mar 2008	Α
NR/L3/TRK/002/G16	Replace Slide Chair Bolts	1.0	Mar 2008	Α
NR/L3/TRK/002/G17	Hand Levers	1.0	Mar 2008	Α
Welding				

Ref	Title	Issue	Issue Date	Price
NR/L3/TRK/002/H01	Track – AL Thermic Weld	2.0	Aug 2007	Α
NR/L3/TRK/002/H02	Track – Arc Weld Repair	2.0	Aug 2007	Α
Non Destructive Testi	ng			
NR/L3/TRK/002/J01	Track – Ultrasonic Testing	2.0	Aug 2007	Α
NR/L3/TRK/002/J02	Track – Magnetic Particle Testing (MPT)	2.0	Aug 2007	Α
NR/L3/TRK/002/J03	Track – Liquid Penetrant Testing (LPT)	2.0	Aug 2007	Α

NR/L3/TRK/003 Index of Track Engineering Forms Issue 33; Mar 20 Compliance 06/06/2020 Replaces NR/L3/TRK/003 Iss 32; Dec 19

This standard provides the index and version control to the Track Engineering Forms (TEFs) which shall be applied to meet the inspection, maintenance and renewals requirements of Network Rail track standards and the associated Standard Maintenance Procedures and Method Statements.

Price: D Standard only. See below for details of modules and individual pricing

Number	Title	Issue	Issue Date	Price
TEF3001	Plain Line Wheelburns and Squats Assessment Form	4*	Dec 2008	А
TEF3002	Wheelburn Removal Assessment Form	4*	Dec 2008	Α
TEF3003	Wheelburn And Squat Removal Assessment Form	4*	Dec 2008	Α
TEF3004	Welders Work Return - Plain Line Repairs	3*	Jun 2008	Α
TEF3005	Aluminothermic Welding Worksite Planning Form	6*	Jun 2010	Α
TEF3006	Aluminothermic Welding Installation Form	3*	Jun 2008	А
TEF3007	Aluminothermic Welding Non-Conformance Form	3*	Jun 2008	Α
TEF3008	Welders Work Return - Switch Repairs	4*	Dec 2016	Α
TEF3009	Welders Work Return - Crossing Repairs	3*	Jun 2008	Α
TEF3010	Record of Stressing - Restressing	4*	Jun 2008	Α
TEF3011	Record of Stress Restoration	2*	Jun 2008	А
TEF3012	Notification of CWR Stress Disturbance	3*	Jun 2008	Α
TEF3013	Record of Verse Testing and Certificate	2*	Jun 2008	А
TEF3014	Detailed Inspection of Longitudinal Timber System Report	6	Mar 2020	Α
TEF3015	Basic Visual Inspection Report	3*	Sep 2010	А
TEF3016	New Very Poor Eighth Inspection Report	4	Sep 2013	Α
TEF3017	Engineer Visual Track Inspection Report	2*	Jun 2008	Α
TEF3018	New Super-Red Eighths Inspection Report	4	Sep 2013	Α
TEF3019	Inspection of Switches Secured Out of Use	2	Jun 2008	Α
TEF3020	Sidewear Inspection Record (Forms A and B)	5*	Mar 2019	Α
TEF3021	Supervisor's Visual Inspection of Longitudinal Timbers	6	Sep 2013	Α
TEF3022	Supervisor's Visual Inspection Report	3*	Sep 2010	Α
TEF3023	Engineer Cab Ride Report	2*	Jun 2008	Α
TEF3024	Supervisor Cab Ride Report	2*	Jun 2008	Α
TEF3027	Cast Crossing Repair Report	2	Jun 2008	Α
TEF3028	Inspection of Buffer Stops	3	Jun 2008	Α
TEF3029	Switch Inspection Form	13*	Mar 2020	Α
TEF3030	Tie Bar Record	3	Jun 2008	Α
TEF3031	Crossing Inspection Report	6	Mar 2013	Α
TEF3032	Track Buckle Report	3*	Dec 2015	Α
TEF3033	Hot Weather Preparation Report Consolidation	1*	Aug 2008	Α
TEF3034	Platforms And Clearances	3*	Jun 2008	Α
TEF3035	Rail Head Weld Repair Installation Form	1*	Dec 2008	Α
TEF3037	Report of A Rail Defect Found / Repaired / Removed	5*	Mar 2010	Α
TEF3038	Daily Report of Ultrasonic Testing of Rails	6*	Sep 2010	Α
TEF3039	Broken Rail Incident Report	5*	Jun 2009	Α
TEF3040	Rail Lubricator / Friction Modifier / TGA Inspection, Filling And Maintenance Record	4	Sep 2011	Α
TEF3041	Manual Measurement of Track Geometry Recording Sheet	4	Jun 2017	Α
TEF3042	Hand Grinding Record Form (Hg1)	5*	Dec 2016	Α
TEF3043	Level Crossing Rail Corrosion Inspection	3*	Sep 2013	Α
TEF3044	Record of Ultrasonic Experience (Level 1)	2	Jun 2008	Α
TEF3045	Record of Ultrasonic Experience (Level 2 Supervisor)	2	Jun 2008	Α
TEF3046	Record of Continuous Employment	2	Jun 2008	Α
TEF3047	Assessment of Service Stress of Rail	4*	Sep 2013	Α
TEF3048	Management of Gauge: Periodic Hand Operated Points Inspection Inspection	5	Dec 2013	Α
TEF3049	Upper Sector Survey	2*	Jun 2008	Α
TEF3050	Datum Monitoring Sheet	3*	Dec 2015	Α
TEF3051	Dip Angle Site Inspection	3	Sep 2013	Α
	, · · · · ·		<u> </u>	

	Title	Issue	Issue Date	Price
TEF3052	Check List for Dip Angle Outputs From Track Geometry Recording	2*	Jun 2008	Α
TEF3053	Risk Assessment for Visual Inspection of Track In Darkness	4	Sep 2013	Α
TEF3054	Switches and Crossings Weld Repair/Replacement Form	8*	Mar 2017	Α
TEF3056	Hot Weather Site Monitoring Record	4	Dec 2015	Α
TEF3057	Report of Utrasonic Testing of UTU Suspect	4	Mar 2020	Α
TEF3058	GEOGIS Update Form (Plain Line)	3.1	Nov 2010	A
TEF3059	GEOGIS Update Form (S&C)	3.1	Nov 2010	A
TEF3060	Management of Gauge: Periodic Inside Slip Inspection	4	Dec 2013	A
TEF3061	Management of Gauge: Periodic Switch Diamond Inspection	4	Dec 2013	A
TEF3062	Management of Gauge: Periodic Outside Slip Inspection	4	Dec 2013	A
TEF3063	Management of Gauge: Periodic Guiside Sip Inspection Management of Gauge: Periodic Fixed Diamond Inspection	2	Dec 2013	A
		8*		_
TEF3064	Hazard Report for Track Assets		Mar 2019	A
TEF3067	Site Verification Proposal Form	1 7	Jun 2008	A
TEF3068	Management of Gauge: Periodic Switches & Crossings Inspection	7	Dec 2018	Α
TEF3069	Pesticide Application Record Form	1	Jun 2008	Α
TEF3070	Crossing Monitoring Report	1	Jun 2008	Α
TEF3071	OTM Site Check and Handback	2	Dec 2013	Α
TEF3072	Report of Inspection / Test of New RCF Site: Site Summary	3	Feb 2011	Α
TEF3073	RCF Walkout Inspection and Test Form	4	Nov 2010	Α
TEF3074	SM[T] Points Gauge FWC and RSO Measurements	5*	Dec 2014	Α
TEF3075	Proposal to Reduce Basic Visual Inspection Frequency – Record of Decisions Taken	1	Sep 2008	Α
TEF3078	Record of Decision to Alter Vegetation Inspection Method	1	Sep 2009	Α
TEF3080	Aluminothermic Weld Inspection Report	1*	Jun 2017	Α
TEF3084	Immediate Action Limit Geometry Faults Block the Line and Repeat Report Form	3*	Mar 2016	Α
TEF3090	Risk Assessment for Reduction in Basic Visual Track Inspection Frequencies for CWR Plain Line Only	1	Dec 2009	A
TEF3091	Approval of Reduction in Visual Inspection Frequency Certificate	2	Sep 2013	A
TEF3092	Use of Vehicles for Basic Visual Track Inspection	2	Sep 2013	A
	·	3*	<u> </u>	
TEF3096	Mobile Flashbutt Weld Inspection Report	1*	Dec 2010	A
TEF3097	Record of Stressing / Restressing Using Mobile Flash Butt Welding	<u> </u>	Jul 2011	A
TEF3098	Record of Stress Restoration Using Mobile Flash Butt Welding	1*	Jul 2011	A
TEF3099	Fixed Stretcher Bar Assembly Defect Form	3	Dec 2014	A
TEF3105	Plain Line Trial Hole and Soils Data Logging Schedule	1*	Feb 2007	A
TEF3121	S&C Track Renewals Particular Requirements Specification	2	Jun 2012	D
TEF3122	Track Asset Management - Technical Query Notice and Response	2*	Dec 2019	Α
TEF3202	Level 1 Handback / Speed Raising Form	3	Sep 2019	A
TEF3203	Infrastructure Conformance Certificate	6	Jun 2019	С
TEF3204	Inspection of Adjustment Switches	2*	Sep 2013	Α
TEF3205	Inspection of Insulated Rail Joints (Irjs) / Insulated Block Joints (Ibjs)	1*	Sep 2010	Α
TEF3206	Jointed Track Rail Gap Survey Form	1*	Dec 2010	Α
TEF3207	Record of Site Details For Critical Rail Temperature Calculation	3*	Sep 2013	Α
TEF3208	Record of Critical Rail Temperature Calculation – Continuously Welded Track	4*	Sep 2013	Α
TEF3209	Record of Critical Rail Temperature Calculation – Jointed Track	2*	Sep 2013	Α
TEF3213	Ultrasonic Testing Request Form (for Rail Defects Found By Visual Inspection)	2*	Sep 2013	Α
TEF3214	Level Crossing Renewal / Refurbishment Risk Priority Assessment	1*	Mar 2011	Α
TEF3215	Level Crossing Renewal / Refurbishment Form	1*	Mar 2011	Α
TEF3216	Layout Quality Assurance Inspection	2	Mar 2018	С
TEF3217	Authorisation to use Train Based Rail Wear Measurements	1	Mar 2011	Α
TEF3218	Mobile Flashbutt Weld Production Report	2*	Mar 2017	Α
TEF3219	Network Rail Application Form for Rail Friction Management Equipment Site Specific Assessment	2	Sep 2011	В
TEF3220	Form A: Approval In Principle	1	Jun 2011	Α
TEF3221	Form B: Approval of Detailed Design And Checking	1	Jun 2011	Α
TEF3222	Form C: Approval of Manufacturing Drawings	1	Jun 2011	A
TEF3223	Ultrasonic Calibration Block Visual Check Result Sheet	1	Dec 2011	A
TEF3224	Sperry RTS-RSU Pump Gauge Calibration Result Sheet	1	Dec 2011	A
	Omnivision BVI Report	1	Apr 2015	A
	Omnivision Asset Management Report.	1	Apr 2015	A
TEF3225	Official Asset Management Report.	+	1 -	A
TEF3225 TEF3226	Omnivision Rallast Poport	1		
TEF3225 TEF3226 TEF3227	Omnivision Ballast Report	1 7	Apr 2015	
TEF3225 TEF3226 TEF3227 TEF3228	Introduction of PLPR inspection	7	Mar 2018	В
TEF3225 TEF3226 TEF3227 TEF3228 TEF3229	Introduction of PLPR inspection Contingency Measures Following Omnivision Recording Error - Record of Decisions Taken	7	Mar 2018 Sep 2015	B A
TEF3225 TEF3226 TEF3227 TEF3228	Introduction of PLPR inspection	7	Mar 2018	В

Number	Title	Issue	Issue Date	Price
TEF3239A	Management of gauge: field face to field face dimensions of inclined curved chamfered switches B - E	1	Jun 2012	Α
TEF3239B	Management of Gauge: Field Face to Field Face Dimensions of Inclinded Straight Chamfered Switches B - E	1	Jun 2012	А
TEF3239C	Management of Gauge: Field Face to Field Face Dimensions of Vertical Shallow Depth Switches AVS - DVS		Jun 2012	А
TEF3239D	Management of gauge: field face to field face dimensions of vertical shallow depth switches EVS - GVS	2	Feb 2015	Α
TEF3239E	Management of Gauge: Field Face to Field Face Dimensions of Vertical Full Depth Switches AV - DV	2	Feb 2015	Α
TEF3239F	Management of Gauge: Field Face to Field Face Dimensions of Vertical Full Depth Switches EV - GV	1	Jun 2012	Α
TEF3239G	Management of Gauge: Field Face to Field Face Dimensions of RT/NR60 switches C - E	1	Jun 2012	Α
TEF3239H	Management of Gauge: Field Face to Field Face Dimensions of NR60 switches F - G	1	Jun 2012	Α
TEF3240	Assessment of Minimum Permitted Rail Depth	1*	Sep 2013	Α
TEF3242	Level Crossing Vertical Profile Inspection Sheet (LXi29)	1	Jun 2012	Α
TEF3243	Level crossing Inspection Record Form	1	Jun 2012	Α
TEF3246	Certificate of Competence – Authorised Persons Levels 2, 3 and 4	2	Dec 2015	Α
TEF3247	Mobile Flashbutt Weld Worksite Planning Form	1*	Dec 2012	Α
TEF3248	Drainage Inspection Form	2*	Feb 2015	Α
TEF3249	Arc Welding Worksite Planning and Resource Request Form	1*	Jun 2013	Α
TEF3250	Post U15 Course Mentorship Form	1	Aug 2013	Α
TEF3251	Phoenix Probe Performance Checks	1	Jun 2015	Α
TEF3253	Switch Inspection Interval Risk Assessment	2*	Jun 2019	Α
TEF3254	Proposal for Track Refurbishment/Reactive Renewal S&C	1*	Sep 2015	Α
TEF3255	Specification for Track Refurbishment / Reactive Renewal S&C	2*	Dec 2019	Α
TEF3256	Train Borne Inspection RAM(T) Authorisation	2*	Jun 2017	Α
TEF3258	Risk Assessment Following Loss of Planned UTU inspection - Record of Decisions Taken and Mitigation Implemented	2	Mar 2020	А
TEF3260	Periodic PLPR Review	1	Mar 2016	Α
TEF3261	PLPR Exclusion File Change Request	2	Sep 2018	Α
TEF3262	S&C Design - Risk Categorisation Tool	3*	Dec 2019	Α
TEF3263	Track Geometry Recording RAM[T] Authorisation	1*	Jul 2016	Α
TEF3264	Assessment of Fusion Face Defects In Aluminothermic Welds	1	Dec 2016	Α
TEF3265	Certificate of Gauging Compatibility	2*	Sep 2019	Α
TEF3267	Manual Track Geometry Measurement – Method Selection Tool	2*	Jun 2017	Α
TEF3268	Cyclic Top Faults:scope, Check, Prevent and Signoff Form	2*	Jun 2017	Α
TEF3272	Initial ESR Calculation Form	1*	Mar 2019	Α
TEF3273	Initial Emergency Speed Restriction Installation Form	1*	Mar 2019	Α
TEF3274	UTU Investigation Request	1*	Mar 2020	Α
TEF3275	Recovery Request Form	1*	Mar2020	Α
TEF3276	Structural Expansion Joint Inspection Form	2*	Mar 2020	Α
TEF3277	Structural Expansion Joint Installation Form	2*	Mar 2020	Α
TEF3278	Modular S&C Risk Assessment Tool	1*	Sep 2019	Α
TEF3279	Longitudinal Bearer Management Plan	1	Mar 2020	A

^{*} These documents are in Excel format

NR/L3/TRK/0030 Reinstatement of Absolute Track Geometry (ATG) West Compliance Replaces
Coast Main Line (WCML) Routes Issue 2; Jun 17 02/09/17 NR/L3/TRK/0030 Iss 1; Jun 08

This procedure defines how Infrastructure Projects (IP) and other approved suppliers:

- · Manage the reinstatement of the ATG track alignment for plain line and Switch & Crossing (S&C)
- Will manage changes to the ATG Design
- Design track adjacent to ATG alignments

Price: D

NR/L3/TRK/055	Work Instructions for Ultrasonic Rail Testing Issue 3; Mar 20	Compliance	Replaces
		06/06/20	NR/L3/TRK/055 Iss 2; Sep 16

This document defines the ultrasonic inspection procedures to be used to inspect track as specified in NR/L2/TRK/001 Inspection and Maintenance of Permanent Way to detect cracks in the rail and prevent rail breaks

Price: C Standard only; Complete, G See below for details of modules and individual pricing

NR/L3/TRK/055/	Title	Issue	Issue Date	Price
U1	Ultrasonic Inspection of Fishplated Joints and Holes in Plane Line Using Hand Held Transducers.	1	Sep 2016	D

NR/L3/TRK/055/	Title	Issue	Issue Date	Price
U5	Ultrasonic Assessment of Rail Head Defects to Determine Horizontal Length and Vertical Depth of Reported Discontinuity.	1	Sep 2016	D
U6	Ultrasonic Inspection for Lack of Fusion of Aluminothermic Welds.	1	Sep 2016	С
U7	Rail Measurement	1	Sep 2016	С
U8	Conformation and Examination of Vertical Longitudinal Defects.	1	Sep 2016	С
U10	Ultrasonic Inspection of Adjustment Switches	1	Sep 2016	В
U15	Ultrasonic Inspection of Rail Using the Sperry Roller Search Unit Rail Testing System Including Identification & Sizing of 37° Suspects Reported by UTU	2	Mar 2020	D
U16	Ultrasonic inspection of Fishplated Rail Joints and Bolt Holes Using the Sperry Roller Search Unit Rail Testing System.	1	Sep 2016	D
U17	Ultrasonic Inspection of Rail Foot for Transverse Cracks Using Sperry Roller Search Unit Rail Testing System.	1	Sep 2016	С
U19	Ultrasonic Inspection of Switches and Crossings Including Bolt Holes Not at the Rail End.	1	Sep 2016	С
U20	Ultrasonic Testing Procedure for Bolted IsolierstoB IVB 30° Scarf Joints	1	Sep 2016	С

NR/L3/TRK/1010	Management of Responses to Extreme Weather Conditions at Structures, Earthworks and Other Key Locations	Compliance 26/08/08	Replaces NR/L3/MTC/TK0167 lss 1; Oct 07
	Issue 2; Aug 08		

This process outlines the roles and responsibilities for the maintenance organisation to manage the necessary actions in order to protect the line as a result of extreme weather conditions including water action (including flooding, storm, wave action, scour) at structures, earthworks and other key locations.

Price: D (Contains NR/BS/LI/292)

NR/L3/TRK/1011	Management of Permanent Way Inspections Issue 3; Aug 08	Compliance	Replaces
		26/08/08	See below

Replaces: NR/PRC/MTC/TK0070 Iss 1, NR/PRC/MTC/TRK/0075 Iss 2, NR/PRC/MTC/TK0135 Iss 1

This Procedure defines the standard process, roles and responsibilities for Permanent Way inspections on the network in accordance with Inspection and Maintenance of Permanent Way NR/L2/TRK/001 and Track Inspection Handbook NR/WI/TRK/001 and lineside standards as detailed in the references.

Price: D

NR/L3/TRK/1012	Management of Manual Ultrasonic Weld Testing	Compliance	Replaces
	Issue 2; Aug 08	26/08/08	NR/PRC/MTC/TK0084 Iss 1; Feb 06

This Procedure defines the standard process, roles and responsibilities for manual ultrasonic rail testing on the network in accordance with:

- NR/L2/TRK/001 Inspection and Maintenance of Permanent Way
- NR/L2/TRK/055 Rail Testing: Ultrasonic Procedures
- NR/SP/TRK/1110 Qualification and Certification of NDT personnel written practice Ultrasonic Testing

The procedure covers the initial creation of the testing programme through to removal or further management of the defect.

The procedure includes the monitoring and review of the programme.

Price: C

NR/L3/TRK/1013	Maintenance of Track Assets Issue 2; Aug 08	Compliance 26/08/08	Replaces NR/PRC/MTC/TK0136 lss 1
			NR/PRC/MTC/TK0127 Iss 2

The purpose of this document is to define the roles and responsibilities in the planning and undertaking of routine maintenance activities of track and lineside assets to fit in with the national planning process and timescales.

Price: C

NR/L3/TRK/1014	Management of Broken Rails Issue 3; Aug 08	Compliance	Replaces
		26/08/08	NR/L3/MTC/TK0068 Iss 2; Oct 07

This document defines the process to be adopted for the management of broken rails, including the recording of details and trend monitoring.

Price: B

NR/L3/TRK/1015	Management of Basic Visual Inspection Issue 5; Dec 19	Compliance 07/03/2020	Replaces NR/L3/TRK/1015 Iss 4; Mar 17
----------------	---	------------------------------	--

This modularised standard describes the management of Basic Visual Inspection by patrolling or other recognised alternative methods of providing tier 1 Safety Inspections

Price: B Standard only; Complete, D See below for details of modules and individual pricing

NR/L3/TRK/1015/	Description	Issue	Issue Date	Price
01	Track Patrolling	1	Sep 2015	С
02	Plain Line Pattern Recognition Introduction and Support	3	Dec 2019	В

TRK Level 3

NR/L3/TRK/1016 Managing the Raising / Removing of Track Speed Compliance Replaces
Restrictions and Inspecting the Line After Track Engineering 05/03/11 New at Issue 78
Work Issue 1; Dec 10

This document details the requirements for the management of competence, including training and certification, for persons who will be inspecting the track for the purpose of raising / removing speed restrictions and inspecting the line after track renewal, maintenance and refurbishment work.

Price: C

NR/L3/TRK/1017 Inspection for Raising/removing Speed Restrictions and Inspecting the Line After Track Renewal Work Issue 1; Dec 10 05/03/11 Replaces NR/L3/INI/CP0023 Iss 2; Jun 08

Track work affects each of the primary components of the Railway System: track, signalling, telecommunication, electrification systems, plant, and structures. This Network Rail standard specifies the process for inspecting track renewals work undertaken on Network Rail infrastructure. It specifies a structured, comprehensive and consistent approach that achieves compliance with the requirements of NR/L2/TRK/001/A01 Inspection and maintenance of permanent way - Inspection.

Price: C

NR/L3/TRK/1018 Inspection for Raising / Removing Speed Restrictions
And Inspecting the Line After Track Maintenance and
Refurbishment Work Issue 1; Dec 10

Compliance
05/03/11
New at Issue 78

This document details the requirements for persons who will be inspecting the permanent way for the purpose of raising / removing speed restrictions and inspecting the line after track maintenance and refurbishment work and gives the process to be applied when these activities are undertaken.

Price: C

NR/L3/TRK/1101 The Management of Rail Defect Removal Timescales
| Issue 3; Sep 10 | Compliance | Replaces | O4/09/10 | NR/L3/TRK/1101 Iss 2; Aug 08 | O4/09/10 | O4/0

This Procedure defines the process, roles and responsibilities in the management of occasional short term dispensations for the exceedance of maximum allowable timescales for the removal of discrete rail defects.

Price: C 🔳 Includes Excel Content

NR/L3/TRK/1102 Management of Rail Defects Issue 2; Aug 08 Compliance 26/08/08 Replaces NR/PRC/MTC/TK0069 Iss 1; Oct 06

This document details the procedure to be adopted for the management of rail defects.

Price: C

NR/L3/TRK/2049 Track Design Handbook Issue 14; Jun 17 Compliance Replaces
02/09/17 NR/L2/TRK/0049 Iss 13; Mar 16

This specification gives the requirements for the design of track alignments and layouts. Information provided on track geometry, the mathematics of track layouts, switch and crossing (S&C) assemblies, sleepers and rail fastenings is intended to ensure that designs take proper account of the speed of traffic.

Price: C Standard only; Complete, G See below for details of modules and individual pricing

NR/L3/TRK/2049/	Title	Issue	Issue Date	Price
mod01	Guidance and Principles	1	Mar 2016	D
mod02	Mathematics	1	Mar 2016	D
mod03	Assembly	1	Mar 2016	E
mod04	Components	1	Mar 2016	D
mod05	System Interfaces	2	Jun 2017	С
mod06	Miscellaneous	1	Mar 2016	С
mod07	Gauging	2	Jun 2017	В

NR/L3/TRK/2070 Design Specification S&C System:- NR60/HPSS and NR60/ Compliance Replaces
Hydrive Configurations Issue 1; Aug 07 31/08/07

To define the design specifications for NR60 / HPSS and NR60 / Hydrive configurations This document defines the interface dimensions for S&C components between the Track, Signalling and Electrification and Plant functions for these configurations.

Price: C

NR/L3/TRK/02201 Management of Risk Arising from Deferred Renewals (Track) Compliance Issue 1; Mar 17 Compliance New at Issue 103

This standard sets out how to manage the deferred renewal process and the actions required during each stage

TRK Level 3

NR/L3/TRK/3001	Standard Maintenance Procedure: Ordering of Switch and	Compliance	Replaces
	Crossing Components Issue 3; Aug 08	26/08/08	NR/L3/MTC/TK0122 Iss 2; Dec 07

The purpose of this document is to advise all parties within the maintenance function of their roles and responsibilities in the planning and ordering process for maintenance switch & crossing Units.

Price: C

NR/L3/TRK/3011 Management of Rail Stress and Critical Rail Temperatures | Compliance | Seplaces | Seplaces | Seplaces | NR/L3/MTC/TK0077 Iss 2; Oct 07

This Procedure defines the standard process, rolses and responsibilities related to the management of stress in rails.

Price: C

NR/L3/TRK/3012 Management of Hot Weather Precautions (Track) Compliance Replaces
| Issue 2; Aug 08 | 26/08/08 | NR/L3/MTC/TK0074 Iss 1; Dec 07 |

This Standard Maintenance Procedure details the roles and responsibilities within the Maintenance organisation in the management of weather precautions relating to hot weather situations.

Price: C

NR/L3/TRK/3013 Management of Cold Weather Precautions (Track) Compliance Issue 1; Oct 07 Compliance 26/08/08 Replaces NR/L3/MTC/TK0174 Iss 1; Oct 07

This Standard Maintenance Procedure details the roles and responsibilities within the maintenance organisation in the management of weather precautions relating to cold weather situations.

Price: C

NR/L3/TRK/3122 Management of Coal Mining Subsidence Affecting Track Compliance Replaces
Infrastructure Issue 1; Dec 09 06/03/10 New at Issue 74

This document gives direction and information to technicians, engineers and managers who are engaged in the management of coal mining subsidence affecting track infrastructure. Information includes how to interpret mining reports and other information provided by the Network Rail Principal Mining Engineer (PME).

Price: D

NR/L3/TRK/3201 Management of Tight Clearances and Track Position Compliance Issue 2; Aug 08 Replaces NR/L3/MTC/TK0071 Iss 1; Mar 08

This process outlines the requirements of the maintenance organisation to manage the monitoring and survey of track position relative to fixed structures, manage and undertake the work associated with the process in accordance with:

NR/L2/TRK/001 Inspection and Maintenance of Permanent Way

NR/L2/TRK/3201 Management of Tight Clearances and Track Position

Price: B

NR/L3/TRK/3202 Management of Track Geometry Recording and Remedial Actions Issue 3; Aug 08 Compliance 26/08/08 Replaces NR/PRC/MTC/TK0072 Issue 2; Apr 06

This procedure details how the Maintenance Organisation is to manage its responsibility for measurement of track geometry and for identifying and undertaking work arising.

Price: C

NR/L3/TRK/3220 Planning of On-track Machines Issue 3; Aug 08 Compliance 26/08/08 Replaces

NR/PRC/MTC/TK0002 Iss 1; Jun 06

The purpose of this document is to standardise the process, roles and responsibilities for the planning of On Track Machine (OTM) operations on the Network Rail network.

Price: C

NR/L3/TRK/3230 Control of On-track Machines Issue 2; Aug 08 Compliance 26/08/08 Replaces NR/PRC/MTC/TK0003 Iss 1; Jun 06

This procedure defines the standard process, roles and responsibilities for the control on site of on track machine operations in maintenance worksites.

Price: E (Contains NR/BS/LI/305)

NR/L3/TRK/3240	Preparation for use of On-track Machines Issue 2; Aug 08	Compliance	Replaces
		26/08/08	NR/PRC/MTC/TK0004 Iss 1; Jun 06

To ensure that tamping, stone blowing, dynamic track stabilisers and ballast regulating works deliver the required results in terms of agreed outputs, productivity, track geometry and longevity by mandating activities in the preparation of track for treatment with on-track machines (OTM). This maintenance procedure shall be used when planning, preparing & delivering OTM works and links to standard maintenance procedure NR/PRC/MTC/TK0002: "Planning of 'On-track' Machines".

Price: C

NR/L3/TRK/3241	Marking of Track for Tamping Machines Issue 3; Dec 19	Compliance	Replaces
		07/03/2020	NR/L3/TRK/3241 lss 2; Mar 19

This document is one of two related control documents, the other being NR/L3/TRK/3242, that specify correct and accurate track marking for On Track Machines (OTM). Consistent track marking:

- a) helps to avoid confusion between the operators and Network Rail (NR) Technical Staff about the work required;
- b) helps to reduce or remove damage to infrastructure and prevents delays;
- c) enables tamping closer to obstructions where previously whole sleepers may otherwise have been missed by the On Track Machine which leads to better quality, and more accurately tamped track; and
- d) provides intangible benefits of:
- increased engagement of the Track Geometry Supervisor (TGS) on site;
- · improved relationships and communication between NR and operators (external contractors) on site; and
- greater "buy-in" to the pre-site preparation and design process.

Price: D

NR/L3/TRK/3242	Marking of Track for Stoneblowing Machines Issue 1; Dec 11	Compliance 01/04/12	Replaces New at Issue 82
		01/04/12	140W at 10000 02

This standard is part of a pair of related standards, the other being NR/L3/TRK/3241, Marking of track for tamping machines, that specify correct and accurate track marking. Consistent track marking will:

- a) avoid confusion between the operators and Network Rail Technical Staff about the work required;
- b) reduce or remove damage to infrastructure, preventing delays caused due to overrun as the damage is repaired. Sometimes such damage necessitates planning of further shifts which further reduce access for other works;
- c) provide intangible benefits of:
- · increased engagement of the TQS on site;
- · improved relationships and communication between NR and operators (external contractors) on site;
- greater "buy-in" to the pre-site preparation and design process.

Price: D

NR/L3/TRK/3250	Post-work Activities Following Works Using On-track	Compliance	Replaces
	Maintenance Machines Issue 2; Aug 08	26/08/08	NR/PRC/MTC/TK0005
			Iss 1; Jun 06

To ensure that on track machine treatment works deliver the required results in terms of agreed outputs, productivity, track geometry and longevity by mandating activities after treatment has been completed.

Price: C

NR/L3/TRK/3260	Maintenance of an EPS (Enhanced Permissible Speed)	Compliance	Replaces
	Railway Issue 1; Mar 09	07/03/09	New at Issue 71

This document defines the roles, responsibilities and proces within the track maintenance delivery units for the maintenance of Enhanced Permissible (EPS) routes.

Price: C

NR/L3/TRK/3261	ATG (Absolute Track Geometry) Maintenance Process Using	Compliance	Replaces
	'ATG Geometry Methods' Issue 1; Mar 09	07/03/09	New at Issue 71

This document defines the roles, responsibilities and process within the track maintenance delivery unit to maintain track alignment using 'ATG Geometry methods.

Price: C

NR/L3/TRK/3262	ATG (Absolute Track Geometry) Maintenance Process Using	Compliance	Replaces
	'ATG Lite Method' Issue 1; Mar 09	07/03/09	New at Issue 71

This document defines the roles, responsibilities and process within the track maintenance delivery units to maintain track alignment using the 'ATG Lite method'.

Price: C

NR/L3/TRK/3310	Re-gauging of Switch Units – Field Face to Field Face	Compliance	Replaces
	Method Issue 1; Jun 12	31/06/12	New at Issue 84

This document defines the roles, responsibilities and process within the track maintenance delivery units to maintain track alignment using the 'ATG Lite method'.

NR/L3/TRK/3402	Welding Process – Repair of Wheelburns and Squats	Compliance	Replaces
	Issue 3; Dec 08	01/03/09	NR/WI/TRK/03402 Iss 2; Aug 06

The equipment and processes described in this Work Instruction are to be used by Network Rail and Contractor's welding staff when carrying out welding repairs to wheelburn and squat type defects in track.

Price: B

NR/L3/TRK/3405	Recording on Site Derailment Information Issue 2; Aug 08	Compliance	Replaces
		26/08/08	NR/L3/TRK/3405 Iss 1; Feb 07

The purpose of this standard is to confirm the standardised track information requirements to be collected after a derailment occurs.

Price: D

NR/L3/TRK/3406	Design, Installation and Maintenance of Modular Bearer	Compliance	Replaces
	Joints Issue 4; Sep 19	07/12/19	NR/L3/TRK/3406 Iss 3; Sep 18

This standard gives requirements for the design, installation and maintenance of modular Switch and Crossing systems.

The standard is split into modules for each aspect. The purpose of the document is to control the risk of the following failure modes occurring in modular S&C layouts:

- a) wide gauge;
- b) damaged and ineffective thread on dowels at the bearer joint;
- c) bearers cracking;
- d) screws breaking (in shear at end of thread or head breaking off);
- e) loose screws; and
- f) twist faults around joints.

NR/L3/TRK/3406/	Title (and any applicable Letters of Instruction)	Issue	Issue Date	Price
01	Design and Positioning of Bearer Joints in Modular Switch and Crossing Layouts	1	Sep 2019	С
02	Installation of Modular S&C	1 ¤	Sep 2018	С
03	Inspection and Maintenance of Modular Switch and Crossing Bearer Joints	1	Sep 2018	С

NR/L3/TRK/3407	Management of Rail Welding Issue 3; Aug 08	Compliance	Replaces
		26/08/08	NR/L3/MTC/TK0081 Iss 2: Oct 07

This procedure applies to all aluminothermic and arc welding activities. It sets out the arrangements through which Network Rail complies with the minimum requirements for the management of rail welding on the permanent way, and of any consequent actions.

Price: C

NR/L3/TRK/3415	Refurbishment of Switches and Crossings Issue 1; Dec 19	Compliance	Replaces
		07/12/2020	New at Issue 114

This document provides a process for the refurbishment of S&C assets. The aim of this process is to:

- a) increase levels of workforce safety during construction on S&C refurbishment sites;
- b) improve scoping and planning of S&C refurbishment works;
- c) improve quality of S&C refurbishment works;
- d) improve reliability of S&C assets following refurbishment works; and
- e) deliver life extension of S&C assets and lower whole life cost in accordance with the Track Asset Policy.

Price: D

NR/L3/TRK/3416	Management of Rails Ultrasonically Tested by the Ultrasonic	Compliance	Replaces
	Test Unit (UTU) Issue 1; Mar 20	06/06/2020	NR/L2/TRK/1120 Iss 2; Aug 08

This document provides a process for the management of UTU ultrasonic suspects and UTU ultrasonically untested track sections. This supports:

- a) the requirements outlined in NR/L2/TRK/001/06; and
- b) the Non-Actionable Repeat Marked Object (NARMO) process.

Price: D

NR/L3/TRK/3417	Specification, Installation and Maintenance of Managed	Compliance	Replaces
	Track Position Issue 1; Dec 19	07/03/2020	New at Issue 114

There are safety and performance benefits to retaining track to an approved design alignment.

The purpose of this document is to provide:

- a) a more robust means of control for controlling track position and clearances; and
- b) a process for specifying, installing and maintaining track to a Managed Track Position (MTP).

NR/L3/TRK/3510	Rail Friction Management Issue 2; Sep 11	Compliance	Replaces
		03/09/11	NR/L3/TRK/3510 lss 1; Mar 11

This standard gives the minimum requirements for the installation, inspection, filling and maintenance of rail-mounted rail head friction management systems designed and approved for Network Rail's permanent way.

Price: B Standard only; Complete, E See below for details of modules and individual pricing

NR/L3/TRK/3510/	Title (and any applicable Letters of Instruction)	Issue	Issue Date	Price
A01	Lubrication of Plain Line Running Rails, S&C and Check Rails (Contains NR/BS/LI/305)	1	Mar 2011	D
B01	Use of Top of Rail Friction Modifiers (Contains NR/BS/LI/305)	1	Mar 2011	D
C01	Use of Traction Gel Applicators	1	Sep 2011	С

NR/L3/TRK/3530	Track Lubricants Issue 1; Jun 12	Compliance	Replaces
		01/09/12	New at Issue 84

Correct selection and use of track lubricants contributes to delivery of asset safety, reliability and life cycle cost reduction, by managing the friction at key track component interfaces and at the wheel-rail interface.

This product specification defines the minimum requirements for track lubricants used by Network Rail to lubricate:

- Running rails and check rails in plain line curves / switches and crossings;
- · Switch and crossing slidechairs;
- Fishplated joints.

Price: B Standard only; Complete D See below for details of modules and individual pricing

NR/L3/TRK/3530/	Title	Issue	Issue Date	Price
A01	Curve Lubricants	1	Jun 2012	С
B01	S&C Slidechair Lubricants	1	Jun 2012	С
C01	Fishplated Joint Lubricants	1	Jun 2012	В

NR/L3/TRK/3701	Preparation of Site Specific Method Statement for Rail	Compliance	Replaces
	Delivery Issue 2; Aug 08	26/08/08	NR/PRC/MTC/TK0060
			Iss 1; Oct 05

To provide a site specific method statement to complement national delivery service's generic method statements for the delivery of rail to maintenance worksites.

Price: D

NR/L3/TRK/4004	Switch & Crossing Assemblies Issue 3; Dec 19	Compliance	Replaces
		07/03/2020	NR/L3/TRK/4004 Iss 2; Mar 11

This standard is intended to control the risk of incorrect components and processes being specified during the manufacture and assembly of switches and crossings (S&C).

It refers to component specifications and controls found in other Network Rail standards. It specifies the components and processes that are subject to individual and collective product acceptance. It specifies the controls in place intended to minimise the risk from non-standard designs of S&C.

Price: E

01/09/12 New at Issue 84

This standard specifies the requirements for managing the installation, inspection, maintenance of track assets at operational level crossing infrastructure. It demonstrates that level crossing systems are compliant with legislation, reliable and safe.

Price: E

NR/L3/TRK/6001	Management of a Problem Statement Issue 2; Aug 08	Compliance 26/08/08	Replaces NR/SP/TRK/6001	
			lss 1: Feb 07	

The purpose of the document is to define:

- the process for the identification and development of a problem statement
- the information which must be presented to support a problem statement.

Price: C

NR/L3/TRK/6002	The Specification and Design of Plain Line Track Renewals	Compliance	Replaces
	Issue 2; Aug 08	26/08/08	NR/L3/TRK/6002 Iss 1; Oct 07

The purpose of the document is to define the procedure to be used for the specification and design of plain line track renewals that are required to address asset condition.

Work Inst / Guidance

NR/L3/TRK/7002 Reporting of Permanent Way Failures and Incidents
Issue 2; Aug 08 Compliance Replaces
26/08/08 NR/L3/TRK/7002 Iss 1; Mar 08

This document describes a numerical system for Hazard Ranking of Permanent Way failures and incidents. The system is based on the principles of the Network Rail Standard RT/E/S/10047: Management of Safety Related Reports for Signalling and Operational Telecom (S&T), which ranks failures and incidents on a scale of 0 to 228 based on impact to operational safety.

Price: B

NR/L3/TRK/7004 Track Standard Drawings (RE/PW Series) Issue 3; Mar 11 Compliance 04/06/11 Replaces NR/L2/TRK/7004 Iss 2; Aug 08

The purpose of this standard is to specify a consistent presentational style for the production of Network Rail Standard Track Component and General Arrangement Drawings.

Price: D

NR/L3/TRK/7005 Track Quality Requirements at Wheel Impact Load Detection Compliance System Locations Issue 1; Dec 17 Compliance New at Issue 106

Wheel Impact Load Detection systems, such as Gotcha, identify vehicles with significant wheel defects and produce real-time information. This allows the risk of track damage or derailment to be reduced through identifying trains with wheel defects which are then run at slower speed or, in extreme cases, stopped.

Failure to maintain the track in accordance with this document will result in equipment being switched off, and track damaging wheelsets going undetected, which could result in broken rails and derailment.

Price: C

NR/L3/TRK/7006 Creation and Application of Initial ESR Design Issue 1; Mar 19 Compliance 06/03/21 Replaces

New st Issue 111

This document provides a process for completing an initial emergency speed restriction to support the control of the hazards associated with a train exceeding an emergency speed restriction, allowing the safe passage of rail traffic.

Price: C

Work Instructions

NR/WI/TRK/03401 Welding Process – Use of Welding Tents Issue 2; Feb 07 Compliance Replaces
NR/WI/TRK/03401 Iss 1; Jan 06

The equipment and processes described in this Business Process Document are to be used by Network Rail and Contractors welding staff for the protection from the weather of staff, materials and worksites whilst installing aluminothermic welds.

Price: C

NR/WI/TRK/03404 Welding Process – Use of Welding Umbrella and Support Compliance Replaces
Clamp Issue 1; Feb 07

The equipment and processes described in this work instruction are to be used by Network Rail and Contractor's welding staff for the protection from the weather of staff, materials and worksites whilst installing aluminothermic welds and carrying out maintenance arc welding.

Price: C

Guidance Notes

NR/GN/OTK/5000 Index of Off Track Drawings Issue 1; Jun 19 Compliance Replaces
N/A New at Issue 112

This guidance note provides the index and version control for:

- · drainage and Off track standard drawings; and
- · drainage and Off track bowtie risk management diagrams.

Price: B

NR/GN/OTK/6201 How to Manage Invasive, Non-Native and Harmful Plants Compliance Replaces
Issue 1; Mar 19 New at Issue 111

This work instruction provides the methods and techniques for identifying, recording and managing infestations of invasive, non- native species (INNS) and harmful plants for those who undertake vegetation management activities on or near Network Rail Infrastructure.

Price: C

NR/GN/OTK/6202 Protecting Railway Assets During Vegetation Work Compliance Replaces
| Issue 1; Mar 19 N/A New at Issue 111

Wood waste generated from vegetation management can become hazardous when left on the lineside and when large amounts of cut material is collected or processed in one location.

NR/GN/TRK/058 S&C Track Design Good Practice Guide Issue 1; Dec 16 Compliance Replaces
N/A New at Issue 102

This guidance note enables better specification and design of S&C, leading to a significant improvement in layout performance, reliability, longevity and safety.

It also forms part of Infrastructure Projects - Track's 'Safe by Design' initiative to

- Drive safety by design across the National S&C Programme
- · Lead the optimal specification for S&C renewals and refurbishment
- · Evolve design philosophy nationwide and
- Drive S&C system reliability.

Price: F

NR/GN/TRK/059	Delivering High Quality S&C Renewals Issue 1; Jun 17	Compliance	Replaces
		N/A	New at Issue 104

This document forms part of a comprehensive set of resources available to the Supply Chain Community involved in the Specification, Design, Manufacture and Installation of Switch and Crossings on Network Rail Controlled Infrastructure. Its aim is to provide instruction, reference, guidance and training in the fulfilment of providing a consistent and quality service in the delivery of Switch and Crossings to our customers.

Price: E

NR/GN/TRK/060	A Guide to Track Geometry Trend Analysis as a Precursor to	Compliance	Replaces
	Speed Restrictions Issue 1; Jun 17	N/A	New at Issue 104

This guidance document enables the identification of potential speed restriction and track safety related risks, through data analysis so that appropriate remedial or preventative actions can be applied (short/medium/long-term) to manage poor track conditions and reduce the likelihood of an unsafe condition or a speed restriction being imposed.

Price: B

Associated Document

NR/GN/TRK/060/PG	A Guide to Track Geometry Trend Analysis as a Precursor to	Compliance	Replaces
	Speed Restrictions Issue 1; Jun 17	N/A	New at Issue 104

Best practice guide to track geometry trend analysis

Price: E

NR/GN/TRK/065	NR 60 Mark 2 Standardised S&C – Assembly and	Compliance	Replaces
	Maintenance Issue 2; Sep 19	N/A	NR/GN/TRK/065 Iss 1; Sep 18

The purpose of this document is to provide guidance on the NR60 Mark 2 Standardised S&C System to:

- improve confidence in the system;
- · increase reliability and productivity; and
- mitigate risks caused by installation errors introduced during assembly.

Price: D

NR/GN/TRK/7001	Index of Track Work Information Sheets (TWI)	Compliance	Replaces
	Issue 16: Sep 19	N/A	NR/GN/TRK/7001 Iss 15: Sep 18

This Guidance Note provides the index and version control to the Track Work Information Sheets (TWIs) to be used in connection with Standard Maintenance Procedures, Method Statements, Work Instructions and Track Training Framework training documentation.

Price: D Standard only; Complete Phone Additional video content 💻 available in some modules, see page 15 for further information. See below for details of modules and individual pricing

NR/GN/TRK/7001	Title	Issue	Issue Date	Price	Videos
TWI 2B001	How to Open out and Box in	1	Mar 2005	Α	
TWI 2B002	How to Recognise Wet Bed Formation	1	Mar 2005	Α	
TWI 2B003	How to Prepare Trial Holes	1	Mar 2005	Α	
TWI 2B004	How to Regulate Ballast by Hand	2	Feb 2013	Α	1
TWI 2B005	How to Prevent Wet Bed Formation	1	Mar 2005	Α	
TWI 2B006	How to Treat Wet Beds Manually	3	Jul 2013	В	1
TWI 2B007	How to Dig Out Contaminated Ballast	1	Mar 2005	Α	
TWI 2B008	How to Recognise Ballast Type	1	Mar 2005	Α	
TWI 2B016	How to Maintain Ash Ballasted Track	1	Mar 2005	Α	
TWI 2C001	How to Change Fishplates	1	Mar 2005	Α	
TWI 2C002	How to Replace a Baseplate Plain Line	1	Mar 2005	Α	
TWI 2C003	How to Remove and Fit Screw Type Fastenings	1	Mar 2005	Α	
TWI 2C004	How to Remove and Fit Spike Fastenings	1	Mar 2005	Α	
TWI 2C007	How to Remove Seized Fastenings	1	Mar 2005	Α	
TWI 2C008	How to Install Maintenance Fastenings	1	Mar 2005	Α	
TWI 2C009	How to Fit an Insulator	1	Mar 2005	Α	

NR/GN/TRK/7001	Title	Issue	Issue Date	Price	Videos
TWI 2C010	How to Install and Maintain Bullhead Keys	1	Mar 2005	Α	
TWI 2C012	How to Replace Pads	1	Mar 2005	Α	
TWI 2C013	How to Install a Standard AS Chairscrew	1	Mar 2005	Α	
TWI 2C014	How to Referrule	1	Mar 2005	Α	
TWI 2C015	How to Install Long Chairscrews	1	Mar 2005	Α	
TWI 2C016	How to Install a Maintenance Screw	1	Mar 2005	Α	
TWI 2C018	How to Recognise Inclined and Vertical Rail	1	Mar 2005	Α	
TWI 2C020	How to Replace a Fishbolt	1	Mar 2005	Α	
TWI 2C021	How to Recognise Fishbolt Types	1	Mar 2005	A	
TWI 2C023	How to Recognise Fishplate Types	1	Mar 2005	Α	
TWI 2C024	How to Recognise Translate Types	1	Mar 2005	Α	
TWI 2C025	How to Change a Check Block Bolt	1	Mar 2005	Α	
TWI 2C027-2G032	How to Maintain Insulated Block Joints	2	Jun 2013	D	1
TWI 2C030	How to Fit a Multi-Groove Locking (MGL) Pin	1	Mar 2005	A	· .
TWI 2C031	How to Recognise a Broken Chair or Baseplate	1	Mar 2005	Α	
TWI 2C032	How to Maintain Direct Fastenings	1	Mar 2005	Α	
TWI 2C032	How to Install Maintenance Coils or Inserts	1	Mar 2005	Α	
TWI 2C033	How to Prevent Rail Creep	1	Mar 2005	A	
TWI 2C036	How to Carry out a Gap Survey and Rail Adjusting on Jointed Track	5	Apr 2015	C	1
TWI 2C037	How to Recognise Pad Failure	1	Mar 2005	A	
TWI 2C038	How to Recognise Faul Failure How to Fit and Remove Rail Anchors	2	Mar 2012	A	
TWI 2C040	How to Recognise Fastenings	1	Mar 2005	В	
TWI 2C043	How to Carry out Basic Maintenance of Track Fastenings	1	Mar 2005	A	
TWI 2C044	How to Maintain Tight Joints	1	Mar 2005	A	
TWI 2C045		1	Mar 2005	A	
TWI 2C046	How to Recognise, Specify and Order Rail Pads How to Use a Track Jack	1	Mar 2005	A	
TWI 2G001	How to Understand Critical Rail Temperature (CRT)	1	Mar 2005	A	
TWI 2G002	How to Recognise and Use Insulated Tools	1	Mar 2005	A	
TWI 2G003	How to Necognise and ose insulated roots How to Measure Voids	1	Mar 2005	A	
TWI 2G004	How to Use an Ironman	1	Mar 2005	A	
TWI 2G005	How to Use a Trolley	1	Mar 2005	A	
TWI 2G007	How to Detect and Avoid Cables	1	Mar 2005	Α	
TWI 2G007	How to Recognise and Avoid Traction Return Bonds	1	Mar 2005	Α	
TWI 2G009	How to Identify Types of Welds	1	Mar 2005	A	
TWI 2G003	How to Use a Rail Saw	1	Mar 2005	Α	
TWI 2G011	How to Use a Rail Drill	1	Mar 2005	Α	
TWI 2G012	How to Replace a Pot	1	Mar 2005	Α	
TWI 2G013	How to Avoid Detection Failure	1	Mar 2005	Α	
TWI 2G014	How To Use a Cross Level Transfer Gauge	1	Mar 2005	Α	
TWI 2G015	How to Use a Sighting Board	1	Mar 2005	Α	
TWI 2G016	How to Install Emergency Bridging Pieces	1	Mar 2005	Α	
TWI 2G017	How to Recognise a Potential Buckle Site	1	Mar 2005	Α	
TWI 2G018	How to Install an Emergency Indicator	3	Apr 2015	В	1
TWI 2G019	How to Apply a Speed Restriction in an Emergency	1	Mar 2005	Α	
TWI 2G020	How to Install and Remove a Temporary AWS Magnet	3	Apr 2015	С	1
TWI 2G022	How to Erect Speed Restriction Boards	2	Nov 2013	С	1
TWI 2G028	How to Use a Vibrating Plate Compactor	1	Mar 2005	Α	
TWI 2G029	How to Cold Expand Fishbolt Holes in Rail	2	Aug 2017	С	
TWI 2G030	How to Deal with Cracked or Broken Fishplates	1	Mar 2005	Α	
TWI 2G033	How to Install or Replace an end Post in Jointed Track	1	Mar 2005	Α	
TWI 2G035	How to Recognise Types of Insulated Joints	1	Mar 2005	A	
TWI 2G036	How to Lift and Pack a Rail Joint	3	Sep 2014	С	1
TWI 2G037	How to Install Emergency Clamped Fishplates	1	Mar 2005	A	
TWI 2G040	How to Repair Lipping at an IBJ	1	Mar 2005	A	
TWI 2G040	How to Install a Temporary Joint	1	Mar 2005	A	
TWI 2G042	How to Carry out Flame Cutting (Burning)	1	Mar 2005	Α	
TWI 2G043	How to Carry out Disc Cutting Rail	1	Mar 2005	Α	
TWI 2G044	How to Deal with a Defective Rail	2	May 2007	A	
TWI 2G045	How to Recognise Rolling Contact Fatigue (RCF)	1	Mar 2005	A	
TWI 2G046	How to Move Rail Manually	1	Mar 2005	Α	
TWI 2G047	How to Measure Rail Depth	1	Mar 2005	A	
			1 2000	1	I

NR/GN/TRK/7001	Title	Issue	Issue Date	Price	Videos
TWI 2G048	How to Recognise Rail Wear	1	Mar 2005	Α	
TWI 2G049	How to Carry out Rail End Preparation	1	Mar 2005	A	
TWI 2G050	How to Measure and Define Rail Temperature	1	Mar 2005	Α	
TWI 2G052	How to Recognise Wheel Burns	1	Mar 2005	Α	
TWI 2G055	How to Recognise a Twist Rail	1	Mar 2005	Α	
TWI 2G056	How to Dig a Cutter Bar Trench	1	Mar 2005	Α	
TWI 2G057	How to Use Track Circuit Operating Clips	1	Mar 2005	Α	
TWI 2G061	How to Recognise Gauge Spread	1	Mar 2005	Α	
TWI 2G063	How to Install a Gauge Stop	1	Mar 2005	Α	
TWI 2G064	How to Regauge Plain Line	1	Mar 2005	В	
TWI 2G065	How to Install and Maintain a Tie Bar	1	Mar 2005	A	
TWI 2G065	How to Remove an AD or BJB Sleeper	1	Mar 2005	A	
TWI 2G068	How to Secure Sleepers at the Lineside	1	Mar 2005	A	
TWI 2G000	How to Determine and Carry out Torque Settings	1	Mar 2005	A	
TWI 2G070	How to Maintain Buffer Stops	1	Mar 2005	A	
TWI 2G071	How to Remove and Dispose of Scrap and Debris	1	Mar 2005	A	
TWI 2G072	How to Inspect a Conductor Rail	1	Mar 2005	A	
TWI 2G073	How to Maintain Slab Track	1	Mar 2005	A	
		-			
TWI 2G075 TWI 2G076	How to Maintain a Sand Drag How to Manage Sidewear	1	Mar 2005 Mar 2005	A	
TWI 2G076	How to Manage Sidewear How to Lubricate a Continuous Check Rail	1	Mar 2005	A	
		-			
TWI 2G078	How to Work with DC Electrification	1	Mar 2005	Α	
TWI 2G079	How to Work with AC Electrification	1	Mar 2005	Α	
TWI 2G082	How to Use Rail Skates	1	Mar 2005	Α	
TWI 2G084	How to Use Rail Scooters	1	Mar 2005	Α	
TWI 2G085	How to Record Track Defects and Other Problems	1	Mar 2005	A	
TWI 2G086	Competency Requirements	1	Mar 2005	Α	
TWI 2G092	How to Use a Dynamic Track Gauge	1	Mar 2005	A	
TWI 2G093	Erection / Dismantling of Fusion Welding Tent	2	Dec 2006	Α	
TWI 2G094	Erection / Dismantling of Sheerspeed Welding Tent	2	Dec 2006	Α	
TWI 2G095	Erection / Dismantling of Welding Umbrella and Support	2	Dec 2006	Α	
TWI 2L001	How to Clean a Ballast Shoulder	1	Mar 2005	Α	
TWI 2L002	How to Maintain a Cess	1	Mar 2005	A	
TWI 2L003	How to Install a Fence	2	Nov 2014	В	
TWI 2L004	How to Maintain a Fence	2	Dec 2014	В	
TWI 2L005	How to Carry out Weedkilling	1	Mar 2005	A	
TWI 2L007	How to Maintain Signs	1	Mar 2005	A	
TWI 2L008	How to Inspect Class III Boundary Measures	1	Mar 2017	C	
TWI 2P002	How to Drill Other Than Normal Grade Rail	1	Mar 2005	Α	0
TWI 2P003	How to Lubricate Fishplates	5	Oct 2015	C	3
TWI 2P004	How to Turn Rail Upright	1	Mar 2005	Α	
TWI 2P005	How to Recognise Sleeper Types	1	Mar 2005	A	
TWI 2P006	How to Tighten Plain Line Rail Fastenings	1	Mar 2005	В	
TWI 2P007	How to Identify Rail Section and Steel	1	Mar 2005	A	
TWI 2P008	How to Recognise Rail Defects by Visual Inspection	1	Mar 2005	В	
TWI 2P009	How to Maintain a Rail Flange Lubricator	1	Mar 2005	Α	
TWI 2P010	How to Move Rail	1	Mar 2005	Α	
TWI 2P011	How to Install Rail (in CWR)	1	Mar 2005	Α	_
TWI 2P012	How to Inspect, Adjust and Maintain Adjustment Switches	3	Feb 2014	С	1
TWI 2P014	How to Understand Stressing	1	Mar 2005	В	
TWI 2P014	How to Use Sidearms And Rollers	1	Mar 2005	Α	
TWI 2P015	How to Carry out Stressing Plain Line	1	Mar 2005	Α	
TWI 2P016	How to Use a Rail Tensor	1	Mar 2005	Α	
TWI 2P017	How to Carry out Unclipping and Clipping up of Flat Bottom Rail	1	Mar 2005	Α	
TWI 2P018	How to Recognise Track Type	1	Mar 2005	Α	
TWI 2P020	How to Measure the Switch Toe Opening	1	Mar 2005	A	
TWI 2P021	How to Recognise Longitudinal Timber Deterioration	1	Mar 2005	A	
TWI 2P023	How to Recognise Seized Joints	1	Mar 2005	A	
TWI 2P024	How to Repair Seized (Frozen) Joints	1	Mar 2005	A	
TWI 2P025	How to Recognise Plain Line Joint Defects	1	Mar 2005	Α	
TWI 2P026	How to Carry out Joint Straightening	2	Jun 2017	В	1
TWI 2P027	How to Maintain Joints	1	Mar 2005	Α	
TWI 2P029	How to Change a Rail in Jointed Plain Line Track	1	Mar 2005	В	

TWI 201900	NR/GN/TRK/7001	Title	Issue	Issue Date	Price	Videos
TWO PROPESS New To Recognise Currier Bound Sisepsers 1 Mer 2005 A	TWI 2P030	How to Carry out Resleepering	1	Mar 2005	Α	
TWW 2PR022 Nov To Recognise that Types of Controls Storper 1			<u> </u>			
TWM 2003			1			
TWI 2006	TWI 2P033		1	Mar 2005	Α	
TWI 2006	TWI 2P035		1	Mar 2005	Α	
More 2007			2		С	1
TWI 2019	TWI 2P037		1	Mar 2005	Α	
TWO 20041	TWI 2P038		1	Mar 2005	Α	
TWI 2P042	TWI 2P040	·	2	Sep 2014	В	1
TWI 2P042	TWI 2P041	How to Adjust Sleeper Spacing	1	Mar 2005	Α	
TWI 2P045	TWI 2P042		1	Mar 2005	В	
TWI 2P045	TWI 2P043a	How to Change a Concrete Sleeper by Hand	2	Mar 2012	В	1
TWI 2P046	TWI 2P043b		4	Apr 2015	В	1
TWI 2P048 How to Recognise End Bourd Sileepiers 1 More 10 Change a Flain Line Basepitate or Chair Will 2P048 How to Recognise and Describe SGC Bearers 1 More 2005 A TWI 25003 How to Recognise Switch Typos 1 More 2005 A TWI 25003 How to Recognise Switch Typos 1 More 2005 A TWI 25006 How to Change Blocks in S&C Bearers 1 More 2005 A TWI 25006 How to Change Blocks in S&C Bearers 1 More 2005 A TWI 25006 How to Change Blocks in S&C Bearers 1 More 2005 A TWI 25006 How to Change Blocks in S&C Bearerings 1 More 2005 A TWI 25006 How to Recognise Streenghened S&C 1 More 2005 A TWI 25007 How to Recognise Streenghened S&C 1 More 2005 A TWI 25009 How to Replace Basepitates or Chairs in S&C 1 More 2005 A TWI 25009 How to Replace Basepitates or Chairs in S&C 1 More 2005 A TWI 25010 How to Replace Blace Blocks in S&C 1 More 2005 A TWI 25010 How to Replace Blace Blocks in S&C 1 More 2005 A TWI 25011 How to Replace Blace Blocks and S&C 1 More 2005 A TWI 25011 How to Replace Blace Blocks Block	TWI 2P044	How to Maintain Guard Rail	1	Mar 2005	Α	
TWI 25002	TWI 2P046	How to Move Short Rail Lengths	1	Mar 2005	Α	
TWI 25002	TWI 2P047	How to Recognise End Bound Sleepers	1	Mar 2005	Α	
TWI 25003	TWI 2P048	How to Change a Plain Line Baseplate or Chair	3	Feb 2013	В	1
TWI 25004 How to Change Blocks in S&C 1 Mar 2005 A 1 Mar 2005 A 1 Move to Change Blocks in S&C 1 Mar 2005 A 1 Mar 2005 A 1 Move to Change Blocks in S&C 2 Move the S&C 2 Mo	TWI 2S002	How to Recognise and Describe S&C Bearers	1	Mar 2005	Α	
TWI 25005			1			
TWI 25006	TWI 2S004		1			
TWI 25007	TWI 2S005	How to Change Blocks in S&C	1	Mar 2005	Α	
TWI 25007			1			
TWI 25008	TWI 2S007	How to Recognise Strengthened S&C	1	Mar 2005	Α	
TWI 25010	TWI 2S008		1	Mar 2005	Α	
TWI 25013	TWI 2S009	How to Replace Baseplates in S&C	1	Mar 2005	Α	
TWI 25014	TWI 2S010		1	Mar 2005	В	
TWI 2S014 How to Pull through S&C Timbers 1 Mar 2005 A TWI 2S015 How to Recognise Bolt Failure 1 Mar 2005 A TWI 2S018 How to Replace a Fishplated Common Crossing 1 Mar 2005 B TWI 2S019 How to Maintain Built up Crossings 1 Mar 2005 A TWI 2S019 How to Maintain Catchpoints and Spring Points 1 Mar 2005 A TWI 2S026 How to Recognise Types of Crossing 1 Mar 2005 A TWI 2S031 How to Replace a Check Rail in S&C 1 Mar 2005 A TWI 2S033 How to Change a Rail in CWR 1 Mar 2005 A TWI 2S032 How to Carry out a Complete Treatment of Switches on Timber Bearers 4 Jun 2014 D 1 TWI 2S037 How to Maintain Pry Slide Inserts 1 Apr 2005 A TWI 2S039 How to Install End Plates 1 Apr 2005 A TWI 2S049 How to Maintain Hand Points 1 Mar 2005 A TWI 2S048 How to Treat a Hogged Switch Ra	TWI 2S013		1	Mar 2005	Α	
TWI 25016 How to Replace a Single Stud Bolt 1 Mar 2005 A TWI 25018 How to Replace a Fishplated Common Crossing 1 Mar 2005 B TWI 25019 How to Maintain Built up Crossings 1 Mar 2005 A TWI 25021 How to Maintain Catchpoints and Spring Points 1 Mar 2005 A TWI 25030 How to Replace a Check Rail in S&C 1 Mar 2005 A TWI 25031 How to Change a Rail in CWR 1 Mar 2005 A TWI 25033 How to Change a Rail in CWR 1 Mar 2005 A TWI 25033 How to Carry out a Complete Treatment of Switches on Timber Bearers 4 Jun 2014 D 1 TWI 25036 How to Maintain Dry Slide Inserts 1 Apr 2005 A TWI 25040 How to Maintain Hand Points 1 Mar 2005 A TWI 25044 How to Regauge a Turnout 1 Mar 2005 A TWI 25049 How to Regulage a Turnout 1 Mar 2005 A TWI 25049 How to Replace a Sac M	TWI 2S014		1	Mar 2005	Α	
TWI 25016 How to Replace a Single Stud Bolt 1 Mar 2005 A TWI 25018 How to Replace a Fishplated Common Crossing 1 Mar 2005 B TWI 25019 How to Maintain Built up Crossings 1 Mar 2005 A TWI 25021 How to Recognise Types of Crossing 1 Mar 2005 A TWI 25026 How to Replace a Check Rail in S&C 1 Mar 2005 A TWI 25031 How to Replace a Check Rail in S&C 1 Mar 2005 A TWI 25032 How to Change a Rail in CWR 1 Mar 2005 A TWI 25033 How to Carry out a Complete Treatment of Switches on Timber Bearers 4 Jun 2014 D 1 TWI 25036 How to Maintain Dry Slide Insents 1 Apr 2005 A TWI 25040 How to Maintain End Plates 1 Apr 2005 A TWI 25044 How to Regauge a Turnout 1 Mar 2005 A TWI 25049 How to Reguinge a Turnout 1 Mar 2005 A TWI 25049 How to Replace a S&C Mainte	TWI 2S015	How to Recognise Bolt Failure	1	Mar 2005	Α	
TWI 2S018 How to Replace a Fishplated Common Crossing 1 Mar 2005 A TWI 2S019 How to Maintain Built up Crossings 1 Mar 2005 A TWI 2S021 How to Recognise Types of Crossing 1 Mar 2005 A TWI 2S026 How to Maintain Catchpoints and Spring Points 1 Mar 2005 A TWI 2S031 How to Replace a Check Rail in S&C 1 Mar 2005 A TWI 2S032 How to Change a Rail in CWR 1 Mar 2005 A TWI 2S033 How to Change a Rail in CWR 1 Mar 2005 A TWI 2S036 How to Maintain Dry Slide Inserts 1 Apr 2005 A TWI 2S037 How to Maintain Hand Points 1 Apr 2005 A TWI 2S040 How to Maintain Hand Points 1 Mar 2005 A TWI 2S044 How to Regauge a Turnout 1 Mar 2005 A TWI 2S049 How to Regauge a Turnout 1 Mar 2005 A TWI 2S049 How to Secure Points out of Use – Selecting and Fitting the Correct Clip and Scot	TWI 2S016		1	Mar 2005	Α	
TWI 25021 How to Recognise Types of Crossing 1 Mar 2005 A TWI 25026 How to Maintain Catchpoints and Spring Points 1 Mar 2005 A TWI 25031 How to Replace a Check Rail in S&C 1 Mar 2005 A TWI 25032 How to Change a Rail in CWR 1 Mar 2005 A TWI 25033 How to Change a Rail in CWR 1 Mar 2005 A TWI 25033 How to Change a Rail in CWR 1 Mar 2005 A TWI 25037 How to Maintain Dry Slide Inserts 1 Apr 2005 A TWI 25038 How to Install End Plates 1 Apr 2005 A TWI 25038 How to Install End Plates 1 Apr 2005 A TWI 25040 How to Maintain Hand Points 1 Mar 2005 A TWI 25044 How to Treat a Hogged Switch Rail 1 Mar 2005 A TWI 25044 How to Regauge a Turnout 1 Mar 2005 A TWI 25048 How to Assess Basic S&C Maintenance Needs 1 Mar 2005 A TWI 25049 How to Secure Points out of Use - Selecting and Fitting the Correct Clip and Scotch 2 Aug 2014 B TWI 25055 How to Fit the Balfour Beatrly Scotch Assembly to Secure Switches out of Use 1 Mar 2005 A TWI 25059 How to Replace a Switch Heater Pad or Cartridge 1 Mar 2005 A TWI 25059 How to Replace a Switch Heater Pad or Cartridge 1 Mar 2005 A TWI 25059 How to Replace a Switch Heater Pad or Cartridge 1 Mar 2005 A TWI 25071 How to Maintain a Swing Nose Crossing 1 Mar 2005 A TWI 25071 How to Maintain a Swing Nose Crossing 1 Mar 2005 A TWI 25072 How to Maintain a Swing Nose Crossing 1 Mar 2005 A TWI 25075 How to Maintain a Swing Nose Crossing 1 Mar 2005 A TWI 25075 How to Maintain a Swing Nose Crossing 1 Mar 2005 A TWI 25075 How to Maintain a Swing Nose Crossing 1 Mar 2005 A TWI 25075 How to Maintain a Continuous Check Rail 1 Mar 2005 A TWI 25075 How to Maintain a Continuous Check Rail 1 Mar 2005 A TWI 25075 How to Maintain a Continuous Check Chair 1 Mar 2005 A TWI 25075 How to Repaire a Sacc Check Chair 1 Mar 2005 A TWI 25075 How t	TWI 2S018		1	Mar 2005	В	
TWI 25021 How to Recognise Types of Crossing 1 Mar 2005 A TWI 25026 How to Maintain Catchpoints and Spring Points 1 Mar 2005 A TWI 25031 How to Replace a Check Rail in S&C 1 Mar 2005 A TWI 25032 How to Change a Rail in CWR 1 Mar 2005 A TWI 25033 How to Change a Rail in CWR 1 Mar 2005 A TWI 25033 How to Change a Rail in CWR 1 Mar 2005 A TWI 25037 How to Maintain Dry Slide Inserts 1 Apr 2005 A TWI 25038 How to Install End Plates 1 Apr 2005 A TWI 25038 How to Install End Plates 1 Apr 2005 A TWI 25040 How to Maintain Hand Points 1 Mar 2005 A TWI 25044 How to Treat a Hogged Switch Rail 1 Mar 2005 A TWI 25044 How to Regauge a Turnout 1 Mar 2005 A TWI 25048 How to Assess Basic S&C Maintenance Needs 1 Mar 2005 A TWI 25049 How to Secure Points out of Use - Selecting and Fitting the Correct Clip and Scotch 2 Aug 2014 B TWI 25055 How to Fit the Balfour Beatrly Scotch Assembly to Secure Switches out of Use 1 Mar 2005 A TWI 25059 How to Replace a Switch Heater Pad or Cartridge 1 Mar 2005 A TWI 25059 How to Replace a Switch Heater Pad or Cartridge 1 Mar 2005 A TWI 25059 How to Replace a Switch Heater Pad or Cartridge 1 Mar 2005 A TWI 25071 How to Maintain a Swing Nose Crossing 1 Mar 2005 A TWI 25071 How to Maintain a Swing Nose Crossing 1 Mar 2005 A TWI 25072 How to Maintain a Swing Nose Crossing 1 Mar 2005 A TWI 25075 How to Maintain a Swing Nose Crossing 1 Mar 2005 A TWI 25075 How to Maintain a Swing Nose Crossing 1 Mar 2005 A TWI 25075 How to Maintain a Swing Nose Crossing 1 Mar 2005 A TWI 25075 How to Maintain a Continuous Check Rail 1 Mar 2005 A TWI 25075 How to Maintain a Continuous Check Rail 1 Mar 2005 A TWI 25075 How to Maintain a Continuous Check Chair 1 Mar 2005 A TWI 25075 How to Repaire a Sacc Check Chair 1 Mar 2005 A TWI 25075 How t	TWI 2S019		1	Mar 2005	Α	
TWI 25031	TWI 2S021		1	Mar 2005	Α	
TWI 25032	TWI 2S026	How to Maintain Catchpoints and Spring Points	1	Mar 2005	Α	
TWI 25033	TWI 2S031	How to Replace a Check Rail in S&C	1	Mar 2005	Α	
TWI 25037 How to Maintain Dry Slide Inserts 1 Apr 2005 A TWI 25038 How to Install End Plates 1 Apr 2005 A TWI 25040 How to Maintain Hand Points 1 Mar 2005 A TWI 25044 How to Treat a Hogged Switch Rail 1 Mar 2005 A TWI 25048 How to Regauge a Turnout 1 Mar 2005 A TWI 25048 How to Regauge a Turnout 1 Mar 2005 A TWI 25049 How to Secure Points out of Use – Selecting and Fitting the Correct Clip and Scotch 2 Aug 2014 B TWI 25055 How to Fit the Balfour Beatty Scotch Assembly to Secure Switches out of Use 1 Mar 2005 A TWI 25056 How to Maintain Switch Diamonds 1 Mar 2005 A TWI 25057 How to Replace a Switch Heater Pad or Cartridge 1 Mar 2005 A TWI 25059 How to Inspect Switch Heater Pad or Cartridge 1 Mar 2005 A TWI 25071 How to Maintain a Swing Nose Crossing 1 Mar 2005 A TWI 25073 How to Maintain a Continuous Check Rail 1 Mar 2005 A TWI 25073 How to Maintain a Continuous Check Rail 1 Mar 2005 A TWI 25074 How to Replace an S&C Check Chair 1 Mar 2005 A TWI 25075 How to Replace an S&C Check Chair 1 Mar 2005 A TWI 25077 How to Recognise Baseplates and Chairs in S&C 1 Mar 2005 A TWI 25079 How to Provide Manual Assistance to S&C Tamping 1 Mar 2005 A TWI 25080 How to Provide Manual Assistance to S&C Tamping 1 Mar 2005 A TWI 25080 How to Change a Half Set of Switches on Timber Bearers 2 Feb 2013 C TWI 25083 How to Repair a Common Crossing Nose and Wingrail Using BV1000 2 Sep 2014 B TWI 25081 How to Repair a Switch Blade Using BV1000 2 Sep 2014 B TWI 25081 How to Permanently Mark out a Curve for Tamping 1 Mar 2005 A TWI 25083 How to Permanently Mark out a Curve for Tamping 1 Mar 2005 A TWI 25083 How to Permanently Mark out a Curve for Tamping 1 Mar 2005 A TWI 25081 How to Permanently Mark out a Curve for Tamping 1 Mar 2005 A TWI 25081 How to Permanently Mark out a Curve	TWI 2S032	How to Change a Rail in CWR	1	Mar 2005	Α	
TWI 25038 How to Install End Plates 1 Apr 2005 A TWI 25040 How to Maintain Hand Points 1 Mar 2005 A TWI 25044 How to Treat a Hogged Switch Rail 1 Mar 2005 A TWI 25048 How to Regauge a Turnout 1 Mar 2005 A TWI 25049 How to Assess Basic S&C Maintenance Needs 1 Mar 2005 A TWI 25052 How to Secure Points out of Use – Selecting and Fitting the Correct Clip and Scotch 2 Aug 2014 B TWI 25055 How to Fit the Balfour Beatty Scotch Assembly to Secure Switches out of Use 1 Mar 2005 A TWI 25056 How to Maintain Switch Diamonds 1 Mar 2005 A TWI 25057 How to Replace a Switch Heater Pad or Cartridge 1 Mar 2005 A TWI 25059 How to Inspect Switch Heaters 1 Mar 2005 A TWI 25071 How to Maintain a Swing Nose Crossing 1 Mar 2005 A TWI 25071 How to Maintain a Continuous Check Rail 1 Mar 2005 A	TWI 2S033	How to Carry out a Complete Treatment of Switches on Timber Bearers	4	Jun 2014	D	1
TWI 2S040 How to Maintain Hand Points 1 Mar 2005 A TWI 2S044 How to Treat a Hogged Switch Rail 1 Mar 2005 A TWI 2S048 How to Regauge a Turnout 1 Mar 2005 A TWI 2S049 How to Assess Basic S&C Maintenance Needs 1 Mar 2005 A TWI 2S052 How to Secure Points out of Use – Selecting and Fitting the Correct Clip and Scotch 2 Aug 2014 B TWI 2S055 How to Fit the Balfour Beatty Scotch Assembly to Secure Switches out of Use 1 Mar 2005 A TWI 2S056 How to Maintain Switch Diamonds 1 Mar 2005 A TWI 2S057 How to Replace a Switch Heater Pad or Cartridge 1 Mar 2005 A TWI 2S059 How to Inspect Switch Heaters 1 Mar 2005 A TWI 2S071 How to Maintain a Swing Nose Crossing 1 Mar 2005 A TWI 2S072 How to Handle S&C 1 Mar 2005 A TWI 2S073 How to Maintain a Continuous Check Rail 1 Mar 2005 A TWI	TWI 2S037	How to Maintain Dry Slide Inserts	1	Apr 2005	Α	
TWI 25044 How to Treat a Hogged Switch Rail 1 Mar 2005 A TWI 25048 How to Regauge a Turnout 1 Mar 2005 A TWI 25049 How to Assess Basic S&C Maintenance Needs 1 Mar 2005 A TWI 25052 How to Secure Points out of Use – Selecting and Fitting the Correct Clip and Scotch 2 Aug 2014 B TWI 25055 How to Fit the Balfour Beatty Scotch Assembly to Secure Switches out of Use 1 Mar 2005 A TWI 25056 How to Maintain Switch Diamonds 1 Mar 2005 A TWI 25057 How to Replace a Switch Heater Pad or Cartridge 1 Mar 2005 A TWI 25059 How to Inspect Switch Heaters 1 Mar 2005 A TWI 25071 How to Maintain a Swing Nose Crossing 1 Mar 2005 A TWI 25072 How to Handle S&C 1 Mar 2005 A TWI 25073 How to Maintain a Continuous Check Rail 1 Mar 2005 A TWI 25074 How to Replace an S&C Check Chair 1 Mar 2005 A <t< td=""><td>TWI 2S038</td><td>How to Install End Plates</td><td>1</td><td>Apr 2005</td><td>Α</td><td></td></t<>	TWI 2S038	How to Install End Plates	1	Apr 2005	Α	
TWI 2S048 How to Regauge a Turnout 1 Mar 2005 A TWI 2S049 How to Assess Basic S&C Maintenance Needs 1 Mar 2005 A TWI 2S052 How to Secure Points out of Use – Selecting and Fitting the Correct Clip and Scotch 2 Aug 2014 B TWI 2S055 How to Fit the Balfour Beatty Scotch Assembly to Secure Switches out of Use 1 Mar 2005 A TWI 2S056 How to Maintain Switch Diamonds 1 Mar 2005 A TWI 2S057 How to Replace a Switch Heater Pad or Cartridge 1 Mar 2005 A TWI 2S059 How to Inspect Switch Heaters 1 Mar 2005 A TWI 2S071 How to Maintain a Swing Nose Crossing 1 Mar 2005 A TWI 2S072 How to Handle S&C 1 Mar 2005 A TWI 2S073 How to Maintain a Continuous Check Rail 1 Mar 2005 A TWI 2S074 How to Replace an S&C Check Chair 1 Mar 2005 A TWI 2S075 How to Recognise Baseplates and Chairs in S&C 1 Mar 2005 A <tr< td=""><td>TWI 2S040</td><td>How to Maintain Hand Points</td><td>1</td><td>Mar 2005</td><td>Α</td><td></td></tr<>	TWI 2S040	How to Maintain Hand Points	1	Mar 2005	Α	
TWI 2S049 How to Assess Basic S&C Maintenance Needs 1 Mar 2005 A TWI 2S052 How to Secure Points out of Use – Selecting and Fitting the Correct Clip and Scotch 2 Aug 2014 B TWI 2S055 How to Fit the Balfour Beatty Scotch Assembly to Secure Switches out of Use 1 Mar 2005 A TWI 2S056 How to Maintain Switch Diamonds 1 Mar 2005 A TWI 2S057 How to Replace a Switch Heater Pad or Cartridge 1 Mar 2005 A TWI 2S059 How to Inspect Switch Heaters 1 Mar 2005 A TWI 2S071 How to Maintain a Swing Nose Crossing 1 Mar 2005 A TWI 2S072 How to Handle S&C 1 Mar 2005 A TWI 2S073 How to Replace an S&C Check Chair 1 Mar 2005 A TWI 2S074 How to Install a Rail Seating Pad in S&C 1 Mar 2005 A TWI 2S075 How to Install a Rail Seating Pad in S&C 1 Mar 2005 A TWI 2S077 How to Recognise Baseplates and Chairs in S&C 1 Mar 2005 A	TWI 2S044	How to Treat a Hogged Switch Rail	1	Mar 2005	Α	
TWI 2S052 How to Secure Points out of Use – Selecting and Fitting the Correct Clip and Scotch 2 Aug 2014 B TWI 2S055 How to Fit the Balfour Beatty Scotch Assembly to Secure Switches out of Use 1 Mar 2005 A TWI 2S056 How to Maintain Switch Diamonds 1 Mar 2005 A TWI 2S057 How to Replace a Switch Heater Pad or Cartridge 1 Mar 2005 A TWI 2S059 How to Inspect Switch Heaters 1 Mar 2005 A TWI 2S071 How to Maintain a Swing Nose Crossing 1 Mar 2005 A TWI 2S072 How to Handle S&C 1 Mar 2005 A TWI 2S073 How to Maintain a Continuous Check Rail 1 Mar 2005 A TWI 2S074 How to Replace an S&C Check Chair 1 Mar 2005 A TWI 2S075 How to Install a Rail Seating Pad in S&C 1 Mar 2005 A TWI 2S076 How to Recognise Baseplates and Chairs in S&C 1 Mar 2005 A TWI 2S077 How to Provide Manual Assistance to S&C Tamping 1 Mar 2005 A<	TWI 2S048	How to Regauge a Turnout	1	Mar 2005	Α	
TWI 2S055 How to Fit the Balfour Beatty Scotch Assembly to Secure Switches out of Use 1 Mar 2005 A TWI 2S056 How to Maintain Switch Diamonds 1 Mar 2005 A TWI 2S057 How to Replace a Switch Heater Pad or Cartridge 1 Mar 2005 A TWI 2S059 How to Inspect Switch Heaters 1 Mar 2005 A TWI 2S071 How to Maintain a Swing Nose Crossing 1 Mar 2005 A TWI 2S072 How to Handle S&C 1 Mar 2005 A TWI 2S073 How to Maintain a Continuous Check Rail 1 Mar 2005 A TWI 2S074 How to Replace an S&C Check Chair 1 Mar 2005 A TWI 2S075 How to Install a Rail Seating Pad in S&C 1 Mar 2005 A TWI 2S077 How to Recognise Baseplates and Chairs in S&C 1 Mar 2005 A TWI 2S080 How to Provide Manual Assistance to S&C Tamping 1 Mar 2005 A TWI 2S081 How to Change a Half Set of Switches on Timber Bearers 2 Feb 2013 C 1 <	TWI 2S049	How to Assess Basic S&C Maintenance Needs	1	Mar 2005	Α	
TWI 2S055 How to Fit the Balfour Beatty Scotch Assembly to Secure Switches out of Use 1 Mar 2005 A TWI 2S056 How to Maintain Switch Diamonds 1 Mar 2005 A TWI 2S057 How to Replace a Switch Heater Pad or Cartridge 1 Mar 2005 A TWI 2S059 How to Inspect Switch Heaters 1 Mar 2005 A TWI 2S071 How to Maintain a Swing Nose Crossing 1 Mar 2005 A TWI 2S072 How to Handle S&C 1 Mar 2005 A TWI 2S073 How to Maintain a Continuous Check Rail 1 Mar 2005 A TWI 2S074 How to Replace an S&C Check Chair 1 Mar 2005 A TWI 2S075 How to Install a Rail Seating Pad in S&C 1 Mar 2005 A TWI 2S077 How to Recognise Baseplates and Chairs in S&C 1 Mar 2005 A TWI 2S080 How to Provide Manual Assistance to S&C Tamping 1 Mar 2005 A TWI 2S081 How to Change a Half Set of Switches on Timber Bearers 2 Feb 2013 C 1 <	TWI 2S052	How to Secure Points out of Use – Selecting and Fitting the Correct Clip and Scotch	2	Aug 2014	В	
TWI 25057 How to Replace a Switch Heater Pad or Cartridge 1 Mar 2005 A TWI 25059 How to Inspect Switch Heaters 1 Mar 2005 A TWI 25071 How to Maintain a Swing Nose Crossing 1 Mar 2005 A TWI 25072 How to Handle S&C 1 Mar 2005 A TWI 25073 How to Maintain a Continuous Check Rail 1 Mar 2005 A TWI 25074 How to Replace an S&C Check Chair 1 Mar 2005 A TWI 25075 How to Install a Rail Seating Pad in S&C 1 Mar 2005 A TWI 25077 How to Recognise Baseplates and Chairs in S&C 1 Mar 2005 A TWI 25079 How to Provide Manual Assistance to S&C Tamping 1 Mar 2005 A TWI 25080 How to Stoneblow S&C Using Hand-Held Stoneblowers 1 Mar 2005 A TWI 25081 How to Change a Half Set of Switches on Timber Bearers 2 Feb 2013 C 1 TWI 25082 How to Repair a Common Crossing Nose and Wingrail Using BV1000 1 Aug 2013 B	TWI 2S055		1	Mar 2005	Α	
TWI 25059 How to Inspect Switch Heaters 1 Mar 2005 A TWI 25071 How to Maintain a Swing Nose Crossing 1 Mar 2005 A TWI 25072 How to Handle S&C 1 Mar 2005 A TWI 25073 How to Maintain a Continuous Check Rail 1 Mar 2005 A TWI 25074 How to Replace an S&C Check Chair 1 Mar 2005 A TWI 25075 How to Install a Rail Seating Pad in S&C 1 Mar 2005 A TWI 25077 How to Recognise Baseplates and Chairs in S&C 1 Mar 2005 A TWI 25079 How to Provide Manual Assistance to S&C Tamping 1 Mar 2005 A TWI 25080 How to Stoneblow S&C Using Hand-Held Stoneblowers 1 Mar 2005 A TWI 25081 How to Change a Half Set of Switches on Timber Bearers 2 Feb 2013 C 1 TWI 25082 How to Repair a Common Crossing Nose and Wingrail Using BV1000 1 Aug 2013 B 1 TWI 25083 How to Permanently Mark out a Curve for Tamping 1 Mar 2005 A	TWI 2S056	How to Maintain Switch Diamonds	1	Mar 2005	Α	
TWI 2S071 How to Maintain a Swing Nose Crossing 1 Mar 2005 A TWI 2S072 How to Handle S&C 1 Mar 2005 A TWI 2S073 How to Maintain a Continuous Check Rail 1 Mar 2005 A TWI 2S074 How to Replace an S&C Check Chair 1 Mar 2005 A TWI 2S075 How to Install a Rail Seating Pad in S&C 1 Mar 2005 A TWI 2S077 How to Recognise Baseplates and Chairs in S&C 1 Mar 2005 A TWI 2S079 How to Provide Manual Assistance to S&C Tamping 1 Mar 2005 A TWI 2S080 How to Stoneblow S&C Using Hand-Held Stoneblowers 1 Mar 2005 A TWI 2S081 How to Change a Half Set of Switches on Timber Bearers 2 Feb 2013 C 1 TWI 2S082 How to Repair a Common Crossing Nose and Wingrail Using BV1000 1 Aug 2013 B 1 TWI 2S083 How to Permanently Mark out a Curve for Tamping 1 Mar 2005 A	TWI 2S057	How to Replace a Switch Heater Pad or Cartridge	1	Mar 2005	Α	
TWI 2S072 How to Handle S&C 1 Mar 2005 A TWI 2S073 How to Maintain a Continuous Check Rail 1 Mar 2005 A TWI 2S074 How to Replace an S&C Check Chair 1 Mar 2005 A TWI 2S075 How to Install a Rail Seating Pad in S&C 1 Mar 2005 A TWI 2S077 How to Recognise Baseplates and Chairs in S&C 1 Mar 2005 A TWI 2S079 How to Provide Manual Assistance to S&C Tamping 1 Mar 2005 A TWI 2S080 How to Stoneblow S&C Using Hand-Held Stoneblowers 1 Mar 2005 A TWI 2S081 How to Change a Half Set of Switches on Timber Bearers 2 Feb 2013 C 1 TWI 2S082 How to Repair a Common Crossing Nose and Wingrail Using BV1000 1 Aug 2013 B 1 TWI 2S083 How to Repair a Switch Blade Using BV1000 2 Sep 2014 B 1 TWI 2T001 How to Permanently Mark out a Curve for Tamping 1 Mar 2005 A	TWI 2S059	How to Inspect Switch Heaters	1	Mar 2005	Α	
TWI 2S073 How to Maintain a Continuous Check Rail 1 Mar 2005 A TWI 2S074 How to Replace an S&C Check Chair 1 Mar 2005 A TWI 2S075 How to Install a Rail Seating Pad in S&C 1 Mar 2005 A TWI 2S077 How to Recognise Baseplates and Chairs in S&C 1 Mar 2005 A TWI 2S079 How to Provide Manual Assistance to S&C Tamping 1 Mar 2005 A TWI 2S080 How to Stoneblow S&C Using Hand-Held Stoneblowers 1 Mar 2005 A TWI 2S081 How to Change a Half Set of Switches on Timber Bearers 2 Feb 2013 C 1 TWI 2S082 How to Repair a Common Crossing Nose and Wingrail Using BV1000 1 Aug 2013 B 1 TWI 2S083 How to Repair a Switch Blade Using BV1000 2 Sep 2014 B 1 TWI 2T001 How to Permanently Mark out a Curve for Tamping 1 Mar 2005 A	TWI 2S071	How to Maintain a Swing Nose Crossing	1	Mar 2005	Α	
TWI 2S074 How to Replace an S&C Check Chair 1 Mar 2005 A TWI 2S075 How to Install a Rail Seating Pad in S&C 1 Mar 2005 A TWI 2S077 How to Recognise Baseplates and Chairs in S&C 1 Mar 2005 A TWI 2S079 How to Provide Manual Assistance to S&C Tamping 1 Mar 2005 A TWI 2S080 How to Stoneblow S&C Using Hand-Held Stoneblowers 1 Mar 2005 A TWI 2S081 How to Change a Half Set of Switches on Timber Bearers 2 Feb 2013 C 1 TWI 2S082 How to Repair a Common Crossing Nose and Wingrail Using BV1000 1 Aug 2013 B 1 TWI 2S083 How to Repair a Switch Blade Using BV1000 2 Sep 2014 B 1 TWI 2T001 How to Permanently Mark out a Curve for Tamping 1 Mar 2005 A	TWI 2S072	How to Handle S&C	1	Mar 2005	Α	
TWI 2S075 How to Install a Rail Seating Pad in S&C 1 Mar 2005 A TWI 2S077 How to Recognise Baseplates and Chairs in S&C 1 Mar 2005 A TWI 2S079 How to Provide Manual Assistance to S&C Tamping 1 Mar 2005 A TWI 2S080 How to Stoneblow S&C Using Hand-Held Stoneblowers 1 Mar 2005 A TWI 2S081 How to Change a Half Set of Switches on Timber Bearers 2 Feb 2013 C 1 TWI 2S082 How to Repair a Common Crossing Nose and Wingrail Using BV1000 1 Aug 2013 B 1 TWI 2S083 How to Repair a Switch Blade Using BV1000 2 Sep 2014 B 1 TWI 2T001 How to Permanently Mark out a Curve for Tamping 1 Mar 2005 A	TWI 2S073	How to Maintain a Continuous Check Rail	1	Mar 2005	Α	
TWI 2S077 How to Recognise Baseplates and Chairs in S&C 1 Mar 2005 A TWI 2S079 How to Provide Manual Assistance to S&C Tamping 1 Mar 2005 A TWI 2S080 How to Stoneblow S&C Using Hand-Held Stoneblowers 1 Mar 2005 A TWI 2S081 How to Change a Half Set of Switches on Timber Bearers 2 Feb 2013 C 1 TWI 2S082 How to Repair a Common Crossing Nose and Wingrail Using BV1000 1 Aug 2013 B 1 TWI 2S083 How to Repair a Switch Blade Using BV1000 2 Sep 2014 B 1 TWI 2T001 How to Permanently Mark out a Curve for Tamping 1 Mar 2005 A		How to Replace an S&C Check Chair	1	Mar 2005	Α	
TWI 2S077 How to Recognise Baseplates and Chairs in S&C 1 Mar 2005 A TWI 2S079 How to Provide Manual Assistance to S&C Tamping 1 Mar 2005 A TWI 2S080 How to Stoneblow S&C Using Hand-Held Stoneblowers 1 Mar 2005 A TWI 2S081 How to Change a Half Set of Switches on Timber Bearers 2 Feb 2013 C 1 TWI 2S082 How to Repair a Common Crossing Nose and Wingrail Using BV1000 1 Aug 2013 B 1 TWI 2S083 How to Repair a Switch Blade Using BV1000 2 Sep 2014 B 1 TWI 2T001 How to Permanently Mark out a Curve for Tamping 1 Mar 2005 A	TWI 2S075	How to Install a Rail Seating Pad in S&C	1	Mar 2005	Α	
TWI 2S079 How to Provide Manual Assistance to S&C Tamping 1 Mar 2005 A TWI 2S080 How to Stoneblow S&C Using Hand-Held Stoneblowers 1 Mar 2005 A TWI 2S081 How to Change a Half Set of Switches on Timber Bearers 2 Feb 2013 C 1 TWI 2S082 How to Repair a Common Crossing Nose and Wingrail Using BV1000 1 Aug 2013 B 1 TWI 2S083 How to Repair a Switch Blade Using BV1000 2 Sep 2014 B 1 TWI 2T001 How to Permanently Mark out a Curve for Tamping 1 Mar 2005 A		-	1			
TWI 2S080 How to Stoneblow S&C Using Hand-Held Stoneblowers 1 Mar 2005 A TWI 2S081 How to Change a Half Set of Switches on Timber Bearers 2 Feb 2013 C 1 TWI 2S082 How to Repair a Common Crossing Nose and Wingrail Using BV1000 1 Aug 2013 B 1 TWI 2S083 How to Repair a Switch Blade Using BV1000 2 Sep 2014 B 1 TWI 2T001 How to Permanently Mark out a Curve for Tamping 1 Mar 2005 A			1			
TWI 2S081 How to Change a Half Set of Switches on Timber Bearers 2 Feb 2013 C 1 TWI 2S082 How to Repair a Common Crossing Nose and Wingrail Using BV1000 1 Aug 2013 B 1 TWI 2S083 How to Repair a Switch Blade Using BV1000 2 Sep 2014 B 1 TWI 2T001 How to Permanently Mark out a Curve for Tamping 1 Mar 2005 A			1			
TWI 2S082 How to Repair a Common Crossing Nose and Wingrail Using BV1000 1 Aug 2013 B 1 TWI 2S083 How to Repair a Switch Blade Using BV1000 2 Sep 2014 B 1 TWI 2T001 How to Permanently Mark out a Curve for Tamping 1 Mar 2005 A			2		-	1
TWI 2S083 How to Repair a Switch Blade Using BV1000 2 Sep 2014 B 1 TWI 2T001 How to Permanently Mark out a Curve for Tamping 1 Mar 2005 A						1
TWI 2T001 How to Permanently Mark out a Curve for Tamping 1 Mar 2005 A				1 -		1
				<u> </u>		
	TWI 2T003	How to Link Site Conditions to Alignment		Mar 2005	Α	

NR/GN/TRK/7001	Title	Issue	Issue Date	Price	Videos
TWI 2T007	How to Carry out Measured Shovel Packing (MSP)	5	Feb 2014	С	1
TWI 2T008	How to Prepare Track for Tamping	1	Mar 2005	A	
TWI 2T009	How to Recognise Cyclic Top	1	Mar 2005	Α	
TWI 2T010	How to Carry out Kango Packing	2 ¤	Mar 2012	В	
TWI 2T010a	How to Carry out Orbital Tamper Packing	1	Jun 2013	В	1
TWI 2T012	How to Carry out Lift and Pack Plain Line	1	Dec 2011	В	1
TWI 2T013	How to Lift and Pack Plain Line	1	Mar 2005	Α	-
TWI 2T014	How to Lift and Pack S&C	1	Mar 2005	Α	
TWI 2T018	How to Prepare Track for Stoneblowing	1	Mar 2005	Α	
TWI 2T019	How to Lower Track Under Traffic	1	Mar 2005	Α	
TWI 2T020	How to Look After Track After Lifting and Packing or Tamping	1	Mar 2005	Α	
TWI 2T023	How to Repair Misalignments by Hand	1	Mar 2005	Α	
TWI 2T024	How to Measure and Define Twist	1	Mar 2005	Α	
TWI 2T025	How to Carry out Hand-Held Stoneblowing on Plain Line	2	Jan 2016	Α	
TWI 2T026	How to Repair a Level 2 Exceedence	1	Mar 2005	Α	
TWI 3B002	How to Decide on Ballast Depth	1	Mar 2005	Α	
TWI 3B003	How to Understand Blanket Design	1	Mar 2005	Α	
TWI 3B004	How to Plan Ballast Regulation	1	Mar 2005	Α	
TWI 3B006	How to Manage Multiple Wet Bed Formation	1	Mar 2005	Α	
TWI 3B007	How to Carry out a Maintenance Ballast Drop	1	Mar 2005	Α	
TWI 3B008	How to Order Ballast	1	Mar 2005	Α	
TWI 3B009	How to Assess the Suitability of Stone	1	Mar 2005	Α	
TWI 3B010	How to Assess the Condition of Ballast	1	Mar 2005	Α	
TWI 3B011	How to Carry out Machine Reballasting	1	Mar 2005	Α	
TWI 3B013	How to Manage Subsidence	1	Mar 2005	В	
TWI 3B014	How to Prepare Track for the Ballast Regulator	1	Mar 2005	Α	
TWI 3B015	How to Glue Ballast	1	Mar 2005	Α	
TWI 3B016	How to Regulate Ballast by Machine	1	Mar 2005	Α	
TWI 3B017	How to Assess the Quantity of Ballast Required for Maintenance	1	Mar 2005	Α	
TWI 3B018	How (& when) to Use Geotextiles	1	Mar 2005	Α	
TWI 3B019	How to Maintain a Syphon	1	Mar 2005	Α	
TWI 3B020	How to Clear a Culvert	1	Mar 2005	Α	
TWI 3B021	How to Manage Sub-Standard Ballast Depths	1	Mar 2005	Α	
TWI 3B022	How to Carry out Mechanical Ballast Cleaning	1	Mar 2005	Α	
TWI 3C003	How to Specify and Order Baseplates	1	Mar 2005	Α	
TWI 3C008	How to Order Pandrol Clips	1	Mar 2005	Α	
TWI 3C011	How to Specify the Correct Type of Insulator	1	Mar 2005	Α	
TWI 3C015	How to Manage Rail Creep	1	Mar 2005	Α	
TWI 3C025	How to Assess the Condition of Timber Sleepers and Bearers	1	Mar 2005	Α	
TWI 3C026	How to Manage Dynamic Gauge Spread in Sleepered Track	1	Mar 2005	Α	
TWI 3C029	How to Decide Whether To Use Serviceable Material	1	Mar 2005	Α	
TWI 3C031	How to Assess and Manage the Life of Concrete Sleepers	1	Mar 2005	Α	
TWI 3C032	How to Specify the Correct Type of Sleeper	1	Mar 2005	Α	
TWI 3C034	How to Manage Concrete Sleepered Track	1	Mar 2005	Α	
TWI 3C035	How to Repair a Concrete Sleeper or Slab Fastening	1	Mar 2005	Α	
TWI 3C038	How to Order Large Track Components	1	Mar 2005	Α	
TWI 3G002	How to Decide on an Appropriate "Condition of Track" Speed Restriction	1	Mar 2005	Α	
TWI 3G003	How Line Speeds Are Determined	1	Mar 2005	Α	
TWI 3G006	How to Manage Permanent Increases in Line Speed	1	Mar 2005	Α	
TWI 3G008	How to Manage a Change in Traffic	1	Mar 2005	Α	
TWI 3G010	How to Decide on Whether to Use Steel Sleepers	1	Mar 2005	Α	
TWI 3G012	How to Install Cross-Track Ducts	1	Mar 2005	Α	
TWI 3G013	How to Manage Track with 3rd Rail Electrification	1	Mar 2005	Α	
TWI 3G014	How to Manage Track under OLE	1	Mar 2005	Α	
TWI 3G015	How to Order Fastenings	1	Mar 2005	Α	
1 1 1 1 3 3 3 3 3	How to Manage BR1 Track	1	Mar 2005	Α	
TWI 3G016					
	How to Order and Plan a Materials Train	1	Mar 2005	Α	
TWI 3G016		2	Mar 2005 Sep 2005	A	
TWI 3G016 TWI 3G017	How to Order and Plan a Materials Train				
TWI 3G016 TWI 3G017 TWI 3G018	How to Order and Plan a Materials Train How to Maintain a Foot Crossing	2	Sep 2005	Α	

NR/GN/TRK/7001	Title	Issue	Issue Date	Price	Videos
TWI 3G024	How to Manage Exceptionally Low Temperatures	1	Mar 2005	Α	
TWI 3G025	How to Manage Exceptionally Hot Weather	1	Mar 2005	Α	
TWI 3G026	How to Manage Hot Weather	1	Mar 2005	Α	
TWI 3G027	How to Manage Snow	1	Mar 2005	Α	
TWI 3G028	How to Manage Hot Weather Patrolling	1	Mar 2005	Α	
TWI 3G030	How to Manage a Reported Buckle	1	Mar 2005	Α	
TWI 3G031	How to Prevent Track Buckles	1	Mar 2005	Α	
TWI 3G032	How to Repair a Buckle	1	Mar 2005	Α	
TWI 3G033	How to Manage Alignment Faults	1	Mar 2005	Α	
TWI 3G034	How to Manage a Minor Derailment	1	Mar 2005	Α	
TWI 3G038	How to Manage a Blockade	1	Mar 2005	Α	
TWI 3G040	How to Plan a Blockade of the Line	1	Mar 2005	Α	
TWI 3G044	How to Manage a Watchman	1	Mar 2005	Α	
TWI 3G045	How to Manage a Bad Ride Report	1	Mar 2005	Α	
TWI 3G046	How to Manage Cab Riding	1	Mar 2005	Α	
TWI 3G047	How to Inspect a Closed Railway Prior to Re-opening to Traffic	1	Mar 2005	Α	
TWI 3G048	How to Inspect a Culvert	1	Mar 2005	Α	
TWI 3G053	How to Manage Track Geometry	1	Mar 2005	Α	
TWI 3G055	How to Carry out Reprofiling of the Railhead	1	Mar 2005	A	
TWI 3G059	How to Assess the Number of Wagons Needed to Contain Spent Ballast	1	Mar 2005	Α	
TWI 3G060	How to Relay by Hand	1	Mar 2005	Α	
TWI 3G063	How to Relay Between Platforms	1	Mar 2005	Α	
TWI 3G065	How to Design Temporary Track Alignment	1	Mar 2005	Α	
TWI 3G066	How to Install a Built up S&C Layout	1	Mar 2005	Α	
TWI 3G070	How to Plan and Carry out Propelling	1	Mar 2005	Α	
TWI 3G073	How to Decide on Whether to Use a Wide Gap Weld	1	Mar 2005	Α	
TWI 3G077	How to Maintain Non-Ballasted Track	1	Mar 2005	Α	
TWI 3G079	How to Manage Maintenance on a Single Line	1	Mar 2005	Α	
TWI 3G082	How to Manage Rapid Response	1	Mar 2005	Α	
TWI 3G083	How to Decide on Whether to use a Watchman	1	Mar 2005	Α	
TWI 3G084	How to Plan the Use of Road/Rail Machinery	1	Mar 2005	Α	
TWI 3G086	How to Carry out Loose Sleeper Relaying	1	Mar 2005	Α	
TWI 3G089	How to Relay on a Single Line	1	Mar 2005	Α	
TWI 3G090	How to Use PUMs, PLUMS, PEMs and LEMs	1	Mar 2005	Α	
TWI 3G091	How to Use Sandite	1	Mar 2005	Α	
TWI 3G093	How to Remove an Emergency TSR	1	Mar 2005	Α	
TWI 3G094	How to Recognise a Bank Fire	1	Mar 2005	Α	
TWI 3G097	How to Manage the Operation of Manually Powered Points	1	Mar 2005	Α	
TWI 3G099	How to Understand Rail Welding Techniques	1	Mar 2005	Α	
TWI 3G101	How to Carry out a Cat Scan of a Site	1	Mar 2005	Α	
TWI 3G109	How to Plan Mobile Flash Butt Welding	1	Mar 2005	Α	
TWI 3G114	How to Determine the Minimum Permissible Rail Depth	1	Mar 2005	Α	
TWI 3G115	How to Plan a Trackside Access	1	Mar 2005	Α	
TWI 3G116	How to Use Powered Trolleys	1	Mar 2005	Α	
TWI 3G120	How to Maintain Gauge	1	Mar 2005	Α	
TWI 3G122	How to Plan a Road Closure	1	Mar 2005	Α	
TWI 3G123	How to Use and Maintain Small Plant	1	Mar 2005	Α	
TWI 3G125	How to Assess Track Condition	1	Mar 2005	Α	
TWI 3G127	How to Manage the Use of Detonators	1	Mar 2005	Α	
TWI 3G128	How to Produce a Local Maintenance Plan	1	Mar 2005	В	
TWI 3G129	How to Scope and Install a Head Repair Weld (HRW)	¤	Aug 2013	С	
TWI 3G130	How to Determine Higher or Unusual Risk of Derailment in Track Assets	1	Apr 2016	Α	
TWI 3G131	How to Manage Residual Risk when Specifying Work to the Asset	1	Dec 2016	В	
TWI 3L002	How to Manage Developing Cutting Failure	1	Mar 2005	Α	
TWI 3L003	How to Manage a Developing Embankment Slip	1	Mar 2005	Α	
TWI 3L005	How to Manage Fencing in a Rural Environment	1	Mar 2005	Α	
TWI 3L006	How to Manage Fencing in an Urban Environment	1	Mar 2005	Α	
TWI 3L007	How to Manage Risks Associated with Lineside Developments	1	Mar 2005	A	
TWI 3L008	How to Manage Leaf-Fall	1	Mar 2005	Α	
TWI 3L009	How to Manage Legation	1	Mar 2005	Α	
		<u>'</u>	000		

NR/GN/TRK/7001	Title	Issue	Issue Date	Price	Videos
TWI 3L013	How to Clear Fly Tipping	1	Mar 2005	A	
TWI 3L016	How to Carry out Clearance of Burrowing Animals and Pests	1	Mar 2005	Α	
TWI 3L017	How to Use LiDAR Risk Models	1	Mar 2003	В	
TWI 3P006	How to Decide on an Appropriate Rail Steel	1	Mar 2005	A	
TWI 3P010	How to Move Rail Longer Than 9m (30ft)	2	Sep 2019	Α	
TWI 3P011	How to Lay Out and Secure Rail Longer Than 9m (30ft) Before Installation	2	Sep 2019	Α	
TWI 3P012	How to Install Rail Longer Than 9m (30ft)	2	Sep 2019	Α	
TWI 3P013	How to Calculate Critical Rail Temperature	1	Mar 2005	Α	
TWI 3P014	How to Manage CWR Track	1	Mar 2005	Α	
TWI 3P015	How to Order Sidearms and Rollers	1	Mar 2005	Α	
TWI 3P017	How to Manage Stress Records	2	Dec 2016	Α	
TWI 3P018	How to Manage Bullhead Track	1	Mar 2005	Α	
TWI 3P020	How to Manage Corrugations	1	Mar 2005	Α	
TWI 3P024	How to Order Fishplates and Fishbolts	1	Mar 2005	Α	
TWI 3P026	How to Order a Factory Made Insulated Joint	1	Mar 2005	Α	
TWI 3P028	How to Order Shims	1	Mar 2005	Α	
TWI 3P029	How to Avoid a Crippled Rail	1	Mar 2005	Α	
TWI 3P030	How to Manage Gall	1	Mar 2005	Α	
TWI 3P032	How to Monitor Rolling Contact Fatigue (RCF)	1	Mar 2005	A	
TWI 3P032	How to Manage Sidewear	1	Mar 2005	A	
TWI 3P034	How to Plan and Carry out Transposing	1	Mar 2005	A	
TWI 3P036	How to Plan the Rerailing of Jointed Track	1	Mar 2005	A	
TWI 3P038	How to Manage Rail Weight	1	Mar 2005	A	
TWI 3P039	How to Manage Rails in Tunnels	1	Mar 2005	A	
TWI 3P040	How to Decide on Rerailing	1	Mar 2005	A	
TWI 3P040	How to Order Rail	1	Mar 2005	A	
TWI 3F044	How to Order a Twist Rail	1	Mar 2005	A	
TWI 3P047	How to Plan the Removal of Longitudinal Timbers	1	Mar 2005	A	
TWI 3P049	How to Specify a Rail Flange Lubricator	1	Mar 2005	A	
TWI 3P050	How to Decide on Whether to Use Strengthened Fishplates on Bullhead Track	1	Mar 2005	A	
TWI 3P051	How to Refit a Continuous Check Rail	1	Mar 2005	A	
TWI 3P051	How to Manage Intermittent Sidewear	1	Mar 2005	A	
TWI 3P061	How to Measure and Define Lead and Lags	1	Mar 2005	A	
TWI 3P066	How to Plan Rail Unclipping	1	Mar 2005	A	
TWI 3P067	How to Plan and Organise Rail Adjusting	1	Mar 2005	A	
TWI 3P071	How to Change a Defective Rail on a Heavily Sideworn Curve	1	Mar 2005	A	
TWI 3P073	How to Maintain Jointed Track	1	Mar 2005	A	
TWI 3P074	How to Maintain Jonited Track How to Maintain Longitudinal Timbers	1	Mar 2005	A	
TWI 3S011	How to Measure and Record the Critical Details of S&C for Replacement	1	Mar 2005	В	
TWI 3S038	How to Define and Measure the knuckle stagger	1	Mar 2005	A	
TWI 3S050	How to Prepare an Order for a Crossing Timber	1	Mar 2005	A	
TWI 3S050	How to Measure and Define a Check Rail Gap	1	Mar 2005	A	
TWI 3S062	How to Manage a Defective Switch / Stock Rail	1	Mar 2005	Α	
TWI 3S073	How to Decide on Strategic Spares	1	Mar 2005	A	
TWI 3S079	How to Manage Switch Wear	1	Mar 2005	A	
TWI 3S082	How to Replace a Soleplate	1	Mar 2005	A	
TWI 3S084	How to Recognise Whether a Crossing Can Be Weld Repaired	1	Mar 2005	Α	
TWI 3S087	How to Repair a Run-Through	1	Mar 2005	Α	
TWI 3S088	How to Recognise the Hand of a Crossing	1	Mar 2005	A	
TWI 3S093	How to Tamp Switches and Crossings	1	Mar 2005	A	
TWI 38097	How to Re-Align S&C	1	Mar 2005	Α	
TWI 3S098	How to Change a Concrete S&C Bearer	1	Mar 2005	Α	
TWI 3S104	How to Unload Ballast through S & C	1	Mar 2005	A	
TWI 3S104	How to Plain-Line S&C in an Emergency	1	Mar 2005	A	
TWI 3S105	How To Install Gauge Management Shims for BPV Baseplates in S&C	1	Mar 2012	A	
TWI 3S100	How to Install a Roller Baseplate	1	Jun 2014	C	
TWI 3S107	Use of HP Rail within S&C	1	Oct 2015	В	
TWI 3S108	Use of TGP8 and Protractor Gauges	1	Oct 2015	В	
	 	1		A	
TWI 3T005	How to Define Alignment Schemes How to Use Cant and Cross Level Information	1	Mar 2005 Mar 2005	A	
TWI 3T006					
TWI 3T007	How to Survey a Curve	1	Mar 2005	Α	
TWI 3T010	How to Set out a Curve	1	Mar 2005	A	
TWI 3T011	How to Plan and Carry out Track Surveying	1	Mar 2005	Α	

NR/GN/TRK/7001	Title	Issue	Issue Date	Price	Videos
TWI 3T012	How to Maintain Gauge	1	Mar 2005	Α	
TWI 3T019	How to Use a Continuous Action Tamper	1	Mar 2005	Α	
TWI 3T020	How to Plan a Dynamic Track Stabiliser (DTS)	1	Mar 2005	Α	
TWI 3T021	How to Recant Plain Line	1	Mar 2005	Α	
TWI 3T023	How to Maintain a Transition Curve	1	Mar 2005	Α	
TWI 3T028	How to Manage Cyclic Top	2	Dec 2015	В	1
TWI 3T030	How to Maintain a High Speed Curve	1	Mar 2005	Α	
TWI 3T031	How to Maintain Lateral Resistance	1	Mar 2005	Α	
TWI 3T033	How to Formulate a Strategy for Stone Blowing	1	Mar 2005	Α	
TWI 3T034	How to Formulate a Strategy to Stabilise and Improve Track Condition	1	Mar 2005	Α	
TWI 3T040	How to Set out Track	1	Mar 2005	Α	
TWI 3T041	How to Manage Plain Line Tamping	1	Mar 2005	Α	
TWI 3T043	How to Slue Track by Machine	1	Mar 2005	Α	
TWI 3T045	How to Recognise and Manage Ballast Memory	1	Mar 2005	Α	
TWI 3T046	How to Understand Track Geometry Reports	1	Dec 2013	D	10

^{*} Withdrawn on the publication of NR/L2/CIV/005 iss 1

NR/GN/TRK/8001	Index of Track Bowties Issue 1; Jun 18	Compliance	Replaces
		N/A	New at Issue 108

This document provides the index and version control to the Track Bowties, diagrams that are used to visualise how risks are managed.

Price: C Standard only; Complete phone

‡ Owing to their size, these modules are available as digital downloads only. See below for details of modules

NR/GN/TRK/8001/	Title	Issue	Issue Date	Price
0101	Track Bowtie – Broken Rail – Level 1	1	Jun 2018	‡
0102	Track Bowtie – Broken Rail – Level 2	1	Jun 2018	‡
0103	Track Bowtie – Broken Rail – Level 3	1	Jun 2018	‡
0201	Track Bowtie – Loss of Geometry (Twist and Cyclic top) Beyond Safety Limits – Level 1	1	Jun 2018	‡
0202	Track Bowtie – Loss of Geometry (Twist and Cyclic top) Beyond Safety Limits – Level 2	1	Jun 2018	‡
0203	Track Bowtie – Loss of Geometry (Twist and Cyclic top) Beyond Safety Limits – Level 3	1	Jun 2018	‡
0301	Track Bowtie – Loss of Geometry (Track Gauge) Beyond Safety Limits – Level 1	1	Jun 2018	‡
0302	Track Bowtie – Loss of Geometry (Track Gauge) Beyond Safety Limits – Level 2	1	Jun 2018	‡
0303	Track Bowtie – Loss of Geometry (Track Gauge) Beyond Safety Limits – Level 3	1	Jun 2018	‡
0401	Track Bowtie – Buckle Leading to Loss of Geometry (Horizontal Alignment) Beyond Safety Limits– Level 1	1	Jun 2018	‡
0402	Track Bowtie – Buckle Leading to Loss of Geometry (Horizontal Alignment) Beyond Safety Limits– Level 2	1	Jun 2018	‡
0403	Track Bowtie – Buckle Leading to Loss of Geometry (Horizontal Alignment) Beyond Safety Limits– Level 3	1	Jun 2018	‡
0501	Track Bowtie – Loss of Rail Profile Beyond Safe Operating Limits – Level 1	1	Jun 2018	‡
0502	Track Bowtie – Loss of Rail Profile Beyond Safe Operating Limits – Level 2	1	Jun 2018	‡
0503	Track Bowtie – Loss of Rail Profile Beyond Safe Operating Limits – Level 3	1	Jun 2018	‡
0601	Track Bowtie – Switches and Crossings: Failure to Provide Correct Guidance of Train Wheels – Level 1	1	Jun 2018	‡
0602	Track Bowtie – Switches and Crossings: Failure to Provide Correct Guidance of Train Wheels – Level 2	1	Jun 2018	‡
0603	Track Bowtie – Switches and Crossings: Failure to Provide Correct Guidance of Train Wheels – Level 3	1	Jun 2018	‡
0701	Track Bowtie - Loss of Structure Gauge Clearance and/or Passing Gauge Clearance Beyond Safety Limits – Level 1	1	Jun 2018	‡
0702	Track Bowtie - Loss of Structure Gauge Clearance and/or Passing Gauge Clearance Beyond Safety Limits – Level 2	1	Jun 2018	‡
0703	Track Bowtie - Loss of Structure Gauge Clearance and/or Passing Gauge Clearance Beyond Safety Limits – Level 3	1	Jun 2018	‡

NR/GN/TRK/8203	NR 56V Standardised S&C - Assembly and Maintenance	Compliance	Replaces
	Issue 2; Sep 18	N/A	NR/GN/TRK/8203 Iss 1; Dec 16

The purpose of this document is to give an overview of the NR56V Standardised S&C System. The document covers the differences between NR56V and the previous designs, and also details the main components used in NR56V.

Guidance is also included on recommended tooling for installation and maintenance. This will improve confidence in the system, and lead to increased reliability and productivity.

Price: D

Special Inspection Notices

NR/SIN/150	Inspection of Concrete Bearers in Balfour Beatty RT60 S&C	Compliance	Replaces
	Units Issue 1; Sep 16	23/03/17	New at Issue 102

The purpose of this SIN is to identify the number of cracked concrete bearers in Balfour Beatty design RT60 S&C layouts.

Price: C Im Includes Excel Content

TRK SINs

NR/SIN/157 Inspection of Tubular Stretcher Bars on Shallow Depth Compliance Replaces

Switches Fitted with an Adaptor Block Issue 1; Feb 17 04/08/17 New at Issue 103

The purpose of this SIN is to check for loose rail fastenings that may have occurred due to settlement on web mounted tubular stretcher bars on shallow depth switches fitted with an adaptor block.

Price: C Im Includes Excel Content

NR/SIN/163 Identification and Inspection of Two-Levelled S&C Compliance Issue 1; Jun 17 Compliance 23/02/18 Replaces New at Issue 104

The purpose of this SIN is to identify all two levelled S&C layouts within the network and to check that all baseplates are installed in the correct locations throughout each layout. The SIN will also enhance the quality of data held on two levelled layouts in Ellipse, identify the limits of two levelling with bearer mounted labels and increase the awareness of two levelled layouts at a local level.

Price: D Includes Excel Content

NR/SIN/167 Track Geometry and Rail Ultrasonic Testing Inspection Plans
- Compliance Check Issue 1; Jul 17 Compliance Separate Sep

The purpose of this Special Inspection Notice (SIN) is to identify any areas of track that do not have compliant inspection plans for the following types of inspection:

· track geometry inspection

· rail ultrasonic testing

and to require updates to track inspection plans to bring about compliance.

Price: C Im Includes Excel Content

NR/SIN/183 Cast Crossing Inspection and Replacement - NR56 JEZ 1:13 Compliance Design Issue 1; Jul 18 Replaces 26/07/19 New at Issue 109

The purpose of this Special Inspection Notice is to:

- Validate the list of assets within Appendix D.
- Undertake detailed crossing inspection at sites listed in Appendix D.
- · Conduct a risk based review and asset replacement programme.

Price: C

NR/SIN/184 Control and Documentation of Maintenance Boundaries Compliance Replaces
(track) Issue 1; Jan 20 15/09/20 New at Issue 115

The purpose of this Special Inspection Notice (SIN) is to establish and agree a single point for track maintenance boundaries. To achieve this gaps and overlaps will be corrected and demarcation signs will be installed then logged into the Ellipse system. The SIN will also put into place mitigating action to address any gaps or overlaps mitigating immediate risk.

Price: D Includes Excel Content Additional video content available, see page 15 for details.

The purpose of this SIN is to identify all plain-lined Switches & Crossings (S&C) sites within the network, as well as which route of the S&C has been plain-lined. A risk classification will be applied to all plain-lined sites. A risk management plan will be produced for all sites included within the Track Risk Register.

Price: C Im Includes Excel Content

NR/SIN/191 Inspection of Elevated Housings in Balfour Beatty RT60 S&C Compliance Units Issue 1; Feb 20 Compliance 05/06/20 Replaces New at Issue 115

The purpose of this SIN is to inspect rail fastening shoulders in Balfour Beatty RT60 S&C layouts in order to identify any that have failed or are in a sub-optimal condition.

Price: D Includes Excel & PowerPoint Content

4.24 Document History (15 Month Archive)

4.24 Document History (15 Month Archive)

	Issue 110 - Supersessions & Withdrawals 12/18	
References	Title	Replaced by/Status
NR/GN/ELP/27010 Issue 2	Guidance for Compatibility Between Electric Trains and Electrification Systems	GM/RT2111 & GM/RT2113
NR/L1/INI/EDT/CP0090 Issue 1	Policy for Engineering Design Technology (EDT)	Withdrawn
NR/L2/ADG/003 Issue 1	Asset Data Exchange Plan	NR/L2/MTC/089 Issue 2
NR/L2/CIV/003 Issue 4	Engineering Assurance of Building and Civil Engineering Works	NR/L2/CIV/003 Issue 5
NR/L2/EBM/088 Issue 4	Arrangements for Maintenance of New and Changed Assets (formerly NR/L2/AMG/088)	NR/L2/MTC/089 Issue 2
NR/L2/INI/EDT/CP0091 Issue 3	Specification for Computer Aided Design	NR/L2/INI/EDT/CP0091 Issue 4
NR/L2/OCS/050 Issue 1	Route Crime Risk Management	Withdrawn
NR/L2/RMVP/0087 Issue 1	Management of Portable and Transportable Plant	NR/L2/RMVP/0200 Issue 10
NR/L2/RMVP/0200 Issue 9	Infrastructure Plant Manual	NR/L2/RMVP/0200 Issue 10
NR/L2/SIG/19820 Issue 1	Signalling Product Specifications	NR/L2/SIG/19820 Issue 2
NR/L3/CIV/151/F010 Issue 11	Index of Standard Designs and Details for Building and Civil Engineering Works	NR/L3/CIV/151/F010 Issue 12
NR/L3/EBM/089 Issue 1	Asset Management Plan	NR/L2/MTC/089 Issue 2
NR/L3/ELP/27250 Issue 3	Conductor Rail Equipment Working Instructions	NR/L3/ELP/27250 Issue 4
NR/L3/ELP/27424 Issue 1	750V DC Conductor Rail Equipment Design Manual	NR/L2/ELP/27250 Issue 4
NR/L3/ELP/29987 Issue 4	Working on or About 25 kV A.C. Electrified Lines	NR/L3/ELP/29987 Issue 5
NR/L3/INI/CP0067 Issue 2	Formal Briefing Process Arrangements Within Investment Projects	Withdrawn
NR/L3/INI/P3M/131 Issue 1	Document Management Manual	NR/L3/INI/P3M/131 Issue 2
NR/L3/MTC/II0219 Issue 1	Intelligent Infrastructure Remote Condition Monitoring Manual	NR/L3/MTC/II0219 Issue 2
NR/L3/MTC/MG0194 Issue 3	Management of 3rd Party Complaints	NR/L3/MTC/MG0194 Issue 4
NR/L3/MTC/MG0208 Issue 1	Project Interface Management	NR/L2/MTC/089 Issue 2
NR/L3/MTC/MG0213 Issue 11	Index of Standard Maintenance Forms	NR/L3/MTC/MG0213 Issue 12
NR/L3/MTC/MG0214 Issue 1	Critical Asset – Repeat Failure Escalation Process	NR/L3/MTC/MG0214 Issue 2
NR/L3/SCO/313 Issue 3	On-Track Machines (OTMs) Driver and Operations Standards Manual	NR/L3/SCO/313 Issue 4
NR/L3/TRK/003 Issue 27	Index of Track Engineering Forms	NR/L3/TRK/003 Issue 28
NR/SIN/162 Issue 1	Inspection of Dorman Classic and CLS LITE LED Signals	NR/SIN/162 Issue 2
RT/E/S/21131 Issue 1	Warning and Other Signs for AC and DC Electrified Lines	NR/L2/ELP/21131 Issue 2

Issue 111 - New & Up-Issued 03/19				
References	Title	Replaces		
NR/GN/INI/0301 Issue 1	Integrated Engineering Lifecycle for Projects Guidance Manual	New at Issue 111		
NR/GN/OTK/6201 Issue 1	How to Manage Invasive, Non-Native and Harmful Plants	New at Issue 111		
NR/GN/OTK/6202 Issue 1	Protecting Railway Assets During Vegetation Work	New at Issue 111		
NR/GN/SIG/CAT005 Issue 53	Index of Network Rail Documents Relating to Signalling and Communications Equipment	NR/GN/SIG/CAT005 Issue 52		
NR/L2/CIV/084 Issue 2	Management of Tunnels	RT/CE/S/084 Issue 1		
NR/L2/CIV/086 Issue 9	Management of Earthworks Manual	NR/L2/CIV/086 Issue 8		
NR/L2/CIV/169 Issue 1	Design of Tunnels	New at Issue 111		
NR/L2/ENV/015 Issue 8	Environment and Social Minimum Requirements for Projects – Design and Construction	NR/L2/ENV/015 Issue 6*		
NR/L2/INI/0300 Issue 1	Integrated Engineering Lifecycle for Projects (IELCP)	New at Issue 111		
NR/L2/INI/P3M/102 Issue 3	Investment Decision Framework and Programme Delivery Lifecycle	NR/L2/INI/P3M/102 Issue 2		
NR/L2/INI/P3M/105 Issue 2	Assurance of Project, Programme and Portfolio Delivery	NR/L2/INI/P3M/105 Issue 1		
NR/L2/OHS/003 Issue 7	Fatigue Risk Management	NR/L2/OHS/003 Issue 6		
NR/L2/OPS/250 Issue 7	Network Rail National Emergency Plan	NR/L2/OPS/250 Issue 6		
NR/L2/OTK/5100 Issue 2	Boundary Measures Manual	NR/L2/OTK/5100 Issue 1		
NR/L2/OTK/5201 Issue 2	Lineside Vegetation Management Manual	NR/L2/OTK/5201 Issue 1		
NR/L2/RSE/0005 Issue 3	Product Design for Reliability	NR/L2/RSE/0005 Issue 2		
NR/L2/SCO/203 Issue 4	Loading and securing of infrastructure traffic	NR/L2/NDS/203 Issue 3		
NR/L2/SIG/11400 Issue 7	HPSS Handbook	NR/L2/SIG/11400 Issue 6		
NR/L2/SIG/11704 Issue 4	Signalling Requirements for the Application Design and Management of Points	NR/L2/SIG/11704 Issue 3		
NR/L2/SIG/14201 Issue 4	Signalling Risk Assessment Handbook	NR/L2/SIG/14201 Issue 3		
NR/L2/SIG/19820 Issue 3	Signalling Product Specification	NR/L2/SIG/19820 Issue 2		
NR/L2/SIG/30009 Issue 16	Signalling Principles Handbook	NR/L2/SIG/30009 Issue 15		
NR/L2/SIG/CAT003 Issue 10	Index of Network Rail Documents Relating to Signalling Equipment	NR/L2/SIG/CAT003 Issue 9		
NR/L2/TEL/30182 Issue 2	Secure Configuration and Management of Network Rail Telecom Internet Protocol (IP) Networks, Systems and Devices	NR/L2/TEL/30182 Issue 1		
NR/L2/TRK/012 Issue 3	Railway Crossings	RT/CE/S/012 Issue 2		
NR/L2/TRK/3100 Issue 5	Topographic, Engineering, Land and Measured Building Surveying – Strategy and General	NR/L2/TRK/3100 Issue 4		
NR/L3/CIV/151/F010 Issue 13	Index of Standard Designs and Details for Building and Civil Engineering Works	NR/L3/CIV/151/F010 Issue 12		
NR/L3/CIV/170 Issue 1	Assessment of Tunnels	New at Issue 111		
NR/L3/ELP/27140 Issue 4	Application of Short-Circuits for Conductor Rail Isolations	NR/L3/ELP/27140 Issue 3		
NR/L3/ELP/27240 Issue 8	Distribution Work Instructions	NR/L3/ELP/27240 Issue 7		

4.24 Document History (15 Month Archive)

References	Title	Replaces
NR/L3/INF/02224 Issue 2	Sharing Framework for Information	NR/L3/INF/02224 Issue 1
NR/L3/INI/P3M/127 Issue 2	Peer Reviews of Project and Programme Delivery	NR/L3/INI/P3M/127 Issue 1
NR/L3/INI/P3M/128 Issue 2	Project, Programme and Portfolio Management (P3M), Commercial and Engineering Functions Assurance	NR/L3/INI/P3M/128 Issue 1
NR/L3/INI/P3M/133 Issue 1	Consolidated Assurance of Project, Programme and Portfolio Delivery	New at Issue 111
NR/L3/OPS/002 Issue 8	Driving Cab Passes	NR/L2/OPS/002 Issue 7
NR/L3/OPS/045 Issue 6	National Operating Procedures Index	NR/L3/OPS/045 Issue 5
NR/L3/OPS/251 Issue 2	Unmanned Aircraft System (Drone/UAS) Operations	NR/L2/OPS/251 Issue 1 NR/L2/OPS/251/1.1 Issue 1
NR/L3/RMVP/40035 Issue 1	Rail Vehicle Welding	New at Issue 111
NR/L3/SCO/308 Issue 3	Loading Manual for Infrastructure Traffic	NR/L3/SCO/308 Issue 2
NR/L3/SCO/311 Issue 4	Supply Chain Operations, T&RS and OTM Engineering and Management Manual	NR/L3/SCO/311 Issue 3
NR/L3/SCO/313 Issue 5	On-Track Machines (OTMs) Driver and Operations Standards Manual	NR/L3/SCO/313 Issue 4
NR/L3/SIG/11303 Issue 8	Signalling Installation	NR/L3/SIG/11303 Issue 7
NR/L3/TRK/003 Issue 29	Index of Track Engineering Forms	NR/L3/TRK/003 Issue 28
NR/L3/TRK/3241 Issue 2	Marking of Track for Tamping Machines	NR/L3/TRK/3241 Issue 1
NR/L3/TRK/7006 Issue 1	Creation and Application of Initial ESR Design	New at Issue 111
NR/SIN/169 Issue 2	VT1 Type Relays Inspection	NR/SIN/160 Issue 1

Issue 111 - Supersessions & Withdrawals 03/19				
References	Title	Replaced by/Status		
NR/GN/SIG/CAT005 Issue 52	Index of Network Rail Documents Relating to Signalling and Communications Equipment	NR/GN/SIG/CAT005 Issue 53		
NR/L1/CPR/101 Issue 2	Sourcing and Purchasing Policy	Withdrawn		
NR/L1/CPR/102 Issue 2	Sourcing and Supplier Governance Policy	Withdrawn		
NR/L1/CPR/103 Issue 1	Supplier Assurance Framework	Withdrawn		
NR/L2/CIV/086 Issue 8	Management of Earthworks	NR/L2/CIV/086 Issue 9		
NR/L2/CPR/201 Issue 2	Supplier Qualification	Withdrawn		
NR/L2/CPR/302 Issue 2	Supplier Qualification – Core Requirements	Withdrawn		
NR/L2/ENV/015 Issue 6	Contract Requirements Environment	NR/L2/ENV/015 Issue 8		
NR/L2/INI/P3M/102 Issue 2	Governance for Railway Investment Projects (GRIP) – Programmes	NR/L2/INI/P3M/102 Issue 3		
NR/L2/INI/P3M/105 Issue 1	Assurance of Project, Programme and Portfolio (P3M) Investment	NR/L2/INI/P3M/105 Issue 2		
NR/L2/NDS/203 Issue 3	Loading and Securing of Infrastructure Traffic	NR/L2/SCO/203 Issue 4		
NR/L2/OHS/003 Issue 6	Fatigue Risk Management	NR/L2/OHS/003 Issue 7		
NR/L2/OPS/250 Issue 6	Network Rail National Emergency Plan	NR/L2/OPS/250 Issue 7		
NR/L2/OPS/251 Issue 1	Air Operations Manual	NR/L3/OPS/251 Issue 2		
NR/L2/OPS/251/1.1 Issue 1	Unmanned Aircraft System (Drone/UAV) Operations - Managing the Operational Risk	NR/L3/OPS/251 Issue 2		
NR/L2/OTK/5100 Issue 1	Boundary Management Manual	NR/L2/OTK/5100 Issue 2		
NR/L2/OTK/5201 Issue 1	Lineside Vegetation Management Manual	NR/L2/OTK/5201 Issue 2		
NR/L2/RSE/0005 Issue 2	Product Design for Reliability	NR/L2/RSE/0005 Issue 3		
NR/L2/SIG/11400 Issue 6	HPSS Handbook	NR/L2/SIG/11400 Issue 7		
NR/L2/SIG/11704 Issue 3	Signalling Requirements for the Application Design and Management of Points	NR/L2/SIG/11704 Issue 4		
NR/L2/SIG/14201 Issue 3	Signalling Risk Assessment Handbook	NR/L2/SIG/14201 Issue 4		
NR/L2/SIG/19820 Issue 2	Signalling Product Specifications	NR/L2/SIG/19820 Issue 3		
NR/L2/SIG/30009 Issue 15	Signalling Principles Handbook	NR/L2/SIG/30009 Issue 16		
NR/L2/SIG/CAT003 Issue 9	Index of Network Rail Documents Relating to Signalling Equipment: Mechanical & Electrical Drawings	NR/L2/SIG/CAT003 Issue 10		
NR/L2/TEL/30182 Issue 1	Specification for Secure Configuration and Management of Network Rail Telecom Internet Protocol (IP) Networks, Systems and Devices	NR/L2/TEL/30182 Issue 2		
NR/L2/TRK/3100 Issue 4	Topographic, Engineering, Land and Measured Building Surveying – Strategy and General	NR/L2/TRK/3100 Issue 5		
NR/L3/CIV/151/F010 Issue 12	Index of Standard Designs and Details for Building and Civil Engineering Works	NR/L3/CIV/151/F010 Issue 13		
NR/L3/ELP/27140 Issue 3	Application of Short-Circuits for Conductor Rail Isolations	NR/L3/ELP/27140 Issue 4		
NR/L3/ELP/27240 Issue 7	Distribution Work Instructions	NR/L3/ELP/27240 Issue 8		
NR/L3/INF/02224 Issue 1	Sharing Framework for Information	NR/L3/INF/02224 Issue 2		
NR/L3/INI/CP0028 Issue 3	Contract Requirements - Quality	Withdrawn		
NR/L3/INI/P3M/127 Issue 1	Peer Reviews of Project, Programme and Portfolio (P3M) Investment	NR/L3/INI/P3M/127 Issue 2		
NR/L3/INI/P3M/128 Issue 1	Project, Programme and Portfolio (P3M) Professions Assurance	NR/L3/INI/P3M/128 Issue 2		
NR/L3/NDS/307 Issue 1	NDS Waste Management	Withdrawn		
NR/L3/OPS/002 Issue 7	Driving Cab Passes	NR/L3/OPS/002 Issue 8		
NR/L3/OPS/045 Issue 5	National Operating Procedures Index	NR/L3/OPS/045 Issue 6		
NR/L3/SCO/308 Issue 2	Loading Manual for Infrastructure Traffic	NR/L3/SCO/308 Issue 3		
NR/L3/SCO/311 Issue 3	Supply Chain Operations, T&RS and OTM Engineering and Management Manual	NR/L3/SCO/311 Issue 4		
NR/L3/SCO/313 Issue 4	On-Track Machines (OTMs) Driver and Operations Standards Manual	NR/L3/SCO/313 Issue 5		
NR/L3/SIG/11303 Issue 7	Signalling Installation	NR/L3/SIG/11303 Issue 8		
NR/L3/SIG/30075 Issue 2	Production of Non-Conceptual Signalling Design	NR/L2/SIG/11201 Issue 11		

References	Title	Replaced by/Status
NR/L3/TRK/003 Issue 28	Index of Track Engineering Forms	NR/L3/TRK/003 Issue 29
NR/L3/TRK/3105 Issue 2	Topographic, Engineering, Land and Measured building surveying – Overhead Line Electrification	NR/L2/TRK/3100/Mod 05 Issue 5
NR/L3/TRK/3241 Issue 1	Marking of Track for Tamping Machines	NR/L3/TRK/3241 Issue 2
RT/CE/S/012 Issue 2	Cast Austenitic Manganese Steel Crossings	NR/L2/TRK/012 Issue 3
RT/CE/S/084 Issue 1	Management of Existing Tunnels	NR/L2/CIV/084 Issue 2

	Issue 112 - New & Up-Issued 06/19	
References	Title	Replaces
NR/GN/OTK/5000 Issue 1	Index of Off Track Drawings	New at Issue 112
NR/L1/RMVP/0001 Issue 5	Plant and Traction & Rolling Stock Policy	NR/L1/RMVP/0001 Issue 4
NR/L2/CIV/035 Issue 2	Management of Structures	NR/L2/CIV/035 Issue 1
NR/L2/ELP/1007 Issue 3	Specification for 25 kV A.C. Disconnectors, Earthing Switches and Switches	NR/L2/ELP/1007 Issue 2
NR/L2/ELP/27311 Issue 5	Engineering Assurance Requirements for Design and Implementation of Electrical Power	NR/L2/ELP/27311 Issue 4
NR/L2/ELP/27550 Issue 2	Traction Power Isolation Documentation	NR/L2/ELP/27550 Issue 1
NR/L2/ELP/CTM015 Issue 2	Competence & Training in DC Conductor Rail Engineering	NR/L2/SP/CTM/015 Issue 1
NR/L2/OHS/003 Issue 8	Fatigue Risk Management	NR/L2/OHS/003 Issue 7
NR/L2/OHS/0047 Issue 7	Managing Health and Safety in Construction (Application of the Construction (Design and Management) Regulations to Network Rail)	NR/L2/OHS/0047 Issue 6
NR/L2/OPS/021 Issue 8	Weather: Managing the Operational Risks	NR/L2/OPS/021 Issue 7
NR/L2/OPS/033 Issue 3	Recording Spoken Safety Critical Communications between Possession Management and Engineering Trains / On-Track Plant Drivers when Working in Possessions and Worksites.	NR/L2/OPS/033 Issue 2
NR/L2/OPS/095 Issue 6	High Risk Sites for Wrong Side Track Circuit Failures in Leaf Areas and for Low Rail Adhesion	NR/L2/OPS/095 Issue 5
NR/L2/RSE/100 Issue 5	Network Rail Assurance Panel Processes	NR/L2/RSE/100 Issue 4
NR/L2/SIG/30014 Issue 14	Signalling Works Testing Handbook	NR/L2/SIG/30014 Issue 13
NR/L2/TEL/30185 Issue 1	Principles for Operational Telecommunications, Signalling and E&P Sub-Access Internet Protocol Networks	New at Issue 112
NR/L2/XNG/30020 Issue 1	Level Crossing Design Handbook	New at Issue 112
NR/L3/CIV/040 Issue 2	Work Instruction for the Use of Protective Coating Systems	NR/L3/CIV/040 Issue 1
NR/L3/CIV/151/F010 Issue 14	Index of Standard Designs and Details for Building and Civil Engineering Works	NR/L3/CIV/151/F010 Issue 13
NR/L3/MTC/MG0173 Issue 3	Monitoring of Spoken Safety Communications	NR/L3/MTC/MG0173 Issue 2
NR/L3/MTC/MG0210 Issue 3	Management of Maintenance Work within a Worksite to Prevent a Possession Overrun	NR/L3/MTC/MG0210 Issue 2
NR/L3/MTC/MG0213 Issue 13	Index of Standard Maintenance Forms	NR/L3/MTC/MG0213 Issue 12
NR/L3/MTC/RCS0216 Issue 14	Risk Control Manual	NR/L3/MTC/RCS0216 Issue 13
NR/L3/OPS/021 Issue 1	Weather Management Index	New at Issue 112
NR/L3/OPS/045 Issue 7	National Operating Procedures Index	NR/L3/OPS/045 Issue 6
NR/L3/SCO/313 Issue 6	On-Track Machines (OTMs) Driver and Operations Standards Manual	NR/L3/SCO/313 Issue 5
NR/L3/SIG/10064 Issue 8	General Instructions to Staff Working on S&T Equipment	NR/L3/SIG/10064 Issue 7
NR/L3/SIG/10661 Issue 18	Signal Maintenance Task Intervals	NR/L3/SIG/10661 Issue 17
NR/L3/SIG/10663 Issue 10	Signal Maintenance Specifications	NR/L3/SIG/10663 Issue 9
NR/L3/SIG/10665 Issue 17	Reliability Centred Maintenance of Signalling Equipment	NR/L3/SIG/10665 Issue 16
NR/L3/SIG/11231 Issue 13	Signal Maintenance Testing Handbook	NR/L3/SIG/11231 Issue 12
NR/L3/TEL/30123 Issue 2	Communication with Emergency Services - ETD Network Testing Procedure	NR/WI/TEL/30123 Issue 1
NR/L3/TRK/003 Issue 30	Index of Track Engineering Forms	NR/L3/TRK/003 Issue 29
NR/SIN/170 Issue 2	Manage Risk of Extended Closure Times at Automatic Level Crossings	NR/SIN/170 Issue 1
NR/SIN/185 Issue 1	Identification and Inspection of Plain-Lined S&C	New at Issue 112
NR/SIN/187 Issue 1	Special Inspection Notice of Distribution Buildings for Water Ingress or Dampness	New at Issue 112
NR/SIN/188 Issue 1	Removal of Howells BR985 (Mk2) Re-Engineered Hydraulic Level Crossing Barrier Packs	New at Issue 112

	Issue 112 - Supersessions & Withdrawals 06/19	
References	Title	Replaced by/Status
NR/L1/RMVP/0001 Issue 4	Plant and Traction & Rolling Stock Policy	NR/L1/RMVP/0001 Issue 5
NR/L2/CIV/035 Issue 1	Structural Assessments	NR/L2/CIV/035 Issue 2
NR/L2/ELP/1007 Issue 2	Specification for 25 kV A.C. Disconnectors, Earthing Switches and Switches	NR/L2/ELP/1007 Issue 3
NR/L2/ELP/27311 Issue 4	Engineering Assurance Requirements for Design and Implementation of Electrical Power Engineering Infrastructure Projects	NR/L2/ELP/27311 Issue 5
NR/L2/ELP/27550 Issue 1	Traction Power Isolation Documentation	NR/L2/ELP/27550 Issue 2
NR/L2/OCS/095 Issue 5	High Risk Sites for Wrong Side Track Circuit Failures in Leaf Fall Areas and for Low Rail Adhesion	NR/L2/OPS/095 Issue 6
NR/L2/OHS/003 Issue 7	Fatigue Risk Management	NR/L2/OHS/003 Issue 8
NR/L2/OHS/0047 Issue 6	Application of the Construction (Design and Management) Regulations to Network Rail Construction Projects	NR/L2/OHS/0047 Issue 7
NR/L2/OPS/021 Issue 7	Weather: Managing the Operational Risks	NR/L2/OPS/021 Issue 8
NR/L2/OPS/033 Issue 2	Radio Communications for the Control Of Trains (Including On Track Machines and On- Track Plant) in Possessions	NR/L2/OPS/033 Issue 3
NR/L2/RSE/100 Issue 4	Network Rail Assurance Panel Processes	NR/L2/RSE/100 Issue 5
NR/L2/SIG/30014 Issue 13	Signalling Works Testing Handbook	NR/L2/SIG/30014 Issue 14

References	Title	Replaced by/Status
NR/L3/CIV/040 Issue 1	Specification for the Use of Protective Coating Systems	NR/L3/CIV/040 Issue 2
NR/L3/CIV/151/F010 issue 13	Index of Standard Designs and Details for Building and Civil Engineering Works	NR/L3/CIV/151/F010 issue 14
NR/L3/MTC/MG0173 Issue 2	Monitoring of Spoken Safety Communications	NR/L3/MTC/MG0173 Issue 3
NR/L3/MTC/MG0210 Issue 2	Management of Maintenance Work within a Worksite to Prevent a Possession Overrun	NR/L3/MTC/MG0210 Issue 3
NR/L3/MTC/MG0213 Issue 12	Index of Standard Maintenance Forms	NR/L3/MTC/MG0213 Issue 13
NR/L3/MTC/RCS0216 Issue 13	Risk Control Manual	NR/L3/MTC/RCS0216 Issue 14
NR/L3/OPS/045 Issue 6	National Operating Procedures Index	NR/L3/OPS/045 Issue 7
NR/L3/SCO/313 Issue 5	On-Track Machines (OTMs) Driver and Operations Standards Manual	NR/L3/SCO/313 Issue 6
NR/L3/SIG/10064 Issue 7	General Instructions to Staff Working on S&T Equipment	NR/L3/SIG/10064 Issue 8
NR/L3/SIG/10661 Issue 17	Signal Maintenance Task Intervals	NR/L3/SIG/10661 Issue 18
NR/L3/SIG/10663 Issue 9	Signal Maintenance Specifications	NR/L3/SIG/10663 Issue 10
NR/L3/SIG/10665 Issue 16	Reliability Centred Maintenance of Signalling Equipment	NR/L3/SIG/10665 Issue 17
NR/L3/SIG/11231 Issue 12	Signal Maintenance Testing Handbook	NR/L3/SIG/11231 Issue 13
NR/L3/TRK/003 Issue 29	Index of Track Engineering Forms	NR/L3/TRK/003 Issue 30
NR/SIN/113 Issue 2	Special Inspection of Bonding at Bridges, Tunnels and Other Overline Structures	Withdrawn
NR/SIN/170 Issue 1	Manage Risk of Extended Closure Times at Automatic Level Crossings	NR/SIN/170 Isssue 2
NR/SP/CTM/015 Issue 1	Competence & Training in DC Conductor Rail Engineering	NR/L2/ELP/CTM015 Issue 2
NR/WI/TEL/30123 Issue 1	Communication with Emergency Services - ETD Network Testing Procedure	NR/L3/TEL/30123 Issue 2

	Issue 113 - New & Up-Issued 09/19	
References	Title	Replaces
NR/GN/RMVP/27078 Issue 4	Routine Inspection and Maintenance of Diesel and Electrically Driven Air Compressor Installations	NR/L3/ELP/27078 Issue 3
NR/GN/RMVP/27235 Issue 2	Guidance for the Specification, Design and Maintenance of Hydraulic Fluid Power Systems	NR/SP/ELP/27234 Issue 1 NR/GN/ELP/27235 Issue 1
NR/GN/SIG/50013 Issue 2	Methodology for the Demonstration of Compatibility with Route Relay and Solid State Interlockings	RT/E/C/50013 Issue 1
NR/GN/TRK/065 Issue 2	NR 60 Mark 2 Standardised S&C – Assembly and Maintenance	NR/GN/TRK/065 Issue 1
NR/GN/TRK/7001 Issue 16	Index of Track Work Information Sheets (TWI)	NR/GN/TRK/7001 Issue 15
NR/GN/XNG/30048 Issue 1	Index of Level Crossings Bowties	New at Issue 113
NR/L1/OPS/010 Issue 13	Signals Passed at Danger (SPAD) and Signal Reversions Affecting Trains	NR/L1/OPS/010 Issue 12
NR/L1/RSK/001 Issue 3	Network Rail Risk Policy	NR/L1/RSK/001 Issue 2
NR/L2/CIV/072 Issue 2	Wind Loading of Overhead Line Equipment and Structures	NR/L2/CIV/072 Issue 1
NR/L2/CIV/171 Issue 2	Examinations, Inspections and Assessments of Buildings & Architecture Assets: Structures and Fabric	NR/L2/CIV/171 Issue 1
NR/L2/ELP/27314 Issue 2	Construction Assurance for Overhead Contact Systems	NR/L2/ELP/27314 Issue 1
NR/L2/OPS/015 Issue 2	Working of Passenger Trains Over Non-Passenger Lines	NR/L2/OPS/015 Issue 1
NR/L2/OPS/031 Issue 10	Assessing and Assuring the Impact of Operational Risks Relating to Changes to the Train Plan	NR/L2/OCS/031 Issue 9
NR/L2/OTK/5201 Issue 3	Lineside Vegetation Management Manual	NR/L2/OTK/5201 Issue 2
NR/L2/RMVP/0001 Issue 4	Acquisition of Railbound Vehicles and On Track Plant	NR/L2/RMVP/0001 Issue 3
NR/L2/RMVP/0002 Issue 3	Operation and Use of Railbound Vehicles and On Track Plant	NR/L2/RMVP/0002 Issue 2
NR/L2/RMVP/0003 Issue 2	Assurance, Performance & Monitoring of Railbound Vehicles and On Track Plant	NR/L2/RVE/0003 Issue 1
NR/L2/RMVP/0090 Issue 4	Management of Maintenance and Change for Railbound Vehicles and On Track Plant	NR/L2/RMVP/0090 Issue 3
NR/L2/RMVP/1332 Issue 5	Wheelsets and Axle Bearings Manual	NR/L2/RMVP/1332 Issue 4
NR/L2/RMVP/27178 Issue 3	Examination of Pressure Vessels	NR/SP/ELP/27178 Issue 2
NR/L2/RSK/001 Issue 3	Enterprise Risk Management	NR/L2/RSK/001 Issue 2
NR/L2/SCO/306 Issue 4	Disposal of Redundant Assets	NR/L2/SCO/306 Issue 3
NR/L2/SIG/19820 Issue 4	Signalling and Level Crossing Product Specifications	NR/L2/SIG/19820 Issue 3
NR/L2/SIG/30009 Issue 17	Signalling Principles Handbook	NR/L2/SIG/30009 Issue 16
NR/L2/SIG/30035 Issue 4	Signalling and Level Crossing Scheme Approval Process	NR/L2/SIG/30035 Issue 3 NR/L2/SIG/30003 Issue 1
NR/L2/TRK/001 Issue 13	Inspection and Maintenance of Permanent Way	NR/L2/TRK/001 Issue 12
NR/L2/TRK/036 Issue 3	Gauge Compatibility Certification and Gauging Delegated Authority	NR/L2/TRK/036 Issue 2
NR/L2/TRK/053 Issue 8	Inspection and Repair to Control the Risk of Derailment at Switches	NR/L2/TRK/053 Issue 7
NR/L2/TRK/9020 Issue 1	Structural Expansion Joints - Design, Installation and Maintenance	New at Issue 113
NR/L3/CIV/006 Issue 9	Structures, Tunnels and Operational Property Examinations	NR/L3/CIV/006 Issue 8
NR/L3/CIV/028 Issue 6	Reporting of Structures and Operational Property Safety Related Events	NR/L3/CIV/028 Issue 5
NR/L3/CIV/187 Issue 1	Coastal and Estuarine Asset Management Plans	RT/CE/S/089 Issue 1
NR/L3/ELP/25000 Issue 1	Electrical Safety Measures for Working on the Operational Railway with Overhead Electrification (Trial Areas Only)	New at Issue 113
NR/L3/ELP/27051 Issue 6	Working Instructions for DC Electrified Lines in the Liverpool Area – Manual	NR/L3/ELP/27051 Issue 5
NR/L3/ELP/3091 Issue 5	DC Conductor Rail Electrified Lines Working Instructions	NR/L3/ELP/3091 Issue 4
NR/L3/INI/CP0074/F0030 Issue 27	PAN (Project Advice Note) Register	NR/L3/INI/CP0074/F0030 Issue 26
NR/L3/MTC/RCS0216 Issue 15	Risk Control Manual	NR/L3/MTC/RCS0216 Issue 14
NR/L3/OPS/021 Issue 2	Weather Management Manual Index	NR/L3/OPS/021 Issue 1
NR/L3/OPS/045 Issue 8	National Operating Procedures Index	NR/L3/OPS/045 Issue 7

References	Title	Replaces
NR/L3/OPS/251 Issue 3	Unmanned Aircraft System (Drone / UAS) Operations	NR/L3/OPS/251 Issue 2
NR/L3/SCO/306 Issue 1	Route Services – Disposal of Redundant Assets	New at Issue 113
NR/L3/SCO/313 Issue 7	On-Track Machines (OTMs) Driver and Operations Standards Manual	NR/L3/SCO/313 Issue 6
NR/L3/TEL/30170 Issue 2	Maintenance of Public Address Voice Alarm (PAVA) Equipment	NR/L3/TEL/30170 Issue 1
NR/L3/TRK/003 Issue 31	Index of Track Engineering Forms	NR/L3/TRK/003 Issue 30
NR/L3/TRK/3406 Issue 4	Design, Installation and Maintenance of Modular Bearer Joints	NR/L3/TRK/3406 Issue 3

	Issue 113 - Supersessions & Withdrawals 06/19	
References	Title	Replaced by/Status
NR/GN/CTM/401 Issue 1	Mentoring & Learning Support	Withdrawn
NR/GN/CTM/402 Issue 1	Verification Protocol for Assessment in The Line (AiTL)	Withdrawn
NR/GN/ELP/27040 Issue 2	Overhead Electrified Lines – Passage of High Vehicles or Loads, or Those With Large Overhangs, over Accommodation and Occupation Level Crossings	Withdrawn
NR/GN/ELP/27041 Issue 2	Winching Overhead Line Conductors	Withdrawn
NR/GN/ELP/27235 Issue 1	Guidance for the Design, Specification and Maintenance of Hydraulic Systems	NR/GN/RMVP/27235 Issue 2
NR/GN/TRK/065 Issue 1	NR 60 Mark 2 Standardised S&C – Assembly and Maintenance	NR/GN/TRK/065 Issue 2
NR/GN/TRK/7001 Issue 15	Index of Track Work Information Sheets (TWI)	NR/GN/TRK/7001 Issue 16
NR/L1/OPS/010 Issue 12	Signals Passed at Danger and Signal Reversions	NR/L1/OPS/010 Issue 13
NR/L1/RSK/001 Issue 2	Network Rail Risk Policy	NR/L1/RSK/001 Issue 3
NR/L2/CIV/072 Issue 1	Wind Loading of Overhead Line Equipment and Structures	NR/L2/CIV/072 Issue 2
NR/L2/CIV/171 Issue 1	Examinations, Inspections and Assessments of Buildings & Architecture Assets: Structures and Fabric	NR/L2/CIV/171 Issue 2
NR/L2/ELP/27314 Issue 1	Testing and Commissioning of New or Modified Overhead Contact Systems	NR/L2/ELP/27314 Issue 2
		Withdrawn
NR/L2/ENV/050 Issue 1	Standard for Environmental Performance Indicators	
NR/L2/INI/PG114 Issue 3 NR/L2/OCS/031 Issue 9	Implementation of the Network Rail Project Control Cycle Risk Assessment and Briefing of Timetable Change	Withdrawn NR/L2/OPS/031 Issue 10
	Risk Assessment and Briefing of Timetable Change	
NR/L2/OPS/015 Issue 1	Working of Passenger Trains Over Non-Passenger Lines	NR/L2/OPS/015 Issue 2
NR/L2/OTK/5201 Issue 2	Lineside Vegetation Management Manual	NR/L2/OTK/5201 Issue 3
NR/L2/RMVP/0001 Issue 3	Design, Acquisition and Engineering Change for Rail Vehicles and On-track Plant	NR/L2/RMVP/0001 Issue 4
NR/L2/RMVP/0002 Issue 1	Operation and Use of Rail Vehicles and On-track Plant	NR/L2/RMVP/0002 Issue 3
NR/L2/RMVP/0090 Issue 2	Management of Maintenance for Traction and Rolling Stock, On Track Machines and On Track Plant	NR/L2/RMVP/0090 Issue 4
NR/L2/RMVP/1332 Issue 4	Wheelset and Axle Bearing Manual	NR/L2/RMVP/1332 Issue 5
NR/L2/RSK/001 Issue 2	Enterprise Risk Management	NR/L2/RSK/001 Issue 3
NR/L2/RVE/0003 Issue 1	Assurance, Performance and Monitoring of Rail Vehicles & On-track Plant	NR/L2/RMVP/0003 Issue 2
NR/L2/SCO/306 Issue 3	Disposal of Redundant Assets	NR/L2/SCO/306 Issue 4
NR/L2/SIG/19820 Issue 3	Signalling Product Specifications	NR/L2/SIG/19820 Issue 4
NR/L2/SIG/30003 Issue 1	Engineering Assurance Arrangements for Signalling Engineering Schemes and Services	NR/L2/SIG/30035 Issue 4
NR/L2/SIG/30009 Issue 16	Signalling Principles Handbook	NR/L2/SIG/30009 Issue 17
NR/L2/SIG/30035 Issue 3	Signalling Scheme Plan Technical Approval Process	NR/L2/SIG/30035 Issue 4
NR/L2/TRK/001 Issue 12	Inspection and Maintenance of Permanent Way	NR/L2/TRK/001 Issue 13
NR/L2/TRK/036 Issue 2	Gauge Capability Certification (formerly RT/CE/S/036)	NR/L2/TRK/036 Issue 3
NR/L2/TRK/053 Issue 7	Inspection and Repair to Control the Risk of Derailment at Switches	NR/L2/TRK/053 Issue 8
NR/L3/CIV/006 Issue 8	Handbook for the Examination of Structures	NR/L3/CIV/006 Issue 9
NR/L3/CIV/028 Issue 5	The Management of Reports of Safety-Related Events on Buildings and Civil Engineering Infrastructure	NR/L3/CIV/028 Issue 6
NR/L3/CTM/132 Issue 3	Awarding Body	Withdrawn
NR/L3/ELP/27051 Issue 5	Working Instructions for DC Electrified Lines in the Liverpool Area	NR/L3/ELP/27051 Issue 6
NR/L3/ELP/27078 Issue 3	Routine Inspection and Maintenance of Diesel and Electrically Driven Compressed air Installations	NR/GN/RMVP/27078 Issue 4
NR/L3/ELP/3091 Issue 4	DC Electrified Lines Working Instructions	NR/L3/ELP/3091 Issue 5
NR/L3/INI/CP0074/F0030 Issue 26	PAN (Project Advice Note) Register	NR/L3/INI/CP0074/F0030 Issue 27
NR/L3/INI/PG115 Issue 5	Planning and Programme Controls Standard	Withdrawn
NR/L3/MTC/RCS0216 Issue 14	Risk Control Manual	NR/L3/MTC/RCS0216 Issue 15
NR/L3/OPS/021 Issue 1	Weather Management Manual Index	NR/L3/OPS/021 Issue 2
NR/L3/OPS/045 Issue 7	National Operating Procedures Index	NR/L3/OPS/045 Issue 8
NR/L3/OPS/251 Issue 2	Unmanned Aircraft System (Drone/UAV) Operations	NR/L3/OPS/251 Issue 3
NR/L3/SCO/313 Issue 6	On-Track Machines (OTMs) Driver and Operations Standards Manual	NR/L3/SCO/313 Issue 7
NR/L3/TEL/30170 Issue 1	Work Instruction for the Maintenance of Public Address Voice Alarm (PAVA) Equipment	NR/L3/TEL/30170 Issue 2
NR/L3/TRK/003 Issue 30	Index of Track Engineering Forms	NR/L3/TRK/003 Issue 31
NR/L3/TRK/3406 Issue 3	Design, Installation and Maintenance of Modular Bearer Joints	NR/L3/TRK/3406 Issue 4
NR/PS/ELP/27184 Issue 2	25kV Rotating Post Type Isolators	Withdrawn
NR/SP/ELP/27178 Issue 2	Examination of Pressure Vessels	NR/L2/RMVP/27178 Issue 3
NR/SP/ELP/27176 Issue 2	Track Datum Markers on all Overhead Electrified Lines	Withdrawn
NR/SP/ELP/27234 Issue 1	Specification for Design and Maintenance of Hydraulic Fluid Power Systems	NR/GN/RMVP/27235 Issue 2
		Withdrawn
NR/SP/ENV/001 Issue 1	Corporate Environment Manual Management of Existing Coastal Estuation and River Defences	
RT/CE/S/089 Issue 1	Management of Existing Coastal, Estuarine and River Defences	NR/L3/CIV/187 Issue 1
RT/E/C/27003 Issue 2 Network Rail Stand	Identification of Component Failures in 25kV Overhead Line Equipment	Withdrawn 7 March - 05 June 2020

References	Title	Replaced by/Status
RT/E/C/50013 Issue 1	Methodology for the Demonstration of Compatibility with Interlockings	NR/GN/SIG/50013 Issue 2
RT/LS/P/007 Issue 2	Project Management and the Environment	Withdrawn

	Issue 114 - New & Up-Issued 12/19	
References	Title	Replaces
NR/L2/CIV/193 Issue 1	Standard Specification for New and Upgraded Lifts	NR/GN/ELP/27230 Issue 1 NR/SP/ELP/27228 Issue 1
NR/L2/CIV/196 Issue 1	Standard Specification for New and Upgraded Escalators	NR/SP/ELP/40067 Issue 2
NR/L2/CTM/202 Issue 3	Quality Assurance of Training and Assessment Organisations	NR/L2/CTM/202 Issue 2
NR/L2/ELP/21131 Issue 3	Warning and Other Signs for A.C. and D.C. Electrified Lines	NR/L2/ELP/21131 Issue 2
NR/L2/ELP/27550 Issue 3	Traction Power Isolation Documentation	NR/L2/ELP/27550 Issue 2
NR/L2/ENV/120 Issue 1	Waste Management	NR/GN/ENV/004 Issue 1 NR/L3/MTC/EN0100 Issue 3 NR/L3/MTC/EN0102 Issue 2
NR/L2/ENV/121 Issue 1	Managing Environmental and Social Impact of Noise and Vibration	RT/ID/P/003 Issue 2 RT/LS/G/00022 Issue 2 RT/LS/G/00023 Issue 2 NR/L3/MTC/EN0103 Issue 2
NR/L2/ENV/123 Issue 1	Prevention of Pollution to Land and Water	NR/L3/MTC/EN0098 Issue 4 NR/L3/MTC/EN0101 Issue 3 NR/L3/MTC/EN0104 Issue 2
NR/L2/INI/CP0075 Issue 2	Entry into Operational Service	NR/L2/INI/CP0075 Issue 1
NR/L2/INI/P3M/106 Issue 1	Risk Management for Project, Programme and Portfolio Delivery	New at Issue 114
NR/L2/OHS/003 Issue 9	Fatigue Risk Management	NR/L2/OHS/003 Issue 8
NR/L2/OPS/291 Issue 1	Railway Crime Risk Management	NR/L2/OCS/050 Issue 1
NR/L2/SIG/11704 Issue 5	Signalling Requirements for the Application Design and Management of Points	NR/L2/SIG/11704 Issue 4
NR/L2/SIG/30009 Issue 18	Signalling Principles Handbook	NR/L2/SIG/30009 Issue 17
NR/L2/SIG/30014 Issue 15	Signalling Works Testing Handbook	NR/L2/SIG/30014 Issue 14
NR/L2/TEL/30135 Issue 4	Video Surveillance Systems (CCTV)	NR/L2/TEL/30135 Issue 3 NR/GN/TEL/50017 Issue 1
NR/L2/TRK/001 Issue 14	Inspection and Maintenance of Permanent Way	NR/L2/TRK/001 Issue 13
NR/L3/CIV/194 Issue 1	Selection and Design of New and Upgraded Lifts	NR/GN/ELP/27230 Issue 1 NR/SP/ELP/27228 Issue 1
NR/L3/CIV/197 Issue 1	Selection and Design of New and Upgraded Escalators and Moving Walk	NR/SP/ELP/40067 Issue 1
NR/L3/ELP/27237 Issue 17	Overhead Line Work Instructions	NR/L3/ELP/27237 Issue 16
NR/L3/INI/P3M/134 Issue 1	Quantitative Cost Risk Assessment (QCRA) for Project, Programme and Portfolio Delivery	New at Issue 114
NR/L3/INI/P3M/135 Issue 1	Quantitative Schedule Risk Assessment (QSRA) for Project, Programme and Portfolio Delivery	New at Issue 114
NR/L3/MTC/MG0213 Issue 14	Index of Standard Maintenance Forms	NR/L3/MTC/MG0213 Issue 13
NR/L3/OPS/009 Issue 4	Track Circuit Operating Device (T-COD) Identification of Locations for Use	NR/L3/OPS/009 Issue 3
NR/L3/OPS/021 Issue 3	Weather Management Index	NR/L3/OPS/021 Issue 2
NR/L3/OPS/045 Issue 9	National Operating Procedures Index	NR/L3/OPS/045 Issue 8
NR/L3/TEL/30005 Issue 1	Working at Height when Accessing Telecoms Assets	New at Issue 114
NR/L3/TEL/30088 Issue 5	Radio Structure Inspections and Maintenance of Antenna Systems and Feeders	NR/L3/TEL/30088 Issue 4
NR/L3/TEL/30181 Issue 3	Telecoms Maintenance Work Instructions Handbook	NR/L3/TEL/30181 Issue 2 NR/L3/TEL/30077 Issue 3
NR/L3/TRK/003 Issue 32	Index of Track Engineering Forms	NR/L3/TRK/003 Issue 31
NR/L3/TRK/1015 Issue 5	Management of Basic Visual Inspection	NR/L3/TRK/1015 Issue 4
NR/L3/TRK/3241 Issue 3	Marking of Track for Tamping Machines	NR/L3/TRK/3241 Issue 2
NR/L3/TRK/3415 Issue 1	Refurbishment of Switches & Crossings	New at Issue 114
NR/L3/TRK/3417 Issue 1	Specification, Installation and Maintenance of Managed Track Position	New at Issue 114
NR/L3/TRK/4004 Issue 3	Switch & Crossing Assemblies	NR/L3/TRK/4004 Issue 2

	Issue 114 - Supersessions & Withdrawals 12/19	
References	Title	Replaced by/Status
NR/GN/ELP/27230 Issue 1	Guidance Note for New and Upgraded Lifts	NR/L2/CIV/193 Issue 1, NR/L3/CIV/194 Issue 1
NR/GN/ENV/004 Issue 1	Waste Management Manual	NR/L2/ENV/120 Issue 1
NR/GN/TEL/50017 Issue 1	CCTV for Stations - Functional, Technical and Operational Requirements	NR/L2/TEL/30135 Issue 4
NR/L2/CTM/202 Issue 2	Quality Assurance in Training & Assessment	NR/L2/CTM/202 Issue 3
NR/L2/ELP/21131 Issue 2	Warning and Other Signs for AC and DC Electrified Lines	NR/L2/ELP/21131 Issue 3
NR/L2/ELP/27550 Issue 2	Traction Power Isolation Documentation	NR/L2/ELP/27550 Issue 3
NR/L2/INI/CP0075 Issue 1	Procedure for the Entry into Operational Service of Railway Infrastructure	NR/L2/INI/CP0075 Issue 2
NR/L2/OHS/003 Issue 8	Fatigue Risk Management	NR/L2/OHS/003 Issue 9
NR/L2/SIG/11704 Issue 4	Signalling Requirements for the Application Design and Management of Points	NR/L2/SIG/11704 Issue 5
NR/L2/SIG/30009 Issue 17	Signalling Principles Handbook	NR/L2/SIG/30009 Issue 18
NR/L2/SIG/30014 Issue 14	Signalling Works Testing Handbook	NR/L2/SIG/30014 Issue 15
NR/L2/TEL/30135 Issue 3	Technical Requirements for Security CCTV Systems on Network Rail Infrastucture	NR/L2/TEL/30135 Issue 4

References	Title	Replaced by/Status
NR/L2/TRK/001 Issue 13	Inspection and Maintenance of Permanent Way	NR/L2/TRK/001 Issue 14
NR/L3/ELP/27237 Issue 16	Overhead Line Work Instructions	NR/L3/ELP/27237 Issue 17
NR/L3/MTC/EN0098 Issue 4	Leaks and Spills Incident Response (formerly NR/PRC/MTC/EN0098)	NR/L2/ENV/123 Issue 1
NR/L3/MTC/EN0100 Issue 3	Waste Management	NR/L2/ENV/120 Issue 1
NR/L3/MTC/EN0101 Issue 3	Management of Discharges to Sewers and Controlled Waters	NR/L2/ENV/123 Issue 1
NR/L3/MTC/EN0102 Issue 2	Graffiti, Litter and Fly-Tipping Management (formerly NR/PRC/MTC/EN0102)	NR/L2/ENV/120 Issue 1
NR/L3/MTC/EN0103 Issue 2	Noise and Vibration Management from Maintenance Activities (formerly NR/PRC/MTC/EN0103)	NR/L2/ENV/121 Issue 1
NR/L3/MTC/EN0104 Issue 2	Chemical and Oil Managment (formerly NR/PRC/MTC/EN0104)	NR/L2/ENV/123 Issue 1
NR/L3/MTC/MG0213 Issue 13	Index of Standard Maintenance Forms	NR/L3/MTC/MG0213 Issue 14
NR/L3/OHS/133 Issue 1	Planning and Delivering Safe Work using Proscient in the East Midlands	Withdrawn
NR/L3/OPS/009 Issue 3	Track Circuit Operating Device (T-Cod) Identification and Locations for Use	NR/L3/OPS/009 Issue 4
NR/L3/OPS/021 Issue 2	Weather Management Index	NR/L3/OPS/021 Issue 3
NR/L3/OPS/045 Issue 8	National Operating Procedures Index	NR/L3/OPS/045 Issue 9
NR/L3/TEL/30077 Issue 3	Specification for the Maintenance of Cable Distribution Frames and Location Cases (formerly NR/L2/TEL/30077)	NR/L3/TEL/30181 Issue 3
NR/L3/TEL/30088 Issue 4	Planned Preventative Maintenance of Radio Structures, Antennas and Feeders	NR/L3/TEL/30088 Issue 5
NR/L3/TEL/30181 Issue 2	Telecoms Maintenance Work Instructions Handbook	NR/L3/TEL/30181 Issue 3
NR/L3/TRK/003 Issue 31	Index of Track Engineering Forms	NR/L3/TRK/003 Issue 32
NR/L3/TRK/1015 Issue 4	Management of Basic Visual Inspection	NR/L3/TRK/1015 Issue 5
NR/L3/TRK/3241 Issue 2	Marking of Track for Tamping Machines	NR/L3/TRK/3241 Issue 3
NR/L3/TRK/4004 Issue 2	Switch & Crossing Assemblies	NR/L3/TRK/4004 Issue 3
NR/SP/ELP/27228 Issue 1	Specification for New and Upgraded Lifts	NR/L2/CIV/193 Issue 1 NR/L3/CIV/194 Issue 1
NR/SP/ELP/40067 Issue 2	The Installation and Upgrading of Escalators and Passenger Conveyors	NR/L2/CIV/196 Issue 1 NR/L3/CIV/197 Issue 1
RT/D/P/003 Issue 2	Noise & Vibration Complaints (NR/SP/ENV/003)	NR/L2/ENV/121 Issue 1
RT/LS/G/00022 Issue 2	Construction Noise Mitigation Through the Section 61 Consent Process (NR/GN/ENV/00022)	NR/L2/ENV/121 Issue 1
RT/LS/G/00023 Issue 2	Best Practicable Means: Control of Noise and Vibration from Construction Operations (NR/GN/ENV/00023)	NR/L2/ENV/121 Issue 1

NR/CAT/STP001		
ND/CC/CTM/001	NR/GN/TEL/31106	NR/L2/CTM/223
NR/C3/C1W/001	NR/GN/TEL/31109	NR/L2/CTM/229
NR/CS/ENV/00173	NR/GN/TRK/058	NR/L2/ELP/1007
	NR/GN/TRK/059	
NR/CS/OHS/002		NR/L2/ELP/2101552
NR/CS/OHS/005	NR/GN/TRK/060206	NR/L2/ELP/21048
NR/CS/TEL/30101	NR/GN/TRK/060/PG206	NR/L2/ELP/21087
NR/GN/CIV/001	NR/GN/TRK/065	NR/L2/ELP/21088
NR/GN/CIV/002	NR/GN/TRK/7001	NR/L2/ELP/2112053
NR/GN/CIV/025	NR/GN/TRK/8001	NR/L2/ELP/21131
NR/GN/CIV/163	NR/GN/TRK/8203213	NR/L2/ELP/23003
NR/GN/CIV/165	NR/GN/XNG/30048	NR/L2/ELP/2401153
NR/GN/CIV/166	NR/L1/ADG/001	NR/L2/ELP/24013
NR/GN/CIV/201	NR/L1/AMG/1010	NR/L2/ELP/25001
	=	
NR/GN/CIV/202	NR/L1/CIV/03225	NR/L2/ELP/27009
NR/GN/CIV/203	NR/L1/CIV/09425	NR/L2/ELP/27032
NR/GN/CIV/208	NR/L1/CIV/19226	NR/L2/ELP/27212
NR/GN/CIV/801	NR/L1/CIV/19526	NR/L2/ELP/2721355
NR/GN/CPR/401	NR/L1/ELP/27000	NR/L2/ELP/27214
NR/GN/ELP/00004	NR/L1/ENV/100	NR/L2/ELP/27229
NR/GN/ELP/0001169	NR/L1/FIR/100	NR/L2/ELP/2723855
NR/GN/ELP/00015	NR/L1/HSS/00126	NR/L2/ELP/27239
NR/GN/ELP/2401569	NR/L1/INF/02232	NR/L2/ELP/27275
	NR/L1/INI/P3M/100	NR/L2/ELP/27307
NR/GN/ELP/2700669		
NR/GN/ELP/2701969	NR/L1/OHS/051	NR/L2/ELP/27311
NR/GN/ELP/2702070	NR/L1/OHS/210	NR/L2/ELP/27314
NR/GN/ELP/2702270	NR/L1/OPS/010	NR/L2/ELP/27320
NR/GN/ELP/2703670	NR/L1/OPS/290	NR/L2/ELP/27325
NR/GN/ELP/2704370	NR/L1/RMVP/0001	NR/L2/ELP/27401
NR/GN/ELP/2713870	NR/L1/RSE/30040	NR/L2/ELP/2740257
NR/GN/ELP/2718670	NR/L1/RSK/001	NR/L2/ELP/2741157
NR/GN/ELP/2719870	NR/L1/SIG/30040136	NR/L2/ELP/2742857
NR/GN/ELP/2723370	NR/L1/SIG/50021	NR/L2/ELP/27500
		,,,,,,,,,,
NR/GN/ELP/2724470	NR/L1/TEL/30029171	NR/L2/ELP/27550
NR/GN/ELP/2724770	NR/L1/TEL/30092	NR/L2/ELP/2771558
NR/GN/ELP/2731071	NR/L1/TEL/30099	NR/L2/ELP/2773058
NR/GN/ELP/2731271	NR/L1/TEL/30100	NR/L2/ELP/2780158
NR/GN/ELP/2731371	NR/L1/TEL/30102	NR/L2/ELP/40045
NR/GN/ELP/2731571	NR/L1/TRK/002	NR/L2/ELP/40068
NR/GN/ELP/2731971	NR/L1/TRK/100	NR/L2/ELP/4006958
NR/GN/ELP/2740771	NR/L1/XNG/100	NR/L2/ELP/CTM01558
NR/GN/ELP/27415	NR/L2/ADG/002	NR/L2/ENV/015
NR/GN/ELP/2760071	NR/L2/AMG/1020	NR/L2/ENV/115
NR/GN/INF/00850	NR/L2/AMG/1030168	NR/L2/ENV/120
NR/GN/INI/001101	NR/L2/AMG/1040	NR/L2/ENV/121
NR/GN/INI/0301	NR/L2/AMG/02106	NR/L2/ENV/123
NR/GN/INI/P3M/150101	NR/L2/ASR/036	NR/L2/ERG/24020
NR/GN/MTC/00011	NR/L2/CIV/00326	NR/L2/HAM/02201168
NR/GN/MTC/MG0226	NR/L2/CIV/005	NR/L2/HSS/020
NR/GN/MTC/MG0227	NR/L2/CIV/03526	NR/L2/INF/02018
NR/GN/MTC/MG0228	NR/L2/CIV/044	NR/L2/INF/02202
NR/GN/MTC/MG0228		NR/L2/INF/02202
NR/GN/OHS/00150	NR/L2/CIV/07227	NR/L2/INF/02202
NR/GN/OHS/00150	NR/L2/CIV/072	NR/L2/INF/02202 .77 NR/L2/INF/02203 .77 NR/L2/INF/02220 .77
NR/GN/OHS/00150	NR/L2/CIV/07227	NR/L2/INF/02202 .77 NR/L2/INF/02203 .77 NR/L2/INF/02220 .77
NR/GN/OHS/00150 129 NR/GN/OPS/005 115 NR/GN/OTK/5000 205	NR/L2/CIV/072 .27 NR/L2/CIV/073 .27 NR/L2/CIV/073/F001 .27	NR/L2/INF/02202 .77 NR/L2/INF/02203 .77 NR/L2/INF/02220 .77 NR/L2/INF/02223 .77
NR/GN/OHS/00150 129 NR/GN/OPS/005 115 NR/GN/OTK/5000 205 NR/GN/OTK/6201 205	NR/L2/CIV/072 .27 NR/L2/CIV/073 .27 NR/L2/CIV/073/F001 .27 NR/L2/CIV/074 .27	NR/L2/INF/02202 .77 NR/L2/INF/02203 .77 NR/L2/INF/02220 .77 NR/L2/INF/02223 .77 NR/L2/INF/02230 .77
NR/GN/OHS/00150 129 NR/GN/OPS/005 115 NR/GN/OTK/5000 205 NR/GN/OTK/6201 205 NR/GN/OTK/6202 205	NR/L2/CIV/072 .27 NR/L2/CIV/073 .27 NR/L2/CIV/073/F001 .27 NR/L2/CIV/074 .27 NR/L2/CIV/084 .27	NR/L2/INF/02202 .77 NR/L2/INF/02203 .77 NR/L2/INF/02220 .77 NR/L2/INF/02223 .77 NR/L2/INF/02230 .77 NR/L2/INF/02237 .77
NR/GN/OHS/00150 129 NR/GN/OPS/005 115 NR/GN/OTK/5000 205 NR/GN/OTK/6201 205 NR/GN/OTK/6202 205 NR/GN/RMVP/0200 122	NR/L2/CIV/072 .27 NR/L2/CIV/073 .27 NR/L2/CIV/073/F001 .27 NR/L2/CIV/074 .27	NR/L2/INF/02202 .77 NR/L2/INF/02203 .77 NR/L2/INF/02220 .77 NR/L2/INF/02223 .77 NR/L2/INF/02230 .77 NR/L2/INF/02237 .77 NR/L2/INF/02242 .78
NR/GN/OHS/00150 129 NR/GN/OPS/005 115 NR/GN/OTK/5000 205 NR/GN/OTK/6201 205 NR/GN/OTK/6202 205	NR/L2/CIV/072 .27 NR/L2/CIV/073 .27 NR/L2/CIV/073/F001 .27 NR/L2/CIV/074 .27 NR/L2/CIV/084 .27	NR/L2/INF/02202 .77 NR/L2/INF/02203 .77 NR/L2/INF/02220 .77 NR/L2/INF/02223 .77 NR/L2/INF/02230 .77 NR/L2/INF/02237 .77
NR/GN/OHS/00150 129 NR/GN/OPS/005 115 NR/GN/OTK/5000 205 NR/GN/OTK/6201 205 NR/GN/OTK/6202 205 NR/GN/RMVP/0200 122 NR/GN/RMVP/27078 122	NR/L2/CIV/072 .27 NR/L2/CIV/073 .27 NR/L2/CIV/073/F001 .27 NR/L2/CIV/074 .27 NR/L2/CIV/084 .27 NR/L2/CIV/086 .27 NR/L2/CIV/095 .28	NR/L2/INF/02202 .77 NR/L2/INF/02203 .77 NR/L2/INF/02220 .77 NR/L2/INF/02223 .77 NR/L2/INF/02230 .77 NR/L2/INF/02237 .77 NR/L2/INF/02242 .78 NR/L2/INI/0300 .96
NR/GN/OHS/00150 129 NR/GN/OPS/005 115 NR/GN/OTK/5000 205 NR/GN/OTK/6201 205 NR/GN/OTK/6202 205 NR/GN/RMVP/0200 122 NR/GN/RMVP/27078 122 NR/GN/RMVP/27235 122	NR/L2/CIV/072 .27 NR/L2/CIV/073 .27 NR/L2/CIV/073/F001 .27 NR/L2/CIV/074 .27 NR/L2/CIV/086 .27 NR/L2/CIV/086 .27 NR/L2/CIV/095 .28 NR/L2/CIV/140 .28	NR/L2/INF/02202
NR/GN/OHS/00150 129 NR/GN/OPS/005 115 NR/GN/OTK/5000 205 NR/GN/OTK/6201 205 NR/GN/OTK/6202 205 NR/GN/RMVP/0200 122 NR/GN/RMVP/27078 122 NR/GN/RMVP/27235 122 NR/GN/RMVP/27700 122	NR/L2/CIV/072 27 NR/L2/CIV/073 27 NR/L2/CIV/073/F001 27 NR/L2/CIV/074 27 NR/L2/CIV/084 27 NR/L2/CIV/086 27 NR/L2/CIV/095 28 NR/L2/CIV/140 28 NR/L2/CIV/168 30	NR/L2/INF/02202 .77 NR/L2/INF/02203 .77 NR/L2/INF/02220 .77 NR/L2/INF/02223 .77 NR/L2/INF/02230 .77 NR/L2/INF/02237 .77 NR/L2/INF/02242 .78 NR/L2/INI/0300 .96 NR/L2/INI/02009 .96 NR/L2/INI/CP0061 .96
NR/GN/OHS/00150 129 NR/GN/OPS/005 115 NR/GN/OTK/5000 205 NR/GN/OTK/6201 205 NR/GN/OTK/6202 205 NR/GN/RMVP/0200 122 NR/GN/RMVP/27078 122 NR/GN/RMVP/27735 122 NR/GN/RMVP/277700 122 NR/GN/RMVP/277702 122 NR/GN/RMVP/277702 122	NR/L2/CIV/072 .27 NR/L2/CIV/073 .27 NR/L2/CIV/073/F001 .27 NR/L2/CIV/074 .27 NR/L2/CIV/086 .27 NR/L2/CIV/086 .27 NR/L2/CIV/095 .28 NR/L2/CIV/140 .28	NR/L2/INF/02202
NR/GN/OHS/00150 129 NR/GN/OPS/005 115 NR/GN/OTK/5000 205 NR/GN/OTK/6201 205 NR/GN/OTK/6202 205 NR/GN/RMVP/0200 122 NR/GN/RMVP/27078 122 NR/GN/RMVP/27235 122 NR/GN/RMVP/27700 122	NR/L2/CIV/072 27 NR/L2/CIV/073 27 NR/L2/CIV/073/F001 27 NR/L2/CIV/074 27 NR/L2/CIV/084 27 NR/L2/CIV/086 27 NR/L2/CIV/095 28 NR/L2/CIV/140 28 NR/L2/CIV/168 30	NR/L2/INF/02202 .77 NR/L2/INF/02203 .77 NR/L2/INF/02220 .77 NR/L2/INF/02223 .77 NR/L2/INF/02230 .77 NR/L2/INF/02237 .77 NR/L2/INF/02242 .78 NR/L2/INI/0300 .96 NR/L2/INI/02009 .96 NR/L2/INI/CP0061 .96
NR/GN/OHS/00150 129 NR/GN/OPS/005 115 NR/GN/OTK/5000 205 NR/GN/OTK/6201 205 NR/GN/OTK/6202 205 NR/GN/RMVP/0200 122 NR/GN/RMVP/27078 122 NR/GN/RMVP/27355 122 NR/GN/RMVP/27700 122 NR/GN/RMVP/27702 122 NR/GN/RMVP/27702 122 NR/GN/SIG/02022 160	NR/L2/CIV/072 27 NR/L2/CIV/073 27 NR/L2/CIV/073/F001 27 NR/L2/CIV/074 27 NR/L2/CIV/084 27 NR/L2/CIV/086 27 NR/L2/CIV/095 28 NR/L2/CIV/140 28 NR/L2/CIV/168 30 NR/L2/CIV/169 30 NR/L2/CIV/171 30	NR/L2/INF/02202
NR/GN/OHS/00150 129 NR/GN/OPS/005 115 NR/GN/OTK/5000 205 NR/GN/OTK/6201 205 NR/GN/OTK/6202 205 NR/GN/RMVP/0200 122 NR/GN/RMVP/27078 122 NR/GN/RMVP/27235 122 NR/GN/RMVP/27700 122 NR/GN/RMVP/27702 122 NR/GN/SIG/02022 160 NR/GN/SIG/02025 160	NR/L2/CIV/072	NR/L2/INF/02202
NR/GN/OHS/00150 129 NR/GN/OPS/005 115 NR/GN/OTK/5000 205 NR/GN/OTK/6201 205 NR/GN/OTK/6202 205 NR/GN/RMVP/0200 122 NR/GN/RMVP/27078 122 NR/GN/RMVP/27035 122 NR/GN/RMVP/27700 122 NR/GN/RMVP/27702 122 NR/GN/SIG/02022 160 NR/GN/SIG/17901 161	NR/L2/CIV/072	NR/L2/INF/02202
NR/GN/OHS/00150 129 NR/GN/OPS/005 115 NR/GN/OTK/5000 205 NR/GN/OTK/6201 205 NR/GN/OTK/6202 205 NR/GN/RMVP/0200 122 NR/GN/RMVP/27078 122 NR/GN/RMVP/27235 122 NR/GN/RMVP/27700 122 NR/GN/RMVP/27702 122 NR/GN/SIG/02022 160 NR/GN/SIG/02025 160	NR/L2/CIV/072	NR/L2/INF/02202
NR/GN/OHS/00150 129 NR/GN/OPS/005 115 NR/GN/OTK/5000 205 NR/GN/OTK/6201 205 NR/GN/OTK/6202 205 NR/GN/RMVP/0200 122 NR/GN/RMVP/27078 122 NR/GN/RMVP/27035 122 NR/GN/RMVP/27700 122 NR/GN/RMVP/27702 122 NR/GN/SIG/02022 160 NR/GN/SIG/02025 160 NR/GN/SIG/17901 161 NR/GN/SIG/17902 161	NR/L2/CIV/072 27 NR/L2/CIV/073 27 NR/L2/CIV/073/F001 27 NR/L2/CIV/074 27 NR/L2/CIV/084 27 NR/L2/CIV/085 28 NR/L2/CIV/140 28 NR/L2/CIV/168 30 NR/L2/CIV/171 30 NR/L2/CIV/172 30 NR/L2/CIV/177 30 NR/L2/CIV/191 30	NR/L2/INF/02202
NR/GN/OHS/00150 129 NR/GN/OPS/005 115 NR/GN/OPS/005 115 NR/GN/OTK/5000 205 NR/GN/OTK/6201 205 NR/GN/OTK/6202 205 NR/GN/RMVP/0200 122 NR/GN/RMVP/27078 122 NR/GN/RMVP/27078 122 NR/GN/RMVP/27700 122 NR/GN/RMVP/27700 122 NR/GN/RMVP/27700 160 NR/GN/SIG/02022 160 NR/GN/SIG/02025 160 NR/GN/SIG/17901 161 NR/GN/SIG/17902 161 NR/GN/SIG/17902 161 NR/GN/SIG/17903 161	NR/L2/CIV/072	NR/L2/INF/02202
NR/GN/OHS/00150 129 NR/GN/OPS/005 115 NR/GN/OTK/5000 205 NR/GN/OTK/5001 205 NR/GN/OTK/6201 205 NR/GN/OTK/6202 205 NR/GN/RMVP/0200 122 NR/GN/RMVP/27078 122 NR/GN/RMVP/27078 122 NR/GN/RMVP/27070 122 NR/GN/RMVP/27700 122 NR/GN/RMVP/27702 122 NR/GN/RMVP/27701 160 NR/GN/SIG/02025 160 NR/GN/SIG/17901 161 NR/GN/SIG/17903 161 NR/GN/SIG/17903 161 NR/GN/SIG/19002 161	NR/L2/CIV/072 27 NR/L2/CIV/073 27 NR/L2/CIV/073/F001 27 NR/L2/CIV/074 27 NR/L2/CIV/084 27 NR/L2/CIV/086 27 NR/L2/CIV/095 28 NR/L2/CIV/140 28 NR/L2/CIV/169 30 NR/L2/CIV/171 30 NR/L2/CIV/172 30 NR/L2/CIV/177 30 NR/L2/CIV/191 30 NR/L2/CIV/193 31 NR/L2/CIV/196 31	NR/L2/INF/02202
NR/GN/OHS/00150 129 NR/GN/OPS/005 115 NR/GN/OPS/005 115 NR/GN/OTK/5000 205 NR/GN/OTK/6201 205 NR/GN/OTK/6202 205 NR/GN/RMVP/0200 122 NR/GN/RMVP/27078 122 NR/GN/RMVP/27078 122 NR/GN/RMVP/27700 122 NR/GN/RMVP/27700 122 NR/GN/RMVP/27700 160 NR/GN/SIG/02022 160 NR/GN/SIG/02025 160 NR/GN/SIG/17901 161 NR/GN/SIG/17902 161 NR/GN/SIG/17902 161 NR/GN/SIG/17903 161	NR/L2/CIV/072	NR/L2/INF/02202
NR/GN/OHS/00150 129 NR/GN/OPS/005 115 NR/GN/OPS/005 115 NR/GN/OTK/5000 205 NR/GN/OTK/6201 205 NR/GN/OTK/6202 205 NR/GN/RMVP/0200 122 NR/GN/RMVP/27078 122 NR/GN/RMVP/27078 122 NR/GN/RMVP/27700 122 NR/GN/RMVP/27702 122 NR/GN/RMVP/27702 122 NR/GN/SIG/02025 160 NR/GN/SIG/17901 161 NR/GN/SIG/17903 161 NR/GN/SIG/17903 161 NR/GN/SIG/19002 161 NR/GN/SIG/19002 161 NR/GN/SIG/19002 161 NR/GN/SIG/19002 161	NR/L2/CIV/072	NR/L2/INF/02202
NR/GN/OHS/00150 129 NR/GN/OPS/005 115 NR/GN/OTK/5000 205 NR/GN/OTK/6201 205 NR/GN/OTK/6202 205 NR/GN/RMVP/0200 122 NR/GN/RMVP/27078 122 NR/GN/RMVP/27035 122 NR/GN/RMVP/27700 122 NR/GN/RMVP/27702 122 NR/GN/SIG/02022 160 NR/GN/SIG/17901 161 NR/GN/SIG/17903 161 NR/GN/SIG/19002 161 NR/GN/SIG/19020 161 NR/GN/SIG/19020 161 NR/GN/SIG/19020 161	NR/L2/CIV/072	NR/L2/INF/02202
NR/GN/OHS/00150 129 NR/GN/OPS/005 115 NR/GN/OTK/5000 205 NR/GN/OTK/6201 205 NR/GN/OTK/6202 205 NR/GN/MWP/0200 122 NR/GN/RMVP/27078 122 NR/GN/RMVP/27708 122 NR/GN/RMVP/27700 122 NR/GN/RMVP/2705 122 NR/GN/RMVP/27700 160 NR/GN/SIG/02022 160 NR/GN/SIG/02025 160 NR/GN/SIG/17901 161 NR/GN/SIG/17902 161 NR/GN/SIG/17902 161 NR/GN/SIG/19002 161 NR/GN/SIG/19012 161 NR/GN/SIG/19010 161 NR/GN/SIG/19020 161 NR/GN/SIG/19020 161 NR/GN/SIG/19020 161 NR/GN/SIG/19020 161	NR/L2/CIV/072	NR/L2/INF/02202
NR/GN/OHS/00150 129 NR/GN/OPS/005 115 NR/GN/OTK/5000 205 NR/GN/OTK/6201 205 NR/GN/OTK/6202 205 NR/GN/RMVP/0200 122 NR/GN/RMVP/27078 122 NR/GN/RMVP/27035 122 NR/GN/RMVP/27700 122 NR/GN/RMVP/27702 122 NR/GN/SIG/02022 160 NR/GN/SIG/17901 161 NR/GN/SIG/17903 161 NR/GN/SIG/19002 161 NR/GN/SIG/19020 161 NR/GN/SIG/19020 161 NR/GN/SIG/19020 161	NR/L2/CIV/072	NR/L2/INF/02202
NR/GN/OHS/00150 129 NR/GN/OPS/005 115 NR/GN/OPS/005 115 NR/GN/OTK/5000 205 NR/GN/OTK/6201 205 NR/GN/OTK/6202 205 NR/GN/MWP/0200 122 NR/GN/RMVP/27078 122 NR/GN/RMVP/27700 122 NR/GN/RMVP/27700 122 NR/GN/RMVP/27700 160 NR/GN/SIG/02022 160 NR/GN/SIG/02025 160 NR/GN/SIG/17901 161 NR/GN/SIG/17902 161 NR/GN/SIG/17902 161 NR/GN/SIG/17902 161 NR/GN/SIG/19012 161 NR/GN/SIG/19012 161 NR/GN/SIG/19012 161 NR/GN/SIG/19012 161 NR/GN/SIG/19012 161 NR/GN/SIG/19012 161 NR/GN/SIG/190147 161 NR/GN/SIG/19047 161 NR/GN/SIG/19053 161	NR/L2/CIV/072	NR/L2/INF/02202
NR/GN/OHS/00150 129 NR/GN/OPS/005 115 NR/GN/OPS/005 115 NR/GN/OTK/5000 205 NR/GN/OTK/6201 205 NR/GN/OTK/6202 205 NR/GN/RMVP/0200 122 NR/GN/RMVP/27078 122 NR/GN/RMVP/277078 122 NR/GN/RMVP/27700 122 NR/GN/RMVP/27700 122 NR/GN/SIG/02022 160 NR/GN/SIG/02025 160 NR/GN/SIG/17901 161 NR/GN/SIG/17902 161 NR/GN/SIG/17902 161 NR/GN/SIG/19002 161 NR/GN/SIG/19002 161 NR/GN/SIG/19002 161 NR/GN/SIG/19000 161 NR/GN/SIG/1901 161 NR/GN/SIG/19053 161 NR/GN/SIG/19053 161 NR/GN/SIG/19054 161	NR/L2/CIV/072	NR/L2/INF/02202
NR/GN/OHS/00150 129 NR/GN/OPS/005 115 NR/GN/OPS/005 115 NR/GN/OTK/5000 205 NR/GN/OTK/6201 205 NR/GN/OTK/6202 205 NR/GN/OTK/6202 122 NR/GN/RMVP/0200 122 NR/GN/RMVP/27078 122 NR/GN/RMVP/2735 122 NR/GN/RMVP/27702 122 NR/GN/RMVP/27702 122 NR/GN/RMVP/27702 160 NR/GN/SIG/02022 160 NR/GN/SIG/02025 160 NR/GN/SIG/17901 161 NR/GN/SIG/17902 161 NR/GN/SIG/17902 161 NR/GN/SIG/19020 161 NR/GN/SIG/19047 161 NR/GN/SIG/19054 161	NR/L2/CIV/072 27 NR/L2/CIV/073 27 NR/L2/CIV/073F001 27 NR/L2/CIV/074 27 NR/L2/CIV/084 27 NR/L2/CIV/086 27 NR/L2/CIV/095 28 NR/L2/CIV/140 28 NR/L2/CIV/168 30 NR/L2/CIV/169 30 NR/L2/CIV/171 30 NR/L2/CIV/171 30 NR/L2/CIV/172 30 NR/L2/CIV/179 30 NR/L2/CIV/199 31 NR/L2/CS/STP001 38 NR/L2/CSG/STP001 38 NR/L2/CTM/012 39 NR/L2/CTM/014 40	NR/L2/INF/02202
NR/GN/OHS/00150 129 NR/GN/OPS/005 115 NR/GN/OPS/005 115 NR/GN/OTK/5000 205 NR/GN/OTK/6201 205 NR/GN/OTK/6202 205 NR/GN/RMVP/0200 122 NR/GN/RMVP/27078 122 NR/GN/RMVP/277078 122 NR/GN/RMVP/27700 122 NR/GN/RMVP/27700 122 NR/GN/SIG/02022 160 NR/GN/SIG/02025 160 NR/GN/SIG/17901 161 NR/GN/SIG/17902 161 NR/GN/SIG/17902 161 NR/GN/SIG/19002 161 NR/GN/SIG/19002 161 NR/GN/SIG/19002 161 NR/GN/SIG/19000 161 NR/GN/SIG/1901 161 NR/GN/SIG/19053 161 NR/GN/SIG/19053 161 NR/GN/SIG/19054 161	NR/L2/CIV/072	NR/L2/INF/02202
NR/GN/OHS/00150 129 NR/GN/OPS/005 115 NR/GN/OTK/5000 205 NR/GN/OTK/6201 205 NR/GN/OTK/6202 205 NR/GN/RMVP/0200 122 NR/GN/RMVP/27078 122 NR/GN/RMVP/27335 122 NR/GN/RMVP/27700 122 NR/GN/SIG/02022 160 NR/GN/SIG/02025 160 NR/GN/SIG/17901 161 NR/GN/SIG/17903 161 NR/GN/SIG/19002 161 NR/GN/SIG/19012 161 NR/GN/SIG/19047 161 NR/GN/SIG/19053 161 NR/GN/SIG/19054 161 NR/GN/SIG/190101 162 NR/GN/SIG/19800 162	NR/L2/CIV/072 27 NR/L2/CIV/073 27 NR/L2/CIV/073/F001 27 NR/L2/CIV/074 27 NR/L2/CIV/084 27 NR/L2/CIV/086 27 NR/L2/CIV/095 28 NR/L2/CIV/140 28 NR/L2/CIV/168 30 NR/L2/CIV/169 30 NR/L2/CIV/171 30 NR/L2/CIV/171 30 NR/L2/CIV/172 30 NR/L2/CIV/179 30 NR/L2/CIV/191 30 NR/L2/CIV/191 30 NR/L2/CIV/196 31 NR/L2/CIV/196 31 NR/L2/CIV/197 31 NR/L2/CIV/197 31 NR/L2/CIV/198 31 NR/L2/CIV/198 31 NR/L2/CIV/198 31 NR/L2/CIV/196 31 NR/L2/CIV/196 31 NR/L2/CIV/196 31 NR/L2/CIV/196 31 NR/L2/CIV/196 31 NR/L2/CIV/197 38 NR/L2/CIV/198 31 NR/L2/CIV/199 39 NR/L2/CIV/191 44	NR/L2/INF/02202
NR/GN/OHS/00150 129 NR/GN/OPS/005 115 NR/GN/OPS/005 115 NR/GN/OTK/5000 205 NR/GN/OTK/6201 205 NR/GN/OTK/6202 205 NR/GN/MWP/0200 122 NR/GN/RMVP/27078 122 NR/GN/RMVP/27078 122 NR/GN/RMVP/27700 122 NR/GN/RMVP/27702 122 NR/GN/SIG/02022 160 NR/GN/SIG/02025 160 NR/GN/SIG/17901 161 NR/GN/SIG/17902 161 NR/GN/SIG/17902 161 NR/GN/SIG/19050 161 NR/GN/SIG/19002 161 NR/GN/SIG/19002 161 NR/GN/SIG/19012 161 NR/GN/SIG/19012 161 NR/GN/SIG/19020 161 NR/GN/SIG/19020 161 NR/GN/SIG/19047 161 NR/GN/SIG/19053 161 NR/GN/SIG/19053 161 NR/GN/SIG/19054 161 NR/GN/SIG/19054 161 NR/GN/SIG/19054 161 NR/GN/SIG/19054 161 NR/GN/SIG/19054 161 NR/GN/SIG/19050 162 NR/GN/SIG/19050 162 NR/GN/SIG/19050 162 NR/GN/SIG/190800 162 NR/GN/SIG/19800 162	NR/L2/CIV/072 27 NR/L2/CIV/073 27 NR/L2/CIV/073/F001 27 NR/L2/CIV/073/F001 27 NR/L2/CIV/074 27 NR/L2/CIV/084 27 NR/L2/CIV/086 27 NR/L2/CIV/095 28 NR/L2/CIV/140 28 NR/L2/CIV/168 30 NR/L2/CIV/169 30 NR/L2/CIV/171 30 NR/L2/CIV/171 30 NR/L2/CIV/172 30 NR/L2/CIV/172 30 NR/L2/CIV/191 30 NR/L2/CIV/191 30 NR/L2/CIV/193 31 NR/L2/CIV/196 31 NR/L2/CIV/196 31 NR/L2/CIV/196 31 NR/L2/CIV/196 31 NR/L2/CIV/196 31 NR/L2/CIV/250 31 NR/L2/CIV/250 31 NR/L2/CIV/250 31 NR/L2/CIV/250 31 NR/L2/CIV/250 31 NR/L2/CIV/250 33 NR/L2/CIV/295 31 NR/L2/CIV/295 31 NR/L2/CIV/295 31 NR/L2/CIV/295 31 NR/L2/CIV/295 31 NR/L2/CIV/295 39 NR/L2/CTM/014 40 NR/L2/CTM/014 40 NR/L2/CTM/018 40 NR/L2/CTM/018 40 NR/L2/CTM/018 40 NR/L2/CTM/011 41	NR/L2/INF/02202
NR/GN/OHS/00150 129 NR/GN/OPS/005 115 NR/GN/OTK/5000 205 NR/GN/OTK/6201 205 NR/GN/OTK/6202 205 NR/GN/RMVP/0200 122 NR/GN/RMVP/27078 122 NR/GN/RMVP/27035 122 NR/GN/RMVP/27700 122 NR/GN/SIG/02022 160 NR/GN/SIG/02025 160 NR/GN/SIG/17901 161 NR/GN/SIG/17902 161 NR/GN/SIG/1903 161 NR/GN/SIG/19012 161 NR/GN/SIG/19020 161 NR/GN/SIG/19047 161 NR/GN/SIG/19053 161 NR/GN/SIG/19054 161 NR/GN/SIG/19054 161 NR/GN/SIG/190590 162 NR/GN/SIG/19801 162 NR/GN/SIG/50011 162	NR/L2/CIV/072	NR/L2/INF/02202
NR/GN/OHS/00150 129 NR/GN/OPS/005 115 NR/GN/OPS/005 115 NR/GN/OTK/5000 205 NR/GN/OTK/6201 205 NR/GN/OTK/6202 205 NR/GN/MWP/0200 122 NR/GN/RMVP/27078 122 NR/GN/RMVP/27078 122 NR/GN/RMVP/27700 122 NR/GN/RMVP/27702 122 NR/GN/SIG/02022 160 NR/GN/SIG/02025 160 NR/GN/SIG/17901 161 NR/GN/SIG/17902 161 NR/GN/SIG/17902 161 NR/GN/SIG/19050 161 NR/GN/SIG/19002 161 NR/GN/SIG/19002 161 NR/GN/SIG/19012 161 NR/GN/SIG/19012 161 NR/GN/SIG/19020 161 NR/GN/SIG/19020 161 NR/GN/SIG/19047 161 NR/GN/SIG/19053 161 NR/GN/SIG/19053 161 NR/GN/SIG/19054 161 NR/GN/SIG/19054 161 NR/GN/SIG/19054 161 NR/GN/SIG/19054 161 NR/GN/SIG/19054 161 NR/GN/SIG/19050 162 NR/GN/SIG/19050 162 NR/GN/SIG/19050 162 NR/GN/SIG/190800 162 NR/GN/SIG/19800 162	NR/L2/CIV/072 27 NR/L2/CIV/073 27 NR/L2/CIV/073/F001 27 NR/L2/CIV/073/F001 27 NR/L2/CIV/074 27 NR/L2/CIV/084 27 NR/L2/CIV/086 27 NR/L2/CIV/095 28 NR/L2/CIV/140 28 NR/L2/CIV/168 30 NR/L2/CIV/169 30 NR/L2/CIV/171 30 NR/L2/CIV/171 30 NR/L2/CIV/172 30 NR/L2/CIV/172 30 NR/L2/CIV/191 30 NR/L2/CIV/191 30 NR/L2/CIV/193 31 NR/L2/CIV/196 31 NR/L2/CIV/196 31 NR/L2/CIV/196 31 NR/L2/CIV/196 31 NR/L2/CIV/196 31 NR/L2/CIV/250 31 NR/L2/CIV/250 31 NR/L2/CIV/250 31 NR/L2/CIV/250 31 NR/L2/CIV/250 31 NR/L2/CIV/250 33 NR/L2/CIV/295 31 NR/L2/CIV/295 31 NR/L2/CIV/295 31 NR/L2/CIV/295 31 NR/L2/CIV/295 31 NR/L2/CIV/295 39 NR/L2/CTM/014 40 NR/L2/CTM/014 40 NR/L2/CTM/018 40 NR/L2/CTM/018 40 NR/L2/CTM/018 40 NR/L2/CTM/011 41	NR/L2/INF/02202
NR/GN/OHS/00150 129 NR/GN/OPS/005 115 NR/GN/OTS/5000 205 NR/GN/OTK/5000 205 NR/GN/OTK/6201 205 NR/GN/OTK/6202 205 NR/GN/RMVP/0200 122 NR/GN/RMVP/27078 122 NR/GN/RMVP/27078 122 NR/GN/RMVP/27702 122 NR/GN/RMVP/27700 122 NR/GN/RMVP/27700 160 NR/GN/SIG/02025 160 NR/GN/SIG/02025 160 NR/GN/SIG/17901 161 NR/GN/SIG/17902 161 NR/GN/SIG/17902 161 NR/GN/SIG/19012 161 NR/GN/SIG/19012 161 NR/GN/SIG/19012 161 NR/GN/SIG/19013 161 NR/GN/SIG/19014 161 NR/GN/SIG/19015 161 NR/GN/SIG/19015 161 NR/GN/SIG/19016 161 NR/GN/SIG/19017 161 NR/GN/SIG/19018 161 NR/GN/SIG/19019 161 NR/GN/SIG/19019 161 NR/GN/SIG/19019 161 NR/GN/SIG/19019 161 NR/GN/SIG/19019 161 NR/GN/SIG/19019 161 NR/GN/SIG/19053 161 NR/GN/SIG/19054 161 NR/GN/SIG/19054 161 NR/GN/SIG/19054 161 NR/GN/SIG/19054 161 NR/GN/SIG/19054 161 NR/GN/SIG/19054 162 NR/GN/SIG/19001 162 NR/GN/SIG/19800 162 NR/GN/SIG/19801 162 NR/GN/SIG/50011 162 NR/GN/SIG/50011 162 NR/GN/SIG/50013 162	NR/L2/CIV/072	NR/L2/INF/02202
NR/GN/OHS/00150 129 NR/GN/OPS/005 1115 NR/GN/OTK/5000 205 NR/GN/OTK/5001 205 NR/GN/OTK/6201 205 NR/GN/OTK/6202 205 NR/GN/RMVP/0200 122 NR/GN/RMVP/27078 122 NR/GN/RMVP/27078 122 NR/GN/RMVP/2735 122 NR/GN/RMVP/27702 122 NR/GN/RMVP/27702 122 NR/GN/SIG/02022 160 NR/GN/SIG/02025 160 NR/GN/SIG/17901 161 NR/GN/SIG/17902 161 NR/GN/SIG/17902 161 NR/GN/SIG/19020 161 NR/GN/SIG/19047 161 NR/GN/SIG/19054 161 NR/GN/SIG/19054 161 NR/GN/SIG/19054 161 NR/GN/SIG/19054 161 NR/GN/SIG/19054 161 NR/GN/SIG/19000 162 NR/GN/SIG/19000 162 NR/GN/SIG/19001 162 NR/GN/SIG/19800 162 NR/GN/SIG/19801 162 NR/GN/SIG/50011 162 NR/GN/SIG/50013 162 NR/GN/SIG/50013 162 NR/GN/SIG/50014 162	NR/L2/CIV/072 27 NR/L2/CIV/073 27 NR/L2/CIV/073/F001 27 NR/L2/CIV/074 27 NR/L2/CIV/084 27 NR/L2/CIV/086 27 NR/L2/CIV/095 28 NR/L2/CIV/140 28 NR/L2/CIV/168 30 NR/L2/CIV/169 30 NR/L2/CIV/171 30 NR/L2/CIV/171 30 NR/L2/CIV/172 30 NR/L2/CIV/179 30 NR/L2/CIV/191 31	NR/L2/INF/02202
NR/GN/OHS/00150 129 NR/GN/OPS/005 115 NR/GN/OTK/5000 205 NR/GN/OTK/6201 205 NR/GN/OTK/6202 205 NR/GN/OTK/6202 122 NR/GN/RMVP/0200 122 NR/GN/RMVP/27078 122 NR/GN/RMVP/2735 122 NR/GN/RMVP/27702 122 NR/GN/RMVP/27702 122 NR/GN/SIG/02025 160 NR/GN/SIG/02025 160 NR/GN/SIG/17901 161 NR/GN/SIG/17902 161 NR/GN/SIG/17903 161 NR/GN/SIG/19047 161 NR/GN/SIG/19047 161 NR/GN/SIG/19047 161 NR/GN/SIG/19047 161 NR/GN/SIG/19054 162 NR/GN/SIG/19801 162 NR/GN/SIG/19801 162 NR/GN/SIG/19801 162 NR/GN/SIG/50011 162 NR/GN/SIG/50013 162 NR/GN/SIG/50014 162 NR/GN/SIG/SIG/CAT005 22	NR/L2/CIV/072 27 NR/L2/CIV/073 27 NR/L2/CIV/073/F001 27 NR/L2/CIV/074 27 NR/L2/CIV/084 27 NR/L2/CIV/086 27 NR/L2/CIV/095 28 NR/L2/CIV/140 28 NR/L2/CIV/168 30 NR/L2/CIV/169 30 NR/L2/CIV/171 30 NR/L2/CIV/171 30 NR/L2/CIV/172 30 NR/L2/CIV/175 30 NR/L2/CIV/191 30 NR/L2/CIV/193 31 NR/L2/CIV/196 31 NR/L2/CIV/196 31 NR/L2/CIV/197 30 NR/L2/CIV/191 30 NR/L2/CIV/191 30 NR/L2/CIV/191 30 NR/L2/CIV/193 31 NR/L2/CIV/196 31 NR/L2/CIV/196 31 NR/L2/CIV/196 31 NR/L2/CIV/196 31 NR/L2/CIV/196 31 NR/L2/CIV/196 31 NR/L2/CIV/195 31	NR/L2/INF/02202
NR/GN/OHS/00150 129 NR/GN/OPS/005 115 NR/GN/OTK/5000 205 NR/GN/OTK/6201 205 NR/GN/OTK/6202 205 NR/GN/RMVP/0200 122 NR/GN/RMVP/27078 122 NR/GN/RMVP/27355 122 NR/GN/RMVP/27700 122 NR/GN/SIG/02022 160 NR/GN/SIG/02025 160 NR/GN/SIG/17901 161 NR/GN/SIG/17902 161 NR/GN/SIG/17903 161 NR/GN/SIG/19002 161 NR/GN/SIG/19012 161 NR/GN/SIG/19047 161 NR/GN/SIG/19053 161 NR/GN/SIG/19054 161 NR/GN/SIG/19800 162 NR/GN/SIG/19801 162 NR/GN/SIG/50011 162 NR/GN/SIG/50014 162 NR/GN/SIG/50014 162 NR/GN/SIG/CAT006 22	NR/L2/CIV/072 27 NR/L2/CIV/073 27 NR/L2/CIV/073/F001 27 NR/L2/CIV/073/F001 27 NR/L2/CIV/086 27 NR/L2/CIV/086 27 NR/L2/CIV/095 28 NR/L2/CIV/140 28 NR/L2/CIV/168 30 NR/L2/CIV/169 30 NR/L2/CIV/171 30 NR/L2/CIV/171 30 NR/L2/CIV/172 30 NR/L2/CIV/171 30 NR/L2/CIV/191 30 NR/L2/CIV/191 30 NR/L2/CIV/196 31 NR/L2/CIV/196 31 NR/L2/CIV/196 31 NR/L2/CIV/197 30 NR/L2/CIV/191 30 NR/L2/CIV/191 30 NR/L2/CIV/191 30 NR/L2/CIV/193 31 NR/L2/CIV/196 31 NR/L2/CIV/196 31 NR/L2/CIV/196 31 NR/L2/CIV/250 31 NR/L2/CIV/250 31 NR/L2/CIV/250 31 NR/L2/CIV/295 31 NR/L2/CIV/295 31 NR/L2/CIV/295 31 NR/L2/CIV/295 31 NR/L2/CTM/012 39 NR/L2/CTM/014 40 NR/L2/CTM/014 40 NR/L2/CTM/021 41 NR/L2/CTM/025 41 NR/L2/CTM/025 41 NR/L2/CTM/026 41 NR/L2/CTM/026 41 NR/L2/CTM/026 41 NR/L2/CTM/026 41	NR/L2/INF/02202
NR/GN/OHS/00150 129 NR/GN/OPS/005 115 NR/GN/OTK/5000 205 NR/GN/OTK/6201 205 NR/GN/OTK/6202 205 NR/GN/OTK/6202 122 NR/GN/RMVP/0200 122 NR/GN/RMVP/27078 122 NR/GN/RMVP/2735 122 NR/GN/RMVP/27702 122 NR/GN/RMVP/27702 122 NR/GN/SIG/02025 160 NR/GN/SIG/02025 160 NR/GN/SIG/17901 161 NR/GN/SIG/17902 161 NR/GN/SIG/17903 161 NR/GN/SIG/19047 161 NR/GN/SIG/19047 161 NR/GN/SIG/19047 161 NR/GN/SIG/19047 161 NR/GN/SIG/19054 162 NR/GN/SIG/19801 162 NR/GN/SIG/19801 162 NR/GN/SIG/19801 162 NR/GN/SIG/50011 162 NR/GN/SIG/50013 162 NR/GN/SIG/50014 162 NR/GN/SIG/SIG/CAT005 22	NR/L2/CIV/072 27 NR/L2/CIV/073 27 NR/L2/CIV/073/F001 27 NR/L2/CIV/074 27 NR/L2/CIV/084 27 NR/L2/CIV/086 27 NR/L2/CIV/095 28 NR/L2/CIV/140 28 NR/L2/CIV/168 30 NR/L2/CIV/169 30 NR/L2/CIV/171 30 NR/L2/CIV/171 30 NR/L2/CIV/172 30 NR/L2/CIV/175 30 NR/L2/CIV/191 30 NR/L2/CIV/193 31 NR/L2/CIV/196 31 NR/L2/CIV/196 31 NR/L2/CIV/197 30 NR/L2/CIV/191 30 NR/L2/CIV/191 30 NR/L2/CIV/191 30 NR/L2/CIV/193 31 NR/L2/CIV/196 31 NR/L2/CIV/196 31 NR/L2/CIV/196 31 NR/L2/CIV/196 31 NR/L2/CIV/196 31 NR/L2/CIV/196 31 NR/L2/CIV/195 31	NR/L2/INF/02202
NR/GN/OHS/00150 129 NR/GN/OPS/005 115 NR/GN/OTK/5000 205 NR/GN/OTK/6201 205 NR/GN/OTK/6202 205 NR/GN/MWP/0200 122 NR/GN/RMVP/27078 122 NR/GN/RMVP/27235 122 NR/GN/RMVP/27700 122 NR/GN/RMVP/27700 122 NR/GN/SIG/02022 160 NR/GN/SIG/02025 160 NR/GN/SIG/17901 161 NR/GN/SIG/17902 161 NR/GN/SIG/17902 161 NR/GN/SIG/17903 161 NR/GN/SIG/19050 162 NR/GN/SIG/19050 162 NR/GN/SIG/19050 162 NR/GN/SIG/19801 162 NR/GN/SIG/19801 162 NR/GN/SIG/19801 162 NR/GN/SIG/50011 162 NR/GN/SIG/50011 162 NR/GN/SIG/50014 162 NR/GN/SIG/50014 162 NR/GN/SIG/SO015 22 NR/GN/SIG/SO016 22 NR/GN/SIG/CAT006 22 NR/GN/SIG/CAT006 22	NR/L2/CIV/072 27 NR/L2/CIV/073 27 NR/L2/CIV/073/F001 27 NR/L2/CIV/073/F001 27 NR/L2/CIV/074 27 NR/L2/CIV/084 27 NR/L2/CIV/086 27 NR/L2/CIV/095 28 NR/L2/CIV/140 28 NR/L2/CIV/168 30 NR/L2/CIV/169 30 NR/L2/CIV/171 30 NR/L2/CIV/171 30 NR/L2/CIV/172 30 NR/L2/CIV/191 30 NR/L2/CIV/191 30 NR/L2/CIV/193 31 NR/L2/CIV/196 31 NR/L2/CIV/196 31 NR/L2/CIV/196 31 NR/L2/CIV/196 31 NR/L2/CIV/191 30 NR/L2/CIV/191 30 NR/L2/CIV/196 31 NR/L2/CIV/196 31 NR/L2/CIV/196 31 NR/L2/CIV/196 31 NR/L2/CIV/196 31 NR/L2/CIV/196 31 NR/L2/CIV/250 31 NR/L2/CIV/250 31 NR/L2/CIV/196 31	NR/L2/INF/02202
NR/GN/OHS/00150 129 NR/GN/OPS/005 115 NR/GN/OTK/5000 205 NR/GN/OTK/5001 205 NR/GN/OTK/6201 205 NR/GN/OTK/6202 205 NR/GN/RMVP/0200 122 NR/GN/RMVP/27078 122 NR/GN/RMVP/27078 122 NR/GN/RMVP/27700 122 NR/GN/RMVP/27700 122 NR/GN/RMVP/27700 122 NR/GN/SIG/02025 160 NR/GN/SIG/02025 160 NR/GN/SIG/17901 161 NR/GN/SIG/17902 161 NR/GN/SIG/19012 161 NR/GN/SIG/19012 161 NR/GN/SIG/19012 161 NR/GN/SIG/19012 161 NR/GN/SIG/19013 161 NR/GN/SIG/19014 161 NR/GN/SIG/19015 161 NR/GN/SIG/19016 161 NR/GN/SIG/19017 161 NR/GN/SIG/19018 161 NR/GN/SIG/19019 161 NR/GN/SIG/19053 161 NR/GN/SIG/19054 161 NR/GN/SIG/19054 161 NR/GN/SIG/19054 161 NR/GN/SIG/19054 162 NR/GN/SIG/19001 162 NR/GN/SIG/19001 162 NR/GN/SIG/19001 162 NR/GN/SIG/19001 162 NR/GN/SIG/50011 162 NR/GN/SIG/50013 162 NR/GN/SIG/50014 162 NR/GN/SIG/50014 162 NR/GN/SIG/50014 162 NR/GN/SIG/CAT006 22 NR/GN/TEL/30037 183 NR/GN/TEL/30065 183	NR/L2/CIV/072	NR/L2/INF/02202
NR/GN/OHS/00150 129 NR/GN/OPS/005 1115 NR/GN/OTK/5000 205 NR/GN/OTK/5001 205 NR/GN/OTK/6201 205 NR/GN/OTK/6202 205 NR/GN/RMVP/0200 122 NR/GN/RMVP/27078 122 NR/GN/RMVP/27078 122 NR/GN/RMVP/2735 122 NR/GN/RMVP/27700 122 NR/GN/RMVP/27702 122 NR/GN/SIG/02022 160 NR/GN/SIG/02025 160 NR/GN/SIG/17901 161 NR/GN/SIG/17902 161 NR/GN/SIG/17902 161 NR/GN/SIG/19020 161 NR/GN/SIG/19020 161 NR/GN/SIG/1901 161 NR/GN/SIG/1902 161 NR/GN/SIG/1902 161 NR/GN/SIG/1902 161 NR/GN/SIG/1902 161 NR/GN/SIG/1901 161 NR/GN/SIG/1901 161 NR/GN/SIG/1901 161 NR/GN/SIG/1901 161 NR/GN/SIG/1901 161 NR/GN/SIG/1901 161 NR/GN/SIG/1904 161 NR/GN/SIG/1905 161 NR/GN/SIG/1905 161 NR/GN/SIG/1905 161 NR/GN/SIG/1905 161 NR/GN/SIG/1905 161 NR/GN/SIG/1905 162 NR/GN/SIG/19800 162 NR/GN/SIG/19801 162 NR/GN/SIG/19801 162 NR/GN/SIG/19801 162 NR/GN/SIG/19801 162 NR/GN/SIG/50014 162 NR/GN/SIG/50014 162 NR/GN/SIG/50014 162 NR/GN/SIG/CAT005 22 NR/GN/SIG/CAT005 22 NR/GN/TEL/30037 183 NR/GN/TEL/30037 183 NR/GN/TEL/30065 183 NR/GN/TEL/30037 183	NR/L2/CIV/072 27 NR/L2/CIV/073 27 NR/L2/CIV/073/F001 27 NR/L2/CIV/074 27 NR/L2/CIV/084 27 NR/L2/CIV/086 27 NR/L2/CIV/095 28 NR/L2/CIV/140 28 NR/L2/CIV/168 30 NR/L2/CIV/169 30 NR/L2/CIV/171 30 NR/L2/CIV/171 30 NR/L2/CIV/172 30 NR/L2/CIV/179 30 NR/L2/CIV/191 30 NR/L2/CIV/191 30 NR/L2/CIV/191 30 NR/L2/CIV/192 31 NR/L2/CIV/193 31 NR/L2/CIV/196 31 NR/L2/CIV/195 31 NR/L2/CIV/195 31 NR/L2/CIV/195 31 NR/L2/CIV/195 31 NR/L2/CTM/012 38 NR/L2/CTM/012 38 NR/L2/CTM/014 40 NR/L2/CTM/014 40 NR/L2/CTM/015 41 NR/L2/CTM/025 41 NR/L2/CTM/025 41 NR/L2/CTM/028 41 NR/L2/CTM/026 41 NR/L2/CTM/206 41	NR/L2/INF/02202
NR/GN/OHS/00150 129 NR/GN/OPS/005 115 NR/GN/OTK/5000 205 NR/GN/OTK/5001 205 NR/GN/OTK/6201 205 NR/GN/OTK/6202 205 NR/GN/RMVP/0200 122 NR/GN/RMVP/27078 122 NR/GN/RMVP/27078 122 NR/GN/RMVP/27700 122 NR/GN/RMVP/27700 122 NR/GN/RMVP/27700 122 NR/GN/SIG/02025 160 NR/GN/SIG/02025 160 NR/GN/SIG/17901 161 NR/GN/SIG/17902 161 NR/GN/SIG/19012 161 NR/GN/SIG/19012 161 NR/GN/SIG/19012 161 NR/GN/SIG/19012 161 NR/GN/SIG/19013 161 NR/GN/SIG/19014 161 NR/GN/SIG/19015 161 NR/GN/SIG/19016 161 NR/GN/SIG/19017 161 NR/GN/SIG/19018 161 NR/GN/SIG/19019 161 NR/GN/SIG/19053 161 NR/GN/SIG/19054 161 NR/GN/SIG/19054 161 NR/GN/SIG/19054 161 NR/GN/SIG/19054 162 NR/GN/SIG/19001 162 NR/GN/SIG/19001 162 NR/GN/SIG/19001 162 NR/GN/SIG/19001 162 NR/GN/SIG/50011 162 NR/GN/SIG/50013 162 NR/GN/SIG/50014 162 NR/GN/SIG/50014 162 NR/GN/SIG/50014 162 NR/GN/SIG/CAT006 22 NR/GN/TEL/30037 183 NR/GN/TEL/30065 183	NR/L2/CIV/072	NR/L2/INF/02202
NR/GN/OHS/00150 129 NR/GN/OPS/005 115 NR/GN/OTK/5000 205 NR/GN/OTK/6201 205 NR/GN/OTK/6202 205 NR/GN/OTK/6202 122 NR/GN/RMVP/0200 122 NR/GN/RMVP/27078 122 NR/GN/RMVP/2735 122 NR/GN/RMVP/27700 122 NR/GN/RMVP/27702 122 NR/GN/SIG/02022 160 NR/GN/SIG/02025 160 NR/GN/SIG/17901 161 NR/GN/SIG/17902 161 NR/GN/SIG/17902 161 NR/GN/SIG/17903 161 NR/GN/SIG/19020 161 NR/GN/SIG/19020 161 NR/GN/SIG/1901 161 NR/GN/SIG/1901 161 NR/GN/SIG/1901 161 NR/GN/SIG/1902 161 NR/GN/SIG/1901 161 NR/GN/SIG/19054 161 NR/GN/SIG/19054 161 NR/GN/SIG/19801 162 NR/GN/SIG/19801 162 NR/GN/SIG/19801 162 NR/GN/SIG/19801 162 NR/GN/SIG/19801 162 NR/GN/SIG/19801 162 NR/GN/SIG/50011 162 NR/GN/SIG/50011 162 NR/GN/SIG/50013 162 NR/GN/SIG/50013 162 NR/GN/SIG/SO013 162 NR/GN/SIG/SO013 183 NR/GN/TEL/30037 183 NR/GN/TEL/30065 183 NR/GN/TEL/300137 183 NR/GN/TEL/30138 183	NR/L2/CIV/072 27 NR/L2/CIV/073 27 NR/L2/CIV/073/F001 27 NR/L2/CIV/074 27 NR/L2/CIV/084 27 NR/L2/CIV/086 27 NR/L2/CIV/095 28 NR/L2/CIV/140 28 NR/L2/CIV/168 30 NR/L2/CIV/169 30 NR/L2/CIV/171 30 NR/L2/CIV/171 30 NR/L2/CIV/172 30 NR/L2/CIV/173 30 NR/L2/CIV/193 31 NR/L2/CIV/193 31 NR/L2/CIV/196 31 NR/L2/CIV/196 31 NR/L2/CIV/191 30 NR/L2/CIV/191 30 NR/L2/CIV/191 30 NR/L2/CIV/193 31 NR/L2/CIV/196 31 NR/L2/CIV/196 31 NR/L2/CIV/196 31 NR/L2/CIV/196 31 NR/L2/CIV/196 31 NR/L2/CIV/195 31 NR/L2/CIV/295 31 NR/L2/CIV/295 31 NR/L2/CTM/012 38 NR/L2/CTM/012 38 NR/L2/CTM/014 40 NR/L2/CTM/015 41 NR/L2/CTM/021 41 NR/L2/CTM/025 41 NR/L2/CTM/025 41 NR/L2/CTM/026 41 NR/L2/CTM/028 41 NR/L2/CTM/205 41 NR/L2/CTM/205 41 NR/L2/CTM/206 41 NR/L2/CTM/206 41 NR/L2/CTM/207 42 NR/L2/CTM/207 42 NR/L2/CTM/207 42 NR/L2/CTM/207 42 NR/L2/CTM/207 42	NR/L2/INF/02202
NR/GN/OHS/00150 129 NR/GN/OPS/005 115 NR/GN/OTK/5000 205 NR/GN/OTK/6201 205 NR/GN/OTK/6202 205 NR/GN/RMVP/0200 122 NR/GN/RMVP/27078 122 NR/GN/RMVP/2735 122 NR/GN/RMVP/2735 122 NR/GN/RMVP/2700 122 NR/GN/RMVP/27700 122 NR/GN/SIG/02022 160 NR/GN/SIG/02025 160 NR/GN/SIG/17901 161 NR/GN/SIG/17902 161 NR/GN/SIG/19020 161 NR/GN/SIG/19020 161 NR/GN/SIG/19020 161 NR/GN/SIG/1901 161 NR/GN/SIG/19047 161 NR/GN/SIG/19053 161 NR/GN/SIG/19053 161 NR/GN/SIG/19054 161 NR/GN/SIG/19054 161 NR/GN/SIG/19054 161 NR/GN/SIG/19054 161 NR/GN/SIG/19054 162 NR/GN/SIG/19800 162 NR/GN/SIG/19801 162 NR/GN/SIG/19801 162 NR/GN/SIG/50011 162 NR/GN/SIG/50013 162 NR/GN/SIG/50013 162 NR/GN/SIG/SO013 162 NR/GN/SIG/CAT006 22 NR/GN/SIG/CAT006 22 NR/GN/SIG/CAT006 22 NR/GN/TEL/30037 183 NR/GN/TEL/30037 183 NR/GN/TEL/30137 183 NR/GN/TEL/30138 183 NR/GN/TEL/30139 183	NR/L2/CIV/072	NR/L2/INF/02202
NR/GN/OHS/00150 129 NR/GN/OPS/005 115 NR/GN/OTK/5000 205 NR/GN/OTK/6201 205 NR/GN/OTK/6202 205 NR/GN/OTK/6202 205 NR/GN/RMVP/0200 122 NR/GN/RMVP/27078 122 NR/GN/RMVP/27335 122 NR/GN/RMVP/27700 122 NR/GN/RMVP/27702 122 NR/GN/SIG/02022 160 NR/GN/SIG/17901 161 NR/GN/SIG/17902 161 NR/GN/SIG/17903 161 NR/GN/SIG/19002 161 NR/GN/SIG/19012 161 NR/GN/SIG/19020 161 NR/GN/SIG/19047 161 NR/GN/SIG/19053 161 NR/GN/SIG/19054 161 NR/GN/SIG/19801 162 NR/GN/SIG/19800 162 NR/GN/SIG/19801 162 NR/GN/SIG/50011 162 NR/GN/SIG/50013 162 NR/GN/SIG/CAT005 22 NR/GN/TEL/30037 183	NR/L2/CIV/072 27 NR/L2/CIV/073 27 NR/L2/CIV/073/F001 27 NR/L2/CIV/074 27 NR/L2/CIV/084 27 NR/L2/CIV/086 27 NR/L2/CIV/095 28 NR/L2/CIV/140 28 NR/L2/CIV/168 30 NR/L2/CIV/169 30 NR/L2/CIV/171 30 NR/L2/CIV/171 30 NR/L2/CIV/172 30 NR/L2/CIV/173 30 NR/L2/CIV/193 31 NR/L2/CIV/193 31 NR/L2/CIV/196 31 NR/L2/CIV/196 31 NR/L2/CIV/191 30 NR/L2/CIV/191 30 NR/L2/CIV/191 30 NR/L2/CIV/193 31 NR/L2/CIV/196 31 NR/L2/CIV/196 31 NR/L2/CIV/196 31 NR/L2/CIV/196 31 NR/L2/CIV/196 31 NR/L2/CIV/195 31 NR/L2/CIV/295 31 NR/L2/CIV/295 31 NR/L2/CTM/012 38 NR/L2/CTM/012 38 NR/L2/CTM/014 40 NR/L2/CTM/015 41 NR/L2/CTM/021 41 NR/L2/CTM/025 41 NR/L2/CTM/025 41 NR/L2/CTM/026 41 NR/L2/CTM/028 41 NR/L2/CTM/205 41 NR/L2/CTM/205 41 NR/L2/CTM/206 41 NR/L2/CTM/206 41 NR/L2/CTM/207 42 NR/L2/CTM/207 42 NR/L2/CTM/207 42 NR/L2/CTM/207 42 NR/L2/CTM/207 42	NR/L2/INF/02202

NR/L2/OHS/005	ND/L0/010/44004	ND/L2/TEL/20442
	NR/L2/SIG/11201138	NR/L2/TEL/30112175
NR/L2/OHS/019	NR/L2/SIG/11213140	NR/L2/TEL/30113175
NR/L2/OHS/020	NR/L2/SIG/11400140	NR/L2/TEL/30114
NR/L2/OHS/021	NR/L2/SIG/11655140	NR/L2/TEL/30115
	NR/L2/SIG/11704140	
NR/L2/OHS/022		NR/L2/TEL/30117175
NR/L2/OHS/0044	NR/L2/SIG/11711	NR/L2/TEL/30118175
NR/L2/OHS/0047	NR/L2/SIG/11766140	NR/L2/TEL/30119175
NR/L2/OHS/050	NR/L2/SIG/11774141	NR/L2/TEL/30120
NR/L2/OHS/052	NR/L2/SIG/13251141	NR/L2/TEL/30121
NR/L2/OHS/053	NR/L2/SIG/14201141	NR/L2/TEL/30122
NR/L2/OHS/00102	NR/L2/SIG/17002141	NR/L2/TEL/30124176
NR/L2/OHS/00103	NR/L2/SIG/19608144	NR/L2/TEL/30125176
NR/L2/OHS/00106	NR/L2/SIG/19609	NR/L2/TEL/30126
NR/L2/OHS/00107	NR/L2/SIG/19803144	NR/L2/TEL/30127
NR/L2/OHS/00110	NR/L2/SIG/19807144	NR/L2/TEL/30130
NR/L2/OHS/00112	NR/L2/SIG/19809144	NR/L2/TEL/30132
NR/L2/OHS/00113	NR/L2/SIG/19820144	NR/L2/TEL/30134177
NR/L2/OHS/00117	NR/L2/SIG/30004145	NR/L2/TEL/30135
NR/L2/OHS/00120	NR/L2/SIG/30009	NR/L2/TEL/30136
NR/L2/OHS/00123	NR/L2/SIG/30010145	NR/L2/TEL/30141
NR/L2/OHS/00124	NR/L2/SIG/30014146	NR/L2/TEL/30143177
NR/L2/OHS/157	NR/L2/SIG/30015148	NR/L2/TEL/30146177
NR/L2/OPS/015	NR/L2/SIG/30017148	NR/L2/TEL/30147
NR/L2/OPS/021	NR/L2/SIG/30019148	NR/L2/TEL/30151
NR/L2/OPS/031	NR/L2/SIG/30021148	NR/L2/TEL/30156
NR/L2/OPS/033	NR/L2/SIG/30027148	NR/L2/TEL/30160178
NR/L2/OPS/034	NR/L2/SIG/30035	NR/L2/TEL/30161
NR/L2/OPS/035	NR/L2/SIG/30036149	NR/L2/TEL/30175
NR/L2/OPS/037	NR/L2/SIG/30038149	NR/L2/TEL/30182
NR/L2/OPS/060	NR/L2/SIG/30050149	NR/L2/TEL/30184
NR/L2/OPS/095	NR/L2/SIG/30060149	NR/L2/TEL/30185
NR/L2/OPS/100	NR/L2/SIG/30070149	NR/L2/TEL/31001
NR/L2/OPS/100	NR/L2/SIG/30080	NR/L2/TEL/31001
NR/L2/OPS/104	NR/L2/SIG/30081149	NR/L2/TEL/31107179
NR/L2/OPS/110	NR/L2/SIG/30097/0001	NR/L2/TEL/31108179
NR/L2/OPS/202	NR/L2/SIG/30099	NR/L2/TEL/31111
NR/L2/OPS/250	NR/L2/SIG/50010150	NR/L2/TEL/31114179
NR/L2/OPS/253	NR/L2/SIG/50019150	NR/L2/TRK/001/BRIEFING
NR/L2/OPS/254	NR/L2/SIG/50030	NR/L2/TRK/001
NR/L2/OPS/290	NR/L2/SIG/CAT003	NR/L2/TRK/012
NR/L2/OPS/291	NR/L2/SIGELP/27408	NR/L2/TRK/029
NR/L2/OTK/5100	NR/L2/SIGELP/27409	NR/L2/TRK/030
NR/L2/OTK/5201	NR/L2/SIGELP/27410	NR/L2/TRK/0032
NR/L2/PRO/001	NR/L2/SIGELP/27416	NR/L2/TRK/036
NR/L2/RMVP/0001	NR/L2/SIGELP/27417	NR/L2/TRK/038
NR/L2/RMVP/0002	NR/L2/SIGELP/27418	
		NR/L2/TRK/053
NR/L2/RMVP/0003116	NR/L2/SIGELP/27419	NR/L2/TRK/061
NR/L2/RMVP/0003	NR/L2/SIGELP/27419	NR/L2/TRK/061
NR/L2/RMVP/0003 .116 NR/L2/RMVP/0090 .117 NR/L2/RMVP/0131 .117	NR/L2/SIGELP/27419 .152 NR/L2/SIGELP/27421 .152 NR/L2/SIGELP/27422 .152	NR/L2/TRK/061 .191 NR/L2/TRK/070 .191 NR/L2/TRK/0132 .191
NR/L2/RMVP/0003	NR/L2/SIGELP/27419	NR/L2/TRK/061
NR/L2/RMVP/0003 .116 NR/L2/RMVP/0090 .117 NR/L2/RMVP/0131 .117	NR/L2/SIGELP/27419 .152 NR/L2/SIGELP/27421 .152 NR/L2/SIGELP/27422 .152	NR/L2/TRK/061 .191 NR/L2/TRK/070 .191 NR/L2/TRK/0132 .191
NR/L2/RMVP/0003 .116 NR/L2/RMVP/0090 .117 NR/L2/RMVP/0131 .117 NR/L2/RMVP/0139 .117 NR/L2/RMVP/0140 .117	NR/L2/SIGELP/27419 152 NR/L2/SIGELP/27421 152 NR/L2/SIGELP/27422 152 NR/L2/SIGELP/27423 152	NR/L2/TRK/061 .191 NR/L2/TRK/070 .191 NR/L2/TRK/0132 .191 NR/L2/TRK/1019 .191 NR/L2/TRK/1054 .191
NR/L2/RMVP/0003 .116 NR/L2/RMVP/0090 .117 NR/L2/RMVP/0131 .117 NR/L2/RMVP/0139 .117 NR/L2/RMVP/0140 .117 NR/L2/RMVP/0142 .117	NR/L2/SIGELP/27419 152 NR/L2/SIGELP/27421 152 NR/L2/SIGELP/27422 152 NR/L2/SIGELP/27423 152 NR/L2/SIGELP/27501 152 NR/L2/SIGELP/27725 152	NR/L2/TRK/061 .191 NR/L2/TRK/070 .191 NR/L2/TRK/0132 .191 NR/L2/TRK/1019 .191 NR/L2/TRK/1054 .191 NR/L2/TRK/2102/BRIEFING .192
NR/L2/RMVP/0003 .116 NR/L2/RMVP/0090 .117 NR/L2/RMVP/0131 .117 NR/L2/RMVP/0139 .117 NR/L2/RMVP/0140 .117 NR/L2/RMVP/0142 .117 NR/L2/RMVP/0172 .117	NR/L2/SIGELP/27419 152 NR/L2/SIGELP/27421 152 NR/L2/SIGELP/27422 152 NR/L2/SIGELP/27423 152 NR/L2/SIGELP/27501 152 NR/L2/SIGELP/27725 152 NR/L2/SIGELP/30007 152	NR/L2/TRK/061 191 NR/L2/TRK/070 191 NR/L2/TRK/0132 191 NR/L2/TRK/1019 191 NR/L2/TRK/1054 191 NR/L2/TRK/2102/BRIEFING 192 NR/L2/TRK/2102 192
NR/L2/RMVP/0003 .116 NR/L2/RMVP/0090 .117 NR/L2/RMVP/0131 .117 NR/L2/RMVP/0139 .117 NR/L2/RMVP/0140 .117 NR/L2/RMVP/0142 .117 NR/L2/RMVP/0172 .117 NR/L2/RMVP/0200 .117	NR/L2/SIGELP/27419 152 NR/L2/SIGELP/27421 152 NR/L2/SIGELP/27422 152 NR/L2/SIGELP/27423 152 NR/L2/SIGELP/27501 152 NR/L2/SIGELP/27725 152 NR/L2/SIGELP/30007 152 NR/L2/SIGELP/50000 152	NR/L2/TRK/061 191 NR/L2/TRK/070 191 NR/L2/TRK/0132 191 NR/L2/TRK/1019 191 NR/L2/TRK/1054 191 NR/L2/TRK/2102/BRIEFING 192 NR/L2/TRK/2102 192 NR/L2/TRK/2500 192
NR/L2/RMVP/0003 .116 NR/L2/RMVP/0090 .117 NR/L2/RMVP/0131 .117 NR/L2/RMVP/0139 .117 NR/L2/RMVP/0140 .117 NR/L2/RMVP/0142 .117 NR/L2/RMVP/0172 .117 NR/L2/RMVP/0200 .117 NR/L2/RMVP/1332 .118	NR/L2/SIGELP/27419 152 NR/L2/SIGELP/27421 152 NR/L2/SIGELP/27422 152 NR/L2/SIGELP/27423 152 NR/L2/SIGELP/27501 152 NR/L2/SIGELP/27725 152 NR/L2/SIGELP/30007 152 NR/L2/SIGELP/50000 152 NR/L2/SIGELP/1013 172	NR/L2/TRK/061 191 NR/L2/TRK/070 191 NR/L2/TRK/0132 191 NR/L2/TRK/1019 191 NR/L2/TRK/1054 191 NR/L2/TRK/2102/BRIEFING 192 NR/L2/TRK/2102 192 NR/L2/TRK/2500 192 NR/L2/TRK/3011 192
NR/L2/RMVP/0003 .116 NR/L2/RMVP/0090 .117 NR/L2/RMVP/0131 .117 NR/L2/RMVP/0139 .117 NR/L2/RMVP/0140 .117 NR/L2/RMVP/0142 .117 NR/L2/RMVP/0172 .117 NR/L2/RMVP/0200 .117 NR/L2/RMVP/1332 .118 NR/L2/RMVP/27178 .118	NR/L2/SIGELP/27419 152 NR/L2/SIGELP/27421 152 NR/L2/SIGELP/27422 152 NR/L2/SIGELP/27423 152 NR/L2/SIGELP/27501 152 NR/L2/SIGELP/27725 152 NR/L2/SIGELP/30007 152 NR/L2/SIGELP/50000 152 NR/L2/TEL/013 172 NR/L2/TEL/00013 172	NR/L2/TRK/061 191 NR/L2/TRK/070 191 NR/L2/TRK/0132 191 NR/L2/TRK/1019 191 NR/L2/TRK/1054 191 NR/L2/TRK/2102/BRIEFING 192 NR/L2/TRK/2102 192 NR/L2/TRK/2500 192 NR/L2/TRK/3011 192 NR/L2/TRK/3038 192
NR/L2/RMVP/0003	NR/L2/SIGELP/27419 152 NR/L2/SIGELP/27421 152 NR/L2/SIGELP/27422 152 NR/L2/SIGELP/27423 152 NR/L2/SIGELP/27501 152 NR/L2/SIGELP/2755 152 NR/L2/SIGELP/30007 152 NR/L2/SIGELP/30000 152 NR/L2/SIGELP/50000 152 NR/L2/TEL/013 172 NR/L2/TEL/00013 172 NR/L2/TEL/30002 172	NR/L2/TRK/061
NR/L2/RMVP/0003 .116 NR/L2/RMVP/0090 .117 NR/L2/RMVP/0131 .117 NR/L2/RMVP/0139 .117 NR/L2/RMVP/0140 .117 NR/L2/RMVP/0142 .117 NR/L2/RMVP/0172 .117 NR/L2/RMVP/0200 .117 NR/L2/RMVP/1332 .118 NR/L2/RMVP/27178 .118	NR/L2/SIGELP/27419 152 NR/L2/SIGELP/27421 152 NR/L2/SIGELP/27422 152 NR/L2/SIGELP/27423 152 NR/L2/SIGELP/27501 152 NR/L2/SIGELP/27725 152 NR/L2/SIGELP/30007 152 NR/L2/SIGELP/50000 152 NR/L2/TEL/013 172 NR/L2/TEL/00013 172	NR/L2/TRK/061 191 NR/L2/TRK/070 191 NR/L2/TRK/0132 191 NR/L2/TRK/1019 191 NR/L2/TRK/1054 191 NR/L2/TRK/2102/BRIEFING 192 NR/L2/TRK/2102 192 NR/L2/TRK/2500 192 NR/L2/TRK/3011 192 NR/L2/TRK/3038 192
NR/L2/RMVP/0003	NR/L2/SIGELP/27419 152 NR/L2/SIGELP/27421 152 NR/L2/SIGELP/27422 152 NR/L2/SIGELP/27423 152 NR/L2/SIGELP/27501 152 NR/L2/SIGELP/2755 152 NR/L2/SIGELP/30007 152 NR/L2/SIGELP/30000 152 NR/L2/SIGELP/50000 152 NR/L2/TEL/013 172 NR/L2/TEL/00013 172 NR/L2/TEL/30002 172	NR/L2/TRK/061
NR/L2/RMVP/0003 116 NR/L2/RMVP/0090 117 NR/L2/RMVP/0131 117 NR/L2/RMVP/0139 117 NR/L2/RMVP/0140 117 NR/L2/RMVP/0142 117 NR/L2/RMVP/0172 117 NR/L2/RMVP/0200 117 NR/L2/RMVP/1332 118 NR/L2/RMVP/27178 118 NR/L2/RMVP/27701 118 NR/L2/RSE/0005 169 NR/L2/RSE/070 169	NR/L2/SIGELP/27419 152 NR/L2/SIGELP/27421 152 NR/L2/SIGELP/27422 152 NR/L2/SIGELP/27423 152 NR/L2/SIGELP/27423 152 NR/L2/SIGELP/27725 152 NR/L2/SIGELP/27725 152 NR/L2/SIGELP/30007 152 NR/L2/SIGELP/50000 152 NR/L2/TEL/013 172 NR/L2/TEL/00013 172 NR/L2/TEL/30002 172 NR/L2/TEL/30003 172 NR/L2/TEL/30003 172 NR/L2/TEL/30002 172 NR/L2/TEL/30002 172 NR/L2/TEL/30002 172	NR/L2/TRK/061
NR/L2/RMVP/0003 116 NR/L2/RMVP/0090 117 NR/L2/RMVP/0131 117 NR/L2/RMVP/0139 117 NR/L2/RMVP/0140 117 NR/L2/RMVP/0142 117 NR/L2/RMVP/0172 117 NR/L2/RMVP/0200 117 NR/L2/RMVP/1332 118 NR/L2/RMVP/27178 118 NR/L2/RMVP/27701 118 NR/L2/RSE/0005 169 NR/L2/RSE/100 169	NR/L2/SIGELP/27419 152 NR/L2/SIGELP/27421 152 NR/L2/SIGELP/27422 152 NR/L2/SIGELP/27423 152 NR/L2/SIGELP/27423 152 NR/L2/SIGELP/27725 152 NR/L2/SIGELP/27725 152 NR/L2/SIGELP/30007 152 NR/L2/SIGELP/50000 152 NR/L2/TEL/013 172 NR/L2/TEL/00013 172 NR/L2/TEL/30002 172 NR/L2/TEL/30003 172 NR/L2/TEL/30022 172 NR/L2/TEL/30022 172 NR/L2/TEL/30025 172	NR/L2/TRK/061
NR/L2/RMVP/0003 116 NR/L2/RMVP/0090 117 NR/L2/RMVP/0131 117 NR/L2/RMVP/0139 117 NR/L2/RMVP/0140 117 NR/L2/RMVP/0142 117 NR/L2/RMVP/0172 117 NR/L2/RMVP/0200 117 NR/L2/RMVP/1332 118 NR/L2/RMVP/27178 118 NR/L2/RMVP/27701 118 NR/L2/RSE/0005 169 NR/L2/RSE/100 169 NR/L2/RSE/30041 169	NR/L2/SIGELP/27419 152 NR/L2/SIGELP/27421 152 NR/L2/SIGELP/27422 152 NR/L2/SIGELP/27423 152 NR/L2/SIGELP/27501 152 NR/L2/SIGELP/27725 152 NR/L2/SIGELP/27705 152 NR/L2/SIGELP/30007 152 NR/L2/SIGELP/30000 152 NR/L2/SIGELP/30000 152 NR/L2/TEL/0013 172 NR/L2/TEL/30002 172 NR/L2/TEL/300025 172 NR/L2/TEL/30025 172 NR/L2/TEL/30028 172	NR/L2/TRK/061
NR/L2/RMVP/0003 116 NR/L2/RMVP/0090 117 NR/L2/RMVP/0131 117 NR/L2/RMVP/0139 117 NR/L2/RMVP/0140 117 NR/L2/RMVP/0142 117 NR/L2/RMVP/0172 117 NR/L2/RMVP/0200 117 NR/L2/RMVP/0200 117 NR/L2/RMVP/1332 118 NR/L2/RMVP/1332 118 NR/L2/RMVP/27718 118 NR/L2/RMVP/27701 118 NR/L2/RMVP/27701 118 NR/L2/RSE/0005 169 NR/L2/RSE/100 169 NR/L2/RSE/100 169 NR/L2/RSE/30041 169 NR/L2/RSE/30041 169 NR/L2/RSE/30041 169 NR/L2/RSK/001 95	NR/L2/SIGELP/27419 152 NR/L2/SIGELP/27421 152 NR/L2/SIGELP/27422 152 NR/L2/SIGELP/27423 152 NR/L2/SIGELP/27423 152 NR/L2/SIGELP/27501 152 NR/L2/SIGELP/27705 152 NR/L2/SIGELP/30007 152 NR/L2/SIGELP/30007 152 NR/L2/SIGELP/30001 152 NR/L2/TEL/013 172 NR/L2/TEL/00013 172 NR/L2/TEL/30002 172 NR/L2/TEL/30002 172 NR/L2/TEL/30002 172 NR/L2/TEL/30002 172 NR/L2/TEL/30002 172 NR/L2/TEL/30025 172 NR/L2/TEL/30025 172 NR/L2/TEL/30028 172 NR/L2/TEL/30028 172 NR/L2/TEL/30033 172	NR/L2/TRK/061
NR/L2/RMVP/0003 116 NR/L2/RMVP/0090 117 NR/L2/RMVP/0131 117 NR/L2/RMVP/0139 117 NR/L2/RMVP/0140 117 NR/L2/RMVP/0142 117 NR/L2/RMVP/0172 117 NR/L2/RMVP/0200 117 NR/L2/RMVP/1332 118 NR/L2/RMVP/1332 118 NR/L2/RMVP/27178 118 NR/L2/RMVP/27170 118 NR/L2/RMVP/2701 118 NR/L2/RSE/0005 169 NR/L2/RSE/100 169 NR/L2/RSE/100 169 NR/L2/RSE/30041 169 NR/L2/RSE/30041 95 NR/L2/RSV/0130 118	NR/L2/SIGELP/27419 152 NR/L2/SIGELP/27421 152 NR/L2/SIGELP/27422 152 NR/L2/SIGELP/27423 152 NR/L2/SIGELP/27423 152 NR/L2/SIGELP/27501 152 NR/L2/SIGELP/27725 152 NR/L2/SIGELP/30007 152 NR/L2/SIGELP/50000 152 NR/L2/TEL/013 172 NR/L2/TEL/00013 172 NR/L2/TEL/30002 172 NR/L2/TEL/30002 172 NR/L2/TEL/30002 172 NR/L2/TEL/30025 172 NR/L2/TEL/30025 172 NR/L2/TEL/30028 172 NR/L2/TEL/30028 172 NR/L2/TEL/30033 172 NR/L2/TEL/30033 172 NR/L2/TEL/30028 172 NR/L2/TEL/30033 172 NR/L2/TEL/30033 172 NR/L2/TEL/30033 172 NR/L2/TEL/30033 172 NR/L2/TEL/30033 172 NR/L2/TEL/30034 173	NR/L2/TRK/061
NR/L2/RMVP/0003 116 NR/L2/RMVP/0090 117 NR/L2/RMVP/0131 117 NR/L2/RMVP/0139 117 NR/L2/RMVP/0139 117 NR/L2/RMVP/0140 117 NR/L2/RMVP/0142 117 NR/L2/RMVP/0172 117 NR/L2/RMVP/0172 117 NR/L2/RMVP/132 118 NR/L2/RMVP/27178 118 NR/L2/RMVP/27176 118 NR/L2/RMVP/27701 118 NR/L2/RSE/0005 169 NR/L2/RSE/100 169 NR/L2/RSE/100 169 NR/L2/RSE/30041 169 NR/L2/RSE/30041 169 NR/L2/RSE/30041 169 NR/L2/RSE/3001 118 NR/L2/RVE/0130 118 NR/L2/RVE/0130 118	NR/L2/SIGELP/27419 152 NR/L2/SIGELP/27421 152 NR/L2/SIGELP/27422 152 NR/L2/SIGELP/27423 152 NR/L2/SIGELP/27423 152 NR/L2/SIGELP/27725 152 NR/L2/SIGELP/27725 152 NR/L2/SIGELP/30007 152 NR/L2/SIGELP/50000 152 NR/L2/TEL/013 172 NR/L2/TEL/00013 172 NR/L2/TEL/30002 172 NR/L2/TEL/30002 172 NR/L2/TEL/30005 172 NR/L2/TEL/30003 172 NR/L2/TEL/30005 172 NR/L2/TEL/30005 172 NR/L2/TEL/30005 172 NR/L2/TEL/30025 172 NR/L2/TEL/30028 172 NR/L2/TEL/30033 172 NR/L2/TEL/30034 173 NR/L2/TEL/30034 173 NR/L2/TEL/30034 173	NR/L2/TRK/061 191 NR/L2/TRK/070 191 NR/L2/TRK/0132 191 NR/L2/TRK/0132 191 NR/L2/TRK/1019 191 NR/L2/TRK/1054 191 NR/L2/TRK/2102/BRIEFING 192 NR/L2/TRK/2102 192 NR/L2/TRK/2500 192 NR/L2/TRK/3011 192 NR/L2/TRK/3038 192 NR/L2/TRK/3038 192 NR/L2/TRK/3030 192 NR/L2/TRK/3030 192 NR/L2/TRK/300 192 NR/L2/TRK/3100 192 NR/L2/TRK/3201 192 NR/L2/TRK/3201 193 NR/L2/TRK/3203 193 NR/L2/TRK/42040 193 NR/L2/TRK/4100 193 NR/L2/TRK/4100 193 NR/L2/TRK/4239 193 NR/L2/TRK/4900 193 NR/L2/TRK/4900 193 NR/L2/TRK/4900 193 NR/L2/TRK/4900 193 NR/L2/TRK/4000 193 NR/L2/TRK/4000 193
NR/L2/RMVP/0003 116 NR/L2/RMVP/0090 117 NR/L2/RMVP/0131 117 NR/L2/RMVP/0139 117 NR/L2/RMVP/0140 117 NR/L2/RMVP/0142 117 NR/L2/RMVP/0172 117 NR/L2/RMVP/0172 117 NR/L2/RMVP/0200 117 NR/L2/RMVP/1332 118 NR/L2/RMVP/27178 118 NR/L2/RMVP/27701 118 NR/L2/RSE/0005 169 NR/L2/RSE/0005 169 NR/L2/RSE/0005 169 NR/L2/RSE/010 169 NR/L2/RSE/010 169 NR/L2/RSE/010 169 NR/L2/RSE/010 169 NR/L2/RSE/010 169 NR/L2/RSE/010 118 NR/L2/RVE/0130 118 NR/L2/RVE/0130 118 NR/L2/RVE/0131 118 NR/L2/RVE/0131 118	NR/L2/SIGELP/27419 152 NR/L2/SIGELP/27421 152 NR/L2/SIGELP/27422 152 NR/L2/SIGELP/27423 152 NR/L2/SIGELP/27423 152 NR/L2/SIGELP/277501 152 NR/L2/SIGELP/27725 152 NR/L2/SIGELP/30007 152 NR/L2/SIGELP/50000 152 NR/L2/SIGELP/30002 172 NR/L2/TEL/00013 172 NR/L2/TEL/30002 172 NR/L2/TEL/30002 172 NR/L2/TEL/30003 172 NR/L2/TEL/30003 172 NR/L2/TEL/30025 172 NR/L2/TEL/30028 172 NR/L2/TEL/30028 172 NR/L2/TEL/30033 172 NR/L2/TEL/30034 173 NR/L2/TEL/30036 173 NR/L2/TEL/30036 173 NR/L2/TEL/30066 173	NR/L2/TRK/061
NR/L2/RMVP/0003 116 NR/L2/RMVP/0090 117 NR/L2/RMVP/0131 117 NR/L2/RMVP/0139 117 NR/L2/RMVP/0139 117 NR/L2/RMVP/0140 117 NR/L2/RMVP/0142 117 NR/L2/RMVP/0172 117 NR/L2/RMVP/0172 117 NR/L2/RMVP/132 118 NR/L2/RMVP/27178 118 NR/L2/RMVP/27176 118 NR/L2/RMVP/27701 118 NR/L2/RSE/0005 169 NR/L2/RSE/100 169 NR/L2/RSE/100 169 NR/L2/RSE/30041 169 NR/L2/RSE/30041 169 NR/L2/RSE/30041 169 NR/L2/RSE/3001 118 NR/L2/RVE/0130 118 NR/L2/RVE/0130 118	NR/L2/SIGELP/27419 152 NR/L2/SIGELP/27421 152 NR/L2/SIGELP/27422 152 NR/L2/SIGELP/27423 152 NR/L2/SIGELP/27423 152 NR/L2/SIGELP/27725 152 NR/L2/SIGELP/27725 152 NR/L2/SIGELP/30007 152 NR/L2/SIGELP/50000 152 NR/L2/TEL/013 172 NR/L2/TEL/00013 172 NR/L2/TEL/30002 172 NR/L2/TEL/30002 172 NR/L2/TEL/30005 172 NR/L2/TEL/30003 172 NR/L2/TEL/30005 172 NR/L2/TEL/30005 172 NR/L2/TEL/30005 172 NR/L2/TEL/30025 172 NR/L2/TEL/30028 172 NR/L2/TEL/30033 172 NR/L2/TEL/30034 173 NR/L2/TEL/30034 173 NR/L2/TEL/30034 173	NR/L2/TRK/061 191 NR/L2/TRK/070 191 NR/L2/TRK/0132 191 NR/L2/TRK/0132 191 NR/L2/TRK/1019 191 NR/L2/TRK/1054 191 NR/L2/TRK/2102/BRIEFING 192 NR/L2/TRK/2102 192 NR/L2/TRK/2500 192 NR/L2/TRK/3011 192 NR/L2/TRK/3038 192 NR/L2/TRK/3038 192 NR/L2/TRK/3030 192 NR/L2/TRK/3030 192 NR/L2/TRK/300 192 NR/L2/TRK/3100 192 NR/L2/TRK/3201 192 NR/L2/TRK/3201 193 NR/L2/TRK/3203 193 NR/L2/TRK/42040 193 NR/L2/TRK/4100 193 NR/L2/TRK/4100 193 NR/L2/TRK/4239 193 NR/L2/TRK/4900 193 NR/L2/TRK/4900 193 NR/L2/TRK/4900 193 NR/L2/TRK/4900 193 NR/L2/TRK/4000 193 NR/L2/TRK/4000 193
NR/L2/RMVP/0003 116 NR/L2/RMVP/0090 117 NR/L2/RMVP/0131 117 NR/L2/RMVP/0139 117 NR/L2/RMVP/0140 117 NR/L2/RMVP/0142 117 NR/L2/RMVP/0172 117 NR/L2/RMVP/0172 117 NR/L2/RMVP/0200 117 NR/L2/RMVP/1332 118 NR/L2/RMVP/27178 118 NR/L2/RMVP/27701 118 NR/L2/RSE/0005 169 NR/L2/RSE/0005 169 NR/L2/RSE/0005 169 NR/L2/RSE/010 169 NR/L2/RSE/010 169 NR/L2/RSE/010 169 NR/L2/RSE/010 169 NR/L2/RSE/010 169 NR/L2/RSE/010 118 NR/L2/RVE/0130 118 NR/L2/RVE/0130 118 NR/L2/RVE/0131 118 NR/L2/RVE/0131 118	NR/L2/SIGELP/27419 152 NR/L2/SIGELP/27421 152 NR/L2/SIGELP/27422 152 NR/L2/SIGELP/27423 152 NR/L2/SIGELP/27423 152 NR/L2/SIGELP/277501 152 NR/L2/SIGELP/27725 152 NR/L2/SIGELP/30007 152 NR/L2/SIGELP/50000 152 NR/L2/SIGELP/30002 172 NR/L2/TEL/00013 172 NR/L2/TEL/30002 172 NR/L2/TEL/30002 172 NR/L2/TEL/30003 172 NR/L2/TEL/30003 172 NR/L2/TEL/30025 172 NR/L2/TEL/30028 172 NR/L2/TEL/30028 172 NR/L2/TEL/30033 172 NR/L2/TEL/30034 173 NR/L2/TEL/30036 173 NR/L2/TEL/30036 173 NR/L2/TEL/30066 173	NR/L2/TRK/061
NR/L2/RMVP/0003 116 NR/L2/RMVP/0090 117 NR/L2/RMVP/0131 117 NR/L2/RMVP/0139 117 NR/L2/RMVP/0140 117 NR/L2/RMVP/0142 117 NR/L2/RMVP/0142 117 NR/L2/RMVP/0172 117 NR/L2/RMVP/0200 117 NR/L2/RMVP/0200 117 NR/L2/RMVP/2701 118 NR/L2/RMVP/27701 118 NR/L2/RSE/0005 169 NR/L2/RSE/0005 169 NR/L2/RSE/0005 169 NR/L2/RSE/0001 118 NR/L2/RVE/0130 118 NR/L2/RVE/0133 119 NR/L2/RVE/0133 119 NR/L2/RVE/0134 119	NR/L2/SIGELP/27419 152 NR/L2/SIGELP/27421 152 NR/L2/SIGELP/27422 152 NR/L2/SIGELP/27423 152 NR/L2/SIGELP/277423 152 NR/L2/SIGELP/27725 152 NR/L2/SIGELP/27725 152 NR/L2/SIGELP/30007 152 NR/L2/SIGELP/50000 152 NR/L2/SIGELP/30002 172 NR/L2/TEL/00013 172 NR/L2/TEL/30002 172 NR/L2/TEL/30002 172 NR/L2/TEL/30025 172 NR/L2/TEL/30025 172 NR/L2/TEL/30028 172 NR/L2/TEL/30038 172 NR/L2/TEL/30038 172 NR/L2/TEL/30038 172 NR/L2/TEL/30038 172 NR/L2/TEL/30038 172 NR/L2/TEL/30034 173 NR/L2/TEL/30036 173 NR/L2/TEL/30066 173 NR/L2/TEL/30066 173 NR/L2/TEL/30067 173	NR/L2/TRK/061
NR/L2/RMVP/0003 116 NR/L2/RMVP/0090 117 NR/L2/RMVP/0131 117 NR/L2/RMVP/0139 117 NR/L2/RMVP/0139 117 NR/L2/RMVP/0140 117 NR/L2/RMVP/0142 117 NR/L2/RMVP/0172 117 NR/L2/RMVP/0200 117 NR/L2/RMVP/1332 118 NR/L2/RMVP/1332 118 NR/L2/RMVP/277178 118 NR/L2/RMVP/27701 118 NR/L2/RSE/0005 169 NR/L2/RSE/0005 169 NR/L2/RSE/0001 169 NR/L2/RSE/0013 118 NR/L2/RVE/0130 118 NR/L2/RVE/0132 118 NR/L2/RVE/0133 119 NR/L2/RVE/0134 119 NR/L2/RVE/0135 119 NR/L2/RVE/0135 119 NR/L2/RVE/0135 119 NR/L2/RVE/0136 119	NR/L2/SIGELP/27419 152 NR/L2/SIGELP/27421 152 NR/L2/SIGELP/27422 152 NR/L2/SIGELP/27423 152 NR/L2/SIGELP/27423 152 NR/L2/SIGELP/27501 152 NR/L2/SIGELP/27725 152 NR/L2/SIGELP/30007 152 NR/L2/SIGELP/50000 152 NR/L2/TEL/013 172 NR/L2/TEL/0013 172 NR/L2/TEL/30002 172 NR/L2/TEL/30002 172 NR/L2/TEL/30025 172 NR/L2/TEL/30025 172 NR/L2/TEL/30025 172 NR/L2/TEL/30028 172 NR/L2/TEL/30033 172 NR/L2/TEL/30034 173 NR/L2/TEL/30036 173 NR/L2/TEL/30066 173 NR/L2/TEL/30069 173	NR/L2/TRK/061 191 NR/L2/TRK/070 191 NR/L2/TRK/0132 191 NR/L2/TRK/019 191 NR/L2/TRK/1019 191 NR/L2/TRK/1054 191 NR/L2/TRK/2102/BRIEFING 192 NR/L2/TRK/2102 192 NR/L2/TRK/3011 192 NR/L2/TRK/3038 192 NR/L2/TRK/3010 192 NR/L2/TRK/3000 192 NR/L2/TRK/3000 193 NR/L2/TRK/3000 193 NR/L2/TRK/3000 193 NR/L2/TRK/3000 193 NR/L2/TRK/4040 193 NR/L2/TRK/4040 193 NR/L2/TRK/4040 193 NR/L2/TRK/4000 193 NR/L2/TRK/6001 193 NR/L2/TRK/6001 193 NR/L2/TRK/6100 194 NR/L2/TRK/9016 194 NR/L2/TRK/9020 194
NR/L2/RMVP/0003 116 NR/L2/RMVP/0090 117 NR/L2/RMVP/0131 117 NR/L2/RMVP/0139 117 NR/L2/RMVP/0139 117 NR/L2/RMVP/0140 117 NR/L2/RMVP/0142 117 NR/L2/RMVP/0172 117 NR/L2/RMVP/0172 117 NR/L2/RMVP/132 118 NR/L2/RMVP/1332 118 NR/L2/RMVP/27178 118 NR/L2/RMVP/27170 118 NR/L2/RMVP/27100 169 NR/L2/RSE/1000 169 NR/L2/RSE/1000 169 NR/L2/RSE/1000 169 NR/L2/RSE/1000 169 NR/L2/RSE/1000 169 NR/L2/RSE/1000 119 NR/L2/RSE/1001 195 NR/L2/RSE/1001 195 NR/L2/RSE/1001 195 NR/L2/RSE/1001 195 NR/L2/RSE/1001 118 NR/L2/RSE/10130 118 NR/L2/RVE/0131 119 NR/L2/RVE/0135 119 NR/L2/RVE/0135 119 NR/L2/RVE/0136 119 NR/L2/RVE/0136 119 NR/L2/RVE/0136 119 NR/L2/RVE/01316 119 NR/L2/RVE/01327 119	NR/L2/SIGELP/27419 152 NR/L2/SIGELP/27421 152 NR/L2/SIGELP/27422 152 NR/L2/SIGELP/27423 152 NR/L2/SIGELP/27423 152 NR/L2/SIGELP/277501 152 NR/L2/SIGELP/27725 152 NR/L2/SIGELP/30007 152 NR/L2/SIGELP/50000 152 NR/L2/TEL/013 172 NR/L2/TEL/00013 172 NR/L2/TEL/30002 172 NR/L2/TEL/30002 172 NR/L2/TEL/30005 172 NR/L2/TEL/30003 172 NR/L2/TEL/30005 172 NR/L2/TEL/3004 173 NR/L2/TEL/30066 173 NR/L2/TEL/30066 173 NR/L2/TEL/30069 173 NR/L2/TEL/30069 173 NR/L2/TEL/30069 173 NR/L2/TEL/30070 173	NR/L2/TRK/061 191 NR/L2/TRK/070 191 NR/L2/TRK/0132 191 NR/L2/TRK/0132 191 NR/L2/TRK/1019 191 NR/L2/TRK/1054 191 NR/L2/TRK/2102/BRIEFING 192 NR/L2/TRK/2102 192 NR/L2/TRK/2500 192 NR/L2/TRK/3031 192 NR/L2/TRK/3038 192 NR/L2/TRK/3038 192 NR/L2/TRK/3038 192 NR/L2/TRK/300 192 NR/L2/TRK/300 192 NR/L2/TRK/300 193 NR/L2/TRK/300 193 NR/L2/TRK/3201 193 NR/L2/TRK/3203 193 NR/L2/TRK/4100 193 NR/L2/TRK/4040 193 NR/L2/TRK/4040 193 NR/L2/TRK/400 193 NR/L2/TRK/400 193 NR/L2/TRK/400 193 NR/L2/TRK/400 193 NR/L2/TRK/4010 193 NR/L2/TRK/6001 193 NR/L2/TRK/6001 193 NR/L2/TRK/6000 193 NR/L2/TRK/6001 194 NR/L2/TRK/9020 194 NR/L2/TRK/9020 194 NR/L2/TRK/9020 194
NR/L2/RMVP/0003 116 NR/L2/RMVP/0090 117 NR/L2/RMVP/0131 117 NR/L2/RMVP/0139 117 NR/L2/RMVP/0140 117 NR/L2/RMVP/0142 117 NR/L2/RMVP/0172 117 NR/L2/RMVP/0172 117 NR/L2/RMVP/0200 117 NR/L2/RMVP/1332 118 NR/L2/RMVP/27178 118 NR/L2/RMVP/27178 118 NR/L2/RMVP/27170 118 NR/L2/RSE/0005 169 NR/L2/RSE/0005 169 NR/L2/RSE/0001 169 NR/L2/RSE/010 169 NR/L2/RSE/010 169 NR/L2/RSE/010 119 NR/L2/RVE/0130 118 NR/L2/RVE/0131 118 NR/L2/RVE/0131 119 NR/L2/RVE/0134 119 NR/L2/RVE/0135 119 NR/L2/RVE/0136 119 NR/L2/RVE/0136 119 NR/L2/RVE/0137 119 NR/L2/RVE/01327 119 NR/L2/RVE/01327 119	NR/L2/SIGELP/27419 152 NR/L2/SIGELP/27421 152 NR/L2/SIGELP/27422 152 NR/L2/SIGELP/27423 152 NR/L2/SIGELP/27501 152 NR/L2/SIGELP/27725 152 NR/L2/SIGELP/30007 152 NR/L2/SIGELP/50000 152 NR/L2/TEL/013 172 NR/L2/TEL/300013 172 NR/L2/TEL/30002 172 NR/L2/TEL/30002 172 NR/L2/TEL/30025 172 NR/L2/TEL/30033 172 NR/L2/TEL/30034 173 NR/L2/TEL/30066 173 NR/L2/TEL/30069 173 NR/L2/TEL/30070 173 NR/L2/TEL/30072 173 NR/L2/TEL/30075 173 NR/L2/TEL/30075 173	NR/L2/TRK/061 191 NR/L2/TRK/070 191 NR/L2/TRK/0132 191 NR/L2/TRK/0132 191 NR/L2/TRK/1019 191 NR/L2/TRK/1054 191 NR/L2/TRK/254 192 NR/L2/TRK/2102 192 NR/L2/TRK/2102 192 NR/L2/TRK/3011 192 NR/L2/TRK/3038 192 NR/L2/TRK/3038 192 NR/L2/TRK/3038 193 NR/L2/TRK/300 192 NR/L2/TRK/300 192 NR/L2/TRK/300 192 NR/L2/TRK/300 193 NR/L2/TRK/3201 192 NR/L2/TRK/3201 193 NR/L2/TRK/4040 193 NR/L2/TRK/4040 193 NR/L2/TRK/4040 193 NR/L2/TRK/400 193 NR/L2/TRK/6001 193 NR/L2/TRK/6001 193 NR/L2/TRK/6000 193 NR/L2/TRK/6000 193 NR/L2/TRK/6000 193 NR/L2/TRK/6000 193 NR/L2/TRK/6000 194 NR/L2/TRK/9000 194 NR/L2/TRK/9000 194 NR/L2/XNG/200 102 NR/L2/XNG/200 102
NR/L2/RMVP/0003 116 NR/L2/RMVP/0090 117 NR/L2/RMVP/0131 117 NR/L2/RMVP/0139 117 NR/L2/RMVP/0140 117 NR/L2/RMVP/0142 117 NR/L2/RMVP/0142 117 NR/L2/RMVP/0172 117 NR/L2/RMVP/0172 117 NR/L2/RMVP/0332 118 NR/L2/RMVP/1332 118 NR/L2/RMVP/27178 118 NR/L2/RMVP/27701 118 NR/L2/RSE/0005 169 NR/L2/RSE/0005 169 NR/L2/RSE/0005 169 NR/L2/RSE/010 169 NR/L2/RSE/010 169 NR/L2/RSE/010 118 NR/L2/RVE/0133 118 NR/L2/RVE/0134 119 NR/L2/RVE/0135 119 NR/L2/RVE/0136 119 NR/L2/RVE/0136 119 NR/L2/RVE/0136 119 NR/L2/RVE/0137 119 NR/L2/RVE/0137 119 NR/L2/RVE/0136 119 NR/L2/RVE/0137 119 NR/L2/RVE/0137 119 NR/L2/RVE/01317 119 NR/L2/RVE/01318 119	NR/L2/SIGELP/27419 152 NR/L2/SIGELP/27421 152 NR/L2/SIGELP/27422 152 NR/L2/SIGELP/27423 152 NR/L2/SIGELP/27501 152 NR/L2/SIGELP/27725 152 NR/L2/SIGELP/30007 152 NR/L2/SIGELP/50000 152 NR/L2/TEL/013 172 NR/L2/TEL/30002 172 NR/L2/TEL/30002 172 NR/L2/TEL/30003 172 NR/L2/TEL/30025 172 NR/L2/TEL/30038 172 NR/L2/TEL/30034 173 NR/L2/TEL/30066 173 NR/L2/TEL/30069 173 NR/L2/TEL/30070 173 NR/L2/TEL/30072 173 NR/L2/TEL/30075 173 NR/L2/TEL/30075 173 NR/L2/TEL/30078 173 NR/L2/TEL/30078 173	NR/L2/TRK/061 191 NR/L2/TRK/070 191 NR/L2/TRK/0132 191 NR/L2/TRK/0132 191 NR/L2/TRK/1019 191 NR/L2/TRK/1054 191 NR/L2/TRK/21054 192 NR/L2/TRK/2102 192 NR/L2/TRK/2500 192 NR/L2/TRK/3011 192 NR/L2/TRK/3011 192 NR/L2/TRK/3038 192 NR/L2/TRK/3100 192 NR/L2/TRK/3100 192 NR/L2/TRK/3201 192 NR/L2/TRK/3201 192 NR/L2/TRK/3201 193 NR/L2/TRK/3201 193 NR/L2/TRK/4040 193 NR/L2/TRK/4040 193 NR/L2/TRK/4000 193 NR/L2/TRK/4000 193 NR/L2/TRK/4000 193 NR/L2/TRK/4000 193 NR/L2/TRK/6001 193 NR/L2/TRK/6000 193 NR/L2/TRK/6000 193 NR/L2/TRK/6000 194 NR/L2/TRK/9020 194 NR/L2/XNG/200 102 NR/L2/XNG/300 102 NR/L2/XNG/300 102
NR/L2/RMVP/0003 116 NR/L2/RMVP/0090 117 NR/L2/RMVP/0131 117 NR/L2/RMVP/0139 117 NR/L2/RMVP/0139 117 NR/L2/RMVP/0140 117 NR/L2/RMVP/0142 117 NR/L2/RMVP/0172 117 NR/L2/RMVP/0200 117 NR/L2/RMVP/1332 118 NR/L2/RMVP/1332 118 NR/L2/RMVP/27718 118 NR/L2/RMVP/27718 118 NR/L2/RMVP/27701 118 NR/L2/RSE/0005 169 NR/L2/RSE/000 169 NR/L2/RSE/30041 169 NR/L2/RSE/30041 169 NR/L2/RSE/30041 169 NR/L2/RSE/30041 195 NR/L2/RVE/0130 118 NR/L2/RVE/0130 118 NR/L2/RVE/0130 119 NR/L2/RVE/0134 119 NR/L2/RVE/0135 119 NR/L2/RVE/0135 119 NR/L2/RVE/0136 119 NR/L2/RVE/0137 119 NR/L2/RVE/01370 119 NR/L2/SCO/203 106 NR/L2/SCO/203 106	NR/L2/SIGELP/27419 152 NR/L2/SIGELP/27421 152 NR/L2/SIGELP/27422 152 NR/L2/SIGELP/27423 152 NR/L2/SIGELP/27423 152 NR/L2/SIGELP/27725 152 NR/L2/SIGELP/27725 152 NR/L2/SIGELP/30007 152 NR/L2/SIGELP/50000 152 NR/L2/SIGELP/50000 152 NR/L2/TEL/013 172 NR/L2/TEL/00013 172 NR/L2/TEL/30002 172 NR/L2/TEL/30002 172 NR/L2/TEL/30025 172 NR/L2/TEL/30025 172 NR/L2/TEL/30028 172 NR/L2/TEL/30038 172 NR/L2/TEL/30034 173 NR/L2/TEL/30036 173 NR/L2/TEL/30066 173 NR/L2/TEL/30069 173 NR/L2/TEL/30070 173 NR/L2/TEL/30072 173 NR/L2/TEL/30070 173 NR/L2/TEL/30075 173 NR/L2/TEL/30075 173 NR/L2/TEL/30075 173 NR/L2/TEL/30078 173	NR/L2/TRK/061 191 NR/L2/TRK/070 191 NR/L2/TRK/0132 191 NR/L2/TRK/0132 191 NR/L2/TRK/1019 191 NR/L2/TRK/1054 191 NR/L2/TRK/21054 192 NR/L2/TRK/2102 192 NR/L2/TRK/2500 192 NR/L2/TRK/3011 192 NR/L2/TRK/3038 192 NR/L2/TRK/3038 192 NR/L2/TRK/300 1992 NR/L2/TRK/3201 192 NR/L2/TRK/3201 192 NR/L2/TRK/3201 193 NR/L2/TRK/300 193 NR/L2/TRK/4040 193 NR/L2/TRK/400 193 NR/L2/TRK/400 193 NR/L2/TRK/400 193 NR/L2/TRK/400 193 NR/L2/TRK/6001 194 NR/L2/TRK/9020 194 NR/L2/TRK/9020 194 NR/L2/XNG/200 102 NR/L2/XNG/300 102 NR/L2/XNG/30020 102 NR/L2/XNG/30020 102
NR/L2/RMVP/0003 116 NR/L2/RMVP/0090 117 NR/L2/RMVP/0131 117 NR/L2/RMVP/0139 117 NR/L2/RMVP/0139 117 NR/L2/RMVP/0140 117 NR/L2/RMVP/0142 117 NR/L2/RMVP/0172 117 NR/L2/RMVP/0200 117 NR/L2/RMVP/1332 118 NR/L2/RMVP/1332 118 NR/L2/RMVP/27718 118 NR/L2/RMVP/27718 118 NR/L2/RMVP/27701 118 NR/L2/RSE/0005 169 NR/L2/RSE/000 169 NR/L2/RSE/0001 169 NR/L2/RSE/00130 118 NR/L2/RVE/0130 118 NR/L2/RVE/0132 118 NR/L2/RVE/0132 119 NR/L2/RVE/0134 119 NR/L2/RVE/0135 119 NR/L2/RVE/0136 119 NR/L2/RVE/0136 119 NR/L2/RVE/0137 119 NR/L2/RVE/0130 119 NR/L2/RVE/0130 119 NR/L2/RVE/0131 119 NR/L2/RVE/0131 119 NR/L2/RVE/0131 119 NR/L2/RVE/0132 119 NR/L2/RVE/0136 119 NR/L2/RVE/0136 119 NR/L2/RVE/0137 119 NR/L2/RVE/0136 119 NR/L2/RVE/0137 119 NR/L2/RVE/0136 119 NR/L2/RVE/0136 119 NR/L2/RVE/0136 119 NR/L2/RVE/0136 119 NR/L2/SCO/203 106 NR/L2/SCO/306 106 NR/L2/SIG/10013 136	NR/L2/SIGELP/27419 152 NR/L2/SIGELP/27421 152 NR/L2/SIGELP/27422 152 NR/L2/SIGELP/27423 152 NR/L2/SIGELP/27423 152 NR/L2/SIGELP/277501 152 NR/L2/SIGELP/27725 152 NR/L2/SIGELP/30007 152 NR/L2/SIGELP/50000 152 NR/L2/TEL/013 172 NR/L2/TEL/00013 172 NR/L2/TEL/30002 172 NR/L2/TEL/30002 172 NR/L2/TEL/30025 172 NR/L2/TEL/30025 172 NR/L2/TEL/30025 172 NR/L2/TEL/30028 172 NR/L2/TEL/30034 173 NR/L2/TEL/30036 173 NR/L2/TEL/30066 173 NR/L2/TEL/30069 173 NR/L2/TEL/30069 173 NR/L2/TEL/30075 173 NR/L2/TEL/30078 173 NR/L2/TEL/30078 173 NR/L2/TEL/30078 173 NR/L2/TEL/30078 173 NR/L2/TEL/30078 173 NR/L2/TEL/30078 173 NR/L2/TEL/30080 173	NR/L2/TRK/061 191 NR/L2/TRK/070 191 NR/L2/TRK/0132 191 NR/L2/TRK/019 191 NR/L2/TRK/1019 191 NR/L2/TRK/1054 191 NR/L2/TRK/2102/BRIEFING 192 NR/L2/TRK/2102 192 NR/L2/TRK/3011 192 NR/L2/TRK/3038 192 NR/L2/TRK/3038 192 NR/L2/TRK/300 192 NR/L2/TRK/300 193 NR/L2/TRK/300 193 NR/L2/TRK/300 193 NR/L2/TRK/300 193 NR/L2/TRK/4040 193 NR/L2/TRK/4040 193 NR/L2/TRK/4040 193 NR/L2/TRK/400 193 NR/L2/TRK/6001 193 NR/L2/TRK/6001 193 NR/L2/TRK/6000 193 NR/L2/TRK/600 193 NR/L2/TRK/6000 193 NR/L2/TRK/6000 193 NR/L2/TRK/6000 193 NR/L2/TRK/6000 193 NR/L2/TRK/6000 193 NR/L2/TRK/6000 194 NR/L2/TRK/9000 194 NR/L2/TRK/9000 102 NR/L2/XNG/300 102 NR/L2/XNG/300 102 NR/L2/XNG/3000 102 NR/L2/XNG/3000 102 NR/L2/XNG/300000 102 NR/L2/XNG/300000 102 NR/L2/XNG/3000000 102
NR/L2/RMVP/0003 116 NR/L2/RMVP/0090 117 NR/L2/RMVP/0131 117 NR/L2/RMVP/0139 117 NR/L2/RMVP/0139 117 NR/L2/RMVP/0140 117 NR/L2/RMVP/0142 117 NR/L2/RMVP/0172 117 NR/L2/RMVP/0200 117 NR/L2/RMVP/1332 118 NR/L2/RMVP/1332 118 NR/L2/RMVP/27718 118 NR/L2/RMVP/27718 118 NR/L2/RMVP/27701 118 NR/L2/RSE/0005 169 NR/L2/RSE/000 169 NR/L2/RSE/30041 169 NR/L2/RSE/30041 169 NR/L2/RSE/30041 169 NR/L2/RSE/30041 195 NR/L2/RVE/0130 118 NR/L2/RVE/0130 118 NR/L2/RVE/0130 119 NR/L2/RVE/0134 119 NR/L2/RVE/0135 119 NR/L2/RVE/0135 119 NR/L2/RVE/0136 119 NR/L2/RVE/0137 119 NR/L2/RVE/01370 119 NR/L2/SCO/203 106 NR/L2/SCO/203 106	NR/L2/SIGELP/27419 152 NR/L2/SIGELP/27421 152 NR/L2/SIGELP/27422 152 NR/L2/SIGELP/27423 152 NR/L2/SIGELP/27423 152 NR/L2/SIGELP/27725 152 NR/L2/SIGELP/27725 152 NR/L2/SIGELP/30007 152 NR/L2/SIGELP/50000 152 NR/L2/SIGELP/50000 152 NR/L2/TEL/013 172 NR/L2/TEL/00013 172 NR/L2/TEL/30002 172 NR/L2/TEL/30002 172 NR/L2/TEL/30025 172 NR/L2/TEL/30025 172 NR/L2/TEL/30028 172 NR/L2/TEL/30038 172 NR/L2/TEL/30034 173 NR/L2/TEL/30036 173 NR/L2/TEL/30066 173 NR/L2/TEL/30069 173 NR/L2/TEL/30070 173 NR/L2/TEL/30072 173 NR/L2/TEL/30070 173 NR/L2/TEL/30075 173 NR/L2/TEL/30075 173 NR/L2/TEL/30075 173 NR/L2/TEL/30078 173	NR/L2/TRK/061 191 NR/L2/TRK/070 191 NR/L2/TRK/0132 191 NR/L2/TRK/0132 191 NR/L2/TRK/1019 191 NR/L2/TRK/1054 191 NR/L2/TRK/21054 192 NR/L2/TRK/2102 192 NR/L2/TRK/2500 192 NR/L2/TRK/3011 192 NR/L2/TRK/3038 192 NR/L2/TRK/3038 192 NR/L2/TRK/300 1992 NR/L2/TRK/3201 192 NR/L2/TRK/3201 192 NR/L2/TRK/3201 193 NR/L2/TRK/300 193 NR/L2/TRK/4040 193 NR/L2/TRK/400 193 NR/L2/TRK/400 193 NR/L2/TRK/400 193 NR/L2/TRK/400 193 NR/L2/TRK/6001 194 NR/L2/TRK/9020 194 NR/L2/TRK/9020 194 NR/L2/XNG/200 102 NR/L2/XNG/300 102 NR/L2/XNG/30020 102 NR/L2/XNG/30020 102
NR/L2/RMVP/0003 116 NR/L2/RMVP/0090 117 NR/L2/RMVP/0131 117 NR/L2/RMVP/0139 117 NR/L2/RMVP/0139 117 NR/L2/RMVP/0140 117 NR/L2/RMVP/0142 117 NR/L2/RMVP/0172 117 NR/L2/RMVP/0200 117 NR/L2/RMVP/1332 118 NR/L2/RMVP/1332 118 NR/L2/RMVP/27178 118 NR/L2/RMVP/27170 118 NR/L2/RSE/0005 169 NR/L2/RSE/0005 169 NR/L2/RSE/0001 119 NR/L2/RVE/0130 118 NR/L2/RVE/0130 119 NR/L2/RVE/0135 119 NR/L2/RVE/0135 119 NR/L2/RVE/0136 119 NR/L2/RVE/0137 119 NR/L2/RVE/0130 119 NR/L2/RVE/0130 119 NR/L2/RVE/0131 119 NR/L2/RVE/0131 119 NR/L2/RVE/0130 119	NR/L2/SIGELP/27419 152 NR/L2/SIGELP/27421 152 NR/L2/SIGELP/27422 152 NR/L2/SIGELP/27423 152 NR/L2/SIGELP/27501 152 NR/L2/SIGELP/27725 152 NR/L2/SIGELP/30007 152 NR/L2/SIGELP/50000 152 NR/L2/TEL/013 172 NR/L2/TEL/300013 172 NR/L2/TEL/30002 172 NR/L2/TEL/30002 172 NR/L2/TEL/30025 172 NR/L2/TEL/30028 172 NR/L2/TEL/30033 172 NR/L2/TEL/30034 173 NR/L2/TEL/30066 173 NR/L2/TEL/30069 173 NR/L2/TEL/30070 173 NR/L2/TEL/30075 173 NR/L2/TEL/30080 173 NR/L2/TEL/30080 173 NR/L2/TEL/30080 173 NR/L2/TEL/30080 173 NR/L2/TEL/30084 174 NR/L2/TEL/30084 174 NR/L2/TEL/30084 174	NR/L2/TRK/061 191 NR/L2/TRK/070 191 NR/L2/TRK/0132 191 NR/L2/TRK/019 191 NR/L2/TRK/1019 191 NR/L2/TRK/1054 191 NR/L2/TRK/2102/BRIEFING 192 NR/L2/TRK/2500 192 NR/L2/TRK/3011 192 NR/L2/TRK/3038 192 NR/L2/TRK/3038 192 NR/L2/TRK/3038 192 NR/L2/TRK/300 192 NR/L2/TRK/300 192 NR/L2/TRK/301 192 NR/L2/TRK/3100 192 NR/L2/TRK/3100 193 NR/L2/TRK/400 193 NR/L2/TRK/4040 193 NR/L2/TRK/4040 193 NR/L2/TRK/400 193 NR/L2/TRK/6001 193 NR/L2/TRK/6001 193 NR/L2/TRK/6000 193 NR/L2/TRK/6000 193 NR/L2/TRK/9016 194 NR/L2/TRK/9020 194 NR/L2/TRK/9020 194 NR/L2/TRK/9030 102 NR/L2/XNG/300 102 NR/L2/XNG/3002 102 NR/L2/XNG/3002 102 NR/L2/XNG/3003 24 NR/L3/AIF/003 24 NR/L3/AIF/003 24
NR/L2/RMVP/0003 116 NR/L2/RMVP/0090 117 NR/L2/RMVP/0131 117 NR/L2/RMVP/0139 117 NR/L2/RMVP/0140 117 NR/L2/RMVP/0142 117 NR/L2/RMVP/0142 117 NR/L2/RMVP/0172 117 NR/L2/RMVP/0172 117 NR/L2/RMVP/01733 118 NR/L2/RMVP/27178 118 NR/L2/RMVP/27176 118 NR/L2/RMVP/27170 118 NR/L2/RSE/0005 169 NR/L2/RSE/0005 169 NR/L2/RSE/0001 119 NR/L2/RVE/0130 118 NR/L2/RVE/0130 119 NR/L2/RVE/0133 119 NR/L2/RVE/0136 119 NR/L2/RVE/0136 119 NR/L2/RVE/0136 119 NR/L2/RVE/0137 119 NR/L2/RVE/0130 119 NR/L2/RVE/0130 119 NR/L2/RVE/0130 119 NR/L2/RVE/0130 119 NR/L2/RVE/0130 119 NR/L2/RVE/01310 119 NR/L2/RVE/01310 119 NR/L2/RVE/01310 119 NR/L2/RVE/01310 119 NR/L2/RVE/01310 119 NR/L2/RVE/01310 136 NR/L2/SIG/10011 136 NR/L2/SIG/10016 136 NR/L2/SIG/10027 136	NR/L2/SIGELP/27419 152 NR/L2/SIGELP/27421 152 NR/L2/SIGELP/27422 152 NR/L2/SIGELP/27423 152 NR/L2/SIGELP/27423 152 NR/L2/SIGELP/27725 152 NR/L2/SIGELP/27725 152 NR/L2/SIGELP/30007 152 NR/L2/SIGELP/50000 152 NR/L2/TEL/013 172 NR/L2/TEL/30013 172 NR/L2/TEL/30002 172 NR/L2/TEL/30002 172 NR/L2/TEL/30002 172 NR/L2/TEL/30025 172 NR/L2/TEL/30025 172 NR/L2/TEL/30031 172 NR/L2/TEL/30044 173 NR/L2/TEL/30034 173 NR/L2/TEL/30034 173 NR/L2/TEL/30066 173 NR/L2/TEL/30066 173 NR/L2/TEL/30069 173 NR/L2/TEL/30069 173 NR/L2/TEL/30070 173 NR/L2/TEL/30080 173 NR/L2/TEL/30084 174 NR/L2/TEL/30084 174 NR/L2/TEL/30084 174	NR/L2/TRK/061 191 NR/L2/TRK/070 191 NR/L2/TRK/0132 191 NR/L2/TRK/0132 191 NR/L2/TRK/1019 191 NR/L2/TRK/1054 191 NR/L2/TRK/2102/BRIEFING 192 NR/L2/TRK/2102 192 NR/L2/TRK/2500 192 NR/L2/TRK/3011 192 NR/L2/TRK/3038 192 NR/L2/TRK/3038 192 NR/L2/TRK/3038 193 NR/L2/TRK/300 192 NR/L2/TRK/300 192 NR/L2/TRK/300 193 NR/L2/TRK/3201 192 NR/L2/TRK/3201 193 NR/L2/TRK/4040 193 NR/L2/TRK/4040 193 NR/L2/TRK/4040 193 NR/L2/TRK/4040 193 NR/L2/TRK/4000 193 NR/L2/TRK/6001 193 NR/L2/TRK/6001 193 NR/L2/TRK/6001 193 NR/L2/TRK/6000 193 NR/L2/TRK/9000 194 NR/L2/TRK/9016 194 NR/L2/TRK/9016 194 NR/L2/TRK/9020 194 NR/L2/TRK/9020 102 NR/L2/XNG/300 102 NR/L2/XNG/3002 102 NR/L2/XNG/3002 102 NR/L2/XNG/3003 24 NR/L2/AMG/0055 24 NR/L3/AMG/005107 168
NR/L2/RMVP/0003 116 NR/L2/RMVP/0090 117 NR/L2/RMVP/0131 117 NR/L2/RMVP/0139 117 NR/L2/RMVP/0140 117 NR/L2/RMVP/0142 117 NR/L2/RMVP/0172 117 NR/L2/RMVP/0172 117 NR/L2/RMVP/0200 117 NR/L2/RMVP/1332 118 NR/L2/RMVP/27178 118 NR/L2/RMVP/27178 118 NR/L2/RMVP/27701 118 NR/L2/RSE/0005 169 NR/L2/RSE/0005 169 NR/L2/RSE/0005 169 NR/L2/RSE/010 169 NR/L2/RSE/010 169 NR/L2/RSE/010 119 NR/L2/RVE/0133 118 NR/L2/RVE/0134 199 NR/L2/RVE/0135 119 NR/L2/RVE/0136 119 NR/L2/RVE/0136 119 NR/L2/RVE/0137 136 NR/L2/SIG/10016 136 NR/L2/SIG/10027 136 NR/L2/SIG/10027 136 NR/L2/SIG/10027 136 NR/L2/SIG/10027 136 NR/L2/SIG/10027 136 NR/L2/SIG/10028	NR/L2/SIGELP/27419 152 NR/L2/SIGELP/27421 152 NR/L2/SIGELP/27422 152 NR/L2/SIGELP/27423 152 NR/L2/SIGELP/27725 152 NR/L2/SIGELP/27725 152 NR/L2/SIGELP/30007 152 NR/L2/SIGELP/50000 152 NR/L2/TEL/013 172 NR/L2/TEL/300013 172 NR/L2/TEL/30002 172 NR/L2/TEL/30002 172 NR/L2/TEL/300025 172 NR/L2/TEL/30028 172 NR/L2/TEL/30033 172 NR/L2/TEL/30034 173 NR/L2/TEL/30066 173 NR/L2/TEL/30069 173 NR/L2/TEL/30070 173 NR/L2/TEL/30075 173 NR/L2/TEL/30080 173 NR/L2/TEL/30080 173 NR/L2/TEL/30080 173 NR/L2/TEL/30080 173 NR/L2/TEL/30084 174 NR/L2/TEL/30086 174 NR/L2/TEL/30086 174	NR/L2/TRK/061 191 NR/L2/TRK/070 191 NR/L2/TRK/0132 191 NR/L2/TRK/0132 191 NR/L2/TRK/1019 191 NR/L2/TRK/1054 191 NR/L2/TRK/2102/BRIEFING 192 NR/L2/TRK/2102 192 NR/L2/TRK/2500 192 NR/L2/TRK/3011 192 NR/L2/TRK/3038 192 NR/L2/TRK/300 192 NR/L2/TRK/300 192 NR/L2/TRK/300 193 NR/L2/TRK/300 193 NR/L2/TRK/300 193 NR/L2/TRK/300 193 NR/L2/TRK/4040 193 NR/L2/TRK/4040 193 NR/L2/TRK/4040 193 NR/L2/TRK/4040 193 NR/L2/TRK/400 193 NR/L2/TRK/6001 193 NR/L2/TRK/6001 193 NR/L2/TRK/6000 193 NR/L2/TRK/6000 193 NR/L2/TRK/6000 193 NR/L2/TRK/9016 194 NR/L2/XNG/200 102 NR/L2/XNG/300 102 NR/L2/XNG/3000 102 NR/L3/AIF/005 24 NR/L3/AIF/005 168 NR/L3/GIV/006 31
NR/L2/RMVP/0003 116 NR/L2/RMVP/0090 117 NR/L2/RMVP/0131 117 NR/L2/RMVP/0139 117 NR/L2/RMVP/0140 117 NR/L2/RMVP/0142 117 NR/L2/RMVP/0172 117 NR/L2/RMVP/0172 117 NR/L2/RMVP/0200 117 NR/L2/RMVP/1332 118 NR/L2/RMVP/27178 118 NR/L2/RMVP/27701 118 NR/L2/RSE/0005 169 NR/L2/RSE/0005 169 NR/L2/RSE/0005 169 NR/L2/RSE/0005 169 NR/L2/RSE/0100 169 NR/L2/RSE/0100 169 NR/L2/RSE/0100 118 NR/L2/RVE/0131 118 NR/L2/RVE/0131 118 NR/L2/RVE/0132 118 NR/L2/RVE/0133 119 NR/L2/RVE/0135 119 NR/L2/RVE/0136 119 NR/L2/RVE/0136 119 NR/L2/RVE/0137 119 NR/L2/RVE/0137 119 NR/L2/RVE/0138 119 NR/L2/RVE/0139 119 NR/L2/RVE/0130 119 NR/L2/RVE/0131 136 NR/L2/SIG/10016 136 NR/L2/SIG/10028 137 NR/L2/SIG/10028 137 NR/L2/SIG/10028 137	NR/L2/SIGELP/27419 152 NR/L2/SIGELP/27421 152 NR/L2/SIGELP/27422 152 NR/L2/SIGELP/27423 152 NR/L2/SIGELP/277423 152 NR/L2/SIGELP/277501 152 NR/L2/SIGELP/27725 152 NR/L2/SIGELP/30007 152 NR/L2/SIGELP/50000 152 NR/L2/TEL/013 172 NR/L2/TEL/00013 172 NR/L2/TEL/30002 172 NR/L2/TEL/30002 172 NR/L2/TEL/30003 172 NR/L2/TEL/30025 172 NR/L2/TEL/30025 172 NR/L2/TEL/30034 173 NR/L2/TEL/30034 173 NR/L2/TEL/30036 173 NR/L2/TEL/30066 173 NR/L2/TEL/30066 173 NR/L2/TEL/30069 173 NR/L2/TEL/30070 173 NR/L2/TEL/30075 173 NR/L2/TEL/30080 173 NR/L2/TEL/30080 173 NR/L2/TEL/30080 173 NR/L2/TEL/30084 174 NR/L2/TEL/30085 174 NR/L2/TEL/30086 174	NR/L2/TRK/061
NR/L2/RMVP/0003 116 NR/L2/RMVP/0090 117 NR/L2/RMVP/0131 117 NR/L2/RMVP/0139 117 NR/L2/RMVP/0140 117 NR/L2/RMVP/0140 117 NR/L2/RMVP/0142 117 NR/L2/RMVP/0172 117 NR/L2/RMVP/0200 117 NR/L2/RMVP/1332 118 NR/L2/RMVP/1332 118 NR/L2/RMVP/27718 118 NR/L2/RMVP/27718 118 NR/L2/RMVP/27701 118 NR/L2/RSE/0005 169 NR/L2/RSE/0005 169 NR/L2/RSE/000 169 NR/L2/RSE/000 169 NR/L2/RSE/000 169 NR/L2/RSE/000 169 NR/L2/RSE/000 119 NR/L2/RSE/001 169 NR/L2/RSE/000 119 NR/L2/RSE/001 169 NR/L2/RSE/000 119 NR/L2/RSE/001 119 NR/L2/RSE/0013 118 NR/L2/RVE/0132 118 NR/L2/RVE/0133 119 NR/L2/RVE/0134 119 NR/L2/RVE/0135 119 NR/L2/RVE/0136 119 NR/L2/RVE/0136 119 NR/L2/RVE/0137 119 NR/L2/RVE/0130 119 NR/L2/RVE/0130 119 NR/L2/RVE/0131 119 NR/L2/RVE/0131 119 NR/L2/RVE/0136 119 NR/L2/RVE/0137 119 NR/L2/RVE/0130 119 NR/L2/SIG/10016 136 NR/L2/SIG/10028 137 NR/L2/SIG/10047 137	NR/L2/SIGELP/27419 152 NR/L2/SIGELP/27421 152 NR/L2/SIGELP/27422 152 NR/L2/SIGELP/27423 152 NR/L2/SIGELP/27423 152 NR/L2/SIGELP/277501 152 NR/L2/SIGELP/27725 152 NR/L2/SIGELP/30007 152 NR/L2/SIGELP/50000 152 NR/L2/TEL/013 172 NR/L2/TEL/0013 172 NR/L2/TEL/30002 172 NR/L2/TEL/30002 172 NR/L2/TEL/30022 172 NR/L2/TEL/30025 172 NR/L2/TEL/30025 172 NR/L2/TEL/30028 172 NR/L2/TEL/30033 172 NR/L2/TEL/30066 173 NR/L2/TEL/30066 173 NR/L2/TEL/30066 173 NR/L2/TEL/30069 173 NR/L2/TEL/30070 173 NR/L2/TEL/30075 173 NR/L2/TEL/30075 173 NR/L2/TEL/30075 173 NR/L2/TEL/30070 173 NR/L2/TEL/30070 173 NR/L2/TEL/30075 173 NR/L2/TEL/30075 173 NR/L2/TEL/30075 173 NR/L2/TEL/30075 173 NR/L2/TEL/30078 173 NR/L2/TEL/30078 173 NR/L2/TEL/30078 173 NR/L2/TEL/30078 173 NR/L2/TEL/30080 173 NR/L2/TEL/30080 173 NR/L2/TEL/30086 174 NR/L2/TEL/30086 174 NR/L2/TEL/30086 174 NR/L2/TEL/30087 174	NR/L2/TRK/061 191 NR/L2/TRK/070 191 NR/L2/TRK/0132 191 NR/L2/TRK/1019 191 NR/L2/TRK/1019 191 NR/L2/TRK/1024 192 NR/L2/TRK/2102/BRIEFING 192 NR/L2/TRK/2102 192 NR/L2/TRK/3011 192 NR/L2/TRK/3038 192 NR/L2/TRK/3038 192 NR/L2/TRK/3203 193 NR/L2/TRK/3201 192 NR/L2/TRK/3203 193 NR/L2/TRK/4040 193 NR/L2/TRK/4040 193 NR/L2/TRK/4040 193 NR/L2/TRK/4060 193 NR/L2/TRK/4000 193 NR/L2/TRK/4000 193 NR/L2/TRK/4000 193 NR/L2/TRK/4000 193 NR/L2/TRK/6001 193 NR/L2/TRK/6001 193 NR/L2/TRK/6001 193 NR/L2/TRK/6000 194 NR/L2/XNG/300 102 NR/L3/AIF/005 24 NR/L3/AIF/005 24 NR/L3/GIV/006 31 NR/L3/GIV/006 31 NR/L3/GIV/006 32 NR/L3/GIV/00012 32 NR/L3/GIV/00012 32
NR/L2/RMVP/0003 116 NR/L2/RMVP/0090 117 NR/L2/RMVP/0131 117 NR/L2/RMVP/0139 117 NR/L2/RMVP/0140 117 NR/L2/RMVP/0140 117 NR/L2/RMVP/0142 117 NR/L2/RMVP/0172 117 NR/L2/RMVP/0200 117 NR/L2/RMVP/1332 118 NR/L2/RMVP/1332 118 NR/L2/RMVP/27178 118 NR/L2/RMVP/27170 118 NR/L2/RSE/0005 169 NR/L2/RSE/0005 169 NR/L2/RSE/000 169 NR/L2/RSE/000 169 NR/L2/RSE/000 169 NR/L2/RSE/000 169 NR/L2/RSE/000 169 NR/L2/RSE/000 119 NR/L2/RSE/0001 169 NR/L2/RSE/0001 169 NR/L2/RSE/0001 169 NR/L2/RSE/0001 169 NR/L2/RSE/0001 169 NR/L2/RSE/0001 169 NR/L2/RSE/0013 169 NR/L2/RVE/0130 118 NR/L2/RVE/0130 118 NR/L2/RVE/0132 118 NR/L2/RVE/0133 119 NR/L2/RVE/0135 119 NR/L2/RVE/0135 119 NR/L2/RVE/0136 119 NR/L2/RVE/0136 119 NR/L2/RVE/0137 119 NR/L2/RVE/0130 119 NR/L2/RVE/0130 119 NR/L2/RVE/0131 119 NR/L2/RVE/0131 119 NR/L2/RVE/0136 119 NR/L2/RVE/0137 119 NR/L2/RVE/0130 119 NR/L2/SIG/10016 136 NR/L2/SIG/10017 137 NR/L2/SIG/10017 137 NR/L2/SIG/100158 137	NR/L2/SIGELP/27419 152 NR/L2/SIGELP/27421 152 NR/L2/SIGELP/27422 152 NR/L2/SIGELP/27423 152 NR/L2/SIGELP/27423 152 NR/L2/SIGELP/277501 152 NR/L2/SIGELP/27725 152 NR/L2/SIGELP/30007 152 NR/L2/SIGELP/50000 152 NR/L2/TEL/013 172 NR/L2/TEL/30013 172 NR/L2/TEL/30002 172 NR/L2/TEL/30002 172 NR/L2/TEL/30025 172 NR/L2/TEL/30025 172 NR/L2/TEL/30025 172 NR/L2/TEL/30033 172 NR/L2/TEL/30066 173 NR/L2/TEL/30066 173 NR/L2/TEL/30066 173 NR/L2/TEL/30069 173 NR/L2/TEL/30070 173 NR/L2/TEL/30080 174 NR/L2/TEL/30080 174 NR/L2/TEL/30086 174 NR/L2/TEL/30086 174 NR/L2/TEL/30087 174 NR/L2/TEL/30087 174 NR/L2/TEL/30094 174 NR/L2/TEL/30094 174 NR/L2/TEL/30095 174	NR/L2/TRK/061 191 NR/L2/TRK/070 191 NR/L2/TRK/0132 191 NR/L2/TRK/019 191 NR/L2/TRK/1019 191 NR/L2/TRK/1054 191 NR/L2/TRK/2102/BRIEFING 192 NR/L2/TRK/2102 192 NR/L2/TRK/3010 192 NR/L2/TRK/3011 192 NR/L2/TRK/3038 192 NR/L2/TRK/3038 192 NR/L2/TRK/3030 193 NR/L2/TRK/300 193 NR/L2/TRK/300 193 NR/L2/TRK/4040 193 NR/L2/TRK/4040 193 NR/L2/TRK/4040 193 NR/L2/TRK/400 193 NR/L2/TRK/6001 193 NR/L2/TRK/6001 193 NR/L2/TRK/900 194 NR/L2/TRK/900 194 NR/L2/TRK/9016 194 NR/L2/TRK/9020 194 NR/L2/TRK/9020 194 NR/L2/TRK/9030 102 NR/L2/XNG/300 102 NR/L2/XNG/300 102 NR/L2/XNG/300 102 NR/L2/XNG/300 102 NR/L2/XNG/310 102 NR/L3/AIF/003 24 NR/L3/AIF/005 24 NR/L3/AIF/005 24 NR/L3/GIV/006 31 NR/L3/CIV/006 31 NR/L3/CIV/006 32 NR/L3/CIV/006 32 NR/L3/CIV/00012 32 NR/L3/CIV/0023 32
NR/L2/RMVP/0003 116 NR/L2/RMVP/0090 117 NR/L2/RMVP/0131 117 NR/L2/RMVP/0139 117 NR/L2/RMVP/0140 117 NR/L2/RMVP/0140 117 NR/L2/RMVP/0142 117 NR/L2/RMVP/0172 117 NR/L2/RMVP/0200 117 NR/L2/RMVP/1332 118 NR/L2/RMVP/1332 118 NR/L2/RMVP/27718 118 NR/L2/RMVP/27718 118 NR/L2/RMVP/27701 118 NR/L2/RSE/0005 169 NR/L2/RSE/0005 169 NR/L2/RSE/000 169 NR/L2/RSE/000 169 NR/L2/RSE/000 169 NR/L2/RSE/000 169 NR/L2/RSE/000 119 NR/L2/RSE/001 169 NR/L2/RSE/000 119 NR/L2/RSE/001 169 NR/L2/RSE/000 119 NR/L2/RSE/001 119 NR/L2/RSE/0013 118 NR/L2/RVE/0132 118 NR/L2/RVE/0133 119 NR/L2/RVE/0134 119 NR/L2/RVE/0135 119 NR/L2/RVE/0136 119 NR/L2/RVE/0136 119 NR/L2/RVE/0137 119 NR/L2/RVE/0130 119 NR/L2/RVE/0130 119 NR/L2/RVE/0131 119 NR/L2/RVE/0131 119 NR/L2/RVE/0136 119 NR/L2/RVE/0137 119 NR/L2/RVE/0130 119 NR/L2/SIG/10016 136 NR/L2/SIG/10028 137 NR/L2/SIG/10047 137	NR/L2/SIGELP/27419 152 NR/L2/SIGELP/27421 152 NR/L2/SIGELP/27422 152 NR/L2/SIGELP/27423 152 NR/L2/SIGELP/27423 152 NR/L2/SIGELP/277501 152 NR/L2/SIGELP/27725 152 NR/L2/SIGELP/30007 152 NR/L2/SIGELP/50000 152 NR/L2/TEL/013 172 NR/L2/TEL/0013 172 NR/L2/TEL/30002 172 NR/L2/TEL/30002 172 NR/L2/TEL/30022 172 NR/L2/TEL/30025 172 NR/L2/TEL/30025 172 NR/L2/TEL/30028 172 NR/L2/TEL/30033 172 NR/L2/TEL/30066 173 NR/L2/TEL/30066 173 NR/L2/TEL/30066 173 NR/L2/TEL/30069 173 NR/L2/TEL/30070 173 NR/L2/TEL/30075 173 NR/L2/TEL/30075 173 NR/L2/TEL/30075 173 NR/L2/TEL/30070 173 NR/L2/TEL/30070 173 NR/L2/TEL/30075 173 NR/L2/TEL/30075 173 NR/L2/TEL/30075 173 NR/L2/TEL/30075 173 NR/L2/TEL/30078 173 NR/L2/TEL/30078 173 NR/L2/TEL/30078 173 NR/L2/TEL/30078 173 NR/L2/TEL/30080 173 NR/L2/TEL/30080 173 NR/L2/TEL/30086 174 NR/L2/TEL/30086 174 NR/L2/TEL/30086 174 NR/L2/TEL/30087 174	NR/L2/TRK/061 191 NR/L2/TRK/070 191 NR/L2/TRK/0132 191 NR/L2/TRK/1019 191 NR/L2/TRK/1019 191 NR/L2/TRK/1024 192 NR/L2/TRK/2102/BRIEFING 192 NR/L2/TRK/2102 192 NR/L2/TRK/3011 192 NR/L2/TRK/3038 192 NR/L2/TRK/3038 192 NR/L2/TRK/3203 193 NR/L2/TRK/3201 192 NR/L2/TRK/3203 193 NR/L2/TRK/4040 193 NR/L2/TRK/4040 193 NR/L2/TRK/4040 193 NR/L2/TRK/4060 193 NR/L2/TRK/4000 193 NR/L2/TRK/4000 193 NR/L2/TRK/4000 193 NR/L2/TRK/4000 193 NR/L2/TRK/6001 193 NR/L2/TRK/6001 193 NR/L2/TRK/6001 193 NR/L2/TRK/6000 194 NR/L2/XNG/300 102 NR/L3/AIF/005 24 NR/L3/AIF/005 24 NR/L3/GIV/006 31 NR/L3/GIV/006 31 NR/L3/GIV/006 32 NR/L3/GIV/00012 32 NR/L3/GIV/00012 32
NR/L2/RMVP/0003 116 NR/L2/RMVP/0090 117 NR/L2/RMVP/0131 117 NR/L2/RMVP/0139 117 NR/L2/RMVP/0140 117 NR/L2/RMVP/0140 117 NR/L2/RMVP/0142 117 NR/L2/RMVP/0172 117 NR/L2/RMVP/0200 117 NR/L2/RMVP/1332 118 NR/L2/RMVP/1332 118 NR/L2/RMVP/27178 118 NR/L2/RMVP/27170 118 NR/L2/RSE/0005 169 NR/L2/RSE/0005 169 NR/L2/RSE/000 169 NR/L2/RSE/000 169 NR/L2/RSE/000 169 NR/L2/RSE/000 169 NR/L2/RSE/000 169 NR/L2/RSE/000 119 NR/L2/RSE/0001 169 NR/L2/RSE/0001 169 NR/L2/RSE/0001 169 NR/L2/RSE/0001 169 NR/L2/RSE/0001 169 NR/L2/RSE/0001 169 NR/L2/RSE/0013 169 NR/L2/RVE/0130 118 NR/L2/RVE/0130 118 NR/L2/RVE/0132 118 NR/L2/RVE/0133 119 NR/L2/RVE/0135 119 NR/L2/RVE/0135 119 NR/L2/RVE/0136 119 NR/L2/RVE/0136 119 NR/L2/RVE/0137 119 NR/L2/RVE/0130 119 NR/L2/RVE/0130 119 NR/L2/RVE/0131 119 NR/L2/RVE/0131 119 NR/L2/RVE/0136 119 NR/L2/RVE/0137 119 NR/L2/RVE/0130 119 NR/L2/SIG/10016 136 NR/L2/SIG/10017 137 NR/L2/SIG/10017 137 NR/L2/SIG/100158 137	NR/L2/SIGELP/27419 152 NR/L2/SIGELP/27421 152 NR/L2/SIGELP/27422 152 NR/L2/SIGELP/27423 152 NR/L2/SIGELP/27423 152 NR/L2/SIGELP/277501 152 NR/L2/SIGELP/27725 152 NR/L2/SIGELP/30007 152 NR/L2/SIGELP/50000 152 NR/L2/TEL/013 172 NR/L2/TEL/30013 172 NR/L2/TEL/30002 172 NR/L2/TEL/30002 172 NR/L2/TEL/30025 172 NR/L2/TEL/30025 172 NR/L2/TEL/30025 172 NR/L2/TEL/30033 172 NR/L2/TEL/30066 173 NR/L2/TEL/30066 173 NR/L2/TEL/30066 173 NR/L2/TEL/30069 173 NR/L2/TEL/30070 173 NR/L2/TEL/30080 174 NR/L2/TEL/30080 174 NR/L2/TEL/30086 174 NR/L2/TEL/30086 174 NR/L2/TEL/30087 174 NR/L2/TEL/30087 174 NR/L2/TEL/30094 174 NR/L2/TEL/30094 174 NR/L2/TEL/30095 174	NR/L2/TRK/061 191 NR/L2/TRK/070 191 NR/L2/TRK/0132 191 NR/L2/TRK/019 191 NR/L2/TRK/1019 191 NR/L2/TRK/1054 191 NR/L2/TRK/2102/BRIEFING 192 NR/L2/TRK/2102 192 NR/L2/TRK/3010 192 NR/L2/TRK/3011 192 NR/L2/TRK/3038 192 NR/L2/TRK/3038 192 NR/L2/TRK/3030 193 NR/L2/TRK/300 193 NR/L2/TRK/300 193 NR/L2/TRK/4040 193 NR/L2/TRK/4040 193 NR/L2/TRK/4040 193 NR/L2/TRK/400 193 NR/L2/TRK/6001 193 NR/L2/TRK/6001 193 NR/L2/TRK/900 194 NR/L2/TRK/900 194 NR/L2/TRK/9016 194 NR/L2/TRK/9020 194 NR/L2/TRK/9020 194 NR/L2/TRK/9030 102 NR/L2/XNG/300 102 NR/L2/XNG/300 102 NR/L2/XNG/300 102 NR/L2/XNG/300 102 NR/L2/XNG/310 102 NR/L3/AIF/003 24 NR/L3/AIF/005 24 NR/L3/AIF/005 24 NR/L3/GIV/006 31 NR/L3/CIV/006 31 NR/L3/CIV/006 32 NR/L3/CIV/006 32 NR/L3/CIV/00012 32 NR/L3/CIV/0023 32
NR/L2/RMVP/0003 116 NR/L2/RMVP/0090 117 NR/L2/RMVP/0131 117 NR/L2/RMVP/0139 117 NR/L2/RMVP/0140 117 NR/L2/RMVP/0142 117 NR/L2/RMVP/0172 117 NR/L2/RMVP/0172 117 NR/L2/RMVP/0200 117 NR/L2/RMVP/1332 118 NR/L2/RMVP/27178 118 NR/L2/RMVP/27178 118 NR/L2/RSE/0005 169 NR/L2/RSE/0005 169 NR/L2/RSE/0001 118 NR/L2/RVE/0130 119 NR/L2/RVE/0130 119 NR/L2/RVE/0130 119 NR/L2/RVE/0130 119 NR/L2/RVE/0136 119 NR/L2/RVE/0136 119 NR/L2/RVE/0136 119 NR/L2/RVE/0137 119 NR/L2/RVE/0136 119 NR/L2/RVE/0137 119 NR/L2/RVE/0130 119 NR/L2/RVE/0130 136 NR/L2/SIG/10016 136 NR/L2/SIG/10017 137 NR/L2/SIG/10017 137 NR/L2/SIG/10158 137 NR/L2/SIG/10158 137 NR/L2/SIG/10160 137 NR/L2/SIG/10160 137 NR/L2/SIG/10173 137	NR/L2/SIGELP/27419 152 NR/L2/SIGELP/27421 152 NR/L2/SIGELP/27422 152 NR/L2/SIGELP/27423 152 NR/L2/SIGELP/27423 152 NR/L2/SIGELP/277501 152 NR/L2/SIGELP/27725 152 NR/L2/SIGELP/30007 152 NR/L2/SIGELP/50000 152 NR/L2/TEL/013 172 NR/L2/TEL/30013 172 NR/L2/TEL/30002 172 NR/L2/TEL/30002 172 NR/L2/TEL/30002 172 NR/L2/TEL/30025 172 NR/L2/TEL/30028 172 NR/L2/TEL/30038 172 NR/L2/TEL/30034 173 NR/L2/TEL/30034 173 NR/L2/TEL/30066 173 NR/L2/TEL/30066 173 NR/L2/TEL/30069 173 NR/L2/TEL/30069 173 NR/L2/TEL/30070 173 NR/L2/TEL/30084 174 NR/L2/TEL/30084 174 NR/L2/TEL/30085 174 NR/L2/TEL/30095 174 NR/L2/TEL/30097 174 NR/L2/TEL/30099 174	NR/L2/TRK/061 191 NR/L2/TRK/070 191 NR/L2/TRK/0132 191 NR/L2/TRK/0132 191 NR/L2/TRK/1019 191 NR/L2/TRK/1054 191 NR/L2/TRK/2102/BRIEFING 192 NR/L2/TRK/2500 192 NR/L2/TRK/3011 192 NR/L2/TRK/3038 192 NR/L2/TRK/3038 192 NR/L2/TRK/3030 192 NR/L2/TRK/300 192 NR/L2/TRK/300 192 NR/L2/TRK/300 192 NR/L2/TRK/3201 192 NR/L2/TRK/3201 193 NR/L2/TRK/4040 193 NR/L2/TRK/4000 193 NR/L2/TRK/4000 193 NR/L2/TRK/4000 193 NR/L2/TRK/6001 193 NR/L2/TRK/6001 193 NR/L2/TRK/6001 193 NR/L2/TRK/6001 193 NR/L2/TRK/6000 193 NR/L2/TRK/6000 193 NR/L2/TRK/9000 193 NR/L2/TRK/9016 194 NR/L2/TRK/9016 194 NR/L2/TRK/9010 102 NR/L2/XNG/300 102 NR/L2/XNG/300 102 NR/L2/XNG/3000 102 NR/L3/AIF/0005 24 NR/L3/AIF/0005 24 NR/L3/AIF/0006 31 NR/L3/CIV/006 31 NR/L3/CIV/006 32 NR/L3/CIV/00012 32 NR/L3/CIV/00012 32 NR/L3/CIV/0020 32 NR/L3/CIV/023 32 NR/L3/CIV/023 32 NR/L3/CIV/028 32
NR/L2/RMVP/0003 116 NR/L2/RMVP/0090 117 NR/L2/RMVP/0131 117 NR/L2/RMVP/0139 117 NR/L2/RMVP/0140 117 NR/L2/RMVP/0142 117 NR/L2/RMVP/0172 117 NR/L2/RMVP/0172 117 NR/L2/RMVP/0200 117 NR/L2/RMVP/1332 118 NR/L2/RMVP/27178 118 NR/L2/RMVP/27178 118 NR/L2/RSE/0005 169 NR/L2/RSE/0005 169 NR/L2/RSE/0005 169 NR/L2/RSE/0005 169 NR/L2/RSE/010 169 NR/L2/RSE/010 169 NR/L2/RSE/010 119 NR/L2/RVE/0133 118 NR/L2/RVE/0132 118 NR/L2/RVE/0132 118 NR/L2/RVE/0133 119 NR/L2/RVE/0134 119 NR/L2/RVE/0135 119 NR/L2/RVE/0136 119 NR/L2/RVE/0137 119 NR/L2/RVE/0137 119 NR/L2/RVE/0138 119 NR/L2/RVE/0139 119 NR/L2/RVE/0130 119 NR/L2/RVE/0130 119 NR/L2/RVE/0131 119 NR/L2/RVE/0131 119 NR/L2/RVE/0130 119 NR/L2/RVE/0130 119 NR/L2/RVE/0130 119 NR/L2/RVE/0130 119 NR/L2/RVE/0130 119 NR/L2/RVE/0131 119 NR/L2/RVE/0130 119 NR/L2/RVE/0130 119 NR/L2/RVE/0130 136 NR/L2/SIG/10016 136 NR/L2/SIG/10017 136 NR/L2/SIG/10028 137 NR/L2/SIG/100158 137 NR/L2/SIG/10157 137 NR/L2/SIG/101101 137 NR/L2/SIG/101173 137 NR/L2/SIG/101173 137 NR/L2/SIG/101101 137	NR/L2/SIGELP/27419 152 NR/L2/SIGELP/27421 152 NR/L2/SIGELP/27422 152 NR/L2/SIGELP/27423 152 NR/L2/SIGELP/27423 152 NR/L2/SIGELP/27725 152 NR/L2/SIGELP/27725 152 NR/L2/SIGELP/30007 152 NR/L2/SIGELP/50000 152 NR/L2/SIGELP/50000 152 NR/L2/TEL/013 172 NR/L2/TEL/30013 172 NR/L2/TEL/30002 172 NR/L2/TEL/30002 172 NR/L2/TEL/30002 172 NR/L2/TEL/30025 172 NR/L2/TEL/30028 172 NR/L2/TEL/30038 172 NR/L2/TEL/30036 173 NR/L2/TEL/30034 173 NR/L2/TEL/30066 173 NR/L2/TEL/30066 173 NR/L2/TEL/30069 173 NR/L2/TEL/30069 173 NR/L2/TEL/30070 173 NR/L2/TEL/30080 174 NR/L2/TEL/30086 174 NR/L2/TEL/30086 174 NR/L2/TEL/30086 174 NR/L2/TEL/30087 174 NR/L2/TEL/30097 174 NR/L2/TEL/30099 174 NR/L2/TEL/30098 174 NR/L2/TEL/30099 174 NR/L2/TEL/30099 174 NR/L2/TEL/30098 174	NR/L2/TRK/061 191 NR/L2/TRK/070 191 NR/L2/TRK/0132 191 NR/L2/TRK/1019 191 NR/L2/TRK/1054 191 NR/L2/TRK/21054 192 NR/L2/TRK/2102 192 NR/L2/TRK/2500 192 NR/L2/TRK/3011 192 NR/L2/TRK/3038 192 NR/L2/TRK/3038 192 NR/L2/TRK/300 192 NR/L2/TRK/300 192 NR/L2/TRK/300 193 NR/L2/TRK/300 193 NR/L2/TRK/300 193 NR/L2/TRK/300 193 NR/L2/TRK/300 193 NR/L2/TRK/300 193 NR/L2/TRK/4040 193 NR/L2/TRK/4040 193 NR/L2/TRK/400 193 NR/L2/TRK/6001 193 NR/L2/TRK/6001 193 NR/L2/TRK/6001 193 NR/L2/TRK/900 193 NR/L2/TRK/9016 194 NR/L2/TRK/9016 194 NR/L2/TRK/9020 194 NR/L2/XNG/300 102 NR/L3/AIF/003 24 NR/L3/AIF/005 24 NR/L3/AIF/005 32 NR/L3/CIV/006 31 NR/L3/CIV/006 31 NR/L3/CIV/006 32 NR/L3/CIV/020 32
NR/L2/RMVP/0003 116 NR/L2/RMVP/0090 117 NR/L2/RMVP/0131 117 NR/L2/RMVP/0139 117 NR/L2/RMVP/0140 117 NR/L2/RMVP/0140 117 NR/L2/RMVP/0142 117 NR/L2/RMVP/0172 117 NR/L2/RMVP/0200 117 NR/L2/RMVP/1332 118 NR/L2/RMVP/1332 118 NR/L2/RMVP/27718 118 NR/L2/RMVP/27718 118 NR/L2/RMVP/27701 118 NR/L2/RSE/0005 169 NR/L2/RSE/0005 169 NR/L2/RSE/000 169 NR/L2/RSE/000 169 NR/L2/RSE/000 169 NR/L2/RSE/100 169 NR/L2/RSE/30041 169 NR/L2/RSE/30041 169 NR/L2/RSE/30041 195 NR/L2/RVE/0132 118 NR/L2/RVE/0132 118 NR/L2/RVE/0132 119 NR/L2/RVE/0134 119 NR/L2/RVE/0135 119 NR/L2/RVE/0136 119 NR/L2/RVE/0136 119 NR/L2/RVE/0137 119 NR/L2/RVE/0136 119 NR/L2/RVE/0136 119 NR/L2/RVE/0137 119 NR/L2/RVE/0136 119 NR/L2/RVE/0136 119 NR/L2/RVE/0136 119 NR/L2/RVE/0137 119 NR/L2/RVE/0136 119 NR/L2/RVE/0136 119 NR/L2/RVE/0137 136 NR/L2/SIG/10016 136 NR/L2/SIG/10017 137 NR/L2/SIG/10028 137 NR/L2/SIG/10058 137 NR/L2/SIG/10158 137 NR/L2/SIG/10157 137 NR/L2/SIG/10160 137 NR/L2/SIG/10173 137 NR/L2/SIG/10173 137 NR/L2/SIG/10173 137 NR/L2/SIG/101101 137 NR/L2/SIG/101107 137	NR/L2/SIGELP/27419 152 NR/L2/SIGELP/27421 152 NR/L2/SIGELP/27422 152 NR/L2/SIGELP/27423 152 NR/L2/SIGELP/27423 152 NR/L2/SIGELP/277501 152 NR/L2/SIGELP/27725 152 NR/L2/SIGELP/30007 152 NR/L2/SIGELP/50000 152 NR/L2/TEL/013 172 NR/L2/TEL/0013 172 NR/L2/TEL/30002 172 NR/L2/TEL/30002 172 NR/L2/TEL/30025 172 NR/L2/TEL/30025 172 NR/L2/TEL/30025 172 NR/L2/TEL/30033 172 NR/L2/TEL/30066 173 NR/L2/TEL/30066 173 NR/L2/TEL/30066 173 NR/L2/TEL/30069 173 NR/L2/TEL/30070 173 NR/L2/TEL/30070 173 NR/L2/TEL/30075 173 NR/L2/TEL/30075 173 NR/L2/TEL/30075 173 NR/L2/TEL/30070 173 NR/L2/TEL/30075 173 NR/L2/TEL/30075 173 NR/L2/TEL/30075 173 NR/L2/TEL/30075 173 NR/L2/TEL/30078 173 NR/L2/TEL/30078 173 NR/L2/TEL/30078 173 NR/L2/TEL/30080 173 NR/L2/TEL/30080 173 NR/L2/TEL/30080 173 NR/L2/TEL/30086 174 NR/L2/TEL/30086 174 NR/L2/TEL/30087 174 NR/L2/TEL/30087 174 NR/L2/TEL/30099 175	NR/L2/TRK/061 191 NR/L2/TRK/070 191 NR/L2/TRK/0132 191 NR/L2/TRK/1019 191 NR/L2/TRK/1019 191 NR/L2/TRK/1024 192 NR/L2/TRK/2102/BRIEFING 192 NR/L2/TRK/2500 192 NR/L2/TRK/3011 192 NR/L2/TRK/3011 192 NR/L2/TRK/300 192 NR/L2/TRK/300 192 NR/L2/TRK/300 192 NR/L2/TRK/300 193 NR/L2/TRK/300 193 NR/L2/TRK/300 193 NR/L2/TRK/4040 193 NR/L2/TRK/4040 193 NR/L2/TRK/4040 193 NR/L2/TRK/400 193 NR/L2/TRK/6001 193 NR/L2/TRK/6001 193 NR/L2/TRK/6001 193 NR/L2/TRK/600 193 NR/L2/TRK/600 193 NR/L2/TRK/6000 193 NR/L2/TRK/6000 194 NR/L2/TRK/6000 194 NR/L2/TRK/6000 194 NR/L2/TRK/6000 194 NR/L2/TRK/6000 102 NR/L2/XNG/300 102 NR/L2/XNG/300 102 NR/L2/XNG/300 102 NR/L2/XNG/300 102 NR/L3/AIF/005 24 NR/L3/GIV/006 31 NR/L3/GIV/006 31 NR/L3/GIV/006 32 NR/L3/GIV/020 32 NR/L3/GIV/030 32 NR/L3/GIV/030 32 NR/L3/GIV/037 32
NR/L2/RMVP/00003 1116 NR/L2/RMVP/0090 1117 NR/L2/RMVP/0131 1117 NR/L2/RMVP/0139 1117 NR/L2/RMVP/0140 1117 NR/L2/RMVP/0140 1117 NR/L2/RMVP/0142 1117 NR/L2/RMVP/0172 1117 NR/L2/RMVP/0200 1117 NR/L2/RMVP/032 118 NR/L2/RMVP/1332 118 NR/L2/RMVP/1332 118 NR/L2/RMVP/27178 118 NR/L2/RMVP/27170 118 NR/L2/RSE/0005 169 NR/L2/RSE/0005 169 NR/L2/RSE/070 169 NR/L2/RSE/100 169 NR/L2/RSE/30041 169 NR/L2/RSE/30041 169 NR/L2/RSE/30041 195 NR/L2/RVE/0132 118 NR/L2/RVE/0132 118 NR/L2/RVE/0132 119 NR/L2/RVE/0135 119 NR/L2/RVE/0135 119 NR/L2/RVE/0136 119 NR/L2/RVE/0136 119 NR/L2/RVE/0137 119 NR/L2/RVE/0130 119 NR/L2/RVE/0130 119 NR/L2/RVE/0131 119 NR/L2/RVE/0131 119 NR/L2/RVE/0131 119 NR/L2/RVE/0136 119 NR/L2/RVE/0137 119 NR/L2/RVE/0136 119 NR/L2/RVE/0136 119 NR/L2/RVE/0137 136 NR/L2/SIG/10016 136 NR/L2/SIG/10017 136 NR/L2/SIG/10017 137 NR/L2/SIG/10158 137 NR/L2/SIG/10158 137 NR/L2/SIG/10160 137 NR/L2/SIG/10173 137 NR/L2/SIG/10173 137 NR/L2/SIG/10170 137 NR/L2/SIG/10170 137 NR/L2/SIG/101100 137 NR/L2/SIG/101100 137 NR/L2/SIG/111107 137 NR/L2/SIG/111107 137 NR/L2/SIG/111107 137 NR/L2/SIG/111107 137 NR/L2/SIG/111107 137 NR/L2/SIG/111100 137	NR/L2/SIGELP/27419 152 NR/L2/SIGELP/27421 152 NR/L2/SIGELP/27422 152 NR/L2/SIGELP/27423 152 NR/L2/SIGELP/27423 152 NR/L2/SIGELP/277501 152 NR/L2/SIGELP/27725 152 NR/L2/SIGELP/30007 152 NR/L2/SIGELP/50000 152 NR/L2/TEL/013 172 NR/L2/TEL/30002 172 NR/L2/TEL/30002 172 NR/L2/TEL/30022 172 NR/L2/TEL/30025 172 NR/L2/TEL/30025 172 NR/L2/TEL/30026 172 NR/L2/TEL/30066 173 NR/L2/TEL/30066 173 NR/L2/TEL/30066 173 NR/L2/TEL/30069 173 NR/L2/TEL/30070 173 NR/L2/TEL/30075 173 NR/L2/TEL/30070 174 NR/L2/TEL/30080 174 NR/L2/TEL/30080 174 NR/L2/TEL/30086 174 NR/L2/TEL/30086 174 NR/L2/TEL/30099 175 NR/L2/TEL/300109 175 NR/L2/TEL/300100 175	NR/L2/TRK/061 191 NR/L2/TRK/070 191 NR/L2/TRK/0132 191 NR/L2/TRK/1019 191 NR/L2/TRK/1019 191 NR/L2/TRK/1024 192 NR/L2/TRK/2102/BRIEFING 192 NR/L2/TRK/2500 192 NR/L2/TRK/3011 192 NR/L2/TRK/3011 192 NR/L2/TRK/3038 192 NR/L2/TRK/3020 192 NR/L2/TRK/300 192 NR/L2/TRK/300 193 NR/L2/TRK/300 193 NR/L2/TRK/300 193 NR/L2/TRK/300 193 NR/L2/TRK/4040 193 NR/L2/TRK/4040 193 NR/L2/TRK/4060 193 NR/L2/TRK/4060 193 NR/L2/TRK/400 193 NR/L2/TRK/6001 193 NR/L2/TRK/6001 194 NR/L2/TRK/6000 194 NR/L2/TRK/6000 194 NR/L2/TRK/9020 194 NR/L2/TRK/9020 194 NR/L2/TRK/9030 102 NR/L2/XNG/300 102 NR/L2/XNG/300 102 NR/L2/XNG/300 102 NR/L3/AIF/003 24 NR/L3/AIF/005 24 NR/L3/GIV/006 31 NR/L3/CIV/006 31 NR/L3/CIV/006 32 NR/L3/CIV/006 32 NR/L3/CIV/006 32 NR/L3/CIV/0024 32 NR/L3/CIV/023 32 NR/L3/CIV/024 32 NR/L3/CIV/028 32 NR/L3/CIV/028 32 NR/L3/CIV/030 32 NR/L3/CIV/030 32 NR/L3/CIV/030 332 NR/L3/CIV/030 332 NR/L3/CIV/024 332 NR/L3/CIV/024 332 NR/L3/CIV/027 332 NR/L3/CIV/028 332 NR/L3/CIV/030 332 NR/L3/CIV/030 332 NR/L3/CIV/030 332 NR/L3/CIV/030 332 NR/L3/CIV/030 332 NR/L3/CIV/038 332 NR/L3/CIV/038 332
NR/L2/RMVP/0003 116 NR/L2/RMVP/0090 117 NR/L2/RMVP/0131 117 NR/L2/RMVP/0139 117 NR/L2/RMVP/0140 117 NR/L2/RMVP/0140 117 NR/L2/RMVP/0142 117 NR/L2/RMVP/0172 117 NR/L2/RMVP/0200 117 NR/L2/RMVP/1332 118 NR/L2/RMVP/1332 118 NR/L2/RMVP/27718 118 NR/L2/RMVP/27718 118 NR/L2/RMVP/27701 118 NR/L2/RSE/0005 169 NR/L2/RSE/0005 169 NR/L2/RSE/000 169 NR/L2/RSE/000 169 NR/L2/RSE/000 169 NR/L2/RSE/100 169 NR/L2/RSE/30041 169 NR/L2/RSE/30041 169 NR/L2/RSE/30041 195 NR/L2/RVE/0132 118 NR/L2/RVE/0132 118 NR/L2/RVE/0132 119 NR/L2/RVE/0134 119 NR/L2/RVE/0135 119 NR/L2/RVE/0136 119 NR/L2/RVE/0136 119 NR/L2/RVE/0137 119 NR/L2/RVE/0136 119 NR/L2/RVE/0136 119 NR/L2/RVE/0137 119 NR/L2/RVE/0136 119 NR/L2/RVE/0136 119 NR/L2/RVE/0136 119 NR/L2/RVE/0137 119 NR/L2/RVE/0136 119 NR/L2/RVE/0136 119 NR/L2/RVE/0137 136 NR/L2/SIG/10016 136 NR/L2/SIG/10017 137 NR/L2/SIG/10028 137 NR/L2/SIG/10058 137 NR/L2/SIG/10158 137 NR/L2/SIG/10157 137 NR/L2/SIG/10160 137 NR/L2/SIG/10173 137 NR/L2/SIG/10173 137 NR/L2/SIG/10173 137 NR/L2/SIG/101101 137 NR/L2/SIG/101107 137	NR/L2/SIGELP/27419 152 NR/L2/SIGELP/27421 152 NR/L2/SIGELP/27422 152 NR/L2/SIGELP/27423 152 NR/L2/SIGELP/27423 152 NR/L2/SIGELP/277501 152 NR/L2/SIGELP/27725 152 NR/L2/SIGELP/30007 152 NR/L2/SIGELP/50000 152 NR/L2/TEL/013 172 NR/L2/TEL/0013 172 NR/L2/TEL/30002 172 NR/L2/TEL/30002 172 NR/L2/TEL/30025 172 NR/L2/TEL/30025 172 NR/L2/TEL/30025 172 NR/L2/TEL/30033 172 NR/L2/TEL/30066 173 NR/L2/TEL/30066 173 NR/L2/TEL/30066 173 NR/L2/TEL/30069 173 NR/L2/TEL/30070 173 NR/L2/TEL/30070 173 NR/L2/TEL/30075 173 NR/L2/TEL/30075 173 NR/L2/TEL/30075 173 NR/L2/TEL/30070 173 NR/L2/TEL/30075 173 NR/L2/TEL/30075 173 NR/L2/TEL/30075 173 NR/L2/TEL/30075 173 NR/L2/TEL/30078 173 NR/L2/TEL/30078 173 NR/L2/TEL/30078 173 NR/L2/TEL/30080 173 NR/L2/TEL/30080 173 NR/L2/TEL/30080 173 NR/L2/TEL/30086 174 NR/L2/TEL/30086 174 NR/L2/TEL/30087 174 NR/L2/TEL/30087 174 NR/L2/TEL/30099 175	NR/L2/TRK/061 191 NR/L2/TRK/070 191 NR/L2/TRK/0132 191 NR/L2/TRK/1019 191 NR/L2/TRK/1019 191 NR/L2/TRK/1024 192 NR/L2/TRK/2102/BRIEFING 192 NR/L2/TRK/2500 192 NR/L2/TRK/3011 192 NR/L2/TRK/3011 192 NR/L2/TRK/300 192 NR/L2/TRK/300 192 NR/L2/TRK/300 192 NR/L2/TRK/300 193 NR/L2/TRK/300 193 NR/L2/TRK/300 193 NR/L2/TRK/4040 193 NR/L2/TRK/4040 193 NR/L2/TRK/4040 193 NR/L2/TRK/400 193 NR/L2/TRK/6001 193 NR/L2/TRK/6001 193 NR/L2/TRK/6001 193 NR/L2/TRK/600 193 NR/L2/TRK/600 193 NR/L2/TRK/6000 193 NR/L2/TRK/6000 194 NR/L2/TRK/6000 194 NR/L2/TRK/6000 194 NR/L2/TRK/6000 194 NR/L2/TRK/6000 102 NR/L2/XNG/300 102 NR/L2/XNG/300 102 NR/L2/XNG/300 102 NR/L2/XNG/300 102 NR/L3/AIF/005 24 NR/L3/GIV/006 31 NR/L3/GIV/006 31 NR/L3/GIV/006 32 NR/L3/GIV/020 32 NR/L3/GIV/030 32 NR/L3/GIV/030 32 NR/L3/GIV/037 32

NR/L3/CIV/04033	NR/L3/INI/P3M/130	NR/L3/RMVP/0201119
NR/L3/CIV/04133	NR/L3/INI/P3M/131	NR/L3/RMVP/1006
NR/L3/CIV/06533	NR/L3/INI/P3M/132	NR/L3/RMVP/40028
NR/L3/CIV/07133	NR/L3/INI/P3M/133	NR/L3/RMVP/40031
NR/L3/CIV/07633	NR/L3/INI/P3M/134	NR/L3/RMVP/40035
NR/L3/CIV/142	NR/L3/INI/P3M/135	NR/L3/SCO/306
NR/L3/CIV/151	NR/L3/INI/TK0027	NR/L3/SCO/308
NR/L3/CIV/151/F010	NR/L3/INI/TK0040	NR/L3/SCO/311
NR/L3/CIV/16034	NR/L3/INV/3001	NR/L3/SCO/313
NR/L3/CIV/162	NR/L3/MTC/EN0099	NR/L3/SCO/314
NR/L3/CIV/16434	NR/L3/MTC/EN010581	NR/L3/SCO/320
NR/L3/CIV/17034	NR/L3/MTC/EN0225	NR/L3/SIG/10046153
NR/L3/CIV/17634	NR/L3/MTC/EP0036	NR/L3/SIG/10064
NR/L3/CIV/185	NR/L3/MTC/EP003782	NR/L3/SIG/10661
NR/L3/CIV/18734	NR/L3/MTC/EP0038	NR/L3/SIG/10663153
NR/L3/CIV/19034	NR/L3/MTC/EP003982	NR/L3/SIG/10665153
NR/L3/CIV/194	NR/L3/MTC/EP014082	NR/L3/SIG/11231153
NR/L3/CIV/197	NR/L3/MTC/EP0141	NR/L3/SIG/11303
NR/L3/CIV/30035	NR/L3/MTC/EP014382	NR/L3/SIG/11761
NR/L3/CTM/131	NR/L3/MTC/EP0152	NR/L3/SIG/11767156
NR/L3/CTM/301	NR/L3/MTC/EP018482	NR/L3/SIG/19102156
NR/L3/CTM/302	NR/L3/MTC/EP018583	NR/L3/SIG/19272156
NR/L3/CTM/303	NR/L3/MTC/EP0187	NR/L3/SIG/19808
NR/L3/CTM/304	NR/L3/MTC/EP018983	NR/L3/SIG/19810
NR/L3/CTM/305	NR/L3/MTC/EP0196	NR/L3/SIG/20047156
	NR/L3/MTC/EP023283	NR/L3/SIG/30011
NR/L3/CTM/306		
NR/L3/CTM/307	NR/L3/MTC/II0219	NR/L3/SIG/30051157
NR/L3/ELP/0011059	NR/L3/MTC/MG0020	NR/L3/SIG/30071
NR/L3/ELP/3091	NR/L3/MTC/MG0021	NR/L3/SIG/30082
NR/L3/ELP/2106759	NR/L3/MTC/MG0043	NR/L3/SIG/31655
NR/L3/ELP/22001	NR/L3/MTC/MG0063	NR/L3/SIGELP/27420
NR/L3/ELP/25000	NR/L3/MTC/MG0082	NR/L3/SIGELP/27425
NR/L3/ELP/2705160	NR/L3/MTC/MG0164	NR/L3/SIGELP/27427
NR/L3/ELP/27052	NR/L3/MTC/MG0173	NR/L3/SIGELP/50001
NR/L3/ELP/27077	NR/L3/MTC/MG0176	NR/L3/SIGELP/50002
NR/L3/ELP/2711561	NR/L3/MTC/MG0180	NR/L3/SIGELP/50003
		NR/L3/SIG/MG0110
NR/L3/ELP/27122	NR/L3/MTC/MG0183	
NR/L3/ELP/27134	NR/L3/MTC/MG0194	NR/L3/SIG/SG0053
NR/L3/ELP/27135	NR/L3/MTC/MG0197	NR/L3/SIG/SG0054
NR/L3/ELP/27140	NR/L3/MTC/MG0210	NR/L3/SIG/SG0057
NR/L3/ELP/2721861	NR/L3/MTC/MG0213	NR/L3/SIG/SG0058
NR/L3/ELP/27232	NR/L3/MTC/MG0214	NR/L3/SIG/SG0065
NR/L3/ELP/2723761	NR/L3/MTC/MG0217	NR/L3/SIG/SG0079
NR/L3/ELP/2724062	NR/L3/MTC/MG0221	NR/L3/SIG/SG0093
NR/L3/ELP/27241	NR/L3/MTC/MG0224	NR/L3/SIG/SG0108
NR/L3/ELP/27250	NR/L3/MTC/MG0229	NR/L3/SIG/SG0111
NR/L3/ELP/27404	NR/L3/MTC/MG0230	NR/L3/SIG/SG0138
	NR/L3/MTC/MG0231	NR/L3/SIG/SG0139
NR/L3/ELP/27406		
NR/L3/ELP/2998768	NR/L3/MTC/PL006786	NR/L3/SIG/SG0154
NR/L3/ENV/044	NR/L3/MTC/PL009586	NR/L3/SIG/SG0155
NR/L3/ENV/305	NR/L3/MTC/PL0151	NR/L3/SIG/SG0162
NR/L3/FIR/101	NR/L3/MTC/PL015986	NR/L3/SIG/SG0163
NR/L3/FIR/102	NR/L3/MTC/PL0160	NR/L3/SIG/SG0166
NR/L3/FIR/103	NR/L3/MTC/PL021186	NR/L3/TEL/0022
NR/L3/FIR/105	NR/L3/MTC/PL021586	NR/L3/TEL/0023179
NR/L3/FIR/106	NR/L3/MTC/RCS0216	NR/L3/TEL/0092179
NR/L3/FIR/107	NR/L3/MTC/SE008992	NR/L3/TEL/30005
NR/L3/FIR/108	NR/L3/MTC/SE009092	NR/L3/TEL/30071179
NR/L3/FIR/109	NR/L3/MTC/SE0090	NR/L3/TEL/30074
NR/L3/INF/02204	NR/L3/MTC/SE011592	NR/L3/TEL/30076
NR/L3/INF/02221	NR/L3/MTC/SE011692	NR/L3/TEL/30077180
NR/L3/INF/02222	NR/L3/MTC/SE012092	NR/L3/TEL/30081180
NR/L3/INF/02224	NR/L3/MTC/SE0195	NR/L3/TEL/30082
NR/L3/INF/02225	NR/L3/MTC/SE020693	NR/L3/TEL/30088
NR/L3/INF/02226	NR/L3/MTC/SE0207	NR/L3/TEL/30090180
NR/L3/INF/02231	NR/L3/MTC/SE021293	NR/L3/TEL/30105180
NR/L3/INF/02236	NR/L3/MTC/SE022093	NR/L3/TEL/30106180
NR/L3/INF/02245	NR/L3/MTC/SG0019	NR/L3/TEL/30108
NR/L3/INI/CI002998	NR/L3/WTC/3G001993	
		NR/L3/TFL/30123 181
	NR/L3/MTC/TE006693	NR/L3/TEL/30123
NR/L3/INI/CP0036	NR/L3/MTC/TE006693 NR/L3/NDS/006	NR/L3/TEL/30133181
NR/L3/INI/CP0036	NR/L3/MTC/TE0066 .93 NR/L3/NDS/006 .105 NR/L3/NDS/305 .105	NR/L3/TEL/30133
NR/L3/INI/CP0036 .98 NR/L3/INI/CP0063 .98 NR/L3/INI/CP0064 .98	NR/L3/MTC/TE0066 .93 NR/L3/NDS/006 .105 NR/L3/NDS/305 .105 NR/L3/NDS/306 .105	NR/L3/TEL/30133 .181 NR/L3/TEL/30162 .181 NR/L3/TEL/30170 .181
NR/L3/INI/CP0036	NR/L3/MTC/TE0066 .93 NR/L3/NDS/006 .105 NR/L3/NDS/305 .105	NR/L3/TEL/30133
NR/L3/INI/CP0036 .98 NR/L3/INI/CP0063 .98 NR/L3/INI/CP0064 .98	NR/L3/MTC/TE0066 .93 NR/L3/NDS/006 .105 NR/L3/NDS/305 .105 NR/L3/NDS/306 .105	NR/L3/TEL/30133 .181 NR/L3/TEL/30162 .181 NR/L3/TEL/30170 .181
NR/L3/INI/CP0036 .98 NR/L3/INI/CP0063 .98 NR/L3/INI/CP0064 .98 NR/L3/INI/CP0074 .98 NR/L3/INI/CP0077 .98	NR/L3/MTC/TE0066 .93 NR/L3/NDS/006 .105 NR/L3/NDS/305 .105 NR/L3/NDS/306 .105 NR/L3/OHS/019-IP .129 NR/L3/OHS/0046 .129	NR/L3/TEL/30133 181 NR/L3/TEL/30162 181 NR/L3/TEL/30170 181 NR/L3/TEL/30175 181 NR/L3/TEL/30181 181
NR/L3/INI/CP0036 98 NR/L3/INI/CP0063 98 NR/L3/INI/CP0064 98 NR/L3/INI/CP0074 98 NR/L3/INI/CP0077 98 NR/L3/INI/CP0074 98 NR/L3/INI/CP0075 98 NR/L3/INI/CP0076 98	NR/L3/MTC/TE0066 .93 NR/L3/NDS/006 .105 NR/L3/NDS/305 .105 NR/L3/NDS/306 .105 NR/L3/OHS/019-IP .129 NR/L3/OHS/0046 .129 NR/L3/OHS/00125 .129	NR/L3/TEL/30133 181 NR/L3/TEL/30162 181 NR/L3/TEL/30170 181 NR/L3/TEL/30175 181 NR/L3/TEL/30181 181 NR/L3/TEL/31103 181
NR/L3/INI/CP0036 98 NR/L3/INI/CP0063 98 NR/L3/INI/CP0064 98 NR/L3/INI/CP0074 98 NR/L3/INI/CP0077 98 NR/L3/INI/CP0079 98 NR/L3/INI/CP0079 98 NR/L3/INI/P3M/120 98	NR/L3/MTC/TE0066 .93 NR/L3/NDS/006 .105 NR/L3/NDS/305 .105 NR/L3/NDS/306 .105 NR/L3/OHS/019-IP .129 NR/L3/OHS/0046 .129 NR/L3/OHS/00125 .129 NR/L3/OHS/MTC/0150 .129	NR/L3/TEL/30133 181 NR/L3/TEL/30162 181 NR/L3/TEL/30170 181 NR/L3/TEL/30175 181 NR/L3/TEL/30181 181 NR/L3/TEL/31103 181 NR/L3/TEL/31104 182
NR/L3/INI/CP0036 98 NR/L3/INI/CP0063 98 NR/L3/INI/CP0064 98 NR/L3/INI/CP0074 98 NR/L3/INI/CP0077 98 NR/L3/INI/P3M/106 98 NR/L3/INI/P3M/120 98 NR/L3/INI/P3M/121 99	NR/L3/MTC/TE0066 .93 NR/L3/NDS/006 .105 NR/L3/NDS/305 .105 NR/L3/NDS/306 .105 NR/L3/OHS/019-IP .129 NR/L3/OHS/0046 .129 NR/L3/OHS/00125 .129 NR/L3/OHS/MTC/0150 .129 NR/L3/OHS/NDS/301 .129	NR/L3/TEL/30133 181 NR/L3/TEL/30162 181 NR/L3/TEL/30170 181 NR/L3/TEL/30175 181 NR/L3/TEL/30181 181 NR/L3/TEL/31103 181 NR/L3/TEL/31104 182 NR/L3/TEL/33000 182
NR/L3/INI/CP0036 98 NR/L3/INI/CP0063 98 NR/L3/INI/CP0064 98 NR/L3/INI/CP0074 98 NR/L3/INI/CP0077 98 NR/L3/INI/P3M/106 98 NR/L3/INI/P3M/120 98 NR/L3/INI/P3M/121 99 NR/L3/INI/P3M/122 99	NR/L3/MTC/TE0066 .93 NR/L3/NDS/006 .105 NR/L3/NDS/305 .105 NR/L3/NDS/306 .105 NR/L3/OHS/019-IP .129 NR/L3/OHS/0046 .129 NR/L3/OHS/00125 .129 NR/L3/OHS/MTC/0150 .129 NR/L3/OHS/NDS/301 .129 NR/L3/OPS/002 .113	NR/L3/TEL/30133 181 NR/L3/TEL/30162 181 NR/L3/TEL/30170 181 NR/L3/TEL/30175 181 NR/L3/TEL/30181 181 NR/L3/TEL/31103 181 NR/L3/TEL/31104 182 NR/L3/TEL/33000 182 NR/L3/TEL/33001 182 NR/L3/TEL/33001 182
NR/L3/INI/CP0036 98 NR/L3/INI/CP0063 98 NR/L3/INI/CP0064 98 NR/L3/INI/CP0074 98 NR/L3/INI/CP0077 98 NR/L3/INI/P3M/106 98 NR/L3/INI/P3M/120 98 NR/L3/INI/P3M/121 99	NR/L3/MTC/TE0066 .93 NR/L3/NDS/006 .105 NR/L3/NDS/305 .105 NR/L3/NDS/306 .105 NR/L3/OHS/019-IP .129 NR/L3/OHS/0046 .129 NR/L3/OHS/00125 .129 NR/L3/OHS/MTC/0150 .129 NR/L3/OHS/NDS/301 .129	NR/L3/TEL/30133 181 NR/L3/TEL/30162 181 NR/L3/TEL/30170 181 NR/L3/TEL/30175 181 NR/L3/TEL/30181 181 NR/L3/TEL/31103 181 NR/L3/TEL/31104 182 NR/L3/TEL/33000 182
NR/L3/INI/CP0036 98 NR/L3/INI/CP0063 98 NR/L3/INI/CP0064 98 NR/L3/INI/CP0074 98 NR/L3/INI/CP0077 98 NR/L3/INI/P3M/106 98 NR/L3/INI/P3M/120 98 NR/L3/INI/P3M/121 99 NR/L3/INI/P3M/122 99	NR/L3/MTC/TE0066 .93 NR/L3/NDS/006 .105 NR/L3/NDS/305 .105 NR/L3/NDS/306 .105 NR/L3/OHS/019-IP .129 NR/L3/OHS/0046 .129 NR/L3/OHS/00125 .129 NR/L3/OHS/MTC/0150 .129 NR/L3/OHS/NDS/301 .129 NR/L3/OPS/002 .113	NR/L3/TEL/30133 181 NR/L3/TEL/30162 181 NR/L3/TEL/30170 181 NR/L3/TEL/30175 181 NR/L3/TEL/30181 181 NR/L3/TEL/31103 181 NR/L3/TEL/31104 182 NR/L3/TEL/33000 182 NR/L3/TEL/33001 182 NR/L3/TEL/33001 182
NR/L3/INI/CP0036 98 NR/L3/INI/CP0063 98 NR/L3/INI/CP0064 98 NR/L3/INI/CP0074 98 NR/L3/INI/CP0077 98 NR/L3/INI/CP0077 98 NR/L3/INI/P3M/106 98 NR/L3/INI/P3M/120 98 NR/L3/INI/P3M/121 99 NR/L3/INI/P3M/122 99 NR/L3/INI/P3M/123 99 NR/L3/INI/P3M/124 99	NR/L3/MTC/TE0066 .93 NR/L3/NDS/006 .105 NR/L3/NDS/305 .105 NR/L3/NDS/306 .105 NR/L3/OHS/019-IP .129 NR/L3/OHS/0046 .129 NR/L3/OHS/00125 .129 NR/L3/OHS/MTC/0150 .129 NR/L3/OHS/NDS/301 .129 NR/L3/OPS/002 .113 NR/L3/OPS/009 .113 NR/L3/OPS/021 .113	NR/L3/TEL/30133 181 NR/L3/TEL/30162 181 NR/L3/TEL/30170 181 NR/L3/TEL/30175 181 NR/L3/TEL/30181 181 NR/L3/TEL/31103 181 NR/L3/TEL/31104 182 NR/L3/TEL/33000 182 NR/L3/TEL/33001 182 NR/L3/TEL/30047 182 NR/L3/TEL/40047 182 NR/L3/TRK/002 194
NR/L3/INI/CP0036 98 NR/L3/INI/CP0063 98 NR/L3/INI/CP0064 98 NR/L3/INI/CP0074 98 NR/L3/INI/CP0077 98 NR/L3/INI/CP0077 98 NR/L3/INI/P3M/106 98 NR/L3/INI/P3M/120 98 NR/L3/INI/P3M/121 99 NR/L3/INI/P3M/122 99 NR/L3/INI/P3M/123 99 NR/L3/INI/P3M/123 99 NR/L3/INI/P3M/124 99 NR/L3/INI/P3M/125 99	NR/L3/MTC/TE0066 .93 NR/L3/NDS/006 .105 NR/L3/NDS/305 .105 NR/L3/NDS/306 .105 NR/L3/OHS/019-IP .129 NR/L3/OHS/00125 .129 NR/L3/OHS/MTC/0150 .129 NR/L3/OHS/MDS/301 .129 NR/L3/OPS/002 .113 NR/L3/OPS/009 .113 NR/L3/OPS/021 .113 NR/L3/OPS/045 .113	NR/L3/TEL/30133 181 NR/L3/TEL/30162 181 NR/L3/TEL/30170 181 NR/L3/TEL/30175 181 NR/L3/TEL/30181 181 NR/L3/TEL/31103 181 NR/L3/TEL/31104 182 NR/L3/TEL/33000 182 NR/L3/TEL/33001 182 NR/L3/TEL/40047 182 NR/L3/TRK/002 194 NR/L3/TRK/003 196
NR/L3/INI/CP0036 98 NR/L3/INI/CP0063 98 NR/L3/INI/CP0064 98 NR/L3/INI/CP0074 98 NR/L3/INI/CP0077 98 NR/L3/INI/CP0077 98 NR/L3/INI/CP0077 98 NR/L3/INI/P3M/120 98 NR/L3/INI/P3M/121 99 NR/L3/INI/P3M/121 99 NR/L3/INI/P3M/123 99 NR/L3/INI/P3M/123 99 NR/L3/INI/P3M/124 99 NR/L3/INI/P3M/125 99 NR/L3/INI/P3M/125 99 NR/L3/INI/P3M/125 99 NR/L3/INI/P3M/125 99 NR/L3/INI/P3M/126 99	NR/L3/MTC/TE0066 .93 NR/L3/NDS/006 .105 NR/L3/NDS/305 .105 NR/L3/NDS/306 .105 NR/L3/OHS/019-IP .129 NR/L3/OHS/0019-IP .129 NR/L3/OHS/00125 .129 NR/L3/OHS/MTC/0150 .129 NR/L3/OHS/NDS/301 .129 NR/L3/OPS/002 .113 NR/L3/OPS/009 .113 NR/L3/OPS/021 .113 NR/L3/OPS/045 .113 NR/L3/OPS/084 .115	NR/L3/TEL/30133 181 NR/L3/TEL/30162 181 NR/L3/TEL/30170 181 NR/L3/TEL/30175 181 NR/L3/TEL/30181 181 NR/L3/TEL/31103 181 NR/L3/TEL/31104 182 NR/L3/TEL/33000 182 NR/L3/TEL/33001 182 NR/L3/TEL/40047 182 NR/L3/TEL/40047 182 NR/L3/TRK/002 194 NR/L3/TRK/003 196 NR/L3/TRK/0030 198
NR/L3/INI/CP0036 98 NR/L3/INI/CP0063 98 NR/L3/INI/CP0064 98 NR/L3/INI/CP0074 98 NR/L3/INI/CP0077 98 NR/L3/INI/P3M/106 98 NR/L3/INI/P3M/120 98 NR/L3/INI/P3M/121 99 NR/L3/INI/P3M/122 99 NR/L3/INI/P3M/123 99 NR/L3/INI/P3M/124 99 NR/L3/INI/P3M/125 99 NR/L3/INI/P3M/126 99 NR/L3/INI/P3M/127 99	NR/L3/MTC/TE0066	NR/L3/TEL/30133 181 NR/L3/TEL/30162 181 NR/L3/TEL/30170 181 NR/L3/TEL/30175 181 NR/L3/TEL/30181 181 NR/L3/TEL/31103 181 NR/L3/TEL/31104 182 NR/L3/TEL/33000 182 NR/L3/TEL/33001 182 NR/L3/TEL/40047 182 NR/L3/TEL/40047 182 NR/L3/TRK/002 194 NR/L3/TRK/003 196 NR/L3/TRK/0055 198
NR/L3/INI/CP0036 98 NR/L3/INI/CP0063 98 NR/L3/INI/CP0064 98 NR/L3/INI/CP0074 98 NR/L3/INI/CP0077 98 NR/L3/INI/CP0077 98 NR/L3/INI/CP0077 98 NR/L3/INI/P3M/120 98 NR/L3/INI/P3M/121 99 NR/L3/INI/P3M/121 99 NR/L3/INI/P3M/123 99 NR/L3/INI/P3M/123 99 NR/L3/INI/P3M/124 99 NR/L3/INI/P3M/125 99 NR/L3/INI/P3M/125 99 NR/L3/INI/P3M/125 99 NR/L3/INI/P3M/125 99 NR/L3/INI/P3M/126 99	NR/L3/MTC/TE0066	NR/L3/TEL/30133 181 NR/L3/TEL/30162 181 NR/L3/TEL/30170 181 NR/L3/TEL/30175 181 NR/L3/TEL/30181 181 NR/L3/TEL/31103 181 NR/L3/TEL/31104 182 NR/L3/TEL/33000 182 NR/L3/TEL/33001 182 NR/L3/TEL/40047 182 NR/L3/TEL/40047 182 NR/L3/TRK/002 194 NR/L3/TRK/003 196 NR/L3/TRK/0030 198
NR/L3/INI/CP0036 98 NR/L3/INI/CP0063 98 NR/L3/INI/CP0064 98 NR/L3/INI/CP0074 98 NR/L3/INI/CP0077 98 NR/L3/INI/P3M/106 98 NR/L3/INI/P3M/120 98 NR/L3/INI/P3M/121 99 NR/L3/INI/P3M/122 99 NR/L3/INI/P3M/123 99 NR/L3/INI/P3M/124 99 NR/L3/INI/P3M/125 99 NR/L3/INI/P3M/126 99 NR/L3/INI/P3M/127 99	NR/L3/MTC/TE0066	NR/L3/TEL/30133 181 NR/L3/TEL/30162 181 NR/L3/TEL/30170 181 NR/L3/TEL/30175 181 NR/L3/TEL/30181 181 NR/L3/TEL/31103 181 NR/L3/TEL/31104 182 NR/L3/TEL/33000 182 NR/L3/TEL/33001 182 NR/L3/TEL/40047 182 NR/L3/TEL/40047 182 NR/L3/TRK/002 194 NR/L3/TRK/003 196 NR/L3/TRK/0055 198

NR/L3/TRK/1012	NR/SIN/162	NR/SP/TEL/50016
NR/L3/TRK/1013	NR/SIN/163	NR/SP/TRK/0133185
NR/L3/TRK/1014	NR/SIN/165	NR/SP/TRK/1110
NR/L3/TRK/1015	NR/SIN/166	NR/SP/TRK/8011
NR/L3/TRK/1016	NR/SIN/167	NR/SP/TRK/9003185
		NR/WI/ELP/27096
NR/L3/TRK/1017	NR/SIN/169	
NR/L3/TRK/1018	NR/SIN/170103	NR/WI/ELP/27114
NR/L3/TRK/1101	NR/SIN/173	NR/WI/ELP/27116
NR/L3/TRK/1102	NR/SIN/180	NR/WI/ELP/27127
NR/L3/TRK/2049	NR/SIN/181	NR/WI/ELP/27171
NR/L3/TRK/2070	NR/SIN/183	NR/WI/ELP/27173
NR/L3/TRK/02201	NR/SIN/184	NR/WI/ELP/27231
NR/L3/TRK/3001	NR/SIN/184	NR/WI/SIG/00111
NR/L3/TRK/3011	NR/SIN/185	NR/WI/TEL/30102183
	NR/SIN/165	
NR/L3/TRK/3012		NR/WI/TEL/30103
NR/L3/TRK/3013	NR/SIN/187	NR/WI/TEL/30104
NR/L3/TRK/3122	NR/SIN/188	NR/WI/TRK/03401
NR/L3/TRK/3201	NR/SIN/191	NR/WI/TRK/03404
NR/L3/TRK/3202	NR/SP/CTM/01139	RT/CE/C/015
NR/L3/TRK/3220	NR/SP/CTM/01639	RT/CE/P/018
NR/L3/TRK/3230	NR/SP/CTM/01739	RT/CE/P/027
NR/L3/TRK/3240	NR/SP/CTM/03239	RT/CE/P/044
NR/L3/TRK/3241	NR/SPEC/1003	RT/CE/S/001
NR/L3/TRK/3242	NR/SP/ELP/21014	RT/CE/S/002
NR/L3/TRK/3250	NR/SP/ELP/21018	RT/CE/S/005
NR/L3/TRK/3260	NR/SP/ELP/21024	RT/CE/S/008
NR/L3/TRK/3261	NR/SP/ELP/21026	RT/CE/S/009185
NR/L3/TRK/3262	NR/SP/ELP/21028	RT/CE/S/010
NR/L3/TRK/3310	NR/SP/ELP/21030	RT/CE/S/013
NR/L3/TRK/3402	NR/SP/ELP/21032	RT/CE/S/014
NR/L3/TRK/3405	NR/SP/ELP/21033	RT/CE/S/016
NR/L3/TRK/3406	NR/SP/ELP/21041	RT/CE/S/019
NR/L3/TRK/3407	NR/SP/ELP/21046	RT/CE/S/021187
NR/L3/TRK/3415	NR/SP/ELP/21051	RT/CE/S/023188
NR/L3/TRK/3416	NR/SP/ELP/21060	RT/CE/S/024
NR/L3/TRK/3417	NR/SP/ELP/21066	RT/CE/S/025
NR/L3/TRK/3510	NR/SP/ELP/21073	RT/CE/S/026
NR/L3/TRK/3530	NR/SP/ELP/21081	RT/CE/S/027
NR/L3/TRK/3701	NR/SP/ELP/21082	RT/CE/S/028
NR/L3/TRK/4004	NR/SP/ELP/21085	RT/CE/S/033
NR/L3/TRK/4041	NR/SP/ELP/21104	RT/CE/S/034
NR/L3/TRK/6001	NR/SP/ELP/21106	RT/CE/S/037
NR/L3/TRK/6002	NR/SP/ELP/21107	RT/CE/S/042
NR/L3/TRK/7002	NR/SP/ELP/21112	RT/CE/S/043188
NR/L3/TRK/7004	NR/SP/ELP/21130	RT/CE/S/050
NR/L3/TRK/7005	NR/SP/ELP/27021	RT/CE/S/051
NR/L3/TRK/7006	NR/SP/ELP/27030	RT/CE/S/052
NR/PRC/MPI/CP0037	NR/SP/ELP/27044	RT/CE/S/056
NR/PRC/MPI/ST002996	NR/SP/ELP/27169	RT/CE/S/057
NR/PRC/MPI/TK002296	NR/SP/ELP/27175	RT/CE/S/063
NR/PS/ELP/00003	NR/SP/ELP/27176	RT/CE/S/064
NR/PS/ELP/00006	NR/SP/ELP/27183	RT/CE/S/069
NR/PS/ELP/00007	NR/SP/ELP/27192	RT/CE/S/077 187
		111/02/0/07
NR/PS/ELP/00008	NR/SP/ELP/27193	RT/CE/S/08025
NR/PS/ELP/00021	NR/SP/ELP/27195	RT/CE/S/082
NR/PS/ELP/00022	NR/SP/ELP/27202	RT/CE/S/08725
NR/PS/ELP/21072	NR/SP/ELP/27203	RT/CE/S/09125
NR/PS/ELP/21101	NR/SP/ELP/27205	RT/CE/S/130
NR/PS/ELP/27182	NR/SP/ELP/27210	RT/CE/S/131
NR/PS/ELP/27187	NR/SP/ELP/27217	
	NIN/OI /LLI /2/21/	RT/D/S/006
NR/PS/ELP/27188	NR/SP/ELP/27224	RT/E/C/11724162
NR/PS/ELP/2718851 NR/PS/ELP/2718951	NR/SP/ELP/27224	RT/E/C/11724
NR/PS/ELP/27188 .51 NR/PS/ELP/27189 .51 NR/PS/ELP/27196 .51	NR/SP/ELP/27224	RT/E/C/11724
NR/PS/ELP/27188 .51 NR/PS/ELP/27189 .51 NR/PS/ELP/27196 .51 NR/PS/ELP/27219 .51	NR/SP/ELP/27224 49 NR/SP/ELP/27242 49 NR/SP/ELP/27243 49 NR/SP/ELP/27300 49	RT/E/C/11724
NR/PS/ELP/27188 .51 NR/PS/ELP/27189 .51 NR/PS/ELP/27196 .51 NR/PS/ELP/27219 .51 NR/PS/ELP/27220 .51	NR/SP/ELP/27224 49 NR/SP/ELP/27242 49 NR/SP/ELP/27243 49 NR/SP/ELP/27300 49 NR/SP/ELP/40041 49	RT/E/C/11724
NR/PS/ELP/27188 51 NR/PS/ELP/27189 51 NR/PS/ELP/27196 51 NR/PS/ELP/27219 51 NR/PS/ELP/27220 51 NR/PS/ELP/27236 51	NR/SP/ELP/27224 49 NR/SP/ELP/27242 49 NR/SP/ELP/27243 49 NR/SP/ELP/27300 49 NR/SP/ELP/40041 49 NR/SP/ELP/40042 49	RT/E/C/11724 162 RT/E/C/11772 162 RT/E/C/11821 163 RT/E/C/17904 163 RT/E/C/19008 163 RT/E/C/19010 163
NR/PS/ELP/27188 .51 NR/PS/ELP/27189 .51 NR/PS/ELP/27196 .51 NR/PS/ELP/27219 .51 NR/PS/ELP/27220 .51 NR/PS/ELP/27236 .51 NR/PS/SIG/00018 .134	NR/SP/ELP/27224 49 NR/SP/ELP/27242 49 NR/SP/ELP/27243 49 NR/SP/ELP/27300 49 NR/SP/ELP/40041 49 NR/SP/ELP/40042 49 NR/SP/ERG/00005 75	RT/E/C/11724 162 RT/E/C/11772 162 RT/E/C/11821 163 RT/E/C/1904 163 RT/E/C/19010 163 RT/E/C/19010 163 RT/E/C/19014 163
NR/PS/ELP/27188 51 NR/PS/ELP/27189 51 NR/PS/ELP/27196 51 NR/PS/ELP/27219 51 NR/PS/ELP/27220 51 NR/PS/ELP/27236 51	NR/SP/ELP/27224 49 NR/SP/ELP/27242 49 NR/SP/ELP/27243 49 NR/SP/ELP/27300 49 NR/SP/ELP/40041 49 NR/SP/ELP/40042 49	RT/E/C/11724 162 RT/E/C/11772 162 RT/E/C/11821 163 RT/E/C/17904 163 RT/E/C/19008 163 RT/E/C/19010 163
NR/PS/ELP/27188 .51 NR/PS/ELP/27189 .51 NR/PS/ELP/27196 .51 NR/PS/ELP/27219 .51 NR/PS/ELP/27220 .51 NR/PS/ELP/27236 .51 NR/PS/SIG/00018 .134	NR/SP/ELP/27224 49 NR/SP/ELP/27242 49 NR/SP/ELP/27243 49 NR/SP/ELP/27300 49 NR/SP/ELP/40041 49 NR/SP/ELP/40042 49 NR/SP/ERG/00005 75	RT/E/C/11724 162 RT/E/C/11772 162 RT/E/C/11821 163 RT/E/C/1904 163 RT/E/C/19010 163 RT/E/C/19010 163 RT/E/C/19014 163
NR/PS/ELP/27188 .51 NR/PS/ELP/27189 .51 NR/PS/ELP/27196 .51 NR/PS/ELP/27219 .51 NR/PS/ELP/27220 .51 NR/PS/ELP/27236 .51 NR/PS/IG/00018 .134 NR/PS/SIG/19802 .134	NR/SP/ELP/27224 49 NR/SP/ELP/27242 49 NR/SP/ELP/27243 49 NR/SP/ELP/27300 49 NR/SP/ELP/40041 49 NR/SP/ELP/40042 49 NR/SP/ELP/400005 75 NR/SP/OHS/00114 125	RT/E/C/11724 162 RT/E/C/11772 162 RT/E/C/11821 163 RT/E/C/17904 163 RT/E/C/19008 163 RT/E/C/19010 163 RT/E/C/19014 163 RT/E/C/19015 163
NR/PS/ELP/27188 .51 NR/PS/ELP/27189 .51 NR/PS/ELP/27196 .51 NR/PS/ELP/27219 .51 NR/PS/ELP/27220 .51 NR/PS/ELP/27236 .51 NR/PS/SIG/00018 .134 NR/PS/SIG/19802 .134 NR/PS/TEL/00014 .170	NR/SP/ELP/27224 49 NR/SP/ELP/27242 49 NR/SP/ELP/27243 49 NR/SP/ELP/27300 49 NR/SP/ELP/40041 49 NR/SP/ELP/40042 49 NR/SP/ERG/00005 75 NR/SP/OHS/00114 125 NR/SP/OHS/00122 125	RT/E/C/11724 162 RT/E/C/11772 162 RT/E/C/11821 163 RT/E/C/17904 163 RT/E/C/19008 163 RT/E/C/19010 163 RT/E/C/19014 163 RT/E/C/19015 163 RT/E/C/19016 163
NR/PS/ELP/27188 .51 NR/PS/ELP/27189 .51 NR/PS/ELP/27196 .51 NR/PS/ELP/27219 .51 NR/PS/ELP/27220 .51 NR/PS/ELP/27236 .51 NR/PS/SIG/00018 .134 NR/PS/SIG/19802 .134 NR/PS/TEL/00014 .170 NR/PS/TEL/00015 .170	NR/SP/ELP/27224 49 NR/SP/ELP/27242 49 NR/SP/ELP/27243 49 NR/SP/ELP/27300 49 NR/SP/ELP/40041 49 NR/SP/ELP/40042 49 NR/SP/ERG/00005 75 NR/SP/OHS/00114 125 NR/SP/OHS/00122 125 NR/SP/OHS/5011 125	RT/E/C/11724 162 RT/E/C/11772 162 RT/E/C/11821 163 RT/E/C/17904 163 RT/E/C/19008 163 RT/E/C/19010 163 RT/E/C/19014 163 RT/E/C/19015 163 RT/E/C/19016 163 RT/E/C/19019 163
NR/PS/ELP/27188 51 NR/PS/ELP/27189 51 NR/PS/ELP/27196 51 NR/PS/ELP/27219 51 NR/PS/ELP/27220 51 NR/PS/ELP/27236 51 NR/PS/SIG/00018 134 NR/PS/SIG/19802 134 NR/PS/TEL/00014 170 NR/PS/TEL/00015 170 NR/PS/TEL/00025 170 NR/PS/TEL/00026 171	NR/SP/ELP/27224 49 NR/SP/ELP/27242 49 NR/SP/ELP/27243 49 NR/SP/ELP/27300 49 NR/SP/ELP/27300 49 NR/SP/ELP/40041 49 NR/SP/ELP/40042 49 NR/SP/ERG/00005 75 NR/SP/OHS/00114 125 NR/SP/OHS/00114 125 NR/SP/OHS/00122 125 NR/SP/OHS/501 125 NR/SP/OHS/501 130 NR/SP/SIG/02024 130	RT/E/C/11724 162 RT/E/C/11772 162 RT/E/C/11821 163 RT/E/C/1904 163 RT/E/C/19008 163 RT/E/C/19010 163 RT/E/C/19014 163 RT/E/C/19015 163 RT/E/C/19016 163 RT/E/C/19019 163 RT/E/C/19019 163 RT/E/C/19019 163 RT/E/C/19023 163 RT/E/C/19024 164
NR/PS/ELP/27188 51 NR/PS/ELP/27189 51 NR/PS/ELP/27196 51 NR/PS/ELP/27219 51 NR/PS/ELP/27220 51 NR/PS/ELP/27236 51 NR/PS/SIG/00018 134 NR/PS/IG/19802 134 NR/PS/TEL/00014 170 NR/PS/TEL/00015 170 NR/PS/TEL/00025 170 NR/PS/TEL/00026 171 NR/PS/TEL/00027 171	NR/SP/ELP/27224 49 NR/SP/ELP/27242 49 NR/SP/ELP/27243 49 NR/SP/ELP/27243 49 NR/SP/ELP/27300 49 NR/SP/ELP/40041 49 NR/SP/ELP/40042 49 NR/SP/ELP/40005 75 NR/SP/OHS/00114 125 NR/SP/OHS/00112 125 NR/SP/OHS/501 125 NR/SP/OHS/501 130 NR/SP/SIG/02024 130 NR/SP/SIG/10040 130	RT/E/C/11724 162 RT/E/C/11772 162 RT/E/C/11821 163 RT/E/C/1904 163 RT/E/C/1908 163 RT/E/C/19010 163 RT/E/C/19015 163 RT/E/C/19016 163 RT/E/C/19019 163 RT/E/C/19019 163 RT/E/C/19019 163 RT/E/C/19023 163 RT/E/C/19024 164 RT/E/C/19025 164
NR/PS/ELP/27188 .51 NR/PS/ELP/27189 .51 NR/PS/ELP/27196 .51 NR/PS/ELP/27219 .51 NR/PS/ELP/27220 .51 NR/PS/ELP/27236 .51 NR/PS/IG/00018 .134 NR/PS/IG/19802 .134 NR/PS/TEL/00014 .170 NR/PS/TEL/00025 .170 NR/PS/TEL/00026 .171 NR/PS/TEL/00027 .171 NR/PS/TEL/00028 .171	NR/SP/ELP/27224 49 NR/SP/ELP/27242 49 NR/SP/ELP/27243 49 NR/SP/ELP/27300 49 NR/SP/ELP/40041 49 NR/SP/ELP/40042 49 NR/SP/ERG/00005 75 NR/SP/OHS/00114 125 NR/SP/OHS/00122 125 NR/SP/SIG/02023 130 NR/SP/SIG/02024 130 NR/SP/SIG/11130 130	RT/E/C/11724 162 RT/E/C/11772 162 RT/E/C/11821 163 RT/E/C/17904 163 RT/E/C/19008 163 RT/E/C/19010 163 RT/E/C/19014 163 RT/E/C/19015 163 RT/E/C/19016 163 RT/E/C/19019 163 RT/E/C/19023 163 RT/E/C/19024 164 RT/E/C/19025 164 RT/E/C/19026 164
NR/PS/ELP/27188	NR/SP/ELP/27224 49 NR/SP/ELP/27242 49 NR/SP/ELP/27243 49 NR/SP/ELP/27300 49 NR/SP/ELP/27300 49 NR/SP/ELP/40041 49 NR/SP/ELP/40042 49 NR/SP/ERG/00005 75 NR/SP/OHS/00114 125 NR/SP/OHS/00114 125 NR/SP/OHS/00122 125 NR/SP/OHS/501 125 NR/SP/OHS/501 125 NR/SP/SIG/02023 130 NR/SP/SIG/10140 130 NR/SP/SIG/11130 130 NR/SP/SIG/11130 130 NR/SP/SIG/119253 130	RT/E/C/11724 162 RT/E/C/11772 162 RT/E/C/11821 163 RT/E/C/17904 163 RT/E/C/19008 163 RT/E/C/19010 163 RT/E/C/19010 163 RT/E/C/19015 163 RT/E/C/19016 163 RT/E/C/19019 163 RT/E/C/19023 163 RT/E/C/19024 164 RT/E/C/19026 164 RT/E/C/19026 164 RT/E/C/19026 164 RT/E/C/19030 164
NR/PS/ELP/27188	NR/SP/ELP/27224 49 NR/SP/ELP/27242 49 NR/SP/ELP/27243 49 NR/SP/ELP/27300 49 NR/SP/ELP/27300 49 NR/SP/ELP/40041 49 NR/SP/ELP/40042 49 NR/SP/ERG/00005 .75 NR/SP/OHS/00114 125 NR/SP/OHS/00112 125 NR/SP/OHS/501 125 NR/SP/SIG/02023 130 NR/SP/SIG/102024 130 NR/SP/SIG/1030 130 NR/SP/SIG/11130 130 NR/SP/SIG/11130 130 NR/SP/SIG/19253 130 NR/SP/SIG/19253 130 NR/SP/SIG/19812 130	RT/E/C/11724 162 RT/E/C/11772 162 RT/E/C/11821 163 RT/E/C/1904 163 RT/E/C/19008 163 RT/E/C/19010 163 RT/E/C/19014 163 RT/E/C/19015 163 RT/E/C/19016 163 RT/E/C/19016 163 RT/E/C/19015 163 RT/E/C/19021 163 RT/E/C/19023 163 RT/E/C/19024 164 RT/E/C/19025 164 RT/E/C/19026 164 RT/E/C/19020 164 RT/E/C/19030 164 RT/E/C/19030 164 RT/E/C/19032 164
NR/PS/ELP/27188	NR/SP/ELP/27224 49 NR/SP/ELP/27242 49 NR/SP/ELP/27243 49 NR/SP/ELP/27243 49 NR/SP/ELP/27300 49 NR/SP/ELP/47300 49 NR/SP/ELP/40041 49 NR/SP/ELP/40042 49 NR/SP/ERG/00005 75 NR/SP/OHS/00114 125 NR/SP/OHS/00114 125 NR/SP/OHS/00122 125 NR/SP/OHS/501 125 NR/SP/OHS/501 130 NR/SP/SIG/10040 130 NR/SP/SIG/10040 130 NR/SP/SIG/1130 130 NR/SP/SIG/19253 130 NR/SP/SIG/19253 130 NR/SP/SIG/19253 130 NR/SP/SIG/19812 130 NR/SP/SIG/50002 130	RT/E/C/11724 162 RT/E/C/11772 162 RT/E/C/11821 163 RT/E/C/1904 163 RT/E/C/1908 163 RT/E/C/19010 163 RT/E/C/19015 163 RT/E/C/19015 163 RT/E/C/19016 163 RT/E/C/19016 163 RT/E/C/19019 163 RT/E/C/19023 163 RT/E/C/19024 164 RT/E/C/19025 164 RT/E/C/19026 164 RT/E/C/19030 164 RT/E/C/19030 164 RT/E/C/19030 164 RT/E/C/19030 164 RT/E/C/19030 164 RT/E/C/19036 164
NR/PS/ELP/27188	NR/SP/ELP/27224 49 NR/SP/ELP/27242 49 NR/SP/ELP/27243 49 NR/SP/ELP/27243 49 NR/SP/ELP/27300 49 NR/SP/ELP/27300 49 NR/SP/ELP/40041 49 NR/SP/ELP/40042 49 NR/SP/ELP/40005 75 NR/SP/OHS/00114 125 NR/SP/OHS/00112 125 NR/SP/OHS/0012 125 NR/SP/OHS/501 125 NR/SP/SIG/02023 130 NR/SP/SIG/10040 130 NR/SP/SIG/1130 130 NR/SP/SIG/19253 130 NR/SP/SIG/19253 130 NR/SP/SIG/19812 130 NR/SP/SIG/50002 130 NR/SP/SIG/50002 130 NR/SP/SIG/50002 130 NR/SP/SIG/50002 130 NR/SP/SIG/50003 130	RT/E/C/11724 162 RT/E/C/11772 162 RT/E/C/11821 163 RT/E/C/11821 163 RT/E/C/1904 163 RT/E/C/19010 163 RT/E/C/19014 163 RT/E/C/19015 163 RT/E/C/19016 163 RT/E/C/19019 163 RT/E/C/19020 163 RT/E/C/19020 163 RT/E/C/19020 164 RT/E/C/19020 164 RT/E/C/19020 164 RT/E/C/19020 164 RT/E/C/19030 164
NR/PS/ELP/27188	NR/SP/ELP/27224 49 NR/SP/ELP/27242 49 NR/SP/ELP/27243 49 NR/SP/ELP/27243 49 NR/SP/ELP/27300 49 NR/SP/ELP/40041 49 NR/SP/ELP/40042 49 NR/SP/ELP/40005 75 NR/SP/OHS/00114 125 NR/SP/OHS/0012 125 NR/SP/OHS/0012 125 NR/SP/OHS/0012 125 NR/SP/SIG/02023 130 NR/SP/SIG/10040 130 NR/SP/SIG/10040 130 NR/SP/SIG/10040 130 NR/SP/SIG/19253 130 NR/SP/SIG/19812 130 NR/SP/SIG/50002 130 NR/SP/SIG/50003 130 NR/SP/SIG/50004 130	RT/E/C/11724 162 RT/E/C/11772 162 RT/E/C/11821 163 RT/E/C/11821 163 RT/E/C/1904 163 RT/E/C/19010 163 RT/E/C/19010 163 RT/E/C/19015 163 RT/E/C/19016 163 RT/E/C/19019 163 RT/E/C/19019 163 RT/E/C/19023 163 RT/E/C/19024 164 RT/E/C/19025 164 RT/E/C/19025 164 RT/E/C/19026 164 RT/E/C/19030 164 RT/E/C/19030 164 RT/E/C/19030 164 RT/E/C/19039 164 RT/E/C/19039 164 RT/E/C/19039 164 RT/E/C/19039 164
NR/PS/ELP/27188	NR/SP/ELP/27224 49 NR/SP/ELP/27242 49 NR/SP/ELP/27243 49 NR/SP/ELP/27300 49 NR/SP/ELP/27300 49 NR/SP/ELP/40041 49 NR/SP/ELP/40042 49 NR/SP/ELP/40005 75 NR/SP/OHS/00114 125 NR/SP/OHS/00122 125 NR/SP/OHS/501 125 NR/SP/SIG/02023 130 NR/SP/SIG/02024 130 NR/SP/SIG/10040 130 NR/SP/SIG/10040 130 NR/SP/SIG/19253 130 NR/SP/SIG/19253 130 NR/SP/SIG/19253 130 NR/SP/SIG/19253 130 NR/SP/SIG/19253 130 NR/SP/SIG/19253 130 NR/SP/SIG/19312 130 NR/SP/SIG/50002 130 NR/SP/SIG/50004 130 NR/SP/SIG/50004 130 NR/SP/SIG/50004 130 NR/SP/SIG/50006 131	RT/E/C/11724 162 RT/E/C/11772 162 RT/E/C/11821 163 RT/E/C/11821 163 RT/E/C/1904 163 RT/E/C/19008 163 RT/E/C/19010 163 RT/E/C/19015 163 RT/E/C/19016 163 RT/E/C/19019 163 RT/E/C/19023 163 RT/E/C/19023 163 RT/E/C/19024 164 RT/E/C/19025 164 RT/E/C/19025 164 RT/E/C/19026 164 RT/E/C/19030 164 RT/E/C/19030 164 RT/E/C/19030 164 RT/E/C/19036 164 RT/E/C/19039 164 RT/E/C/19039 164 RT/E/C/19039 164 RT/E/C/19030 164
NR/PS/ELP/27188	NR/SP/ELP/27224 49 NR/SP/ELP/27242 49 NR/SP/ELP/27243 49 NR/SP/ELP/27300 49 NR/SP/ELP/27300 49 NR/SP/ELP/40041 49 NR/SP/ELP/40042 49 NR/SP/ELP/40005 75 NR/SP/OHS/00114 125 NR/SP/OHS/00112 125 NR/SP/OHS/501 125 NR/SP/OHS/501 125 NR/SP/SIG/02023 130 NR/SP/SIG/02024 130 NR/SP/SIG/10040 130 NR/SP/SIG/10040 130 NR/SP/SIG/1130 130 NR/SP/SIG/19812 130 NR/SP/SIG/19812 130 NR/SP/SIG/50002 130 NR/SP/SIG/50004 130 NR/SP/SIG/50004 130 NR/SP/SIG/50006 131 NR/SP/SIG/50006 131 NR/SP/SIG/500012 131	RT/E/C/11724 162 RT/E/C/11772 162 RT/E/C/11821 163 RT/E/C/17904 163 RT/E/C/19008 163 RT/E/C/19010 163 RT/E/C/19014 163 RT/E/C/19015 163 RT/E/C/19016 163 RT/E/C/19016 163 RT/E/C/19019 163 RT/E/C/19023 163 RT/E/C/19024 164 RT/E/C/19025 164 RT/E/C/19025 164 RT/E/C/19026 164 RT/E/C/19030 164 RT/E/C/19040 164 RT/E/C/19040 164 RT/E/C/19040 164 RT/E/C/19041 164 RT/E/C/19044 164
NR/PS/ELP/27188	NR/SP/ELP/27224 49 NR/SP/ELP/27242 49 NR/SP/ELP/27243 49 NR/SP/ELP/27243 49 NR/SP/ELP/27300 49 NR/SP/ELP/27300 49 NR/SP/ELP/40041 49 NR/SP/ELP/40042 49 NR/SP/ERG/00005 75 NR/SP/OHS/00114 125 NR/SP/OHS/00114 125 NR/SP/OHS/00122 125 NR/SP/OHS/501 125 NR/SP/OHS/501 125 NR/SP/SIG/02023 130 NR/SP/SIG/10040 130 NR/SP/SIG/10040 130 NR/SP/SIG/10040 130 NR/SP/SIG/19253 130 NR/SP/SIG/19253 130 NR/SP/SIG/19253 130 NR/SP/SIG/19253 130 NR/SP/SIG/50002 130 NR/SP/SIG/50002 130 NR/SP/SIG/50006 131 NR/SP/SIG/50006 131 NR/SP/SIG/500015 131 NR/SP/SIG/500015 131	RT/E/C/11724 162 RT/E/C/11772 162 RT/E/C/11821 163 RT/E/C/17904 163 RT/E/C/19010 163 RT/E/C/19010 163 RT/E/C/19015 163 RT/E/C/19015 163 RT/E/C/19016 163 RT/E/C/19016 163 RT/E/C/19019 163 RT/E/C/19023 163 RT/E/C/19024 164 RT/E/C/19025 164 RT/E/C/19025 164 RT/E/C/19026 164 RT/E/C/19030 164 RT/E/C/19040 164 RT/E/C/19040 164 RT/E/C/19040 164 RT/E/C/19041 164 RT/E/C/19044 164 RT/E/C/19045 164
NR/PS/ELP/27188	NR/SP/ELP/27224 49 NR/SP/ELP/27242 49 NR/SP/ELP/27243 49 NR/SP/ELP/27243 49 NR/SP/ELP/27300 49 NR/SP/ELP/27300 49 NR/SP/ELP/40041 49 NR/SP/ELP/40042 49 NR/SP/ERG/00005 75 NR/SP/OHS/00114 125 NR/SP/OHS/00114 125 NR/SP/OHS/0012 125 NR/SP/OHS/0012 125 NR/SP/OHS/501 125 NR/SP/SIG/02023 130 NR/SP/SIG/02024 130 NR/SP/SIG/10040 130 NR/SP/SIG/11130 130 NR/SP/SIG/19253 130 NR/SP/SIG/19253 130 NR/SP/SIG/19253 130 NR/SP/SIG/19253 130 NR/SP/SIG/19610 130 NR/SP/SIG/19610 130 NR/SP/SIG/50000 130 NR/SP/SIG/50000 131 NR/SP/SIG/50001 131 NR/SP/SIG/500012 131 NR/SP/SIG/50015 131 NR/SP/SIG/50015 131 NR/SP/SIG/50015 131 NR/SP/SIG/50015 131 NR/SP/SIG/50015 131 NR/SP/SIG/50015 131	RT/E/C/11724 162 RT/E/C/11772 162 RT/E/C/11821 163 RT/E/C/17904 163 RT/E/C/1908 163 RT/E/C/19010 163 RT/E/C/19015 163 RT/E/C/19015 163 RT/E/C/19016 163 RT/E/C/19019 163 RT/E/C/19019 163 RT/E/C/19023 163 RT/E/C/19024 164 RT/E/C/19025 164 RT/E/C/19026 164 RT/E/C/19030 164 RT/E/C/19040 164 RT/E/C/19040 164 RT/E/C/19040 164 RT/E/C/19041 164 RT/E/C/19041 164 RT/E/C/19045 164
NR/PS/ELP/27188	NR/SP/ELP/27224 49 NR/SP/ELP/27242 49 NR/SP/ELP/27243 49 NR/SP/ELP/27243 49 NR/SP/ELP/27300 49 NR/SP/ELP/27300 49 NR/SP/ELP/40041 49 NR/SP/ELP/40042 49 NR/SP/ERG/00005 75 NR/SP/OHS/00114 125 NR/SP/OHS/00112 125 NR/SP/OHS/0012 125 NR/SP/OHS/501 125 NR/SP/SIG/02023 130 NR/SP/SIG/02024 130 NR/SP/SIG/10040 130 NR/SP/SIG/11130 130 NR/SP/SIG/19253 130 NR/SP/SIG/19253 130 NR/SP/SIG/19253 130 NR/SP/SIG/19253 130 NR/SP/SIG/19253 130 NR/SP/SIG/50006 130 NR/SP/SIG/50006 131 NR/SP/SIG/500015 131 NR/SP/SIG/50015 131 NR/SP/SIG/50015 131 NR/SP/TEL/30024 170 NR/SP/TEL/30024 170	RT/E/C/11724 162 RT/E/C/11772 162 RT/E/C/11821 163 RT/E/C/11821 163 RT/E/C/1904 163 RT/E/C/19010 163 RT/E/C/19015 163 RT/E/C/19016 163 RT/E/C/19019 163 RT/E/C/19019 163 RT/E/C/19023 163 RT/E/C/19024 164 RT/E/C/19025 164 RT/E/C/19026 164 RT/E/C/19030 164 RT/E/C/19040 164 RT/E/C/19046 164 RT/E/C/19048 165
NR/PS/ELP/27188	NR/SP/ELP/27224 49 NR/SP/ELP/27242 49 NR/SP/ELP/27243 49 NR/SP/ELP/27243 49 NR/SP/ELP/27300 49 NR/SP/ELP/27300 49 NR/SP/ELP/40041 49 NR/SP/ELP/40042 49 NR/SP/ERG/00005 75 NR/SP/OHS/00114 125 NR/SP/OHS/00114 125 NR/SP/OHS/0012 125 NR/SP/OHS/0012 125 NR/SP/OHS/501 125 NR/SP/SIG/02023 130 NR/SP/SIG/02024 130 NR/SP/SIG/10040 130 NR/SP/SIG/11130 130 NR/SP/SIG/19253 130 NR/SP/SIG/19253 130 NR/SP/SIG/19253 130 NR/SP/SIG/19253 130 NR/SP/SIG/19610 130 NR/SP/SIG/19610 130 NR/SP/SIG/50000 130 NR/SP/SIG/50000 131 NR/SP/SIG/50001 131 NR/SP/SIG/500012 131 NR/SP/SIG/50015 131 NR/SP/SIG/50015 131 NR/SP/SIG/50015 131 NR/SP/SIG/50015 131 NR/SP/SIG/50015 131 NR/SP/SIG/50015 131	RT/E/C/11724 162 RT/E/C/11772 162 RT/E/C/11821 163 RT/E/C/17904 163 RT/E/C/1908 163 RT/E/C/19010 163 RT/E/C/19015 163 RT/E/C/19015 163 RT/E/C/19016 163 RT/E/C/19019 163 RT/E/C/19019 163 RT/E/C/19023 163 RT/E/C/19024 164 RT/E/C/19025 164 RT/E/C/19026 164 RT/E/C/19030 164 RT/E/C/19040 164 RT/E/C/19040 164 RT/E/C/19040 164 RT/E/C/19041 164 RT/E/C/19041 164 RT/E/C/19045 164

Catalogue Index By Reference Number

RT/E/C/19051	RT/E/PS/00011	RT/E/S/10133
RT/E/C/19258	RT/E/PS/00801	RT/E/S/10178
RT/E/C/19265	RT/E/PS/11757	RT/E/S/17004
RT/E/C/27035 122 RT/E/C/45002 .71 RT/E/C/50005 166	RT/E/PS/11762	RT/E/S/17503
RT/E/C/50007	RT/E/PS/11765	RT/E/S/24017
RT/E/C/50018	RT/E/S/10029	RT/E/WI/00112
RT/E/G/00028 166 RT/E/G/27225 .71 RT/ENGP/06 .25	RT/E/S/10059	RT/LS/CAT004 .22 RT/LS/G/00002 .36 RT/LS/P/034 .124
RT/E/P/10024	RT/E/S/10065	RT/LS/P/200
RT/E/P/24010 .50 RT/E/P/27180 .50 RT/E/PS/00002 .134 RT/E/PS/00005 .134 RT/E/PS/00009 .134	RT/E/S/10081 .132 RT/E/S/10083 .132 RT/E/S/10110 .132 RT/E/S/10127 .132 RT/E/S/10131 .132	STDCHAL-APP-A

25kV Overhead Line Equipment Insulators	
25kVAC Single Phase Switchgear and Ancillary Equipment	51
3 Phase High Voltage Outage Management	82
33C1 Check Rails	
400V 3-phase AC Shore Supply Equipment for use in non Electrified Areas	50
50 Cycle Single Phase AC Electrification Overhead Line Equipment	48
750V DC Track Voltage Relays	
A Guide to Track Geometry Trend Analysis as a Precursor to Speed Restrictions	
A Guide to Track Geometry Trend Analysis as a Precursor to Speed Restrictions	
A.C. Electric Traction Energy Subsystems - System Design Principles	
AC Electrified Lines Earthing and Bonding	
AC Phase-sensitive Track Circuits	
Acceptance of High Mast Winching Mechanisms and Associated Equipment	
Access Through Land Belonging to an Outside Party	
Accident and Incident Reporting and Investigation	
Acquisition of Railbound Vehicles and On Track Plant	116
Adjustable Tie Bar for Rail Clamp Point Lock	
Advanced Apprenticeship Scheme and Foundation Degree (Part-time) Programme Administration	43
Advanced SSI Go/No-Go Tester Specification	
Allocation of Designations for Switching Stations, Auxiliary Supply Points, Electrical Sections, Overhead Line Switches, Circuit Breakers and the Like,	
for AC Electrified Lines	47
Alterations to Authorised Line Speeds	
Alterations to Signalling Power Systems	
Ancillary Equipment Enclosures for 25kV Structure Mounted Outdoor Switchgear	
Application of a BR Standard Short Circuiting Bar in an Emergency	
Application of Short Circuits for Conductor Rail Isolations	
Arrangements for Isolation of the Conductor Rail for Pre-planned Possessions of the Line	
Arrangements for the Exchange of Asset Data and the Continuing Maintenance of Assets Undergoing Change	
Asbestos Management	
Assembly of BR Mk111 4-and 6-hole insulated Joints	
Assessing and Assuring the Impact of Operational Risks Relating to Changes to the Train PlanPlan Impact	
Assessing the Risk of Štress in the Workplace	
Assessment of Footbridges	
Assessment of Operational Property Structures	32
Assessment of Strength of Rails with Localised Head Loss in Tunnels	
Assessment of Tunnels	
Asset Condition Assessments for Telecoms Renewals & Enhancement Planning	181
Asset Data Governance Framework Manual	
Asset Data Management for Ellipse and GEOGIS	
Asset Data Policy	24
Asset Management Policy for Electrical Power Assets	
Asset Protection and Optimisation Management of Third Party Works on Network Rail Infrastructure	
Assurance of Project, Programme and Portfolio Delivery	
Assurance, Performance & Monitoring of Railbound Vehicles and On Track Plant	116
Aster and Aster21 Track Circuit Manual	140
ATG (Absolute Track Geometry) Maintenance Process Using 'ATG Geometry Methods'	202
ATG (Absolute Track Geometry) Maintenance Process Using 'ATG Lite Method'	202
Audit Protocol Preparation Within Maintenance Organisation	
Axle Counter System – Operational and safety principles	
Axle Counter System Design Principles & Generic Application Rules	
Axle Counter System Handbook	
Barrier Boom Light Units for Level Crossings.	
	162
Bolted Running Rail Connections for Traction Bonding on AC and DC Electrified Lines	
Booster Transformer Outages	
Booster Transformer Outages: Managing the Consequences for Telecommunication Systems	
Boundary Measures Manual	
Briefing Materials for NR/L2/TRK/2102 Issue 8: Design and Construction of Track - Summary and Details of Changes and Further Explanation Behind Changes.	
Buildings and Architecture: Instructing Reactive, Minor Emerging Works and Business Plan Interventions	
Buildings, Stations & Depots Engineering Policy	25
Buried Cable Route and Cable Route Through Station Platform	
Buried Services Data Feedback	
Buried Services Data Provision	
Business Continuity Management	
Business Process for Selection of Point Operating Equipment	14/
Business Process for Special Inspection Notices.	
·	
CAD Cell Library	
Calculation and Analysis of Overhead Contact System Geometry	
Calculation of Protection Settings for 3-phase H.V. Distribution Systems	
Calculation of Protection Settings for DC Track Feeders	
Calibration Work Instruction Manual	
Cast Chairs, Baseplates and Blocks	
Cast Crossing Inspection and Replacement - NR56 JEZ 1:13 Design	
Catalogue of Network Rail Standards	
Categorisation of Track	189
Characteristics of Railway Electrification Traction Power Supplies	
Clamp Lock Handbook	
Coastal and Estuarine Asset Management Plans	
Communicating with the Public	
Communicating with Electrical Control Rooms - ETD Network Testing Specification	
Communications with Electrical Control Noonis - ETD Network Testing Specification Communications with Emergency Services - ETD Network Testing Procedure	
Competence & Training in DC Conductor Rail Engineering	
Competence & Training in On Track Plant Operation	
Competence and Training for Emergency Evacuation Wardens and Persons Responsible for Fire Safety	
Competence and Training for the Maintenance of Traction and Rolling Stock and On-track Machines	41

Competence and Training in Civil Engineering	39	ı
Competence and Training in Fixed Plant Engineering		
Competence and Training in Lookout Operated Warning Systems		
Competence and Training in Managing Site Safety		
Competence and Training In OLE Construction Engineering		
Competence and Training in Overhead Line Engineering		
Competence and Training in Planning		
Competence and Training in Portable Transportable and Mobile Plant Operation		
Competence and Training in Safe System of Work Planner		
Competence and Training in Signal Engineering	30	
Competence and Training in the Loading and Load Examination of Infrastructure Wagons (Including Special Vehicles).		
Competence and Training in Track Engineering.		
Competence and Training in Track Safety		
Competence and Training in Track Welding, Weld Inspection and Ancillary Processes		
Competence and Training in Traction Power Distribution.		
Competence in Telecommunications Engineering		
Competence Management		
Competence Management		
Competence Specific Medical Fitness Requirements and Occupational Health Provider Requirements for Medical Assessments		
Compliance with Fixed Telecoms Network Design Criteria		
Component Kits for BR MkIII 4- and 6-Hole Glued Insulated Joints		
Concrete for Overhead Line Equipment Structures		
Conductor Rail Equipment Working Instructions		
Configuration Management and Change to Protection and Control Systems		
Confined Spaces – Working and Entry Procedure		
Consolidated Assurance of Project, Programme and Portfolio Delivery		
Construction Assurance for Overhead Contact Systems		
Content and Preparation of Control Room Instructions		
Continuous Welded Rail (CWR) Track		
Control and Documentation of Maintenance Boundaries		
Control and Documentation of Maintenance Boundaries (Track).		
Control and Testing with Rolling Stock Using Special Operating Instructions		
Control of On-track Machines		
Control of Rail Vehicle Testing		
Control of the Issue of S & T Keys from Unipart Rail	. 150	j
Control of Wheel Impact Forces	. 185	j
Control Room Design Specification, Process and Guidance	75	į
Controlled Climate Trackside Housing for Telecommunications Equipment	. 171	
Controlled Publications - Document Control Handbook		
Controlled Publications - Issue and Receipt		
Controlled Publications - Process and Accountabilities		
Controls Manual		
Core Maintenance for Traversers		
Core Maintenance for Wheel/Bogie Drops		
Core Maintenance Specification for Overhead Trolley Jumper Systems		
Core Maintenance Specification for Powered Scrubber/ Sweeper		
Corporate Archive Policy		
Corporate Records Retention Schedule		
Corrective Maintenance (Faulting) of Operational Telecoms Assets		
Covtec Supplementary Audible Warning Device (SAWD)	. 157	
Creation and Application of Initial ESR Design	. 103	
Critical Asset – Repeat Failure Escalation Process.		
Critical Rail Temperature (CRT) Management Plan	96	
Cross Track Cable Management		
DC Conductor Rail Electrified Lines Working Instructions		
DC Conductor Rail Electrified Lines Working Instructions		
DC Track Circuits		
De-icing of Operational Property Assets		
Delivering High Quality S&C Renewals.		
Delivering Works Within Possessions		
Demarcation of Maintenance Boundaries		
Depot Facilities		
Oepot Protection Equipment List (formerly CP-PM-023).		
Design and Construction of Track		
Design and Installation of Carriage Washing Machines		
Design and Installation of Composite Aluminium/stainless Steel Conductor Rail and Associated Equipment on DC Electrified Lines	69)
Design and Installation of Cranes		
Design and Installation of Electric Track Equipment for DC Electrified Lines	47	•
Design and Installation of Fuelling, Lubrication Oil and Coolant Storage and Delivery Systems		
Design and Installation of Negative Bonding and Associated Equipment on DC Electrified Lines		
Design and Installation of Negative Bonding and Associated Equipment on High Current DC Electrified Lines		
Design and Installation of Overhead Line Foundations		
Design and Installation of Station Cabling		
Design and Installation of Steel Conductor Rail and Associated Equipment for DC Electrified Lines		
Design and Installation of Traversers		
Design and Installation of Turntables		
Design and Installation of Underfloor Wheel Lathes		
Design and Installation Requirements for Driver Only Operation (Passenger) Systems		
Design and Installation Requirements for Public Announcement, Voice Alarm and Long Line Public Announcement Systems		
Design of Bridges		
Design of Earthing and Bonding Systems for 25kV AC Electrified Lines		
Design of OLE Structures to Eurocodes		
/OUIST OF DEE OFFICIALISM (0 EUTOOUG)		
Design of Overhead Line Structures	27	•

Design of Retention Toilet Servicing Installations	
	30
Design, Installation and Maintenance of Modular Bearer Joints	
Design, Installation and Testing of Earthing in Signalling Power Systems	. 151
Developing Extreme Weather Plans	34
Digital Railway Ready Signalling	
Digital Subscriber Line Transmission Equipment	
Disposal of Records	
isposal of Redundant Assets	
Dissemination of Urgent Operating Advice	111
Distribution Work Instructions	
Oo Maintenance Task	82
Ocument and Records Management.	77
Ocument Creation and Approval	
Ocument Index for In-sourcing of Thales	
Ocument Index for Transfer of Stoke Telecoms Engineering Centre Staff from the FTN/GSM-R Project	
Ocument Management Manual	. 100
Orainage Systems Manual	26
Driving Cab Passes	113
Drugs and Alcohol Policy	
&P Records Management Process	
arthing and Bonding at North Pole International Depot	
arthing Systems for DC Traction Substations, Track Paralleling Huts and Similar Equipment Locations	
Electric Point Heating	
Electric Track Equipment Layout Design for DC Electrified Lines	47
Electrical Safety Neasures for Working on the Operational Railway with Overhead Electrification (Trial Areas Only)	
lectrical Safety Principles for New Electrification	
Electromagnetic Compatibility (EMC) Assurance Process	
lectronic Signatures	
Electronic Visual Customer Information Systems	
Electroslag Welded Vees for Part-welded Crossings	. 187
Ilipse for Network Rail Work Management	80
Ilipse Management Handbook	
MC Strategy for Network Rail	
MC Strategy for Network Rail	
mergency Disconnection of Grid Supply Feeders for DC Electrification	
mergency Response Manual	110
nergisation of Commercial and Operational Radio Antenna Systems	. 181
ngineering and Architectural Assurance of Building and Civil Engineering Works	
ingineering Assurance Arrangements for Communications Engineering Schemes and Services	172
Engineering Assurance Arrangements for Track Engineering Projects	102
	. 107
ingineering Assurance for T&RS, OTM and OTP Projects	
Engineering Assurance of Standard Designs and Details for Building and Civil Engineering Works	33
ingineering Assurance of Standard Designs and Details for Building and Civil Engineering Works	56
ingineering Assurance of Standard Designs and Details for Building and Civil Engineering Works	56
ngineering Assurance of Standard Designs and Details for Building and Civil Engineering Works	56 75
ingineering Assurance of Standard Designs and Details for Building and Civil Engineering Works	56 75 67
Ingineering Assurance of Standard Designs and Details for Building and Civil Engineering Works	56 75 67 96
ingineering Assurance of Standard Designs and Details for Building and Civil Engineering Works	56 75 67 96
ngineering Assurance of Standard Designs and Details for Building and Civil Engineering Works	56 75 67 96 . 169 95
ingineering Assurance of Standard Designs and Details for Building and Civil Engineering Works	56 75 67 96 . 169 95
ngineering Assurance of Standard Designs and Details for Building and Civil Engineering Works	56 75 67 96 95 97
Ingineering Assurance of Standard Designs and Details for Building and Civil Engineering Works Ingineering Assurance Requirements for Design and Implementation of Electrical Power Ingineering Assurance Requirements for Ergonomics Within Design and Development Projects Ingineering Deliverable Requirements for Electrical Power Asset Design Ingineering Management for Projects Ingineering Verification Interprise Risk Management Intry into Operational Service Invironment and Social Management System Requirements	56 75 67 96 95 97
Ingineering Assurance of Standard Designs and Details for Building and Civil Engineering Works Ingineering Assurance Requirements for Design and Implementation of Electrical Power Ingineering Assurance Requirements for Ergonomics Within Design and Development Projects Ingineering Deliverable Requirements for Electrical Power Asset Design Ingineering Management for Projects Interprise Risk Management Interprise Risk Management Intry into Operational Service Invironment and Social Management System Requirements Invironment and Social Minimum Requirements for Projects — Design and Construction	56 75 67 96 . 169 95 97
Ingineering Assurance of Standard Designs and Details for Building and Civil Engineering Works Ingineering Assurance Requirements for Design and Implementation of Electrical Power Ingineering Assurance Requirements for Ergonomics Within Design and Development Projects Ingineering Deliverable Requirements for Electrical Power Asset Design Ingineering Management for Projects Ingineering Verification Interprise Risk Management Intry into Operational Service Invironment and Social Management System Requirements Invironment and Social Minimum Requirements for Projects – Design and Construction Invironment and Social Performance Policy	56 75 67 96 95 97 73 73
Ingineering Assurance of Standard Designs and Details for Building and Civil Engineering Works Ingineering Assurance Requirements for Design and Implementation of Electrical Power Ingineering Assurance Requirements for Ergonomics Within Design and Development Projects Ingineering Deliverable Requirements for Electrical Power Asset Design Ingineering Management for Projects Ingineering Verification Interprise Risk Management Interprise Risk Management Interprise Risk Management Interprise Risk Management System Requirements Invironment and Social Management System Requirements Invironment and Social Minimum Requirements for Projects – Design and Construction Invironment and Social Performance Policy Invironment Management Standard	56 75 67 96 . 169 95 73 73 73
Ingineering Assurance of Standard Designs and Details for Building and Civil Engineering Works Ingineering Assurance Requirements for Design and Implementation of Electrical Power Ingineering Assurance Requirements for Ergonomics Within Design and Development Projects Ingineering Deliverable Requirements for Electrical Power Asset Design Ingineering Management for Projects Ingineering Wortification Interprise Risk Management Intry into Operational Service Invironment and Social Management System Requirements Invironment and Social Minimum Requirements for Projects – Design and Construction Invironment and Social Performance Policy Invironment Management System for Infrastructure Maintenance	56 75 67 96 95 97 73 73 73
Ingineering Assurance of Standard Designs and Details for Building and Civil Engineering Works Ingineering Assurance Requirements for Design and Implementation of Electrical Power Ingineering Assurance Requirements for Ergonomics Within Design and Development Projects Ingineering Deliverable Requirements for Electrical Power Asset Design Ingineering Management for Projects Ingineering Verification Interprise Risk Management Interprise Risk Management Interprise Risk Management Interprise Risk Management System Requirements Invironment and Social Management System Requirements Invironment and Social Minimum Requirements for Projects – Design and Construction Invironment and Social Performance Policy Invironment Management Standard	56 75 67 96 95 97 73 73 73
Ingineering Assurance of Standard Designs and Details for Building and Civil Engineering Works Ingineering Assurance Requirements for Design and Implementation of Electrical Power Ingineering Assurance Requirements for Ergonomics Within Design and Development Projects Ingineering Deliverable Requirements for Electrical Power Asset Design Ingineering Management for Projects Ingineering Wortification Interprise Risk Management Intry into Operational Service Invironment and Social Management System Requirements Invironment and Social Minimum Requirements for Projects – Design and Construction Invironment and Social Performance Policy Invironment Management System for Infrastructure Maintenance	56 75 67 96 95 97 73 73 73 73
Ingineering Assurance of Standard Designs and Details for Building and Civil Engineering Works Ingineering Assurance Requirements for Design and Implementation of Electrical Power Ingineering Assurance Requirements for Ergonomics Within Design and Development Projects Ingineering Deliverable Requirements for Electrical Power Asset Design Ingineering Management for Projects Ingineering Worlfication Interprise Risk Management Intry into Operational Service Invironment and Social Management System Requirements Invironment and Social Minimum Requirements for Projects – Design and Construction Invironment and Social Performance Policy Invironment Management System for Infrastructure Maintenance Inquipment Specification for the Filament Lamp (Type SL35) for use in the Long Range Colour Light Signal	56 75 67 96 .169 95 73 73 73 73 132 159
Ingineering Assurance of Standard Designs and Details for Building and Civil Engineering Works Ingineering Assurance Requirements for Design and Implementation of Electrical Power Ingineering Assurance Requirements for Ergonomics Within Design and Development Projects Ingineering Deliverable Requirements for Electrical Power Asset Design Ingineering Management for Projects Ingineering Werification Interprise Risk Management Intry into Operational Service Invironment and Social Management System Requirements Invironment and Social Minimum Requirements for Projects – Design and Construction Invironment and Social Performance Policy Invironment Management System for Infrastructure Maintenance Invironment Management System for Infrastructure Maintenance Invironment Specification for the Filament Lamp (Type SL35) for use in the Long Range Colour Light Signal Inquivalent Cable Sizes for Signalling Power Distribution Cables INSE Mk 4 Product Specification	56 75 96 95 97 73 73 73 73 132 159
Ingineering Assurance of Standard Designs and Details for Building and Civil Engineering Works Ingineering Assurance Requirements for Design and Implementation of Electrical Power Ingineering Assurance Requirements for Ergonomics Within Design and Development Projects Ingineering Deliverable Requirements for Electrical Power Asset Design Ingineering Management for Projects Ingineering Werification Interprise Risk Management Intry into Operational Service Invironment and Social Management System Requirements Invironment and Social Minimum Requirements for Projects – Design and Construction Invironment and Social Performance Policy Invironment Management System for Infrastructure Maintenance Invironment Management System for Infrastructure Maintenance Invironment Specification for the Filament Lamp (Type SL35) for use in the Long Range Colour Light Signal Individual Services Invironment Specification for Signalling Power Distribution Cables Invironment Services Commissioning Tests	56 75 67 96 95 97 73 73 73 73 132 159 134 178
Ingineering Assurance of Standard Designs and Details for Building and Civil Engineering Works	56 75 67 96 95 97 73 73 73 81 132 159 134 178
Ingineering Assurance of Standard Designs and Details for Building and Civil Engineering Works Ingineering Assurance Requirements for Design and Implementation of Electrical Power Ingineering Assurance Requirements for Ergonomics Within Design and Development Projects Ingineering Deliverable Requirements for Electrical Power Asset Design Ingineering Management for Projects Ingineering Werification Interprise Risk Management Intry into Operational Service Invironment and Social Management System Requirements Invironment and Social Minimum Requirements for Projects – Design and Construction Invironment and Social Performance Policy Invironment Management Standard Invironment Management System for Infrastructure Maintenance Iquipment Specification for the Filament Lamp (Type SL35) for use in the Long Range Colour Light Signal Iquivalent Cable Sizes for Signalling Power Distribution Cables IRSE Mk 4 Product Specification Interprise Risk Missioning Tests Internet Services Commissioning Tests Internet Services	56 75 67 96 95 97 73 73 73 132 159 134 178 181 36
Ingineering Assurance of Standard Designs and Details for Building and Civil Engineering Works	56 75 96 169 95 73 73 73 73 132 159 134 178 181 181 36 46
Ingineering Assurance of Standard Designs and Details for Building and Civil Engineering Works Ingineering Assurance Requirements for Design and Implementation of Electrical Power Ingineering Deliverable Requirements for Ergonomics Within Design and Development Projects Ingineering Deliverable Requirements for Electrical Power Asset Design Ingineering Management for Projects Ingineering Werification Interprise Risk Management Intry into Operational Service Invironment and Social Management System Requirements Invironment and Social Minimum Requirements for Projects – Design and Construction Invironment and Social Performance Policy Invironment Management Standard Invironment Management System for Infrastructure Maintenance Inquirement Specification for the Filament Lamp (Type SL35) for use in the Long Range Colour Light Signal Inquirement Specification for the Filament Lamp (Type SL35) for use in the Long Range Colour Light Signal Inquirement Services Commissioning Tests Internet Services Commissioning Te	56 75 96 95 97 73 73 73 73 132 159 134 178 181 36 46 43
Ingineering Assurance of Standard Designs and Details for Building and Civil Engineering Works Ingineering Assurance Requirements for Design and Implementation of Electrical Power Ingineering Assurance Requirements for Ergonomics Within Design and Development Projects Ingineering Deliverable Requirements for Electrical Power Asset Design Ingineering Wanagement for Projects Ingineering Wanagement for Projects Ingineering Wanagement Service Interprise Risk Management Interprise Risk Management Intry into Operational Service Invironment and Social Management System Requirements Invironment and Social Minimum Requirements for Projects – Design and Construction Invironment and Social Performance Policy Invironment Management Standard Invironment Management System for Infrastructure Maintenance Inquipment Specification for the Filament Lamp (Type SL35) for use in the Long Range Colour Light Signal Inquivalent Cable Sizes for Signalling Power Distribution Cables Internet Services Commissioning Tests Internet Ser	566 75 67 96 95 97 73 73 73 73 159 134 178 181 36 46 33 118
Ingineering Assurance of Standard Designs and Details for Building and Civil Engineering Works Ingineering Assurance Requirements for Design and Implementation of Electrical Power Ingineering Deliverable Requirements for Ergonomics Within Design and Development Projects Ingineering Deliverable Requirements for Electrical Power Asset Design Ingineering Management for Projects Ingineering Werification Interprise Risk Management Intry into Operational Service Invironment and Social Management System Requirements Invironment and Social Minimum Requirements for Projects – Design and Construction Invironment and Social Performance Policy Invironment Management Standard Invironment Management System for Infrastructure Maintenance Inquirement Specification for the Filament Lamp (Type SL35) for use in the Long Range Colour Light Signal Inquirement Specification for the Filament Lamp (Type SL35) for use in the Long Range Colour Light Signal Inquirement Services Commissioning Tests Internet Services Commissioning Te	566 75 67 96 95 97 73 73 73 73 159 134 178 181 36 46 33 118
Ingineering Assurance of Standard Designs and Details for Building and Civil Engineering Works	566 75 67 96 95 97 73 73 73 73 132 159 134 36 33 118
Ingineering Assurance of Standard Designs and Details for Building and Civil Engineering Works	56 75 67 96 95 97 73 73 73 132 159 134 181 36 46 33 118 36 38 318
Ingineering Assurance of Standard Designs and Details for Building and Civil Engineering Works. Ingineering Assurance Requirements for Design and Implementation of Electrical Power Ingineering Assurance Requirements for Ergonomics Within Design and Development Projects. Ingineering Deliverable Requirements for Electrical Power Asset Design Ingineering Management for Projects Ingineering Verification. Interprise Risk Management Intry into Operational Service. Invironment and Social Management System Requirements Invironment and Social Minimum Requirements for Projects – Design and Construction Invironment and Social Performance Policy Invironment Management Standard. Invironment Management System for Infrastructure Maintenance Iquipment Specification for the Filament Lamp (Type SL35) for use in the Long Range Colour Light Signal Iquivalent Cable Sizes for Signalling Power Distribution Cables INSERSE Mk. 4 Product Specification Ithernet Services Commissioning Tests Invironment Services Commissioning Tests Invaluation and Assessment of Earthworks Invironment Services Commissioning Tests Invaluation and Assessment of Earthworks Invironment Services Commissioning Tests Invaluation and Assessment of Earthworks Invironment Services Commissioning Tests Invaluation of DC Traction Electrification Equipment in Light Maintenance Depots Invaluation of DC Traction Electrification Equipment in Light Maintenance Depots Invalidation of Pressure Vessels Invalidation of Servo Type Hot Axle Bearing Detector (HABD) Equipment	56 75 67 96 95 97 73 73 73 132 159 134 181 36 46 33 118 36 30 30 30
Ingineering Assurance of Standard Designs and Details for Building and Civil Engineering Works Ingineering Assurance Requirements for Design and Implementation of Electrical Power Ingineering Assurance Requirements for Electrical Power Asset Design Ingineering Deliverable Requirements for Electrical Power Asset Design Ingineering Management for Projects Ingineering Werification. Interprise Risk Management Intry into Operational Service Invironment and Social Management System Requirements Invironment and Social Minimum Requirements for Projects – Design and Construction Invironment and Social Minimum Requirements for Projects – Design and Construction Invironment and Social Performance Policy Invironment Management System for Infrastructure Maintenance Inquirement Specification for the Filament Lamp (Type SL35) for use in the Long Range Colour Light Signal Inquirement Specification for the Filament Lamp (Type SL35) for use in the Long Range Colour Light Signal Inquirement Services Commissioning Tests Ithernet Services Commissioning Tests Ithe	56 75 67 96 169 95 73 73 73 73 1159 134 178 181 36 33 318 30 318 30
Ingineering Assurance of Standard Designs and Details for Building and Civil Engineering Works Ingineering Assurance Requirements for Design and Implementation of Electrical Power Ingineering Assurance Requirements for Electrical Power Asset Design Ingineering Deliverable Requirements for Electrical Power Asset Design Ingineering Deliverable Requirements for Electrical Power Asset Design Ingineering Verification Ingineering Verification Interprise Risk Management Intry into Operational Service Invironment and Social Management System Requirements Invironment and Social Minimum Requirements for Projects – Design and Construction Invironment and Social Performance Policy Invironment Management Standard Invironment Management Standard Invironment Management System for Infrastructure Maintenance Inquipment Specification for the Filament Lamp (Type SL35) for use in the Long Range Colour Light Signal Inquivalent Cable Sizes for Signalling Power Distribution Cables Interest Services Commissioning Tests Internet	56 75 67 96 169 95 97 73 73 73 132 159 134 178 181 36 33 118 36 33 118 30 117 84
Ingineering Assurance of Standard Designs and Details for Building and Civil Engineering Works Ingineering Assurance Requirements for Design and Implementation of Electrical Power Ingineering Assurance Requirements for Electrical Power Asset Design Ingineering Deliverable Requirements for Electrical Power Asset Design Ingineering Management for Projects Ingineering Werification. Interprise Risk Management Intry into Operational Service Invironment and Social Management System Requirements Invironment and Social Minimum Requirements for Projects – Design and Construction Invironment and Social Minimum Requirements for Projects – Design and Construction Invironment and Social Performance Policy Invironment Management System for Infrastructure Maintenance Inquirement Specification for the Filament Lamp (Type SL35) for use in the Long Range Colour Light Signal Inquirement Specification for the Filament Lamp (Type SL35) for use in the Long Range Colour Light Signal Inquirement Services Commissioning Tests Ithernet Services Commissioning Tests Ithe	56 75 67 96 169 95 97 73 73 73 132 159 134 178 181 36 33 118 36 33 118 30 117 84
Ingineering Assurance of Standard Designs and Details for Building and Civil Engineering Works Ingineering Assurance Requirements for Design and Implementation of Electrical Power Ingineering Assurance Requirements for Electrical Power Asset Design Ingineering Deliverable Requirements for Electrical Power Asset Design Ingineering Deliverable Requirements for Electrical Power Asset Design Ingineering Verification Ingineering Verification Interprise Risk Management Intry into Operational Service Invironment and Social Management System Requirements Invironment and Social Minimum Requirements for Projects – Design and Construction Invironment and Social Performance Policy Invironment Management Standard Invironment Management Standard Invironment Management System for Infrastructure Maintenance Inquipment Specification for the Filament Lamp (Type SL35) for use in the Long Range Colour Light Signal Inquivalent Cable Sizes for Signalling Power Distribution Cables Interest Services Commissioning Tests Internet	56 75 67 96 169 95 97 73 73 73 132 159 134 181 36 46 33 118 30 118 30 118 30 118 30 118 30 118 30 118 30 118 30 118 30 118 30 118 30 118 30 118 30
regineering Assurance of Standard Designs and Details for Building and Civil Engineering Works. Ingineering Assurance Requirements for Design and Implementation of Electrical Power Ingineering Assurance Requirements for Ergonomics Within Design and Development Projects. Ingineering Deliverable Requirements for Electrical Power Asset Design Ingineering Deliverable Requirements for Electrical Power Asset Design Ingineering Verification. Interprise Risk Management for Projects Ingineering Verification. Interprise Risk Management Intry into Operational Service Invironment and Social Management System Requirements Invironment and Social Management System Requirements Invironment and Social Minimum Requirements for Projects – Design and Construction Invironment Management Standard Invironment Management System for Infrastructure Maintenance Invironment Management System for Infrastructure Maintenance Inquiryalent Cable Sizes for Signalling Power Distribution Cables Invironment Management System for Infrastructure Maintenance Inquiryalent Cable Sizes for Signalling Power Distribution Cables Invironment Management System for Infrastructure Maintenance Inquiryalent Cable Sizes for Signalling Power Distribution Cables Instruction Inquiryalent Cable Sizes for Signalling Power Distribution Cables Instruction Inquiryalent Cable Sizes for Signalling Power Distribution Cables Instruction Inquiryalent Cable Sizes for Signalling Power Distribution Cables Inquiryalent Cable Sizes for Signalling Power Distributi	56 75 67 96 169 95 97 73 73 73 118 132 159 134 178 36 30 46 33 118 36 46 37 76 76
Ingineering Assurance of Standard Designs and Details for Building and Civil Engineering Works. Ingineering Assurance Requirements for Design and Implementation of Electrical Power Ingineering Assurance Requirements for Ergonomics Within Design and Development Projects. Ingineering Deliverable Requirements for Electrical Power Asset Design Ingineering Verification. Interprise Risk Management Intry into Operational Service. Invironment and Social Management System Requirements. Invironment and Social Minimum Requirements for Projects — Design and Construction. Invironment and Social Minimum Requirements for Projects — Design and Construction. Invironment and Social Minimum Requirements for Projects — Design and Construction. Invironment and Social Performance Policy Invironment Management Standard. Invironment Management System for Infrastructure Maintenance. Inquirement Specification for the Filament Lamp (Type SL35) for use in the Long Range Colour Light Signal Inquirement Specification for the Filament Lamp (Type SL35) for use in the Long Range Colour Light Signal Inquirement Services Commissioning Tests Internet S	56 75 67 96 95 97 73 73 73 132 159 134 178 181 36 46 43 118 30 84 126 176 76
ingineering Assurance of Standard Designs and Details for Building and Civil Engineering Works. Ingineering Assurance Requirements for Design and Implementation of Electrical Power Ingineering Assurance Requirements for Electrical Power Asset Design Ingineering Deliverable Requirements for Electrical Power Asset Design Ingineering Management for Projects Ingineering Verification Interprise Risk Management Interprise Risk Management Intry into Operational Service Invironment and Social Minimum Requirements for Projects – Design and Construction Invironment and Social Minimum Requirements for Projects – Design and Construction Invironment and Social Performance Policy Invironment Management System for Infrastructure Maintenance Invironment Management System	56 75 67 96 97 97 73 73 73 113 159 134 178 181 36 30 118 46 10
ingineering Assurance Requirements for Design and Details for Building and Civil Engineering Works. Ingineering Assurance Requirements for Design and Implementation of Electrical Power Ingineering Assurance Requirements for Electrical Power Asset Design Ingineering Assurance Requirements for Electrical Power Asset Design Ingineering Management for Projects Ingineering Works Ingineering Works Ingineering Verification Interprise Risk Management Interprise Risk Management Interprise Risk Management Interprise Risk Management System Requirements Invironment and Social Management System for Projects – Design and Construction Invironment Management System for Infrastructure Maintenance Invironment Management System for Infrastructure Maintenance Inquirement Specification for the Filament Lamp (Type SL35) for use in the Long Range Colour Light Signal Inquirement Specification for the Filament Lamp (Type SL35) for use in the Long Range Colour Light Signal Inquirement Specification for the Filament Lamp (Type SL35) for use in the Long Range Colour Light Signal Inquirement Specification for the Filament Lamp (Type SL35) for use in the Long Range Colour Light Signal Inquirement Specification for the Filament Lamp (Type SL35) for use in the Long Range Colour Light Signal Inquirement Specification for the Filament Lamp (Type SL35) for use in the Long Range Colour Light Signal Inquirement Specification for the Filament Inquirement Specification Specifica	56 75 67 96 169 95 73 73 73 73 132 159 134 178 181 132 159 134 178 181 132 159 134 178 181 170 46 33 118 30 46 37 76 76 76
ingineering Assurance Requirements for Design and Details for Building and Civil Engineering Works. Ingineering Assurance Requirements for Design and Implementation of Electrical Power Ingineering Assurance Requirements for Electrical Power Asset Design and Development Projects. Ingineering Deliverable Requirements for Electrical Power Asset Design Ingineering Management or Projects. Ingineering Verification. Interprise Risk Management Interprise Risk Management Interprise Risk Management System Requirements Intry into Operational Service. Invironment and Social Minimum Requirements for Projects – Design and Construction Invironment and Social Minimum Requirements for Projects – Design and Construction Invironment Management System for Infrastructure Maintenance Invironment Management Management Invironment Management Invironment Management Management Invironment Management Management Invironment Management I	56 75 67 96 95 97 73 73 73 81 132 159 134 178 181 36 36 148 30 148 30 159 76 76 76 76
ingineering Assurance Requirements for Design and Details for Building and Civil Engineering Works. Ingineering Assurance Requirements for Design and Implementation of Electrical Power Ingineering Assurance Requirements for Electrical Power Asset Design Ingineering Assurance Requirements for Electrical Power Asset Design Ingineering Management for Projects Ingineering Works Ingineering Works Ingineering Verification Interprise Risk Management Interprise Risk Management Interprise Risk Management Interprise Risk Management System Requirements Invironment and Social Management System for Projects – Design and Construction Invironment Management System for Infrastructure Maintenance Invironment Management System for Infrastructure Maintenance Inquirement Specification for the Filament Lamp (Type SL35) for use in the Long Range Colour Light Signal Inquirement Specification for the Filament Lamp (Type SL35) for use in the Long Range Colour Light Signal Inquirement Specification for the Filament Lamp (Type SL35) for use in the Long Range Colour Light Signal Inquirement Specification for the Filament Lamp (Type SL35) for use in the Long Range Colour Light Signal Inquirement Specification for the Filament Lamp (Type SL35) for use in the Long Range Colour Light Signal Inquirement Specification for the Filament Lamp (Type SL35) for use in the Long Range Colour Light Signal Inquirement Specification for the Filament Inquirement Specification Specifica	56 75 67 96 95 97 73 73 73 81 132 159 134 178 181 36 36 148 30 148 30 159 76 76 76 76
ingineering Assurance Requirements for Design and Details for Building and Civil Engineering Works. Ingineering Assurance Requirements for Design and Implementation of Electrical Power Ingineering Assurance Requirements for Electrical Power Asset Design and Development Projects. Ingineering Deliverable Requirements for Electrical Power Asset Design Ingineering Management or Projects. Ingineering Verification. Interprise Risk Management Interprise Risk Management Interprise Risk Management System Requirements Intry into Operational Service. Invironment and Social Minimum Requirements for Projects – Design and Construction Invironment and Social Minimum Requirements for Projects – Design and Construction Invironment Management System for Infrastructure Maintenance Invironment Management Management Invironment Management Invironment Management Management Invironment Management Management Invironment Management I	56 75 97 96 97 97 73 73 73 81 132 159 134 178 36 36 31 30 84 30 84 30 76 76 76 76
Ingineering Assurance Requirements for Design and Implementation of Electrical Power Ingineering Assurance Requirements for Ergonomics Within Design and Development Projects Ingineering Desiverable Requirements for Electrical Power Asset Design Ingineering Management for Projects Ingineering Management for Projects Ingineering Management for Projects Ingineering Werification Interprise Risk Management Intry into Operational Service Invironment and Social Management System Requirements Invironment and Social Management System Requirements Invironment and Social Performance Policy Invironment Management System for Infrastructure Maintenance Invironment Management Invironm	56 75 67 96 97 97 97 73 73 73 81 1322 1599 1344 181 36 46 33 126 176 76 76 76 76 76
ingineering Assurance Requirements for Design and Mindementation of Electrical Power Ingineering Assurance Requirements for Design and Implementation of Electrical Power Ingineering Assurance Requirements for Ergonomics Within Design and Development Projects Ingineering Assurance Requirements for Electrical Power Asset Design Ingineering Management Projects Ingineering Management Projects Ingineering Verification Interprise Risk Management Interprise Risk Management Intro Operational Service Interprise Risk Management System Requirements Introversion of Social Management System Requirements Introversion and Social Minimum Requirements for Projects — Design and Construction Invironment and Social Performance Policy Invironment Amagement System for Infrastructure Maintenance Invironment Management Invironm	56 75 67 96 97 97 97 73 73 73 73 118 36 30 33 118 36 30 126 76 76 76 76 76 76 76
ingineering Assurance Roquirements for Design and Implementation of Electrical Power - Ingineering Assurance Requirements for Electrical Power Asset Design and Implementation of Electrical Power - Ingineering Assurance Requirements for Electrical Power Asset Design and Development Projects - Ingineering Deliverable Requirements for Electrical Power Asset Design - Ingineering Deliverable Requirements for Electrical Power Asset Design - Ingineering Management Projects - Ingineering Wentfloation - Interprise Risk Management - Intry into Operational Service - Interprise Risk Management Service - Intry into Operational Opera	56 75 67 96 95 97 93 73 73 73 132 159 134 178 181 36 46 46 33 118 30 76 76 76 76 76 76 76 76 76
ingineering Assurance Roquirements for Design and Implementation of Electrical Power - Ingineering Assurance Requirements for Electrical Power - Ingineering Assurance Requirements for Electrical Power Asset Design and Implementation of Electrical Power - Ingineering Deliverable Requirements for Electrical Power Asset Design - Ingineering Werfication - Interprise Risk Management for Projects - Ingineering Werfication - Interprise Risk Management - Intro Operational Service - Interprise Risk Management Service - Intro Operational Service - Interprise Risk Management System Requirements - Intro Operational Service	56 75 67 96 95 97 73 73 73 73 132 159 134 178 181 36 36 36 118 30 76 7
ingineering Assurance Requirements for Designs and Delains for Building and Civil Engineering Works. Ingineering Assurance Requirements for Eigen and Implementation of Electrical Power Ingineering Assurance Requirements for Ergonomics Within Design and Development Projects. Ingineering Deliverable Requirements for Electrical Power Asset Design Ingineering Deliverable Requirements for Electrical Power Asset Design Ingineering Verification Interprise Risk Management Intry into Operational Service Interprise Risk Management Intry into Operational Service Invironment and Social Minimum Requirements for Projects – Design and Construction Invironment and Social Minimum Requirements for Projects – Design and Construction Invironment Management Standard Invironment Management Standard Invironment Management System for Infrastructure Maintenance Invironment Management Invironment Managem	56 75 97 96 97 97 97 97 98 97 73 81 132 159 134 148 36 36 31 31 30 46 77 71
ingineering Assurance Roquirements for Design and Implementation of Electrical Power - Ingineering Assurance Requirements for Electrical Power - Ingineering Assurance Requirements for Electrical Power Asset Design and Implementation of Electrical Power - Ingineering Deliverable Requirements for Electrical Power Asset Design - Ingineering Werfication - Interprise Risk Management for Projects - Ingineering Werfication - Interprise Risk Management - Intro Operational Service - Interprise Risk Management Service - Intro Operational Service - Interprise Risk Management System Requirements - Intro Operational Service	56 75 97 96 97 97 97 97 98 97 73 81 132 159 134 148 36 36 31 31 30 46 77 71
ingineering Assurance Requirements for Designs and Delains for Building and Civil Engineering Works. Ingineering Assurance Requirements for Eigen and Implementation of Electrical Power Ingineering Assurance Requirements for Ergonomics Within Design and Development Projects. Ingineering Deliverable Requirements for Electrical Power Asset Design Ingineering Deliverable Requirements for Electrical Power Asset Design Ingineering Verification Interprise Risk Management Intry into Operational Service Interprise Risk Management Intry into Operational Service Invironment and Social Minimum Requirements for Projects – Design and Construction Invironment and Social Minimum Requirements for Projects – Design and Construction Invironment Management Standard Invironment Management Standard Invironment Management System for Infrastructure Maintenance Invironment Management Invironment Managem	56 75 97 96 97 97 97 97 73 81 73 81 132 159 138 146 36 146 36 176 76
ingineering Assurance Requirements for Designs and Inplementation of Electrical Power ingineering Assurance Requirements for Electrical Power Asset Design and Implementation of Electrical Power ingineering Deliverable Requirements for Electrical Power Asset Design and Implementation of Electrical Power Asset Design and Development Projects and Service. Inchip the Operational Service. Inchip the Operational Service and Social Management System Requirements for Projects – Design and Construction and Social Minimum Requirements for Projects – Design and Construction and Social Performance Policy and Personal Performance Policy Performance Policy Performance Performance Policy Performance Performanc	56 75 67 96 97 97 97 97 73 73 73 73 1182 1599 1344 1781 1390 1266 30 30 30 30 76

Functional Requirements for Safety Related Communications Equipment for On Track Plant Working	
Sauge Compatibility Certification and Gauging Delegated Authority	
General Instructions to Staff Working on S & T Equipment	
General Maintenance Parameters for Overhead Line Electrification Equipment	
Generic Environmental Management for Light Maintenance Depots	
Geotechnical Design	33
Geotextiles	
Good Practice Guide - Acic Track Circuit Leaf Fall Detection Unit	
Governance for Railway Investment Projects (GRIP) - Closing a Project	
Governance for Railway Investment Projects (GRIP) - Controlling a Stage	
Governance for Railway Investment Projects (GRIP) - Leading a Project	
Governance for Railway Investment Projects (GRIP) - Managing a Stage Boundary	
Governance for Railway Investment Projects (GRIP) – Programmes	97
Governance for Railway Investment Projects (GRIP) – Projects	97
Governance for Railway Investment Projects (GRIP) – Starting a Project	
Ground Investigation	
SSM-R Air Interface Functionality, Availability Management and Compliance Validation	
Guidance for Consideration of TASS Balises During Railway Engineering Activities	
Guidance For Consideration of TPWS During Railway Engineering Activities	
Guidance for Electric Cable Installations Associated With Plant and Machinery in B.R. Underground and Other Specified Locations	70
Guidance for Electrical Installations on Rail Premises (Including Plugs, Sockets, Trailing Leads and Appliances)	
Guidance for Signalling Power Supplies	
Guidance for the Specification, Design and Maintenance of Hydraulic Fluid Power Systems	
Guidance for the Technical Management of Booster Transformer Outages	
Guidance Note for Signalling Power Supply Design	
Guidance Note for the Management of Safety Related Reports for Telecoms Failures	
Guidance Note for Uninterruptible Power Supply (UPS) Equipment	
Guidance on Contractual Health and Safety Requirements	
Guidance on Taking Possession of Withdrawable DC Circuit Breakers	
Guidance on the Management of Door to Door Work and Travel Time	
Hand Arm Vibration ManagementHandbook for EBI Track 200 Audio Frequency Track Circuit	
Handbook for EBI Track 400 Audio Frequency Track Circuit	
Health & Safety Notice Boards	
Health Screening and Health Surveillance for Noise Induced Hearing Loss	
Health Surveillance and Management of Diagnoses for Hand-Arm Vibration Syndrome	
Health Surveillance for Silica and Asbestos and the Management of Diagnosed Occupational Respiratory Conditions	
High Risk Sites for Wrong Side Track Circuit Failures in Leaf Areas and for Low Rail Adhesion	
High Street Environment & Conditions for Work Outside Network Rail Managed Infrastructure Highways Interface Planning in Infrastructure Maintenance	
How to Change Utility Supplies	
-low to Manage Invasive, Non-Native and Harmful Plants.	
HPSS Handbook	
HVI Track Circuits	135
Hy-Drive Supplementary Point Drive System	
dentification and Colours for Signalling Power Distribution Cables	
dentification and Inspection of Plain-Lined S&Cdentification and Inspection of Two-Levelled S&Cdentification	
dentification of Bonds on all Electrified Lines Except the Southern Areas of Network Rail	
ECC Applications Manual Contents	
ECC Internal Subsystems Communications Requirements	
ECC Operating Specification for Signalling Control and Indications Purposes	
ECC Technicians Manual	
ECC Timetable Processor Edit Facilities User Guide	
mmunity Test Requirements for Lineside Communications Systems	
mpedances of 25kV AC Overhead Lines for Classic System	
mposition and Removal of Emergency and Temporary Speed Restrictions.	
ndex of Level Crossing Bowties	103
ndex of Network Rail Documents relating to Signalling & Communications Equipment	
ndex of Network Rail Documents Relating to Signalling and Communications Equipment: Part 2 – Signalling Structure Drawings	
ndex of Network Rail Documents Relating to Signalling Equipment	
ndex of NR Documents Relating to Signalling and Communications Equipment	
ndex of Standard Designs and Details for Building and Civil Engineering Works	
ndex of Standard Electrical Power Forms	
ndex of Standard Maintenance Forms	
ndex of Track Bowties	
ndex of Track Engineering Forms.	
ndex of Track Work Information Sheets (TWI)	
nfection Control Guidancenformation Classifications - Security	
nformation Security Manual	
nformation Security Policy	77
nfrastructure Maintenance Engineering Management Plan for Projects	85
nfrastructure Maintenance Planning Handbook	
nfrastructure Maintenance Process for the Management of Fatigue and Control of Working Hours for Employees Undertaking Safety Critical Work	
nfrastructure Maintenance Restructure – Competency Matrix	
nfrastructure Maintenance Restructure - Gioss Boundary Working for 3&1 Response	
nfrastructure Maintenance Restructure - Guidance on the Signalling Organisation	
nfractructure Maintenance Boots leture. Cuidance on the Track and Off Track Organization	00

nfrastructure Maintenance Restructure - Implementing Hosting	8	6
nfrastructure Plant Manual		
nfrastructure Plant Manual Guidance		
nspection and Maintenance of OLE		
nspection and Maintenance of Permanent Way		
nspection and Repair to Control the Risk of Derailment at Switches	19	11
nspection and Surveillance of Telecommunications Engineering Activities	17	2
nspection and Surveillance of Telecoms Activities	g	13
nspection for Raising / Removing Speed Restrictions And Inspecting the Line After Track Maintenance and Refurbishment Work		
nspection for Raising/removing Speed Restrictions and Inspecting the Line After Track Renewal Work		
inspection for Kalsingreinoving Speed Restrictions and hispecting the Line Arter Hack Renewal Work	20	0
nspection Gauges for Plain Line Track and S&C		
nspection of Cable & Wire Degradation		
nspection of Concrete Bearers in Balfour Beatty RT60 S&C Units		
nspection of Dorman Classic and CLS LITE LED Signals	16	7ز
nspection of Elevated Housings in Balfour Beatty RT60 S&C Units	21	4
nspection of Howells Re-Engineered Level Crossing Power Packs		
nspection of Signal Engineering Maintenance Assests		
nspection of Telecoms Equipment Rooms		
nspection of Tubular Stretcher Bars on Shallow Depth Switches Fitted with an Adaptor Block		
nspection, Maintenance and Repair Procedures for Cast, Welded and Fabricated Crossings in the Track		
nstallation and Maintenance of Longitudinal Timbers	18	55
nstallation of Lineside Telephones		
nstallation of Operational Telecommunications Equipment		
nstallation of Operational Voice Recorders		
nstallation of Telecommunications Equipment and Systems		
nstructions for Making out Issuing and Cancelling High Voltage Permits to Work, Sanctions for Test and Circuit State Certificates		
nsulated Rail Joints		
nsulating Shroud for Foot of Conductor Rail		
nsulation Monitoring and Fault Location Systems for Use on Signalling Power Systems	15	2
nsulators for Concrete Sleepers with Pandrol Shoulders		
ntegrated Engineering Lifecycle for Projects (IELCP)		
ntegrated Engineering Lifecycle for Projects Guidance Manual		
ntelligent Infrastructure Management - Data Logging Specification		
ntelligent Infrastructure Remote Condition Monitoring Manual		
ntelligent Infrastructure Remote Condition Monitoring Process		
ntroduction and Management of Lookout Operated Warning System (LOWS) Equipment	9	13
nvestigation of Signalling Equipment		
RSE Assessing Agency Network Rail Watford		
solation and Earthing Instructions for Cauldwell Depot TSC		
solation of Switching Stations at Electrical Control Room Boundaries to Comply with issue of Permits-to-work and Sanctions-for-test Certificates		
ssue of Safety Documentation for Work on 650/750VDC Apparatus	4	6
ssue, Storage, Routine Inspection and Testing of Rubber Gloves	6	8
loining of Rails by Aluminothermic Welding	19	Ю
andlords Consent	3	1
egionnaires' Disease — The Control of Legionella Bacteria in Water Systems	3	4
evel Crossing Asset Inspection and Implementation of Minmum Action Codes		
evel Crossing Asset Policy		
evel Crossing Pedestal Trunion Bolts		
evel Crossing Surface Systems		
evel Crossing Train Detection Configuration		
evel Crossings Design Handbook	10	12
ife Management of Signalling Relays, Searchlight and Banner Signals	13	88
ighting Requirements for Visual Track Inspection		
imits and Test Method of Induced Voltages on Telecommunications Cables due to Electrification Systems		
ine Clear Arrangements Following Engineering Works in Axle Counter Areas – Line Clear Verification Process		
ine Side Telephones Product Specification		
ineside Facilities For Personal Safety		
ineside Hot Axle Bearing Detectors	11	6
ineside Vegetation Management Manual		
oading and Securing of Infrastructure Traffic		
oading Manual for Infrastructure Traffic.		
ocal Operation Instruction – Weymouth Station Alternative Track Feeding Arrangements		
ongitudinal Bearer Systems – Inspection, Maintenance and Design	19	2
oss of High Voltage Supply to, or the Tripping of, a High Voltage Circuit Breaker for no Known Reason in a Substation Building Containing Metal Clad		
Switchgear With Bitumastic Compound Filled Busbar Chambers		
oudspeaker Selection for PA and VA Systems	18	. ~
		13
Aaintaining Track Assets at Level Crossings	20	
·)4
Aaintaining Track Assets at Level Crossings	8)4 30
Maintaining Track Assets at Level Crossings	8 19)4 30 91
Maintaining Track Assets at Level Crossings Maintenance and Contents of the National Hazard Directory Maintenance Arc Welding of Rails, Switches and Crossings Maintenance Compliance Indicator Reporting	8 19 8)4 30 91 34
Maintaining Track Assets at Level Crossings Maintenance and Contents of the National Hazard Directory Maintenance Arc Welding of Rails, Switches and Crossings Maintenance Compliance Indicator Reporting Maintenance of an EPS (Enhanced Permissible Speed) Railway	8 19 8 20)4 30 91 34)2
Maintaining Track Assets at Level Crossings Maintenance and Contents of the National Hazard Directory Maintenance Arc Welding of Rails, Switches and Crossings Maintenance Compliance Indicator Reporting Maintenance of an EPS (Enhanced Permissible Speed) Railway. Maintenance of Electrification, Plant, Signalling and Telecommunications Equipment, Incorporating Asbestos Materials or Components	8 19 8 20 5	04 80 91 84 92
Maintaining Track Assets at Level Crossings Maintenance and Contents of the National Hazard Directory Maintenance Arc Welding of Rails, Switches and Crossings Maintenance Compliance Indicator Reporting Maintenance of an EPS (Enhanced Permissible Speed) Railway Maintenance of Electrification, Plant, Signalling and Telecommunications Equipment, Incorporating Asbestos Materials or Components Maintenance of Electro-mechanical Supervisory Equipment	8 19 20 5)4)1)4)2)9 9
Maintaining Track Assets at Level Crossings Maintenance and Contents of the National Hazard Directory Maintenance Arc Welding of Rails, Switches and Crossings Maintenance Compliance Indicator Reporting Maintenance of an EPS (Enhanced Permissible Speed) Railway. Maintenance of Electrification, Plant, Signalling and Telecommunications Equipment, Incorporating Asbestos Materials or Components	8 19 20 5)4)1)4)2)9 9
Maintaining Track Assets at Level Crossings Maintenance and Contents of the National Hazard Directory Maintenance Arc Welding of Rails, Switches and Crossings Maintenance Compliance Indicator Reporting Maintenance of an EPS (Enhanced Permissible Speed) Railway Maintenance of Electrification, Plant, Signalling and Telecommunications Equipment, Incorporating Asbestos Materials or Components Maintenance of Electro-mechanical Supervisory Equipment	8 19 20 5 4)4 30 31 34 32 39 49 55
Maintaining Track Assets at Level Crossings Maintenance and Contents of the National Hazard Directory Maintenance Arc Welding of Rails, Switches and Crossings Maintenance Compliance Indicator Reporting. Maintenance of an EPS (Enhanced Permissible Speed) Railway. Maintenance of Electrification, Plant, Signalling and Telecommunications Equipment, Incorporating Asbestos Materials or Components Maintenance of Electro-mechanical Supervisory Equipment Maintenance of Mark I Overhead Line Equipment Maintenance of Mark Illa Overhead Line Equipment	8 20 5 4 5)4 30 91 34 92 59 19 55
Maintaining Track Assets at Level Crossings Maintenance and Contents of the National Hazard Directory Maintenance Arc Welding of Rails, Switches and Crossings Maintenance Compliance Indicator Reporting Maintenance of an EPS (Enhanced Permissible Speed) Railway Maintenance of Electrification, Plant, Signalling and Telecommunications Equipment, Incorporating Asbestos Materials or Components Maintenance of Electro-mechanical Supervisory Equipment Maintenance of Mark I Overhead Line Equipment Maintenance of Mark Illa Overhead Line Equipment Maintenance of Mark Illa Overhead Line Equipment Maintenance of Mark Illb Overhead Line Equipment	8 19 20 5 4 5)4)0)1)34)2)9)5)5)5)5)5
Maintaining Track Assets at Level Crossings Maintenance and Contents of the National Hazard Directory Maintenance Arc Welding of Rails, Switches and Crossings Maintenance Compliance Indicator Reporting Maintenance of an EPS (Enhanced Permissible Speed) Railway. Maintenance of Electrification, Plant, Signalling and Telecommunications Equipment, Incorporating Asbestos Materials or Components Maintenance of Electro-mechanical Supervisory Equipment Maintenance of Mark I Overhead Line Equipment Maintenance of Mark Illa Overhead Line Equipment Maintenance of Mark Illb Overhead Line Equipment Maintenance of Mark Illb Overhead Line Equipment Maintenance of Mark Illb Overhead Line Equipment Maintenance of Magative Traction Cables and Bonding for DC Conductor Rail Systems	820555	04 00 01 01 03 04 02 03 05 05 05 05 05 05 05 05 05 05 05 05 05
Maintaining Track Assets at Level Crossings Maintenance and Contents of the National Hazard Directory Maintenance Arc Welding of Rails, Switches and Crossings Maintenance Compliance Indicator Reporting Maintenance of an EPS (Enhanced Permissible Speed) Railway Maintenance of Electrification, Plant, Signalling and Telecommunications Equipment, Incorporating Asbestos Materials or Components Maintenance of Electro-mechanical Supervisory Equipment Maintenance of Mark I Overhead Line Equipment Maintenance of Mark Illa Overhead Line Equipment Maintenance of Mark Illa Overhead Line Equipment Maintenance of Mark Illb Overhead Line Equipment Maintenance of Mark Illb Overhead Line Equipment Maintenance of Negative Traction Cables and Bonding for DC Conductor Rail Systems. Maintenance of Plasma Displays (SISS)	8205555	04 00 01 03 04 02 03 03 03 03 03 03 04 05 05 05 05 05 05 05 05 05 05 05 05 05
Maintaining Track Assets at Level Crossings Maintenance and Contents of the National Hazard Directory Maintenance Arc Welding of Rails, Switches and Crossings Maintenance Compliance Indicator Reporting Maintenance of an EPS (Enhanced Permissible Speed) Railway Maintenance of Electrification, Plant, Signalling and Telecommunications Equipment, Incorporating Asbestos Materials or Components Maintenance of Electro-mechanical Supervisory Equipment Maintenance of Mark I Overhead Line Equipment Maintenance of Mark Illa Overhead Line Equipment Maintenance of Mark Illb Overhead Line Equipment Maintenance of Negative Traction Cables and Bonding for DC Conductor Rail Systems Maintenance of Plasma Displays (SISS) Maintenance of Positive Conductor Rail and Traction Cables for DC Conductor Rail Systems.	82055555	04 00 01 03 04 02 09 09 05 05 05 05 05 05 05 05 05 05 05 05 05
Maintaining Track Assets at Level Crossings Maintenance and Contents of the National Hazard Directory Maintenance Arc Welding of Rails, Switches and Crossings Maintenance Compliance Indicator Reporting Maintenance of an EPS (Enhanced Permissible Speed) Railway Maintenance of Electrification, Plant, Signalling and Telecommunications Equipment, Incorporating Asbestos Materials or Components Maintenance of Electro-mechanical Supervisory Equipment Maintenance of Mark I Overhead Line Equipment Maintenance of Mark Illa Overhead Line Equipment Maintenance of Mark Illb Overhead Line Equipment Maintenance of Negative Traction Cables and Bonding for DC Conductor Rail Systems Maintenance of Plasma Displays (SISS) Maintenance of Positive Conductor Rail and Traction Cables for DC Conductor Rail Systems Maintenance of Telecommunications Equipment	8 19 20 5 5 5 5 5 5 17	04 00 01 01 02 03 03 04 02 03 03 04 05 05 05 05 05 05 05 05 05 05 05 05 05
Maintaining Track Assets at Level Crossings Maintenance and Contents of the National Hazard Directory Maintenance Arc Welding of Rails, Switches and Crossings Maintenance Compliance Indicator Reporting Maintenance of an EPS (Enhanced Permissible Speed) Railway Maintenance of Electrification, Plant, Signalling and Telecommunications Equipment, Incorporating Asbestos Materials or Components Maintenance of Electro-mechanical Supervisory Equipment Maintenance of Mark I Overhead Line Equipment Maintenance of Mark IIIa Overhead Line Equipment Maintenance of Mark IIIb Overhead Line Equipment Maintenance of Negative Traction Cables and Bonding for DC Conductor Rail Systems Maintenance of Plasma Displays (SISS) Maintenance of Positive Conductor Rail and Traction Cables for DC Conductor Rail Systems Maintenance of Telecommunications Equipment Maintenance of Track Assets	8 19 20 5 5 5 5 5 17 17	04 00 01 01 03 04 02 09 05 05 05 05 05 05 05 05 05 05 05 05 05
Mainteance and Contents of the National Hazard Directory Maintenance Arc Welding of Rails, Switches and Crossings Maintenance Compliance Indicator Reporting Maintenance of an EPS (Enhanced Permissible Speed) Railway Maintenance of Electrification, Plant, Signalling and Telecommunications Equipment, Incorporating Asbestos Materials or Components Maintenance of Electro-mechanical Supervisory Equipment Maintenance of Mark I Overhead Line Equipment Maintenance of Mark Illa Overhead Line Equipment Maintenance of Mark Illb Overhead Line Equipment Maintenance of Mark Illb Overhead Line Equipment Maintenance of Negative Traction Cables and Bonding for DC Conductor Rail Systems Maintenance of Positive Conductor Rail and Traction Cables for DC Conductor Rail Systems Maintenance of Telecommunications Equipment Maintenance of Telecommunications Equipment Maintenance of Track Assets. Maintenance Specification for Electrification Distribution Equipment.	820555555	04 00 10 10 10 10 10 10 10 10 10 10 10 10
Mainteance and Contents of the National Hazard Directory Maintenance Arc Welding of Rails, Switches and Crossings Maintenance Compliance Indicator Reporting Maintenance of an EPS (Enhanced Permissible Speed) Railway Maintenance of Electrification, Plant, Signalling and Telecommunications Equipment, Incorporating Asbestos Materials or Components Maintenance of Electro-mechanical Supervisory Equipment Maintenance of Mark I Overhead Line Equipment Maintenance of Mark Illa Overhead Line Equipment Maintenance of Mark Illb Overhead Line Equipment Maintenance of Mark Illb Overhead Line Equipment Maintenance of Negative Traction Cables and Bonding for DC Conductor Rail Systems Maintenance of Positive Conductor Rail and Traction Cables for DC Conductor Rail Systems Maintenance of Telecommunications Equipment Maintenance of Telecommunications Equipment Maintenance of Track Assets. Maintenance Specification for Electrification Distribution Equipment.	820555555	04 00 10 10 10 10 10 10 10 10 10 10 10 10
Maintaining Track Assets at Level Crossings Maintenance and Contents of the National Hazard Directory Maintenance Arc Welding of Rails, Switches and Crossings Maintenance Compliance Indicator Reporting Maintenance of an EPS (Enhanced Permissible Speed) Railway Maintenance of Electrification, Plant, Signalling and Telecommunications Equipment, Incorporating Asbestos Materials or Components Maintenance of Electro-mechanical Supervisory Equipment Maintenance of Mark I Overhead Line Equipment Maintenance of Mark IIIa Overhead Line Equipment Maintenance of Mark IIIb Overhead Line Equipment Maintenance of Negative Traction Cables and Bonding for DC Conductor Rail Systems Maintenance of Plasma Displays (SISS) Maintenance of Positive Conductor Rail and Traction Cables for DC Conductor Rail Systems Maintenance of Telecommunications Equipment Maintenance of Track Assets	82055555	04 00 01 03 04 02 09 09 05 05 05 05 05 05 05 05 05 05 05 05 05
Maintaining Track Assets at Level Crossings Maintenance and Contents of the National Hazard Directory Maintenance Arc Welding of Rails, Switches and Crossings Maintenance Compliance Indicator Reporting Maintenance of an EPS (Enhanced Permissible Speed) Railway Maintenance of Electrification, Plant, Signalling and Telecommunications Equipment, Incorporating Asbestos Materials or Components Maintenance of Electro-mechanical Supervisory Equipment Maintenance of Mark I Overhead Line Equipment Maintenance of Mark Illa Overhead Line Equipment Maintenance of Mark Illb Overhead Line Equipment Maintenance of Negative Traction Cables and Bonding for DC Conductor Rail Systems Maintenance of Plasma Displays (SISS) Maintenance of Positive Conductor Rail and Traction Cables for DC Conductor Rail Systems Maintenance of Track Assets Maintenance of Track Assets Maintenance Specification for Electrification Distribution Equipment Maintenance Specification for Fixed Plant Equipment Maintenance Timesheet process	8205555555555555	04 00 01 03 04 03 03 03 03 03 03 03 03 03 03 03 03 03
Mainteance and Contents of the National Hazard Directory Maintenance Arc Welding of Rails, Switches and Crossings Maintenance Compliance Indicator Reporting Maintenance of an EPS (Enhanced Permissible Speed) Railway Maintenance of Electrification, Plant, Signalling and Telecommunications Equipment, Incorporating Asbestos Materials or Components Maintenance of Electro-mechanical Supervisory Equipment Maintenance of Mark I Overhead Line Equipment Maintenance of Mark Illa Overhead Line Equipment Maintenance of Mark Illb Overhead Line Equipment Maintenance of Mark Illb Overhead Line Equipment Maintenance of Negative Traction Cables and Bonding for DC Conductor Rail Systems Maintenance of Positive Conductor Rail and Traction Cables for DC Conductor Rail Systems Maintenance of Telecommunications Equipment Maintenance of Telecommunications Equipment Maintenance Specification for Electrification Distribution Equipment Maintenance Specification for Fixed Plant Equipment	820555555	04 00 01 03 04 02 09 09 05 05 05 05 05 05 05 05 05 05 05 05 05

Management and Control of Projects by the OCR Team		
	20	
Management of Amey 3rd Line HABD Support Contract		
Management of Asset Data and Information in the Rail Vehicle Asset Register	24	4
Management of Basic Visual Inspection	199	9
Management of Broken Rails		
Management of Building Services		
Management of Cable & Wire Insulation		
Management of Coal Mining Subsidence Affecting Track Infrastructure	20 ⁻	1
Management of Cold Weather Precautions (Track)	20	1
Management of Contractors.		
Management of Data from Logging Systems & Event Recorders		
Management of Defective Cables	158	8
Management of Disconnections that Affect Signalling Equipment		
Management of Earthworks Manual		7
Management of ERTMS National Identities	15	1
Management of Escalator and Moving Walk Assets	20	6
Management of Existing Ancillary Structures	2	5
Management of Existing Bridges and Culverts		
Management of Existing Buildings and Station Structures		
Management of Existing Retaining Walls	2	5
Management of Hot Weather Precautions (Track)	20 ⁻	1
Management of Incidents Involving Damage to the OLE		
Management of Industrial Rail Vehicles		
Management of Isolation, Re-sets & Restoration On Axle Counter Equipment		
Management of Lift Assets	20	6
Management of M&EE Safety Related Event Reports		
Management of Maintenance and Change for Railbound Vehicles and On Track Plant		
Management of Maintenance Work Within a Worksite to Prevent a Possession Overrun		
Management of Manual Handling Risk		
Management of Manual Ultrasonic Weld Testing	199	9
Management of Occupational Road Risk Policy		
Management of Operational Signalling Equipment Involved in Wrong Side Failures and Incidents		
Management of Pan 8 and Lockspiked Track	18	5
Management of Permanent Way Inspections	199	9
Management of Power Supplies to Telecomms Equipment		
Management of Rail Defects		
Management of Rail Stress and Critical Rail Temperatures		
Management of Rail Welding		
Management of Rails Ultrasonically Tested by the Ultrasonic Test Unit (UTU)	203	3
Management of Reports of Safety Related Geotechnical Incidents		
Management of Reports on Bridge Strikes		
Management of Request for Extended DC Feeding Arrangements		
Management of Responses to Extreme Weather Conditions at Structures, Earthworks and Other Key Locations	199	9
Management of Right On Arrival and Repeat Signal Failures	158	8
Management of Risk Arising from Deferred Renewals		
Management of Risk Arising from Deferred Renewals		
Management of Risk Arising from Deferred Renewals (Track)	200	0
	200	0
Management of Risk Arising from Deferred Renewals (Track)	200 104	0 4
Management of Risk Arising from Deferred Renewals (Track)	200 104 11	0 4 1
Management of Risk Arising from Deferred Renewals (Track)	200 104 11 ²	0 4 1 7
Management of Risk Arising from Deferred Renewals (Track)	200 11 13 15	0 4 1 7
Management of Risk Arising from Deferred Renewals (Track)	200 104 117 137 150	0 4 1 7 6 2
Management of Risk Arising from Deferred Renewals (Track)	200 104 117 137 150	0 4 1 7 6 2
Management of Risk Arising from Deferred Renewals (Track) Management of Risk at User Worked Level Crossings Equipped with Power Gate Openers (POGOs) or with Barriers and Miniature Stop Lights (MSLs) Management of Rule Book Change Management of Safety Related Reports for Signalling and Telecoms Failures Management of Safety Related Reports for Signalling Failures Appendix Management of Safety Related Reports for Telecoms Failures Appendix Management of Short-term Network Change	200 104 13 150 182 109	0 4 1 7 6 2
Management of Risk Arising from Deferred Renewals (Track) Management of Risk at User Worked Level Crossings Equipped with Power Gate Openers (POGOs) or with Barriers and Miniature Stop Lights (MSLs) Management of Rule Book Change Management of Safety Related Reports for Signalling and Telecoms Failures	200 104 137 156 182 109	0 4 1 7 6 2 9 8
Management of Risk Arising from Deferred Renewals (Track) Management of Risk at User Worked Level Crossings Equipped with Power Gate Openers (POGOs) or with Barriers and Miniature Stop Lights (MSLs) Management of Rule Book Change Management of Safety Related Reports for Signalling and Telecoms Failures Management of Safety Related Reports for Signalling Failures Appendix Management of Safety Related Reports for Telecoms Failures Appendix Management of Sofort-term Network Change Management of Signal Relay Reservicing Management of Signal Relay Reservicing Management of Signalling and Communication Systems	200 104 13 150 182 109 13	041762987
Management of Risk Arising from Deferred Renewals (Track) Management of Risk at User Worked Level Crossings Equipped with Power Gate Openers (POGOs) or with Barriers and Miniature Stop Lights (MSLs) Management of Safety Related Reports for Signalling and Telecoms Failures Management of Safety Related Reports for Signalling Failures Appendix Management of Safety Related Reports for Telecoms Failures Appendix Management of Safety Related Reports for Telecoms Failures Appendix Management of Signal Relay Reservicing. Management of Signalling and Communication Systems Management of Signalling Defects.	200 104 13 156 182 109 133	0417629879
Management of Risk Arising from Deferred Renewals (Track) Management of Risk at User Worked Level Crossings Equipped with Power Gate Openers (POGOs) or with Barriers and Miniature Stop Lights (MSLs) Management of Rule Book Change Management of Safety Related Reports for Signalling and Telecoms Failures Management of Safety Related Reports for Signalling Failures Appendix Management of Safety Related Reports for Telecoms Failures Appendix Management of Sofort-term Network Change Management of Signal Relay Reservicing Management of Signal Relay Reservicing Management of Signalling and Communication Systems	200 104 13 156 182 109 133	0417629879
Management of Risk Arising from Deferred Renewals (Track) Management of Risk at User Worked Level Crossings Equipped with Power Gate Openers (POGOs) or with Barriers and Miniature Stop Lights (MSLs) Management of Rule Book Change	20010413150182109133156156	0417629879
Management of Risk Arising from Deferred Renewals (Track) Management of Risk at User Worked Level Crossings Equipped with Power Gate Openers (POGOs) or with Barriers and Miniature Stop Lights (MSLs). Management of Rule Book Change Management of Safety Related Reports for Signalling and Telecoms Failures Management of Safety Related Reports for Signalling Failures Appendix Management of Safety Related Reports for Telecoms Failures Appendix Management of Short-term Network Change Management of Signal Relay Reservicing Management of Signalling and Communication Systems Management of Signalling Defects Management of Signalling Maintenance Diagrams Management of Signalling Power Supplies		041762987991
Management of Risk Arising from Deferred Renewals (Track) Management of Risk at User Worked Level Crossings Equipped with Power Gate Openers (POGOs) or with Barriers and Miniature Stop Lights (MSLs) Management of Rule Book Change Management of Safety Related Reports for Signalling and Telecoms Failures		0417629879918
Management of Risk Arising from Deferred Renewals (Track) Management of Risk at User Worked Level Crossings Equipped with Power Gate Openers (POGOs) or with Barriers and Miniature Stop Lights (MSLs) Management of Rule Book Change Management of Safety Related Reports for Signalling and Telecoms Failures		04176298799189
Management of Risk Arising from Deferred Renewals (Track) Management of Risk at User Worked Level Crossings Equipped with Power Gate Openers (POGOs) or with Barriers and Miniature Stop Lights (MSLs) Management of Rule Book Change Management of Safety Related Reports for Signalling and Telecoms Failures		041762987991891
Management of Risk Arising from Deferred Renewals (Track) Management of Risk at User Worked Level Crossings Equipped with Power Gate Openers (POGOs) or with Barriers and Miniature Stop Lights (MSLs) Management of Rule Book Change Management of Safety Related Reports for Signalling and Telecoms Failures Management of Safety Related Reports for Signalling Failures Appendix Management of Safety Related Reports for Telecoms Failures Appendix Management of Signal Relay Reservicing Management of Signal Relay Reservicing Management of Signalling and Communication Systems Management of Signalling Defects Management of Signalling Maintenance Diagrams Management of Signalling Power Supplies Management of Signalling Wrong Side Failures Management of SINCS Records for Telecoms Assets Management of Spoken Safety Communication Management of Structures		0417629879918916
Management of Risk Arising from Deferred Renewals (Track) Management of Risk at User Worked Level Crossings Equipped with Power Gate Openers (POGOs) or with Barriers and Miniature Stop Lights (MSLs) Management of Rule Book Change Management of Safety Related Reports for Signalling and Telecoms Failures		0417629879918916
Management of Risk Arising from Deferred Renewals (Track) Management of Risk at User Worked Level Crossings Equipped with Power Gate Openers (POGOs) or with Barriers and Miniature Stop Lights (MSLs)		04176298799189167
Management of Risk Arising from Deferred Renewals (Track) Management of Risk at User Worked Level Crossings Equipped with Power Gate Openers (POGOs) or with Barriers and Miniature Stop Lights (MSLs). Management of Rule Book Change Management of Safety Related Reports for Signalling and Telecoms Failures Management of Safety Related Reports for Signalling Failures Appendix Management of Safety Related Reports for Telecoms Failures Appendix Management of Short-term Network Change Management of Signal Relay Reservicing. Management of Signalling and Communication Systems Management of Signalling Defects. Management of Signalling Maintenance Diagrams Management of Signalling Power Supplies Management of Signalling Wrong Side Failures Management of SINCS Records for Telecoms Assets Management of Spoken Safety Communication Management of Structures Management of Structures Management of the Control and Calibration of Inspection, Measuring and Test Equipment Management of the Risk of Bridge Strikes		041762987991891676
Management of Risk Arising from Deferred Renewals (Track)		0417629879918916763
Management of Risk Arising from Deferred Renewals (Track)		04176298799189167635
Management of Risk Arising from Deferred Renewals (Track) Management of Risk at User Worked Level Crossings Equipped with Power Gate Openers (POGOs) or with Barriers and Miniature Stop Lights (MSLs) Management of Risk at User Worked Level Crossings Equipped with Power Gate Openers (POGOs) or with Barriers and Miniature Stop Lights (MSLs) Management of Safety Related Reports for Signalling and Telecoms Failures Management of Safety Related Reports for Telecoms Failures Appendix Management of Short-term Network Change Management of Signal Relay Reservicing Management of Signalling and Communication Systems Management of Signalling Defects Management of Signalling Maintenance Diagrams Management of Signalling Power Supplies Management of Signalling Wrong Side Failures Management of Signalling Wrong Side Failures Management of Spoken Safety Communication Management of Spoken Safety Communication Management of Spoken Safety Communication Management of the Control and Calibration of Inspection, Measuring and Test Equipment Management of the Risk of Bridge Strikes Management of the Risk of Bridge Strikes from Road Vehicles and Waterborne Vessels Management of Tight Clearances and Track Position	200 100 111 133 155 155 155 155 155 155 155 155	041762987991891676352
Management of Risk Arising from Deferred Renewals (Track)	200 100 111 133 155 155 155 155 155 155 155 155	041762987991891676352
Management of Risk Arising from Deferred Renewals (Track) Management of Risk at User Worked Level Crossings Equipped with Power Gate Openers (POGOs) or with Barriers and Miniature Stop Lights (MSLs) Management of Risk at User Worked Level Crossings Equipped with Power Gate Openers (POGOs) or with Barriers and Miniature Stop Lights (MSLs) Management of Safety Related Reports for Signalling and Telecoms Failures Management of Safety Related Reports for Telecoms Failures Appendix Management of Safety Related Reports for Telecoms Failures Appendix Management of Signal Relay Reservicing Management of Signalling and Communication Systems Management of Signalling Defects Management of Signalling Defects Management of Signalling Power Supplies Management of Signalling Wrong Side Failures Management of Signalling Wrong Side Failures Management of Spoken Safety Communication Management of Structures Management of the Control and Calibration of Inspection, Measuring and Test Equipment Management of the Risk of Bridge Strikes from Road Vehicles and Waterborne Vessels Management of Tright Clearances and Track Position Management of Tight Clearances and Track Position Management of Tight Clearances and Track Position	200 100 110 110 110 110 110 110 110 110	0417629879918916763521
Management of Risk Arising from Deferred Renewals (Track) Management of Risk at User Worked Level Crossings Equipped with Power Gate Openers (POGOs) or with Barriers and Miniature Stop Lights (MSLs) Management of Rule Book Change Management of Safety Related Reports for Signalling and Telecoms Failures Management of Safety Related Reports for Signalling Failures Appendix Management of Safety Related Reports for Telecoms Failures Appendix Management of Soft-trem Network Change Management of Signal Relay Reservicing. Management of Signalling and Communication Systems Management of Signalling Defects Management of Signalling Maintenance Diagrams Management of Signalling Maintenance Diagrams Management of Signalling Worng Side Failures Management of Signalling Communication Management of Signalling Worng Side Failures Management of Signalling Worng Side Failures Management of Structures Management of Structures Management of Structures Management of He Control and Calibration of Inspection, Measuring and Test Equipment Management of the Risk of Bridge Strikes Management of the Risk of Bridge Strikes from Road Vehicles and Waterborne Vessels Management of Third Party Complaints Management of Tight Clearances and Track Position Management of Tight Clearances and Track Position Management of Track Assets		04176298799189167635219
Management of Risk Arising from Deferred Renewals (Track) Management of Risk at User Worked Level Crossings Equipped with Power Gate Openers (POGOs) or with Barriers and Miniature Stop Lights (MSLs) Management of Safety Related Reports for Signalling and Telecoms Failures Management of Safety Related Reports for Signalling Failures Appendix Management of Safety Related Reports for Telecoms Failures Appendix Management of Safety Related Reports for Telecoms Failures Appendix Management of Signaty Related Reports for Telecoms Failures Appendix Management of Signal Relay Reservicing Management of Signalling and Communication Systems Management of Signalling and Communication Systems Management of Signalling Maintenance Diagrams Management of Signalling Maintenance Diagrams Management of Signalling Worng Side Failures Management of Silvalling Worng Side Failures Management of Silvalling Worng Side Failures Management of Structures Management of Structures Management of the Control and Calibration of Inspection, Measuring and Test Equipment Management of the Risk of Bridge Strikes Management of the Risk of Bridge Strikes from Road Vehicles and Waterborne Vessels Management of Tight Clearances and Track Position Management of Tight Clearances and Track Position Management of Track Assets Management of Track Geometry Recording and Remedial Actions.		041762987991891676352191
Management of Risk Arising from Deferred Renewals (Track). Management of Risk at User Worked Level Crossings Equipped with Power Gate Openers (POGOs) or with Barriers and Miniature Stop Lights (MSLs)		0417629879918916763521917
Management of Risk Arising from Deferred Renewals (Track) Management of Risk at User Worked Level Crossings Equipped with Power Gate Openers (POGOs) or with Barriers and Miniature Stop Lights (MSLs) Management of Safety Related Reports for Signalling and Telecoms Failures Management of Safety Related Reports for Signalling Failures Appendix Management of Safety Related Reports for Telecoms Failures Appendix Management of Safety Related Reports for Telecoms Failures Appendix Management of Signal Relay Reservicing. Management of Signal Relay Reservicing. Management of Signalling and Communication Systems Management of Signalling Defects. Management of Signalling Power Supplies Management of Signalling Power Supplies Management of Signalling Wrong Side Failures Management of Signalling Wrong Side Failures Management of Spoken Safety Communication Management of Spoken Safety Communication Management of the Control and Calibration of Inspection, Measuring and Test Equipment Management of the Control and Calibration of Inspection, Measuring and Test Equipment Management of Third Party Complaints Management of Third Party Complaints Management of Third Party Complaints Management of Tight Clearances and Track Position Management of Track Assets Management of Track Geometry Recording and Remedial Actions Management of Track Geometry Recording and Remedial Actions Management of Warnings and Alarms Received from Trackside Pantograph Monitoring Equipment		04176298799189167635219170
Management of Risk Arising from Deferred Renewals (Track). Management of Risk at User Worked Level Crossings Equipped with Power Gate Openers (POGOs) or with Barriers and Miniature Stop Lights (MSLs)		04176298799189167635219170
Management of Risk Arising from Deferred Renewals (Track) Management of Risk at User Worked Level Crossings Equipped with Power Gate Openers (POGOs) or with Barriers and Miniature Stop Lights (MSLs) Management of Safety Related Reports for Signalling and Telecoms Failures Management of Safety Related Reports for Signalling Failures Appendix Management of Safety Related Reports for Signalling Failures Appendix Management of Safety Related Reports for Telecoms Failures Appendix Management of Sont-term Network Change Management of Signal Relay Reservicing Management of Signalling and Communication Systems Management of Signalling and Communication Systems Management of Signalling Poter Supplies Management of Signalling Power Supplies Management of Signalling Wong Side Failures Management of Signalling Wong Side Failures Management of Spoken Safety Communication Management of Spoken Safety Communication Management of the Control and Calibration of Inspection, Measuring and Test Equipment Management of the Risk of Bridge Strikes from Road Vehicles and Waterborne Vessels Management of Third Party Complaints Management of Tight Clearances and Track Position Management of Tight Clearances and Track Position Management of Track Assets Management of Track Assets Management of Track Geometry Recording and Remedial Actions Management of Water Supply Management of Water Supply		041762987991891676352191705
Management of Risk Arising from Deferred Renewals (Track) Management of Risk at User Worked Level Crossings Equipped with Power Gate Openers (POGOs) or with Barriers and Miniature Stop Lights (MSLs)		0417629879918916763521917057
Management of Risk Arising from Deferred Renewals (Track) Management of Risk at User Worked Level Crossings Equipped with Power Gate Openers (POGOs) or with Barriers and Miniature Stop Lights (MSLs)		04176298799189167635219170576
Management of Risk Arising from Deferred Renewals (Track) Management of Risk at User Worked Level Crossings Equipped with Power Gate Openers (POGOs) or with Barriers and Miniature Stop Lights (MSLs)	200 10- 111 133 155 155 175 177 177 111 20 218 20 20 218 20 20 218 20 20 20 20 20 20 20 20 20 20 20 20 20	041762987991891676352191705764
Management of Risk Arising from Deferred Renewals (Track) Management of Risk at User Worked Level Crossings Equipped with Power Gate Openers (POGOs) or with Barriers and Miniature Stop Lights (MSLs)		0417629879918916763521917057645
Management of Risk Arising from Deferred Renewals (Track) Management of Risk at User Worked Level Crossings Equipped with Power Gate Openers (POGOs) or with Barriers and Miniature Stop Lights (MSLs)		0417629879918916763521917057645
Management of Risk Arising from Deferred Renewals (Track). Management of Risk at User Worked Level Crossings Equipped with Power Gate Openers (POGOs) or with Barriers and Miniature Stop Lights (MSLs)		04176298799189167635219170576453
Management of Risk At User Worked Level Crossings Equipped with Power Gate Openers (POGOs) or with Barriers and Miniature Stop Lights (MSLs)	200 100 111 131 131 131 131 131 131 131 1	041762987991891676352191705764537
Management of Risk At User Worked Level Crossings Equipped with Power Gate Openers (POGOs) or with Barriers and Miniature Stop Lights (MSLs)		0417629879918916763521917057645375
Management of Risk At User Worked Level Crossings Equipped with Power Gate Openers (POGOs) or with Barriers and Miniature Stop Lights (MSLs)		04176298799189167635219170576453752
Management of Risk At User Worked Level Crossings Equipped with Power Gate Openers (POGOs) or with Barriers and Miniature Stop Lights (MSLs)		041762987991891676352191705764537520
Management of Risk At User Worked Level Crossings Equipped with Power Gate Openers (POGOs) or with Barriers and Miniature Stop Lights (MSLs)		041762987991891676352191705764537520
Management of Risk At Jising from Deferred Renewals (Track) Management of Risk at User Worked Level Crossings Equipped with Power Gate Openers (POGOs) or with Barriers and Miniature Stop Lights (MSLs) Management of Salety Related Reports for Signalling and Telecoms Failures Management of Salety Related Reports for Signalling and Telecoms Failures Management of Salety Related Reports for Telecoms Failures Appendix Management of Salety Related Reports for Telecoms Failures Appendix Management of Salety Related Reports for Telecoms Failures Appendix Management of Short-tern Network Change. Management of Signalling Age Reservicing. Management of Signalling and Communication Systems Management of Signalling and Communication Systems Management of Signalling Maintenance Diagrams Management of Signalling Power Supplies Management of Signalling Power Supplies Management of Signalling Wong Side Failures Management of Sinch Salety Communication Management of Short Salety Communication Management of Structures Management of Structures Management of the Risk of Bridge Strikes Management of the Risk of Bridge Strikes from Road Vehicles and Waterborne Vessels Management of Tight Clearances and Track Position Management of Tight Clearances and Track Position Management of Tight Clearances and Track Position Management of Track Assets Management of Track Secometry Recording and Remedial Actions Management of Track Secometry Recording and Remedial Actions Management of Track Position Management of Track Secometry Recording and Remedial Actions Management of Water Supply Management of Marier Marier Marier Marier Mari		0417629879918916763521917057645375202
Management of Risk Arising from Deferred Renewals (Track) Management of Risk at User Worked Level Crossings Equipped with Power Gate Openers (POGOs) or with Barriers and Miniature Stop Lights (MSLs). Management of Safety Related Reports for Signalling and Telecoms Failures. Management of Safety Related Reports for Signalling and Telecoms Failures. Management of Safety Related Reports for Signalling Failures Appendix. Management of Safety Related Reports for Telecoms Failures Appendix. Management of Short-term Network Change. Management of Signalling And Communication Systems Management of Signalling Defects. Management of Signalling Defects. Management of Signalling Defects. Management of Signalling Dever Supplies. Management of Signalling More Signalling Maintenance Diagrams. Management of Signalling More Signalling Maintenance Diagrams. Management of Siros Records for Telecoms Assets Management of Siros Records for Telecoms Assets Management of Structures Management of Shructures Management of the Control and Calibration of Inspection, Measuring and Test Equipment. Management of the Risk of Bridge Strikes from Road Vehicles and Waterborne Vessels. Management of Third Party Complaints Management of Third Party Complaints Management of Track Assets Management of Track Cearances and Track Position. Management of Track Geometry Recording and Remedial Actions Management of Warrings and Alarms Received from Trackside Pantograph Monitoring Equipment Management of Warrings and Alarms Received from Trackside Pantograph Monitoring Equipment Management of Warrings and Alarms Received from Trackside Pantograph Monitoring Equipment Management of Warrings and Alarms Received from Trackside Pantograph Monitoring Equipment Management of Warrings and Alarms Received from Trackside Pantograph Monitoring Equipment Management of Warrings and Alarms Received from Trackside Pantograph Monitoring Equipment Management of Warrings in the Narrian Marrian Management of Polential Effects of Coal Mining Subs	200 100 111 131 131 131 131 131 131 131 1	04176298799189167635219170576453752022
Management of Risk At Jising from Deferred Renewals (Track) Management of Risk at User Worked Level Crossings Equipped with Power Gate Openers (POGOs) or with Barriers and Miniature Stop Lights (MSLs) Management of Salety Related Reports for Signalling and Telecoms Failures Management of Salety Related Reports for Signalling and Telecoms Failures Management of Salety Related Reports for Telecoms Failures Appendix Management of Salety Related Reports for Telecoms Failures Appendix Management of Salety Related Reports for Telecoms Failures Appendix Management of Short-tern Network Change. Management of Signalling Age Reservicing. Management of Signalling and Communication Systems Management of Signalling and Communication Systems Management of Signalling Maintenance Diagrams Management of Signalling Power Supplies Management of Signalling Power Supplies Management of Signalling Wong Side Failures Management of Sinch Salety Communication Management of Short Salety Communication Management of Structures Management of Structures Management of the Risk of Bridge Strikes Management of the Risk of Bridge Strikes from Road Vehicles and Waterborne Vessels Management of Tight Clearances and Track Position Management of Tight Clearances and Track Position Management of Tight Clearances and Track Position Management of Track Assets Management of Track Secometry Recording and Remedial Actions Management of Track Secometry Recording and Remedial Actions Management of Track Position Management of Track Secometry Recording and Remedial Actions Management of Water Supply Management of Marier Marier Marier Marier Mari	200 10- 11- 13 15- 15- 15- 15- 15- 15- 15- 15- 15- 15-	041762987991891676352191705764537520222

Vechanical Locking Handbook	
	86
Message Handling and Data Transmission Requirements Between Processor Based Systems	
Westadata for Documents and Records	
Vethodology for the Demonstration of Compatibility with 50Hz Double Rail Track Circuits	
Vethodology for the Demonstration of Compatibility with 50Hz Single Rail Track Circuits	166
Vethodology for the Demonstration of Compatibility with Axle Counters	162
Methodology for the Demonstration of Compatibility with FA2600 Track Circuits on the DC Railway	166
Methodology for the Demonstration of Compatibility with HVI Track Circuits	166
Methodology for the Demonstration of Compatibility with Lineside Equipment	162
Methodology for the Demonstration of Compatibility with Reed FDM Systems on the AC and DC Railways.	
Methodology for the Demonstration of Compatibility with Route Relay and Solid State Interlockings	
Vethodology for the Demonstration of Compatibility with Telecoms Systems	
Vethodology for the Demonstration of Compatibility with TI 21 Track Circuits	
Methodology for the Demonstration of Compatibility with TPWS Trackside Equipment	131
Methodology for the Demonstration of Compliance with Single Rail Reed Track Circuits on the AC Railway	130
Methodology for the Demonstration of Electrical Compatibility with DC (AC-immune) Track Circuits	130
Methodology for the Demonstration of Electrical Compatibility with Double Rail Reed Track Circuits on the DC Railway	
Methodology for the Demonstration of Electrical Compatibility with Train Detection System in use on Non-Electrified Lines.	
Methodology for the Determination of Interaction with Neighbouring Railways	100
Well touring for the Delethination of interaction with reignbouring Kallways	100
Miniature Stop Light Unit	
Vining Manual	
Nobile Wheel Reprofiling Machines	
Model Clauses for Civil Engineering Works	28
Modular Signalling Handbook	150
Monitoring of Spoken Safety Communications	
Wonitoring Track Over or Adjacent to Construction Works	
National Asset Protection and Optimisation Delivery Framework	
National Operating Procedures Index	
NDS Process for the Management of Fatigue and Working Hours for Employees Undertaking Safety Critical Work	
Network Capability Management Procedure	
Network Operations Non-Operations Staff Management Self Assurance Procedure	85
Network Rail Asset Management Policy – Telecommunications Engineering	172
Network Rail Assurance Framework	
Network Rail Assurance Panel Processes	
Network Rail Business Continuity Management	
Network Rail National Emergency Plan	
Network Rail Requirements	
Network Rail Requirements Manual	
Network Rail Risk Policy	95
Network Rail Security Manual	110
New Starters Mentoring (Passport Scheme)	
Non-intrusive Earth Leakage Test Adapter for Reed FDM Systems	
Notification of Energisation of New AC and DC Electrified Lines	
NR 56V Standardised S&C - Assembly and Maintenance	
NR 60 Mark 2 Standardised S&C – Assembly and Maintenance	
Dak Keys For Bullhead Rail	
Dak Keys For Bullhead Rail	83
Dak Keys For Bullhead Rail	83 83
Dak Keys For Bullhead Rail	83 83
Dak Keys For Bullhead Rail	83 83 183
Dak Keys For Bullhead Rail	83 83 183 107
Dak Keys For Bullhead Rail	83 183 107 50
Dak Keys For Bullhead Rail	83 183 107 50 131
Dak Keys For Bullhead Rail	83 183 107 50 131
Dak Keys For Bullhead Rail	83 183 107 50 131 116
Dak Keys For Bullhead Rail	83 183 107 50 131 116 172
Dak Keys For Bullhead Rail	83 183 107 50 131 116 172 83
Dak Keys For Bullhead Rail	83183107501311161728358
Dak Keys For Bullhead Rail	83183107501311161728358
Dak Keys For Bullhead Rail	831835011611617283585853
Dak Keys For Bullhead Rail	83183501161728358475361
Dak Keys For Bullhead Rail	831831075013111617283584753
Dak Keys For Bullhead Rail	
Dak Keys For Bullhead Rail	
Dak Keys For Bullhead Rail	
Dak Keys For Bullhead Rail DCR Incident Support for LNW Route E&P Engineers DCR Team Materials Process Office Telephone System Installations Dn-Track Machines (OTMs) Driver and Operations Standards Manual Dperating & Maintaining Escalator Trolleys at London Victoria. Dperation and Maintenance of Non-intrusive Earth Leakage Test Adapter for Reed FDM Systems Produced to Specification EDS 01/96 MOD State 3 Dperation and Use of Railbound Vehicles and On-track Plant Dperational Concentrator System (OCS) Dverhead Condition Renewals (OCR) - Allocation Design Dverhead Contact System Design Specification. Dverhead Line Equipment Campaign Changes. Dverhead Line Equipment Campaign Changes. Dverhead Line Work Instructions. Dverlay Miniature Stop Light Equipment Specification. Dverlay Miniature Stop Light Equipment Specification. Dverlay Miniature Stop Light Equipment Specification. Dverlay GElectromagnetic Coupling Between Traction Systems and Telecommunications Cables. Pearlitic Rails. Peer Reviews of Project and Programme Delivery.	
Dak Keys For Bullhead Rail	
Dak Keys For Bullhead Rail DCR Incident Support for LNW Route E&P Engineers DCR Team Materials Process Dffice Telephone System Installations. Dn-Track Machines (OTMs) Driver and Operations Standards Manual. Dperating & Maintaining Escalator Trolleys at London Victoria. Dperation and Maintenance of Non-intrusive Earth Leakage Test Adapter for Reed FDM Systems Produced to Specification EDS 01/96 MOD State 3 Dperation and Use of Railbound Vehicles and On-track Plant. Deperational Concentrator System (OCS) Diverhead Condition Renewals (OCR) - Allocation Design Diverhead Contact System Design Specification. Diverhead Line Equipment as Installed Data Records. Diverhead Line Equipment Campaign Changes. Diverhead Line Work Instructions Diverhead Line Work Instructions Diverhead Line Stop Light Equipment Specification. Diverview of Electromagnetic Coupling Between Traction Systems and Telecommunications Cables Paired Core Compound Filled Supervisory Cable. Pearlitic Rails. Peer Reviews of Project and Programme Delivery Peroricdic Inspection and Testing of Electrical Installations, Appliances and Equipment. Permanent Speed Restrictions Fitted with TPWS.	
Dak Keys For Bullhead Rail OCR Incident Support for LNW Route E&P Engineers OCR Team Materials Process Office Telephone System Installations Dn-Track Machines (OTMs) Driver and Operations Standards Manual Operating & Maintaining Escalator Trolleys at London Victoria. Dperation and Maintenance of Non-intrusive Earth Leakage Test Adapter for Reed FDM Systems Produced to Specification EDS 01/96 MOD State 3 Operation and Use of Railbound Vehicles and On-track Plant Operation and Use of Railbound Vehicles and On-track Plant Operational Concentrator System (OCS). Overhead Condition Renewals (OCR) - Allocation Design. Overhead Contact System Design Specification Overhead Line Equipment as Installed Data Records. Overhead Line Equipment Campaign Changes Overhead Line Equipment Campaign Changes Overlay Miniature Stop Light Equipment Specification. Overlay Miniature Stop Light Equipment Specification. Overlay Miniature Stop Light Equipment Specification. Overview of Electromagnetic Coupling Between Traction Systems and Telecommunications Cables Pearied Core Compound Filled Supervisory Cable Pearied Core Compound Filled Supervisory Cable Pearied Reviews of Project and Programme Delivery Periodic Inspection and Testing of Electrical Installations, Appliances and Equipment. Personal Protective Equipment and Workwear	
Dak Keys For Bullhead Rail DCR Incident Support for LNW Route E&P Engineers DCR Team Materials Process Dffice Telephone System Installations. Dn-Track Machines (OTMs) Driver and Operations Standards Manual. Dperating & Maintaining Escalator Trolleys at London Victoria. Dperation and Maintenance of Non-intrusive Earth Leakage Test Adapter for Reed FDM Systems Produced to Specification EDS 01/96 MOD State 3 Dperation and Use of Railbound Vehicles and On-track Plant. Deperational Concentrator System (OCS) Diverhead Condition Renewals (OCR) - Allocation Design Diverhead Contact System Design Specification. Diverhead Line Equipment as Installed Data Records. Diverhead Line Equipment Campaign Changes. Diverhead Line Work Instructions Diverhead Line Work Instructions Diverhead Line Stop Light Equipment Specification. Diverview of Electromagnetic Coupling Between Traction Systems and Telecommunications Cables Paired Core Compound Filled Supervisory Cable. Pearlitic Rails. Peer Reviews of Project and Programme Delivery Peroricdic Inspection and Testing of Electrical Installations, Appliances and Equipment. Permanent Speed Restrictions Fitted with TPWS.	
Dak Keys For Bullhead Rail OCR Incident Support for LNW Route E&P Engineers OCR Team Materials Process Office Telephone System Installations Dn-Track Machines (OTMs) Driver and Operations Standards Manual Operating & Maintaining Escalator Trolleys at London Victoria. Dperation and Maintenance of Non-intrusive Earth Leakage Test Adapter for Reed FDM Systems Produced to Specification EDS 01/96 MOD State 3 Operation and Use of Railbound Vehicles and On-track Plant Operation and Use of Railbound Vehicles and On-track Plant Operational Concentrator System (OCS). Overhead Condition Renewals (OCR) - Allocation Design. Overhead Contact System Design Specification Overhead Line Equipment as Installed Data Records. Overhead Line Equipment Campaign Changes Overhead Line Equipment Campaign Changes Overlay Miniature Stop Light Equipment Specification. Overlay Miniature Stop Light Equipment Specification. Overlay Miniature Stop Light Equipment Specification. Overview of Electromagnetic Coupling Between Traction Systems and Telecommunications Cables Pearied Core Compound Filled Supervisory Cable Pearied Core Compound Filled Supervisory Cable Pearied Reviews of Project and Programme Delivery Periodic Inspection and Testing of Electrical Installations, Appliances and Equipment. Personal Protective Equipment and Workwear	
Dak Keys For Bullhead Rail OCR Incident Support for LNW Route E&P Engineers OCR Team Materials Process Office Telephone System Installations On-Track Machines (OTMs) Driver and Operations Standards Manual Operating & Maintaining Escalator Trolleys at London Victoria Operation and Maintenance of Non-intrusive Earth Leakage Test Adapter for Reed FDM Systems Produced to Specification EDS 01/96 MOD State 3 Operation and Use of Railbound Vehicles and On-track Plant Operation and Use of Railbound Vehicles and On-track Plant Operational Concentrator System (OCS) Overhead Contact System Design Specification Overhead Contact System Design Specification Overhead Line Equipment as Installed Data Records Overhead Line Equipment Campaign Changes Overhead Line Work Instructions Overlay Miniature Stop Light Equipment Specification Overview of Electromagnetic Coupling Between Traction Systems and Telecommunications Cables Paired Core Compound Filled Supervisory Cable Perarlitic Rails Peer Reviews of Project and Programme Delivery Periodic Inspection and Testing of Electrical Installations, Appliances and Equipment Personal Protective Equipment and Workwear Personal Security	
Dak Keys For Bullhead Rail OCR Incident Support for LNW Route E&P Engineers OCR Team Materials Process Office Telephone System Installations Dn-Track Machines (OTMs) Driver and Operations Standards Manual Operating & Maintaining Escalator Trolleys at London Victoria Operation and Maintenance of Non-intrusive Earth Leakage Test Adapter for Reed FDM Systems Produced to Specification EDS 01/96 MOD State 3 Operation and Use of Railbound Vehicles and On-track Plant Operation and Use of Railbound Vehicles and On-track Plant Operational Concentrator System (OCS) Overhead Condition Renewals (OCR) - Allocation Design Overhead Contact System Design Specification Overhead Line Equipment as Installed Data Records Overhead Line Equipment Campaign Changes Overhead Line Equipment Campaign Changes Overlay Miniature Stop Light Equipment Specification Overlay Miniature Stop Light Equipment Specification Overview of Electromagnetic Coupling Between Traction Systems and Telecommunications Cables Pearlitic Rails Peer Reviews of Project and Programme Delivery Periodic Inspection and Testing of Electrical Installations, Appliances and Equipment Permanent Speed Restrictions Fitted with TPWS Personal Protective Equipment and Workwear Personal Protective Equipment and Workwear Personal Security Pest Management Piling Adjacent to the Running Line	
Dak Keys For Bullhead Rail	
Dak Keys For Bullhead Rail	
Dak Keys For Bullhead Raii. DCR Incident Support for LNW Route E&P Engineers DCR Team Materials Process Dffice Telephone System Installations. Dn-Track Machines (OTMs) Driver and Operations Standards Manual. Dperating & Maintaining Escalator Trolleys at London Victoria. Dperation and Maintenance of Non-intrusive Earth Leakage Test Adapter for Reed FDM Systems Produced to Specification EDS 01/96 MOD State 3 Dperation and Use of Railbound Vehicles and On-track Plant. Dperation and Use of Railbound Vehicles and On-track Plant. Dperation and Use of Railbound Vehicles and On-track Plant. Dperational Concentrator System (OCS) Dverhead Condition Renewals (OCR) - Allocation Design. Dverhead Contact System Design Specification Dverhead Line Equipment as Installed Data Records. Dverhead Line Equipment Campaign Changes Dverhead Line Equipment Campaign Changes Dverhead Line Work Instructions Dverlay Miniature Stop Light Equipment Specification. Dverview of Electromagnetic Coupling Between Traction Systems and Telecommunications Cables Paired Core Compound Filled Supervisory Cable. Pearlitic Rails. Peer Reviews of Project and Programme Delivery Periodic Inspection and Testing of Electrical Installations, Appliances and Equipment. Personal Protective Equipment and Workwear Personal Robustive Total Respections and Site Surveillance Planned Assurance Inspections and Site Surveillance Planned General Safety Inspections Planning and Control of Steam Locomotive Operation	
Dak Keys For Bullhead Rail. DCR Incident Support for LNW Route E&P Engineers DCR Team Materials Process Dffice Telephone System Installations. Dn-Track Machines (OTMs) Driver and Operations Standards Manual. Dperating & Maintaining Escalator Trolleys at London Victoria. Dperation and Maintenance of Non-intrusive Earth Leakage Test Adapter for Reed FDM Systems Produced to Specification EDS 01/96 MOD State 3. Dperation and Use of Railbound Vehicles and On-track Plant. Dperation and Use of Railbound Vehicles and On-track Plant. Dperational Concentrator System (OCS) Dverhead Condition Renewals (OCR) - Allocation Design. Dverhead Condition Renewals (OCR) - Allocation Design. Dverhead Line Equipment as Installed Data Records. Dverhead Line Equipment Campaign Changes Dverhead Line Equipment Campaign Changes Dverhead Line Equipment Specification. Dverlay Miniature Stop Light Equipment Specification. Dverview of Electromagnetic Coupling Between Traction Systems and Telecommunications Cables. Peralitic Rails. Per Reviews of Project and Programme Delivery Periodic Inspection and Testing of Electrical Installations, Appliances and Equipment. Permanent Speed Restrictions Fitted with TPWS. Personal Security. Personal Security Personal Security Inspections and Site Surveillance. Planned Assurance Inspections and Site Surveillance. Planned Assurance Inspections and Site Surveillance. Planning and Control of Steam Locomotive Operation Planning and Delivering Safe Work - Implementation Principles for Infrastructure Projects.	
Dak Keys For Bullhead Rail OCR Incident Support for LNW Route E&P Engineers OCR Team Materials Process Office Felephone System Installations On-Track Machines (OTMs) Driver and Operations Standards Manual. Operating & Maintaining Escalator Trolleys at London Victoria. Operating & Maintaining Escalator Trolleys at London Victoria. Operation and Maintenance of Non-intrusive Earth Leakage Test Adapter for Reed FDM Systems Produced to Specification EDS 01/96 MOD State 3 Operation and Use of Railbound Vehicles and On-track Plant. Operation and Use of Railbound Vehicles and On-track Plant. Operational Concentrator System (OCS) Overhead Condition Renewals (OCR) - Allocation Design Overhead Contact System Design Specification. Overhead Line Equipment Beging Specification. Overhead Line Equipment Campaign Changes. Overhead Line Equipment Campaign Changes. Overhead Line Work Instructions Overhead Line Work Instructions Overhead Line User System (Coupling Between Traction Systems and Telecommunications Cables Paired Core Compound Filled Supervisory Cable. Pearlici Rails. Personal Protective of Project and Programme Delivery Personal Protective Equipment and Workwear Personal Repeat Restrictions Fitted with TPWS Personal Protective Equipment and Workwear Personal Protections of Steam Locomotive Operation Personal Protective Equipment and Workwear Planned General Safety Inspections Planning and Managing Construction Work Implementation Principles for Infrastructure Projects	
Dak Keys For Bullhead Rail OCR Incident Support for LNW Route E&P Engineers OCR Team Materials Process Office Telephone System Installations Dirack Machines (OTMs) Driver and Operations Standards Manual. Derating & Maintaining Escalator Trolleys at London Victoria. Deration and Maintenance of Non-intrusive Earth Leakage Test Adapter for Reed FDM Systems Produced to Specification EDS 01/96 MOD State 3 Deration and Use of Railbound Vehicles and On-track Plant. Derational Use of Railbound Vehicles and On-track Plant. Derational Concentrator System (OCS) Derational Concentrator System (OCS) Derhead Condition Renewals (OCR) - Allocation Design. Derhead Condition Renewals (OCR) - Allocation Design. Derhead Line Equipment Campaign Changes Derhead Line User Instructions Deverley Miniature Stop Light Equipment Specification. Deverview of Electromagnetic Coupling Between Traction Systems and Telecommunications Cables Paired Core Compound Filled Supervisory Cable Pear Reviews of Project and Programme Delivery Periodic Inspection and Testing of Electrical Installations, Appliances and Equipment. Permanent Speed Restrictions Fitted with TPWS Personal Protective Equipment and Workwear Personal Security Personal Security Pest Management Pilling Adjacent to the Running Line. Planned Assurance Inspections and Site Surveillance. Planned General Safety Inspections Planning and Control of Steam Locomotive Operation . Planning and Bolivering Safe Work - Implementation Principles for Infrastructure Projects Planning and Scheduling Manual	
Dak Keys For Bullhead Rail OCR Incident Support for LNW Route E&P Engineers OCR Team Materials Process Office Telephone System Installations. Direct Round Materials Process Office Telephone System Installations. Direct Round Use of Railbound Vehicles and On-track Manual. Direction and Maintenance of Non-intrusive Earth Leakage Test Adapter for Reed FDM Systems Produced to Specification EDS 01/96 MOD State 3 Direction and Use of Railbound Vehicles and On-track Plant Direction and Use of Railbound Vehicles and On-track Plant Direction and Use of Railbound Vehicles and On-track Plant Direction and Use of Railbound Vehicles and On-track Plant Direction and Use of Railbound Vehicles and On-track Plant Direction and Use of Railbound Vehicles and On-track Plant Direction and Use of Railbound Vehicles and On-track Plant Direction and Condition Renewals (OCR) - Allocation Design Direction and Condition Renewals (OCR) - Allocation Design Direction and Contact System Design Specification Direction Equipment as Installed Data Records Direction Equipment Campaign Changes Direction Equipment Specification Direction Institution Support Specification Direction Institution Specification Direction Institution Specification Direction Institution Specification Direction Institution Specification Specification Direction Institution Specification Specification Direction Institution Specification Specif	
Dak Keys For Bullhead Rail OCR Incident Support for LNW Route E&P Engineers OCR Team Materials Process Office Telephone System Installations Dirack Machines (OTMs) Driver and Operations Standards Manual. Derating & Maintaining Escalator Trolleys at London Victoria. Deration and Maintenance of Non-intrusive Earth Leakage Test Adapter for Reed FDM Systems Produced to Specification EDS 01/96 MOD State 3 Deration and Use of Railbound Vehicles and On-track Plant. Derational Use of Railbound Vehicles and On-track Plant. Derational Concentrator System (OCS) Derational Concentrator System (OCS) Derhead Condition Renewals (OCR) - Allocation Design. Derhead Condition Renewals (OCR) - Allocation Design. Derhead Line Equipment Campaign Changes Derhead Line User Instructions Deverley Miniature Stop Light Equipment Specification. Deverview of Electromagnetic Coupling Between Traction Systems and Telecommunications Cables Paired Core Compound Filled Supervisory Cable Pear Reviews of Project and Programme Delivery Periodic Inspection and Testing of Electrical Installations, Appliances and Equipment. Permanent Speed Restrictions Fitted with TPWS Personal Protective Equipment and Workwear Personal Security Personal Security Pest Management Pilling Adjacent to the Running Line. Planned Assurance Inspections and Site Surveillance. Planned General Safety Inspections Planning and Control of Steam Locomotive Operation . Planning and Bolivering Safe Work - Implementation Principles for Infrastructure Projects Planning and Scheduling Manual	
Dak Keys For Bullhead Rail OCR Incident Support for LNW Route E&P Engineers OCR Team Materials Process Office Telephone System Installations. Direct Round Materials Process Office Telephone System Installations. Direct Round Use of Railbound Vehicles and On-track Manual. Direction and Maintenance of Non-intrusive Earth Leakage Test Adapter for Reed FDM Systems Produced to Specification EDS 01/96 MOD State 3 Direction and Use of Railbound Vehicles and On-track Plant Direction and Use of Railbound Vehicles and On-track Plant Direction and Use of Railbound Vehicles and On-track Plant Direction and Use of Railbound Vehicles and On-track Plant Direction and Use of Railbound Vehicles and On-track Plant Direction and Use of Railbound Vehicles and On-track Plant Direction and Use of Railbound Vehicles and On-track Plant Direction and Condition Renewals (OCR) - Allocation Design Direction and Condition Renewals (OCR) - Allocation Design Direction and Contact System Design Specification Direction Equipment as Installed Data Records Direction Equipment Campaign Changes Direction Equipment Specification Direction Institution Support Specification Direction Institution Specification Direction Institution Specification Direction Institution Specification Direction Institution Specification Specification Direction Institution Specification Specification Direction Institution Specification Specif	
Dak Keys For Bullhead Rail OCR Incident Support for LNW Route E&P Engineers OCR Team Materials Process Diffice Telephone System Installations Direct Telephone System Installed Direct Teleps at London Victoria. Direct Telephone System Installed Data Acage Test Adapter for Reed FDM Systems Produced to Specification EDS 01/96 MOD State 3 Direct Telephone System Installed Data Records. Direct Telephone System Design Specification. Direct Telephone System Direct Telephone Systems and Telecommunications Cables. Direct Telephone System Systems Systems and Telecommunications Cables. Direct Telephone System Systems Systems and Telecommunications Cables. Direct Telephone System Systems Sys	
Dak Keys For Bullhead Rail OCR Incident Support for LNW Route E&P Engineers OCR Team Materials Process Office Telephone System Installations Diffice Telephone System Installation Insta	
Dak Keys For Bullhead Rail OCR Incident Support for LNW Route E&P Engineers OCR Team Materials Process Diffice Telephone System Installations. Diffice Telephone System Installations. Directain & Maintaining Escalator Trolleys at London Victoria. Derating & Maintaining Escalator Trolleys at London Victoria. Deration and Maintenance of Non-Intrusive Earth Leakage Test Adapter for Reed FDM Systems Produced to Specification EDS 01/96 MOD State 3 Deration and Waintenance of Non-Intrusive Earth Leakage Test Adapter for Reed FDM Systems Produced to Specification EDS 01/96 MOD State 3 Deration and Use of Railbound Vehicles and On-track Plant. Derational Concentrator System (OCS) Derational Concentrator System (OCS) Derated Condition Renewals (OCR) - Allocation Design. Deverhead Condition Renewals (OCR) - Allocation Design. Deverhead Line Equipment as Installed Data Records Deverhead Line Equipment Campaign Changes. Deverlay Miniature Stop Light Equipment Specification. Deverlay Miniature Stop Light Equipment Specification. Deverlay Miniature Stop Light Equipment Specification. Deverlay Miniature Stop Light Equipment Specification Systems and Telecommunications Cables	
Dak Keys For Bullhead Rail CR Incident Support for LUW Route E&P Engineers DCR Team Materials Process Dffice Telephone System Installations In-Track Machines (OTMs) Driver and Operations Standards Manual Derating & Maintaining Escalator Trolleys at London Victoria. Derating & Maintaining Escalator Trolleys at London Victoria. Deration and Maintenance of Non-Intrusive Earth Leakage Test Adapter for Reed FDM Systems Produced to Specification EDS 01/96 MOD State 3 Deration and Use of Railbound Vehicles and On-track Plant. Deration and Oncentrator System (OCS) Derathead Condition Renewals (OCR) - Allocation Design. Deverhead Condition Renewals (OCR) - Allocation Design. Deverhead Contact System Design Specification. Deverhead Line Equipment Campaign Changes. Deverhead Line Ectormagnetic Coupling Between Traction Systems and Telecommunications Cables. Paired Core Compound Filled Supervisory Cable. Paired For Reviews of Project and Programme Delivery. Periodic Inspection and Testing of Electrical Installations, Appliances and Equipment. Personal Security. Personal Protective Equipment and Workwear Personal Security. Personal Security Pe	
Dak Keys For Bullhead Rail CR Incident Support for LNW Route E&P Engineers CR Incident Support for LNW Route E&P Engineers CR Team Materials Process Direct Telephone System Installations Direct Tack Machines (OTMs) Driver and Operations Standards Manual Diperating & Maintaining Escalator Trolleys at London Victoria Diperation and Maintenance of Non-intrusive Earth Leakage Test Adapter for Reed FDM Systems Produced to Specification EDS 01/96 MOD State 3 Diperation and Use of Railbound Vehicles and On-track Plant Diperation and Use of Railbound Vehicles and On-track Plant Diperational Concentrator System (OCS) Diverhead Condition Renewals (OCR) - Allocation Design Diverhead Condition Renewals (OCR) - Allocation Design Diverhead Line Equipment as Installed Data Records Diverhead Line Equipment as Installed Data Records Diverhead Line Equipment Campaign Changes Diverhead Line Equipment Campaign Changes Diverhead Line Equipment Specification Diverlead Line Equipment Specification Diverlead Core Compound Filled Supervisory Cable. Pear Reviews of Project and Programme Delivery Periodic Inspection and Testing of Electrical Installations, Appliances and Equipment Permanent Speed Restrictions Fitted with TPWS Personal Protective Equipment and Workwear Personal Protective Equipment and Workwear Personal Protective Equipment and Workwear Personal Special Safety Inspections Planning and Control of Steam Locomotive Operation Planning and Delivering Safe Work - Implementation Principles for Infrastructure Projects Planning and Managing Construction Work Planning of On-track Machines Planning of Or-track Machines	
Dak Keys For Bullhead Rail CR Incident Support for LUW Route E&P Engineers DCR Team Materials Process Dffice Telephone System Installations In-Track Machines (OTMs) Driver and Operations Standards Manual Derating & Maintaining Escalator Trolleys at London Victoria. Derating & Maintaining Escalator Trolleys at London Victoria. Deration and Maintenance of Non-Intrusive Earth Leakage Test Adapter for Reed FDM Systems Produced to Specification EDS 01/96 MOD State 3 Deration and Use of Railbound Vehicles and On-track Plant. Deration and Oncentrator System (OCS) Derathead Condition Renewals (OCR) - Allocation Design. Deverhead Condition Renewals (OCR) - Allocation Design. Deverhead Contact System Design Specification. Deverhead Line Equipment Campaign Changes. Deverhead Line Ectormagnetic Coupling Between Traction Systems and Telecommunications Cables. Paired Core Compound Filled Supervisory Cable. Paired For Reviews of Project and Programme Delivery. Periodic Inspection and Testing of Electrical Installations, Appliances and Equipment. Personal Security. Personal Protective Equipment and Workwear Personal Security. Personal Security Pe	

Platform Extensions	. 34
Points General – Supplementary Drives – Mechanical	
Policy on Working Safely	
Policy on Working Safely in the Vicinity of Buried Services	
Portable 25 kV Earths and Earth Continuity Jumpers	
Portable DC Short Circuiting Devices.	
Portfolio Integration Manual	
Positioning and Labelling of Lineside Telephones	
Possession of the Line for Engineering Work Delivery Requirements	
Post-work Activities Following Works Using On-track Maintenance Machines	
Power Supply Outage Management	
Preparation for use of On-track Machines	
Preparation of Site Specific Method Statement for Rail Delivery	
Preparation or Modification of Comprehensive Track Diagrams	
Preventative and Corrective Maintenance of Lever Frames	
Preventative and Corrective Maintenance of Mechanical Signalling Wire Runs and Rodding	
Preventative Maintenance of Signalling Assets	
Prevention of Pollution to Land and Water	
Prevention Through Engineering and Design (PtED) Policy	124
Preventive Maintenance of Operational Plant, 25kV Distribution, ETE and ETM Assets	. 82
Preventive Maintenance of Operational Telecoms Assets	179
Primary PCM Multiplex Equipment	171
Principal Contractor Licensing Scheme	. 97
Principal Supply Point (DNO + DG) Specification	. 58
Principles for Operational Telecommunications, Signalling and E&P Sub-Access Internet Protocol Networks	178
Principles, Timescales and Functional Responsibilities for Engineering Work, Access and Heavy Resource Planning	112
Prioritisation of Signal Engineering Equipment Defects	
Procedure and Competence Requirements for Persons Undertaking Works in the Vicinity of High Voltage Cables	.59
Procedure for Creating a Technical Query	.82
Procedure for the Requisitioning of Railway Spares	
Process for Closing or Downgrading Public Level Crossings	
Process for Cold-expanding Existing Fishbolt Holes by the Split Sleeve Method Using FTI Tooling and Consumables	
Process for Cold-expanding New Fishbolt Holes by the Split Sleeve Method Using FTI Tooling and Consumables	
Process for Management of Signal Engineering Technical Instructions and Notice Boards	
Process for Managing Telecoms Software/Hardware Changes	
Process for the Creation of New or Revised Maintenance Regimes Using Reliability Centred Maintenance (RCM)	
Process for the Disconnection and at Risk Process for Telecom Bearer Circuits and Systems	
Product Design for Reliability	
Product Specification - Cable Glands for use in Class II Based Signalling Power Distribution Systems	
Product Specification - Flexible Conduits for Class II Based Signalling Power Distribution Systems	
Product Specification - Plug Couplers for Connection of Cables to Lineside Signalling Equipment	
Product Specification for an Obstacle Detection System at Level Crossings	102
Product Specification for AzLM Axle Counter Cable	149
Product Specification for Connectors and Joints for Signalling Power Cables	152
Product Specification for Distribution Interface Transformer Assemblies (DITA) for Signalling Power Distribution Systems	152
Product Specification for Functional Supply Points (FSP)	151
Product Specification for Fused Isolators	
Product Specification for High Voltage Cables and Accessories for Traction Supplies	. 50
Product Specification for National Procurement of OLE Components	
Product Specification for Polymeric Insulators for Top-Contact Conductor Rails	
Product Specification for Power Transformers for Signalling Systems	
Product Specification for Signalling Power Distribution Cables	
Product Specification for Standby Diesel Generators for Signalling Supplies	
Product Specification For Telecoms Jumper Wire	179
Product Specification for UMTS, GSM and GSM-R Modems	
Product Specification for Uninterruptible Power Supplies (UPS)	
Product Specification for Wireless Connectivity Solutions	
Production and Maintenance of Training and Assessment Solutions	
Production of Comprehensive Track Diagrams and Operations Diagrams	
Project Advice Note (PAN) Process.	
Project Procedure for Land Negotiations (Temporary and Permanent)	
Project, Programme and Portfolio Management (P3M) Framework Policy	
Project, Programme and Portfolio Management (P3M), Commercial and Engineering Functions Assurance	
Property Clearance Process	
Protected Sites and Species Management	
Protecting Railway Assets During Vegetation Work	
Protection Standards and Methods of Calculation for 25kV AC Electrified Lines	
Provision of Isolation, Earthing and Indication Facilities Where Local Isolations are Permitted on AC Electrified Lines	
Provision of Track Category and Traffic Data - Work Instruction	168
Provision, Risk Assessment and Review of Level Crossings	
Qualification and Certification of NDT Personnel Written Practice – Ultrasonic Testing	
Quality Assurance in Training & Assessment	. 42
Quality Assurance of Training & Assessment Organisations	
Quantitive Cost Risk Assessment (QCRA) for Project, Programme and Portfolio Delivery	100
Quantitive Schedule Risk Assessment (QSRA) for Project, Programme and Portfolio Delivery	
R22 Refrigerant Systems – Phasing out	
Radio Mast Lightning Protection and Earthing Systems	
Radio Structure Inspections and Maintenance of Antenna Sytems and Feeders	
Rail Anchors1	
Rail and Baseplate Pads	
Rail Clamp Point Lock Performance Specification for the Microswitch with Independent Contacts	
Rail Delivery and Recovery	
Rail Delivery and Recovery Systems Overview	
Rail Failure Handbook	
Rail Friction Management	
Rail Testing – Detection Criteria	

Rail Testing: Non-ultrasonic Procedures	
Rail Testing: Portable Ultrasonic Equipment	
Rail Vehicle Welding	
Railway Ballast and Stoneblower Aggregate	193
Railway Crime Risk Management	112
Railway Crossings	
Railway Operational Code Implementation, Variation and Review Process	
Railway Signalling Cable	
Recording Method for DC Safe Setting Calculations	61
Recording on Site Derailment Information	203
Recording Spoken Safety Critical Communications between Possession Management and Engineering Trains / On-Track Plant Drivers when Working in	
	440
Possessions and Worksites	
Records Management	78
Records Management of Health and Safety Files	77
Reed Type RT Track Circuits	
Refurbishment of Switches and Crossings	
Refurbishment of Underfloor Wheel Lathes	117
Re-gauging of Switch Units – Field Face to Field Face Method	202
Reinstatement of Absolute Track Geometry (ATG) West Coast Main Line (WCML) Routes	
Reliability Centred Maintenance of Signalling Equipment	450
Reliability Centred Maintenance of Signaling Equipment	153
Removal of Howells BR985 (Mk2) Re-Engineered Hydraulic Level Crossing Barrier Packs	104
Renewals Workbank Management	193
Reporting and Investigation Manual	123
Reporting of Electric Track Equipment Defects	
Reporting of Permanent Way Failures and Incidents	
Reporting of Structures and Operational Property Safety Related Events	
Reporting of Track Unit Rates (part of the Network Rail Cost Analysis Framework)	101
Requirement for Powered Point Operating Equipment	
Requirement Specification for "Signals On" Controls for SSI Schemes	
Requirement Specification for a Barrier Operation Relay for L.C. Barriers	
Requirement Specification for a SSI Technician's Terminal	133
Requirement Specification for an IECC System Monitor Terminal	135
Requirement Specification for Performance of Long Range Colour Light Signals	
Requirement Specification for Performance of Position Light Signals	
Requirement Specification for TDM Systems	134
Requirements for an Asset Maintenance Process	136
Requirements for Colour Light Junction Signalling	
Requirements for Level Crossings	
Requirements for Maintenance of Trackwork in Depots by Depot Facility Operators	
Requirements for Processes for Cold-expanding Fishbolt Holes by the Split Sleeve Method	186
Requirements for TASS Infrastructure – İnstallation, Test and Maintenance	
Requirements for TASS Infrastructure – System Description	
Requirements for TASS Infrastructure – System Design	
Requirements for the Operation of the Dynamic Track Stabiliser on or Adjacent to Structures	
	131
Requirements for the Provision and Management of TASS Infrastructure Data	
Requirements for the Provision and Management of TASS Infrastructure Data	130
Requirements for the Provision and Management of TASS Infrastructure Data	130 111
Requirements for the Provision and Management of TASS Infrastructure Data	130 111
Requirements for the Provision and Management of TASS Infrastructure Data	130 111 50
Requirements for the Provision and Management of TASS Infrastructure Data Requirements for the Provision of SPAD Alarms at Signalling Control Centres	130 111 50 36
Requirements for the Provision and Management of TASS Infrastructure Data	130 111 50 36 46
Requirements for the Provision and Management of TASS Infrastructure Data Requirements for the Provision of SPAD Alarms at Signalling Control Centres Requirements for the Weekly Operating Notice, Periodical Operating Notice and Local Operating Instructions (incl. Sectional Appendix) Resistive Type Live Line Indicators Responsive Maintenance Responsive Maintenance Restrictions on Entry into Substations Equipped with GEC Type KC 33kV Switchgear Retro-reflective Temporary Speed Equipment.	130 111 50 36 46 131
Requirements for the Provision and Management of TASS Infrastructure Data Requirements for the Provision of SPAD Alarms at Signalling Control Centres Requirements for the Weekly Operating Notice, Periodical Operating Notice and Local Operating Instructions (incl. Sectional Appendix) Resistive Type Live Line Indicators Responsive Maintenance Responsive Maintenance Restrictions on Entry into Substations Equipped with GEC Type KC 33kV Switchgear Retro-reflective Temporary Speed Equipment. Review and Commit Planned Work	130 111 50 36 46 131
Requirements for the Provision and Management of TASS Infrastructure Data	130 111 50 36 46 131
Requirements for the Provision and Management of TASS Infrastructure Data	130 111 50 36 46 131
Requirements for the Provision and Management of TASS Infrastructure Data Requirements for the Provision of SPAD Alarms at Signalling Control Centres Requirements for the Weekly Operating Notice, Periodical Operating Notice and Local Operating Instructions (incl. Sectional Appendix) Resistive Type Live Line Indicators Responsive Maintenance Restrictions on Entry into Substations Equipped with GEC Type KC 33kV Switchgear Retro-reflective Temporary Speed Equipment Review and Commit Planned Work Risk Analysis of Signalling Relays Risk Based Campaign for the Installation of Tubular Stretcher Bars	130 50 36 46 131 82 163
Requirements for the Provision and Management of TASS Infrastructure Data Requirements for the Provision of SPAD Alarms at Signalling Control Centres Requirements for the Weekly Operating Notice, Periodical Operating Notice and Local Operating Instructions (incl. Sectional Appendix) Resistive Type Live Line Indicators Responsive Maintenance Restrictions on Entry into Substations Equipped with GEC Type KC 33kV Switchgear Retro-reflective Temporary Speed Equipment Review and Commit Planned Work Risk Analysis of Signalling Relays Risk Sased Campaign for the Installation of Tubular Stretcher Bars. Risk Control Manual	130 111 50 46 131 82 163 167
Requirements for the Provision and Management of TASS Infrastructure Data Requirements for the Provision of SPAD Alarms at Signalling Control Centres Requirements for the Weekly Operating Notice, Periodical Operating Notice and Local Operating Instructions (incl. Sectional Appendix) Resistive Type Live Line Indicators Resistore Type Live Line Indicators Responsive Maintenance Restrictions on Entry into Substations Equipped with GEC Type KC 33kV Switchgear Retro-reflective Temporary Speed Equipment Review and Commit Planned Work Risk Analysis of Signalling Relays Risk Based Campaign for the Installation of Tubular Stretcher Bars Risk Control Manual Risk Management for Project, Programme and Portfolio Delivery	130 111 50 46 131 163 167 87
Requirements for the Provision and Management of TASS Infrastructure Data Requirements for the Provision of SPAD Alarms at Signalling Control Centres Requirements for the Weekly Operating Notice, Periodical Operating Notice and Local Operating Instructions (incl. Sectional Appendix) Resistive Type Live Line Indicators Responsive Maintenance Responsive Maintenance Restrictions on Entry into Substations Equipped with GEC Type KC 33kV Switchgear Retro-reflective Temporary Speed Equipment Review and Commit Planned Work Risk Analysis of Signalling Relays Risk Based Campaign for the Installation of Tubular Stretcher Bars Risk Control Manual Risk Management for Project, Programme and Portfolio Delivery Risk Management for Project, Programme and Portfolio Delivery	130 111 50 46 131 82 163 167 97
Requirements for the Provision and Management of TASS Infrastructure Data Requirements for the Provision of SPAD Alarms at Signalling Control Centres Requirements for the Weekly Operating Notice, Periodical Operating Notice and Local Operating Instructions (incl. Sectional Appendix) Resistive Type Live Line Indicators Resistore Type Live Line Indicators Responsive Maintenance Restrictions on Entry into Substations Equipped with GEC Type KC 33kV Switchgear Retro-reflective Temporary Speed Equipment Review and Commit Planned Work Risk Analysis of Signalling Relays Risk Based Campaign for the Installation of Tubular Stretcher Bars Risk Control Manual Risk Management for Project, Programme and Portfolio Delivery	130 111 50 46 131 82 163 167 97
Requirements for the Provision and Management of TASS Infrastructure Data Requirements for the Provision of SPAD Alarms at Signalling Control Centres Requirements for the Weekly Operating Notice, Periodical Operating Notice and Local Operating Instructions (incl. Sectional Appendix) Resistive Type Live Line Indicators Responsive Maintenance Responsive Maintenance Restrictions on Entry into Substations Equipped with GEC Type KC 33kV Switchgear Retro-reflective Temporary Speed Equipment Review and Commit Planned Work Risk Analysis of Signalling Relays Risk Based Campaign for the Installation of Tubular Stretcher Bars Risk Control Manual Risk Management for Project, Programme and Portfolio Delivery Risk Management for Project, Programme and Portfolio Delivery	130 111 50 36 131 82 163 167 97 97
Requirements for the Provision and Management of TASS Infrastructure Data Requirements for the Provision of SPAD Alarms at Signalling Control Centres Requirements for the Weekly Operating Notice, Periodical Operating Notice and Local Operating Instructions (incl. Sectional Appendix) Resistive Type Live Line Indicators Responsive Maintenance Responsive Maintenance Restrictions on Entry into Substations Equipped with GEC Type KC 33kV Switchgear Retro-reflective Temporary Speed Equipment Review and Commit Planned Work Risk Analysis of Signalling Relays Risk Based Campaign for the Installation of Tubular Stretcher Bars Risk Control Manual Risk Management for Project, Programme and Portfolio Delivery Risk Management for Project, Programme and Portfolio Delivery Road Vehicle Incursions: Risk Assessment of Public and Non-Public Bridge and Neighbouring Sites Route Business (Non-Operations) Briefing Process	130 111 50 36 46 131 82 163 167 97 98 32
Requirements for the Provision and Management of TASS Infrastructure Data Requirements for the Provision of SPAD Alarms at Signalling Control Centres Requirements for the Weekly Operating Notice, Periodical Operating Notice and Local Operating Instructions (incl. Sectional Appendix) Resistive Type Live Line Indicators Resistive Type Live Line Indicators Restrictions on Entry into Substations Equipped with GEC Type KC 33kV Switchgear Retro-reflective Temporary Speed Equipment Review and Commit Planned Work Risk Analysis of Signalling Relays Risk Analysis of Signalling Relays Risk Control Manual Risk Control Manual Risk Management for Project, Programme and Portfolio Delivery Road Vehicle Incursions: Risk Assessment of Public and Non-Public Bridge and Neighbouring Sites Route Services - Disposal of Redundant Assets	130 111 50 36 46 131 82 163 167 97 98 32 80 106
Requirements for the Provision and Management of TASS Infrastructure Data Requirements for the Provision of SPAD Alarms at Signalling Control Centres Requirements for the Weekly Operating Notice, Periodical Operating Notice and Local Operating Instructions (incl. Sectional Appendix) Resistive Type Live Line Indicators Resistore Type Live Line Indicators Responsive Maintenance Restrictions on Entry into Substations Equipped with GEC Type KC 33kV Switchgear Retro-reflective Temporary Speed Equipment Review and Commit Planned Work Risk Analysis of Signalling Relays Risk Dassed Campaign for the Installation of Tubular Stretcher Bars Risk Control Manual Risk Management for Project, Programme and Portfolio Delivery Risk Management for Project, Programme and Portfolio Delivery Road Vehicle Incursions: Risk Assessment of Public and Non-Public Bridge and Neighbouring Sites Route Business (Non-Operations) Briefing Process Route Services - Disposal of Redundant Assets Routine Inspection and Maintenance of Diesel and Electrically Driven Air Compressor Installations	1301115036461318216316797983280106
Requirements for the Provision and Management of TASS Infrastructure Data Requirements for the Provision of SPAD Alarms at Signalling Control Centres Requirements for the Weekly Operating Notice, Periodical Operating Notice and Local Operating Instructions (incl. Sectional Appendix) Resistive Type Live Line Indicators Responsive Maintenance Responsive Maintenance Restrictions on Entry into Substations Equipped with GEC Type KC 33kV Switchgear Retro-reflective Temporary Speed Equipment Review and Commit Planned Work Risk Analysis of Signalling Relays Risk Based Campaign for the Installation of Tubular Stretcher Bars Risk Control Manual Risk Management for Project, Programme and Portfolio Delivery Risk Management for Project, Programme and Portfolio Delivery Road Vehicle Incursions: Risk Assessment of Public and Non-Public Bridge and Neighbouring Sites Route Business (Non-Operations) Briefing Process Route Services - Disposal of Redundant Assets Routine Inspection and Maintenance of Diesel and Electrically Driven Air Compressor Installations S&C System Specification for the Design of Switches and Crossings	130 111 50 36 46 131 82 163 167 97 98 32 106 106 122 191
Requirements for the Provision and Management of TASS Infrastructure Data Requirements for the Provision of SPAD Alarms at Signalling Control Centres Requirements for the Weekly Operating Notice, Periodical Operating Notice and Local Operating Instructions (incl. Sectional Appendix) Resistive Type Live Line Indicators Responsive Maintenance Restrictions on Entry into Substations Equipped with GEC Type KC 33kV Switchgear Retro-reflective Temporary Speed Equipment Review and Commit Planned Work Risk Analysis of Signalling Relays Risk Based Campaign for the Installation of Tubular Stretcher Bars Risk Control Manual Risk Ontrol Manual Risk Management for Project, Programme and Portfolio Delivery Risk Management for Project, Programme and Portfolio Delivery Road Vehicle Incursions: Risk Assessment of Public and Non-Public Bridge and Neighbouring Sites Route Business (Non-Operations) Briefing Process Route Services - Disposal of Redundant Assets Route Inspection and Maintenance of Diesel and Electrically Driven Air Compressor Installations S&C System Specification for the Design of Switches and Crossings	130111503616316797981631679798106106
Requirements for the Provision and Management of TASS Infrastructure Data Requirements for the Provision of SPAD Alarms at Signalling Control Centres Requirements for the Weekly Operating Notice, Periodical Operating Notice and Local Operating Instructions (incl. Sectional Appendix) Resistive Type Live Line Indicators Responsive Maintenance Responsive Maintenance Restrictions on Entry into Substations Equipped with GEC Type KC 33kV Switchgear Retro-reflective Temporary Speed Equipment Review and Commit Planned Work Risk Analysis of Signalling Relays Risk Based Campaign for the Installation of Tubular Stretcher Bars Risk Control Manual Risk Management for Project, Programme and Portfolio Delivery Risk Management for Project, Programme and Portfolio Delivery Road Vehicle Incursions: Risk Assessment of Public and Non-Public Bridge and Neighbouring Sites Route Business (Non-Operations) Briefing Process Route Services - Disposal of Redundant Assets Routine Inspection and Maintenance of Diesel and Electrically Driven Air Compressor Installations S&C System Specification for the Design of Switches and Crossings	130111503616316797981631679798106106
Requirements for the Provision and Management of TASS Infrastructure Data Requirements for the Provision of SPAD Alarms at Signalling Control Centres Requirements for the Weekly Operating Notice, Periodical Operating Notice and Local Operating Instructions (incl. Sectional Appendix) Resistive Type Live Line Indicators Resistive Type Live Line Indicators Restrictions on Entry into Substations Equipped with GEC Type KC 33kV Switchgear Retro-reflective Temporary Speed Equipment Review and Commit Planned Work Risk Analysis of Signalling Relays Risk Based Campaign for the Installation of Tubular Stretcher Bars Risk Control Manual Risk Management for Project, Programme and Portfolio Delivery Road Vehicle Incursions: Risk Assessment of Public and Non-Public Bridge and Neighbouring Sites Route Business (Non-Operations) Briefing Process Route Services - Disposal of Redundant Assets Routine Inspection and Maintenance of Diesel and Electrically Driven Air Compressor Installations S&C System Specification for the Design of Switches and Crossings S&C Track Design Good Practice Guide Safe Working Practices When Working on or Near Signalling Equipment	130111503616316797981631679798102102102102
Requirements for the Provision and Management of TASS Infrastructure Data Requirements for the Provision of SPAD Alarms at Signalling Control Centres Requirements for the Weekly Operating Notice, Periodical Operating Notice and Local Operating Instructions (incl. Sectional Appendix) Resistive Type Live Line Indicators Responsive Maintenance Restrictions on Entry into Substations Equipped with GEC Type KC 33kV Switchgear Retro-reflective Temporary Speed Equipment Review and Commit Planned Work Risk Analysis of Signalling Relays Risk Based Campaign for the Installation of Tubular Stretcher Bars Risk Control Manual Risk Management for Project, Programme and Portfolio Delivery Risk Management for Project, Programme and Portfolio Delivery Road Vehicle Incursions: Risk Assessment of Public and Non-Public Bridge and Neighbouring Sites Route Business (Non-Operations) Briefing Process Route Services - Disposal of Redundant Assets Routine Inspection and Maintenance of Diesel and Electrically Driven Air Compressor Installations S&C System Specification for the Design of Switches and Crossings S&C Track Design Good Practice Guide Safe Working Practices When Working on or Near Signalling Equipment Safe Working Practices When Working on or Near Signalling Power Distribution Equipment Above 175 Volts.	130131503646821638797988010610611061106
Requirements for the Provision and Management of TASS Infrastructure Data Requirements for the Provision of SPAD Alarms at Signalling Control Centres Requirements for the Weekly Operating Notice, Periodical Operating Notice and Local Operating Instructions (incl. Sectional Appendix) Resistive Type Live Line Indicators Responsive Maintenance Restrictions on Entry into Substations Equipped with GEC Type KC 33kV Switchgear Retro-reflective Temporary Speed Equipment Review and Commit Planned Work Risk Analysis of Signalling Relays Risk Based Campaign for the Installation of Tubular Stretcher Bars Risk Based Campaign for the Installation of Tubular Stretcher Bars Risk Management for Project, Programme and Portfolio Delivery Risk Management for Project, Programme and Portfolio Delivery Road Vehicle Incursions: Risk Assessment of Public and Non-Public Bridge and Neighbouring Sites Route Business (Non-Operations) Briefing Process Route Services - Disposal of Redundant Assets Routine Inspection and Maintenance of Diesel and Electrically Driven Air Compressor Installations RSC System Specification for the Design of Switches and Crossings RSC Track Design Good Practice Guide Rafe Working Practices When Working on or Near Signalling Equipment Rafety of People Working on or Near the Line	1301115036464613182163167983280106122191206160160160160126
Requirements for the Provision and Management of TASS Infrastructure Data Requirements for the Provision of SPAD Alarms at Signalling Control Centres Requirements for the Weekly Operating Notice, Periodical Operating Notice and Local Operating Instructions (incl. Sectional Appendix) Resistive Type Live Line Indicators Responsive Maintenance Restrictions on Entry into Substations Equipped with GEC Type KC 33kV Switchgear Retro-reflective Temporary Speed Equipment Review and Commit Planned Work Risk Analysis of Signalling Relays Risk Based Campaign for the Installation of Tubular Stretcher Bars Risk Control Manual Risk Management for Project, Programme and Portfolio Delivery Risk Management for Project, Programme and Portfolio Delivery Road Vehicle Incursions: Risk Assessment of Public and Non-Public Bridge and Neighbouring Sites Route Services - Disposal of Redundant Assets Routine Inspection and Maintenance of Diesel and Electrically Driven Air Compressor Installations SaC System Specification for the Design of Switches and Crossings SaC Track Design Good Practice Guide Safe Working Practices When Working on or Near Signalling Equipment Safety Procedure Manuals	1301115046131821639798979191106122191106122191106122191106
Requirements for the Provision and Management of TASS Infrastructure Data Requirements for the Provision of SPAD Alarms at Signalling Control Centres Requirements for the Weekly Operating Notice, Periodical Operating Notice and Local Operating Instructions (incl. Sectional Appendix) Resistive Type Live Line Indicators Responsive Maintenance Restrictions on Entry into Substations Equipped with GEC Type KC 33kV Switchgear Retro-reflective Temporary Speed Equipment Review and Commit Planned Work Risk Analysis of Signalling Relays Risk Based Campaign for the Installation of Tubular Stretcher Bars Risk Based Campaign for the Installation of Tubular Stretcher Bars Risk Management for Project, Programme and Portfolio Delivery Risk Management for Project, Programme and Portfolio Delivery Road Vehicle Incursions: Risk Assessment of Public and Non-Public Bridge and Neighbouring Sites Route Business (Non-Operations) Briefing Process Route Services - Disposal of Redundant Assets Routine Inspection and Maintenance of Diesel and Electrically Driven Air Compressor Installations RSC System Specification for the Design of Switches and Crossings RSC Track Design Good Practice Guide Rafe Working Practices When Working on or Near Signalling Equipment Rafety of People Working on or Near the Line	1301115046131821639798979191106122191106122191106122191106
Requirements for the Provision and Management of TASS Infrastructure Data Requirements for the Provision of SPAD Alarms at Signalling Control Centres Requirements for the Provision of SPAD Alarms at Signalling Control Centres Requirements for the Weekly Operating Notice, Periodical Operating Notice and Local Operating Instructions (incl. Sectional Appendix) Resistive Type Live Line Indicators Responsive Maintenance Restrictions on Entry into Substations Equipped with GEC Type KC 33kV Switchgear. Retro-reflective Temporary Speed Equipment Review and Commit Planned Work Risk Analysis of Signalling Relays Risk Analysis of Signalling Relays Risk Gontrol Manual Risk Management for Project, Programme and Portfolio Delivery Risk Management for Project, Programme and Portfolio Delivery Road Vehicle Incursions: Risk Assessment of Public and Non-Public Bridge and Neighbouring Sites Route Business (Non-Operations) Briefing Process Route Services - Disposal of Redundant Assets Route Services - Disposal Order Redundant Assets Rou	130111504613182163979832106124124
Requirements for the Provision and Management of TASS Infrastructure Data Requirements for the Provision of SPAD Alarms at Signalling Control Centres. Requirements for the Weekly Operating Notice, Periodical Operating Notice and Local Operating Instructions (incl. Sectional Appendix) Resistive Type Live Line Indicators. Responsive Maintenance Restrictions on Entry into Substations Equipped with GEC Type KC 33kV Switchgear. Retro-reflective Temporary Speed Equipment. Review and Commit Planned Work. Risk Analysis of Signalling Relays. Risk Goad Campaign for the Installation of Tubular Stretcher Bars. Risk Based Campaign for the Installation of Tubular Stretcher Bars. Risk Management for Project, Programme and Portfolio Delivery. Risk Management for Project, Programme and Portfolio Delivery. Road Vehicle Incursions: Risk Assessment of Public and Non-Public Bridge and Neighbouring Sites. Route Business (Non-Operations) Briefing Process. Route Services - Disposal of Redundant Assets. Routine Inspection and Maintenance of Diesel and Electrically Driven Air Compressor Installations. B&C System Specification for the Design of Switches and Crossings. B&C Stack Design Good Practice Guide Bafe Working Practices When Working on or Near Signalling Equipment. Bafet Working Practices When Working on or Near Signalling Power Distribution Equipment Above 175 Volts. Bafety Validation of Organisational Change. Baw and Disc Cutting and Drilling of Rail.	1301115046131821631679798206106106106106106106106124124124
Requirements for the Provision and Management of TASS Infrastructure Data Requirements for the Provision of SPAD Alarms at Signalling Control Centres Requirements for the Provision of SPAD Alarms at Signalling Control Centres Requirements for the Weekly Operating Notice, Periodical Operating Notice and Local Operating Instructions (incl. Sectional Appendix) Resistive Type Live Line Indicators Responsive Maintenance Responsive Maintenance Restrictions on Entry into Substations Equipped with GEC Type KC 33kV Switchgear. Retro-reflective Temporary Speed Equipment Review and Commit Planned Work Risk Analysis of Signalling Relays. Risk Analysis of Signalling Relays. Risk Analysis of Signalling Relays. Risk Management for Project, Programme and Portfolio Delivery Risk Management for Project, Programme and Portfolio Delivery Risk Management for Project, Programme and Portfolio Delivery Road Vehicle Incursions: Risk Assessment of Public and Non-Public Bridge and Neighbouring Sites Route Business (Non-Operations) Briefing Process Route Services - Disposal of Redundant Assets Routine Inspection and Maintenance of Diesel and Electrically Driven Air Compressor Installations RSC Tyske Design Good Practice Guide. RSC Track Design Good Practice Guide. RSC Track Design Good Practice Guide. RSC Working Practices When Working on or Near Signalling Equipment RSafe Working Practices When Working on or Near Signalling Power Distribution Equipment Above 175 Volts RSafety of People Working on Or Near the Line RSafety Procedure Manuals RSafety Validation of Organisational Change RSAW and Disc Cutting and Drilling of Rail	13011150364661318216316797983290106120160120160124124124
Requirements for the Provision and Management of TASS Infrastructure Data Requirements for the Provision of SPAD Alarms at Signalling Control Centres Requirements for the Weekly Operating Notice, Periodical Operating Notice and Local Operating Instructions (incl. Sectional Appendix) Resistive Type Live Line Indicators Responsive Maintenance Responsive Maintenance Responsive Maintenance Responsive Maintenance Restrictions on Entry into Substations Equipped with GEC Type KC 33kV Switchgear. Retro-reflective Temporary Speed Equipment Review and Commit Planned Work Risk Analysis of Signalling Relays Risk Based Campaign for the Installation of Tubular Stretcher Bars. Risk Control Manual Risk Management for Project, Programme and Portfolio Delivery Risk Management for Project, Programme and Portfolio Polivery Risk Management for Project, Programme and Portfolio	130111503646131829798979810612219120612412412418579
Requirements for the Provision and Management of TASS Infrastructure Data Requirements for the Provision of SPAD Alarms at Signalling Control Centres Requirements for the Provision of SPAD Alarms at Signalling Control Centres Requirements for the Weekly Operating Notice, Periodical Operating Notice and Local Operating Instructions (incl. Sectional Appendix) Resistive Type Live Line Indicators Responsive Maintenance Responsive Maintenance Responsive Maintenance Restrictions on Entry into Substations Equipped with GEC Type KC 33kV Switchgear Retro-reflective Temporary Speed Equipment Review and Commit Planned Work Risk Analysis of Signalling Relays Risk Analysis of Signalling Relays Risk Analysis of Signalling Relays Risk Based Campaign for the Installation of Tubular Stretcher Bars. Risk Control Manual Risk Management for Project, Programme and Portfolio Delivery Risk Management for Project, Programme and Portfolio Delivery Risk Management for Project, Programme and Portfolio Delivery Road Vehicle Incursions: Risk Assessment of Public and Non-Public Bridge and Neighbouring Sites Route Business (Non-Operations) Briefing Process Route Suriess (Non-Operations) Briefing Process Route Services - Disposal of Redundant Assets. Routine Inspection and Maintenance of Diesel and Electrically Driven Air Compressor Installations RSC System Specification for the Design of Switches and Crossings RSC System Specification for the Design of Switches and Crossings RSC System Specification for the Design of Switches and Crossings RSC System Specification for the Design of Switches and Crossings RSC System Specification for the Design of Switches and Crossings RSC System Specification for the Design of Switches and Crossings RSC System Specification for the Design of Switches and Crossings RSC System Specification for the Design of Switches and Crossings RSC System Specification for the Design of Switches and Crossings RSC System Specification of Organisational Change RSC System Specification of Organisational Change RSC System Spec	13011150361318216397989798106122191206124124124124
Requirements for the Provision and Management of TASS Infrastructure Data Requirements for the Provision of SPAD Alarms at Signalling Control Centres Requirements for the Weekly Operating Notice, Periodical Operating Notice and Local Operating Instructions (incl. Sectional Appendix) Resistive Type Live Line Indicators Responsive Maintenance Responsive Maintenance Responsive Maintenance Responsive Maintenance Restrictions on Entry into Substations Equipped with GEC Type KC 33kV Switchgear. Retro-reflective Temporary Speed Equipment Review and Commit Planned Work Risk Analysis of Signalling Relays Risk Based Campaign for the Installation of Tubular Stretcher Bars. Risk Control Manual Risk Management for Project, Programme and Portfolio Delivery Risk Management for Project, Programme and Portfolio Polivery Risk Management for Project, Programme and Portfolio	13011150361318216397989798106122191206124124124124
Requirements for the Provision and Management of TASS Infrastructure Data Requirements for the Provision of SPAD Alarms at Signalling Control Centres Requirements for the Weekly Operating Notice, Periodical Operating Notice and Local Operating Instructions (incl. Sectional Appendix) Resistive Type Live Line Indicators Responsive Maintenance Responsive Maintenance Responsive Maintenance Restrictions on Entry into Substations Equipped with GEC Type KC 33kV Switchgear. Retro-reflective Temporary Speed Equipment Review and Commit Planned Work Risk Analysis of Signalling Relays. Risk Based Campaign for the Installation of Tubular Stretcher Bars Risk Control Manual Risk Management for Project, Programme and Portfolio Delivery Road Vehicle Incursions: Risk Assessment of Public and Non-Public Bridge and Neighbouring Sites Route Business (Non-Operations) Briefing Process Route Services - Disposal of Redundant Assets Routen Inspection and Maintenance of Diesel and Electrically Driven Air Compressor Installations. S&C System Specification for the Design of Switches and Crossings S&C Track Design Good Practice Guide. Safet Working Practices When Working on or Near Signalling Equipment. Safet Working Practices When Working on or Near Signalling Power Distribution Equipment Above 175 Volts. Safety Procedure Manuals Safety Validation of Organisational Change. Saw and Disc Cutting and Drilling of Rail Scarening Onductor for the Immunisation of Telecommunications Cables. Selection and Design of New and Upgraded Escalators and Moving Walk	13011150461318216397989798106122191206124124124124124135
Requirements for the Provision and Management of TASS Infrastructure Data . Requirements for the Provision of SPAD Alarms at Signalling Control Centres . Requirements for the Weekly Operating Notice, Periodical Operating Notice and Local Operating Instructions (incl. Sectional Appendix)	
Requirements for the Provision and Management of TASS Infrastructure Data . Requirements for the Provision of SPAD Alarms at Signalling Control Centres . Requirements for the Weekly Operating Notice, Periodical Operating Notice and Local Operating Instructions (incl. Sectional Appendix) . Resistive Type Live Line Indicators . Responsive Maintenance . Restrictions on Entry into Substations Equipped with GEC Type KC 33kV Switchgear . Retro-reflective Temporary Speed Equipment . Review and Commit Planned Work . Risk Analysis of Signalling Relays . Risk Based Campaign for the Installation of Tubular Stretcher Bars . Risk Control Manual . Risk Management for Project, Programme and Portfolio Delivery . Risk Management for Project, Programme and Portfolio Delivery . Risk Management for Project, Programme and Portfolio Delivery . Road Vehicle Incursions: Risk Assessment of Public and Non-Public Bridge and Neighbouring Sites . Route Services - Disposal of Redundant Assets . Route Services - Disposal of Redundant Assets . Routine Inspection and Maintenance of Diesel and Electrically Driven Air Compressor Installations . RSC System Specification for the Design of Switches and Crossings . RSC Tack Design Good Practice Guide . Safe Working Practices When Working on or Near Signalling Equipment . Safe Working Practices When Working on or Near Signalling Power Distribution Equipment Above 175 Volts . Safety Procedure Manuals . Safety Vacidation of Organisational Change . Saw and Disc Cutting and Drilling of Rail . Scanning of Documentation . Scour Assessment of Bridges, Culverts and Retaining Walls . Screening Conductor for the Immunisation of Telecommunications Cables . Selection and Design of New and Upgraded Escalators and Moving Walk . Selection and Design of New and Upgraded Escalators and Moving Walk . Selection and Design of New and Upgraded Escalators and Moving Walk .	
Requirements for the Provision and Management of TASS Infrastructure Data. Requirements for the Provision of SPAD Alarms at Signalling Control Centres. Requirements for the Weekly Operating Notice, Periodical Operating Notice and Local Operating Instructions (incl. Sectional Appendix)	130111
Requirements for the Provision and Management of TASS Infrastructure Data. Requirements for the Provision of SPAD Alarms at Signalling Control Centres	1301115036131829797983210612412412412412413135311713531
Requirements for the Provision and Management of TASS Infrastructure Data. Requirements for the Provision of SPAD Alarms at Signalling Control Centres	1301115036131829797983210612412412412412413135311713531
Requirements for the Provision and Management of TASS Infrastructure Data. Requirements for the Provision of SPAD Alarms at Signalling Control Centres. Requirements for the Weekly Operating Notice, Periodical Operating Notice and Local Operating Instructions (incl. Sectional Appendix). Resistive Type Live Line Indicators. Responsive Maintenance. Restrictions on Entry into Substations Equipped with GEC Type KC 33kV Switchgear. Retro-reflective Temporary Speed Equipment. Review and Commit Planned Work. Risk Analysis of Signalling Relays. Risk Based Campaign for the Installation of Tubular Stretcher Bars. Risk Control Manual. Risk Management for Project, Programme and Portfolio Delivery. Risk Management for Project, Programme and Portfolio Delivery. Road Vehicle Incursions: Risk Assessment of Public and Non-Public Bridge and Neighbouring Sites. Route Business (Non-Operations) Briefing Process. Route Services - Disposal of Redundant Assets. Route Route Specification for the Design of Switches and Crossings. S&C Track Design Good Practice Guide. Safe Working Practices When Working on or Near Signalling Equipment. Safe Working Practices When Working on or Near Signalling Equipment. Safe Working Practices When Working on or Near Signalling Equipment. Safe Working Practices When Working on or Near Signalling Power Distribution Equipment Above 175 Volts. Safety Of Procedure Manuals. Safety Of Procedure Manuals. Safety Of Book Working and Drilling of Rail. Scenning of Documentation. Scour Assessment of Bridges, Culverts and Retaining Walls. Screening Conductor for the Immunisation of Telecommunications Cables. Serviceable Working on New and Upgraded Lifts. Serviceable Concrete Sleepers for use in Running Lines and Sidings. Serviceable Concrete Sleepers for use in Running Lines and Sidings. Serviceable Routers and Service Supplies of Sidings.	13011150461318297989798106122191206124124124124125171353517135
Requirements for the Provision and Management of TASS Infrastructure Data. Requirements for the Provision of SPAD Alarms at Signalling Control Centres. Requirements for the Weekly Operating Notice, Periodical Operating Notice and Local Operating Instructions (incl. Sectional Appendix). Resistive Type Live Line Indicators Responsive Maintenance Restrictions on Entry into Substations Equipped with GEC Type KC 33kV Switchgear. Retro-reflective Temporary Speed Equipment. Review and Commit Planned Work. Risk Analysis of Signalling Relays. Risk Based Campaign for the Installation of Tubular Stretcher Bars. Risk Control Manual. Risk Management for Project, Programme and Portfolio Delivery. Risk Management for Project, Programme and Portfolio Delivery. Road Vehicle Incursions: Risk Assessment of Public and Non-Public Bridge and Neighbouring Sites Route Business (Non-Operations) Briefing Process Route Business (Non-Operations) Briefing Process Route Business (Non-Operations) Briefing Process Route Route Committed Resident	
Requirements for the Provision of SPAD Alarms at Signalling Control Centres. Requirements for the Weekly Operating Notice, Periodical Operating Notice and Local Operating Instructions (incl. Sectional Appendix)	
Requirements for the Provision and Management of TASS Infrastructure Data. Requirements for the Provision of SPAD Alarms at Signalling Control Centres. Requirements for the Weekly Operating Notice, Periodical Operating Notice and Local Operating Instructions (incl. Sectional Appendix). Resistive Type Live Live Indicators. Responsive Maintenance. Restrictions on Entry into Substations Equipped with GEC Type KC 33kV Switchgear. Restrictions on Entry into Substations Equipped with GEC Type KC 33kV Switchgear. Retro-reflective Temporary Speed Equipment. Review and Commit Planned Work. Risk Analysis of Signalling Relays. Risk Based Campaign for the Installation of Tubular Stretcher Bars. Risk Control Manual. Risk Control Manual. Risk Control Manual. Risk Management for Project, Programme and Portfolio Delivery. Risk Management for Project, Programme and Portfolio Delivery. Risk Management for Project, Programme and Portfolio Delivery. Road Vehicle Incursions: Risk Assessment of Public and Non-Public Bridge and Neighbouring Sites. Route Business (Non-Operations) Briefing Process. Route Services: Disposal of Redundant Assets. Routine Inspection and Maintenance of Diesel and Electrically Driven Air Compressor Installations. Rec System Specification for the Design of Switches and Crossings. Rec Track Design Good Practice Guide. Rate Working Practices When Working on or Near Signalling Equipment. Bate Working Practices When Working on or Near Signalling Power Distribution Equipment Above 175 Volts. Bately Procedure Manuals. Record Project Control Belays on Project Programment Project Proje	130111
Requirements for the Provision and Management of TASS Infrastructure Data. Requirements for the Provision of SPAD Alams at Signalling Control Centres. Requirements for the Weekly Operating Notice, Periodical Operating Notice and Local Operating Instructions (incl. Sectional Appendix) Resistive Type Live Line Indicators Responsive Maintenance. Restrictions on Entry into Substations Equipped with GEC Type KC 33kV Switchgear. Retro-reflective Temporary Speed Equipment. Review and Commit Planned Work Risk Analysis of Signalling Relays. Risk Based Campaign for the Installation of Tubular Stretcher Bars. Risk Control Manual Risk Analysis of Signalling Relays. Risk Based Campaign for the Installation of Tubular Stretcher Bars. Risk Control Manual Risk Management for Project, Programme and Portfolio Delivery Road Vehicle Incursions: Risk Assessment of Public and Non-Public Bridge and Neighbouring Sites Route Business (Non-Operations) Briefing Process Route Services - Disposal of Redundant Assets. Routine Inspection and Maintenance of Diesel and Electrically Driven Air Compressor Installations. RSC System Specification for the Design of Switches and Crossings. RSC Track Design Good Practice Guide Rale Working Practices When Working on or Near Signalling Equipment. Rale Working Practices When Working on or Near Signalling Power Distribution Equipment Above 175 Volts. Ralety of People Working on or Near the Line. Ralety Of People Working on or Near and People Response Res	1301115036461318297979832
Requirements for the Provision and Management of TASS Infrastructure Data. Requirements for the Provision of SPAD Alams at Signalling Control Centres. Requirements for the Weekly Operating Notice, Periodical Operating Notice and Local Operating Instructions (incl. Sectional Appendix) Resistive Type Live Line Indicators Responsive Maintenance. Restrictions on Entry into Substations Equipped with GEC Type KC 33kV Switchgear. Retro-reflective Temporary Speed Equipment. Review and Commit Planned Work Risk Analysis of Signalling Relays. Risk Based Campaign for the Installation of Tubular Stretcher Bars. Risk Control Manual Risk Analysis of Signalling Relays. Risk Based Campaign for the Installation of Tubular Stretcher Bars. Risk Control Manual Risk Management for Project, Programme and Portfolio Delivery Road Vehicle Incursions: Risk Assessment of Public and Non-Public Bridge and Neighbouring Sites Route Business (Non-Operations) Briefing Process Route Services - Disposal of Redundant Assets. Routine Inspection and Maintenance of Diesel and Electrically Driven Air Compressor Installations. RSC System Specification for the Design of Switches and Crossings. RSC Track Design Good Practice Guide Rale Working Practices When Working on or Near Signalling Equipment. Rale Working Practices When Working on or Near Signalling Power Distribution Equipment Above 175 Volts. Ralety of People Working on or Near the Line. Ralety Of People Working on or Near and People Response Res	1301115036461318297979832
Requirements for the Provision and Management of TASS Infrastructure Data Requirements for the Provision of SPAD Alarms at Signalling Control Centres Requirements for the Weekly Operating Notice, Periodical Operating Notice and Local Operating Instructions (incl. Sectional Appendix) Responsive Maintenance Restrictions on Entry into Substations Equipped with GEC Type KC 33kV Switchgear Restrictions on Entry into Substations Equipped with GEC Type KC 33kV Switchgear Retor-reflective Temporary Spead Equipment Review and Commit Planned Work Risk Analysis of Signalling Relays. Risk Based Campaign for the Installation of Tubular Stretcher Bars. Risk Based Campaign for the Installation of Tubular Stretcher Bars. Risk Management for Project, Programme and Portfolio Delivery	
Requirements for the Provision and Management of TASS Infrastructure Data Requirements for the Provision of SPAD Alams at Signalling Control Centres Requirements for the Weekly Operating Notice, Periodical Operating Notice and Local Operating Instructions (incl. Sectional Appendix) Resistive Type Live Line Indicators Restrictions on Entry into Substations Equipped with GEC Type KC 33kV Switchgear Retrot-reflective Temporary Spead Equipment Review and Commit Planned Work Risk Analysis of Signalling Relays Risk Based Campaign for the Installation of Tubular Stretcher Bars Risk Control Manual Risk Management for Project, Programme and Portfolio Delivery Risk Management for Project, Programme and Portfolio Delivery Road Vehicle Incursions: Risk Assessment of Public and Non-Public Bridge and Neighbouring Sites Coute Business (Non-Operations) Briefing Process Routine Inspection and Maintenance of Diesel and Electrically Driven Air Compressor Installations. 8.8.C System Specification for the Design of Switches and Crossings. 8.8.C System Specification for the Design of Switches and Crossings. 8.8.C System Specification for the Design of Switches and Crossings. 8.8.C System Specification for the Design of Switches and Crossings. 8.8.C System Specification for the Design of Switches and Crossings. 8.8.C System Specification for the Design of Switches and Crossings. 8.8.C System Specification for the Design of Switches and Crossings. 8.8.C System Specification for the Design of Switches and Crossings. 8.8.C System Specification for the Design of Switches and Crossings. 8.8.C System Specification for the Design of Switches and Crossings. 8.8.C System Specification for the Design of Switches and Crossings. 8.8.C System Specification for the Design of Switches and Retaining Walls. 8.8.C System Specification for Note of	130131
Requirements for the Provision and Management of TASS Infrastructure Data Requirements for the Provision of SPAD Alarms at Signalling Control Centres Requirements for the Weekly Operating Notice, Periodical Operating Notice and Local Operating Instructions (incl. Sectional Appendix) Responsive Maintenance Restrictions on Entry into Substations Equipped with GEC Type KC 33kV Switchgear Restrictions on Entry into Substations Equipped with GEC Type KC 33kV Switchgear Retor-reflective Temporary Spead Equipment Review and Commit Planned Work Risk Analysis of Signalling Relays. Risk Based Campaign for the Installation of Tubular Stretcher Bars. Risk Based Campaign for the Installation of Tubular Stretcher Bars. Risk Management for Project, Programme and Portfolio Delivery	

ignaller's Operating Guide for the use of the IECC Signalling Workstation	131
ignalling and Level Crossing Product Specifications	144
ignalling and Level Crossing Scheme Approval Process	
ignalling and Telecommunications Telecoms Clearance for Fixed Transmitters	
ignalling Asset Policy	
ignalling Cable Equivalent Sizes	
ignalling Centre Desks	75
ignalling Design Handbook	138
ignalling Equipment Affected by Emergency and Temporary Speed Restrictions	
ignalling Equipment Support Specification	
ignalling Equipment Workshop Engineering Notice (SIGWEN021) Signalling Relays	
ignalling Functional Power Loads Data Management	
ignalling Infrastructure Condition Assessment (SICA) Handbook	
ignalling Installation	154
ignalling Maintenance Task Intervals	153
ignalling Maintenance Testing Handbook	
ignalling Maintenance Vehicle Stock Check and Replenishment	
ignalling of Modular Switch and Crossing Renewals	
ignalling Power Circuit Principles	149
ignalling Power Distribution Diagrams	151
ignalling Power Distribution Equipment above 175 Volts	159
ignalling Pre-Commissioning Verification Requirements	
ignalling Principles Handbook	
ignalling Relays (SIGTAN020)	
signalling Requirements for the Application Design & Management of Points	
ignalling Responsibilities for S&C Maintenance	
ignalling Risk Assessment Handbook	141
ignalling Scheme Plan Number Controls	
ignalling Scope of Work for Switch and Crossing Renewal Projects	
ignalling Works Test Specifications and Historical Test Value Data	
ignalling Works Testing Handbook.	
ignals Passed at Danger (SPAD) and Signal Reversions Affecting Trains	
IIGTAN008 Sangamo/Schlumberger Time Switches Used at Level Crossings	163
IGTAN010 Circuit Controllers Used with BR843 Level Crossing Lifting Barriers	163
GTAN012 Cables and Wiring Used for Signalling Systems	161
IGTAN014 Mechanical Handbook	
IGTAN015 Relay Plugboard Problems	
IGTA016 Westinghouse M3 Point Machine	
IIGTAN019 Westinghouse Signal Machines	
IIGTAN023 Signal Post Replacement Switches	163
IGTAN024 Signalling Control Panels	164
GTAN025 Electric Lever Locks and Circuit Controllers	
IGTAN026 Track Circuit Equipment	
SIGTAN030 Earth Testing of Bus-bars	
· · · · · · · · · · · · · · · · · · ·	
IGTAN032 Alignment of Colour Light Signals	
IIGTAN036 Test and Measurement Meters	
IGTAN039 Signals (General)	164
IGTAN040 Train Protection Systems	164
IGTAN041 Battery Cells	164
IGTAN044 Level Crossings	
IIGTAN045 Power Supplies	
IGTAN046 Treadles	
IGTAN047 Points (General)	161
IGTAN048 TPWS Trackside Equipment	165
IGTAN050 Western Region Type Barrier Machine Hydraulic Ram-ram Pin Failure	165
GTAN051 GEC FDM Reed Equipment	
IGTAN052 TPWS in Radio Electronic Token Block (RETB) - Faulting Guidance	
IGWEN003 GEC-GS HW Point Machine	
IGWEN006 Smiths Industries Clamp Lock Power Pack	
IGWEN007 BR843 Level Crossing Lifting Barriers	
IGWEN008 Westinghouse Signal Machines	165
IGWEN011 BR817 Hydraulic Clamp Lock Power Packs	
IGWEN014 Labelling of Signalling Equipment	
IGWEND18 GEC FDM Reed Equipment	
!!	
illicone–Rubber Covered Primary Live Line Insulated Poles	
ilver Migration	
INCS (Signalling) For Network Rail Fault Management	
ingle to Three Phase Converter Installations	60
iting Requirements for Lineside Apparatus Housings	
ittingbourne - Sheerness: Control and use of VHLC Local Control Panels	
kills Assessment Scheme	
Special Inspection Notice of Distribution Buildings for Water Ingress or Dampness	
pecial Inspection of AOCL/AOCL+B and ABCL Level Crossings Including Power Supplies	
pecial Inspection of Architectural Features Attached to Station Building Assets	
pecial Inspection of Ring Main Units	72
pecialist Risk Assessment - COSHH for Functions other than Maintenance, Operations and Customer Services and the National Delivery Service (NDS)	
pecialist Risk Assessment - COSHH for Infrastructure Maintenance	
·	
pecialist Risk Assessment - COSHH For NDS.	
pecialist Risk Assessment - Hand Arm Vibration	
pecialist Risk Assessment – New and Expectant Mothers	
pecialist Risk Assessment - Workplace Noise	
pecialist Risk Assessment COSHH	127
pecification for 25kV A.C. Disconnectors, Earthing Switches and Switches	
	02
pecification for 25kV AC System Protection Calculations	
pecification for 25kV AC System Protection Calculations	47
pecification for 25kV AC System Protection Calculations	47 45

Specification for Ancillary Wiring of Electrical Distribution Equipment on AC and DC Electrified Lines	45
Specification for B.T. Circuits – Procurement Requirements	179
Specification for Cable Troughing	
Specification for Calculation of Protection Settings for DC Circuit Breakers	
Specification for Class II Based Signalling Power Distribution Systems	
Specification for Computer Aided Design	
Specification for Computer Aided Design Formats for Electrification and Plant Documentation	
Specification for Earthing and Bonding for Dollands Moor International Freight Yard	48
Specification for Impedance Protection Relay for 650/750V DC Track Feeder Circuit Breakers	
Specification for Installation of Cable Routes Forming Part of The Traction Distribution System	
Specification for Network Rail Telecoms Systems Architecture, Technical Design and Test Assurance	
Specification for Optical Fibre Network Design	
Specification for Outdoor Ancillary Cubicles for 25kV AC Isolation Transformers	51
Specification For Point Interface Location	
Specification for Prefabricated and Modular Steel Housings for Electrical Distribution Equipment on DC Electrified Lines	
Specification for Protection and Control Devices for Electrical Systems	
Specification for Rail Operating Centres	112
Specification for Railway Pumping Installations	58
Specification for Remote Control Equipment for Electrical Distribution Systems	
Specification for Secure Configuration and Management of Network Rail Telecom Internet Protocol (IP) Networks, Systems and Devices	
Specification for Signal Sighting Assessment	
Specification for Signalling Power Supplies	
Specification for Station, Footpath, Bridleway, and User Worked Level Crossings	148
Specification for the Assessment and Certification of Protective Coatings and Sealants	
Specification for the Inspection and Minor Maintenance of Lineside S&T Cable Routes	
Specification for the Installation and Operation of Buffer Sections and Permanently Earthed Sections in AC Overhead Line Equipment	
Specification for the Maintenance of Analogue Transmission Systems	176
Specification for the Maintenance of Cable Distribution Frames and Location Cases	180
Specification for the Maintenance of CCTV Cameras	
Specification for the Maintenance of CCTV Monitoring Equipment.	
Specification for the Maintenance of CCTV Video Recorders	
Specification for the Maintenance of CIS Computers	
Specification for the Maintenance of Clocks	175
Specification for the Maintenance of Customer Information System Monitors	175
Specification for the Maintenance of DOO(P) CCTV, Guard-Assisted CCTV and DOO Mirror Systems	
Specification for the Maintenance of Electro-mechanical Concentrators	
Specification for the Maintenance of Electronic PABX Concentrators	
Specification for the Maintenance of Electronic PABX Switches	
Specification for the Maintenance of GSM-R Radio BTS, BSC, TCU, Repeater & IVRS Equipment	176
Specification for the Maintenance of Help Points	
Specification for the Maintenance of LCD/LED Displays	
specification for the Maintenance of ECD/ECD Displays.	
Specification for the Maintenance of Lineside Plug Points and Tunnel Emergency Communication Systems (Pinch Wires)	174
Specification for the Maintenance of Lineside Telephones and Tail Cables	
Specification for the Maintenance of Network Control Processor Systems	173
Specification for the Maintenance of Public Address PCs	175
Specification for the Maintenance of Public Address Systems	176
Specification for the Maintenance of Radio Electronic Token Block Telecoms Equipment	174
Specification for the Maintenance of Recorded Announcement Equipment	
Specification for the Maintenance of Telecommunication Earths and Screening Systems	180
Specification for the Maintenance of Telecoms Copper Cables	173
Specification for the Maintenance of Telecoms Digital Transmission Systems	
Specification for the Maintenance of Telecoms Optical Fibre Cables	
Specification for the Maintenance of Telephone Instruments in Operational Buildings	
Specification for the Maintenance of UHF Spot Scheme and Marine Radio Systems	174
Specification for the Maintenance of Whiteley PETS	
Specification for the Management of Safety Related Infrastructure Records	
Specification for the Preparation and Implementation of Train Describer System Parameter Tables	
Specification for the Welding of Transformer Tanks and Conservators During Manufacture	
Specification for Tyne and Wear Metro (Sunderland Extension) – OLE Maintenance	49
Specification of Batteries and Battery Charging Equipment for Electrification Applications	46
Specification of Indoor Switchgear for 11, 22, 33kV Distribution Systems for DC Traction Substations	
Specification of Low Voltage Electrical Installations on Railway Premises (Including Plugs, Sockets, Trailing Leads and Appliances)	
Distriction of Maintain and Francisco and Defeat Distriction of Co. 1 111 Ft. 118 11 Ft. 1	
• • • • • • • • • • • • • • • • • • • •	
Specification of Security Palisade Fencing for Electrical Distribution Installations for AC and DC Electrified Lines	
Specification of Maintenance Frequency and Defect Prioritisation of Overhead Line Electrification Equipment	
Specification of Security Palisade Fencing for Electrical Distribution Installations for AC and DC Electrified Lines Specification of Voltage Testing of High Voltage Electrical Distribution Equipment (Including Cables) on AC and DC Electrified Lines	203
Specification of Security Palisade Fencing for Electrical Distribution Installations for AC and DC Electrified Lines Specification of Voltage Testing of High Voltage Electrical Distribution Equipment (Including Cables) on AC and DC Electrified Lines Specification, Installation and Maintenance of Managed Track Position	
Specification of Security Palisade Fencing for Electrical Distribution Installations for AC and DC Electrified Lines	190
Specification of Security Palisade Fencing for Electrical Distribution Installations for AC and DC Electrified Lines	190 101
Specification of Security Palisade Fencing for Electrical Distribution Installations for AC and DC Electrified Lines	190 101
Specification of Security Palisade Fencing for Electrical Distribution Installations for AC and DC Electrified Lines	
Specification of Security Palisade Fencing for Electrical Distribution Installations for AC and DC Electrified Lines	
Specification of Security Palisade Fencing for Electrical Distribution Installations for AC and DC Electrified Lines	
Specification of Security Palisade Fencing for Electrical Distribution Installations for AC and DC Electrified Lines	
Specification of Security Palisade Fencing for Electrical Distribution Installations for AC and DC Electrified Lines	
Specification of Security Palisade Fencing for Electrical Distribution Installations for AC and DC Electrified Lines	
Specification of Security Palisade Fencing for Electrical Distribution Installations for AC and DC Electrified Lines	
Specification of Security Palisade Fencing for Electrical Distribution Installations for AC and DC Electrified Lines	
Specification of Security Palisade Fencing for Electrical Distribution Installations for AC and DC Electrified Lines	
Specification of Security Palisade Fencing for Electrical Distribution Installations for AC and DC Electrified Lines	
Specification of Security Palisade Fencing for Electrical Distribution Installations for AC and DC Electrified Lines	
Specification of Security Palisade Fencing for Electrical Distribution Installations for AC and DC Electrified Lines	
Specification of Security Palisade Fencing for Electrical Distribution Installations for AC and DC Electrified Lines	
Specification of Security Palisade Fencing for Electrical Distribution Installations for AC and DC Electrified Lines	
Specification of Security Palisade Fencing for Electrical Distribution Installations for AC and DC Electrified Lines	
Specification of Security Palisade Fencing for Electrical Distribution Installations for AC and DC Electrified Lines	
Specification of Security Palisade Fencing for Electrical Distribution Installations for AC and DC Electrified Lines	
Specification of Security Palisade Fencing for Electrical Distribution Installations for AC and DC Electrified Lines Specification of Voltage Testing of High Voltage Electrical Distribution Equipment (Including Cables) on AC and DC Electrified Lines Specification, Installation and Maintenance of Managed Track Position Specification: Concrete Sleepers and Bearers Sponsor's Handbook SSI Applications Manual Contents SSI Configuration Guide SSI Hardware Problems SSI Long Line Link Telecommunications SSI Program and Data Problems SSI Program and Data Problems SSI Technicians Manual Standard for Replacement Components to be Used on Electrification Equipment Standard Maintenance Procedure: Ordering of Switch and Crossing Components Standard Specification for New and Upgraded Escalators Standard Specification for New and Upgraded Lifts Standards and Controls Management Manual Standards Challenge - Application Form Standby Power Supply Requirements for Telecommunications Equipment Steel Keys for Bullhead Rail Steel Sleepers Stock Rail Bolt Torque Application	
Specification of Security Palisade Fencing for Electrical Distribution Installations for AC and DC Electrified Lines	

Structure Gauge Recording	193
Structures, Tunnels and Operational Property Examinations	
STS Concentrator Auto Line Card	
Supplementary Audible Warning Device (SAWD) for Footpath and Bridleway Level Crossing Systems Protected by a Whistle Board	
Supplementary Audible Warning Device (SAWD) Route Business Process	
Supplementary Audible Warning Devices (AWDs) at Footpath and Bridleway Level Crossings Protected by a Whistle Board	149
Supplementary Point Drives and Detection	162
Supplier Quality Assurance (SQA)	
Supply and Maintenance of Personal Protective Equipment	
Supply Chain Operations, T&RS and OTM Engineering and Management Manual	106
Supply of Optical Fibre Patchcord and Pigtail Assemblies	178
Surveillance of Signal Engineering Activities	136
Switch & Crossing Assemblies	
Synchronous Digital Hierarchy Multiplexing Equipment	
Target Earth Calculation Methodology for Signalling Power Systems	159
Technical Audit Procedure for Plant and Traction and Rolling Stock	121
Technical Briefing Document	
Technical Competency Requirements for Design of Overhead Line Equipment	
Technical Competency Requirements for Design of Overnead Line Equipment.	41
Technical Requirements for Transformers, Rectifiers, and Oil Containment Systems Used in A.C. & D.C. Electrification	
Telecom Cable and Route Installation	184
Telecom Maintenance Testing & Fault Investigation Process	178
Telecommunications Optical Fibre Cable	
Telecoms Asset Management	
Telecoms Assurance and Compliance	
Telecoms Back Up Power Selection Guidance	
Telecoms Design	171
Telecoms Installation	
Telecoms Installation Telecoms Lineside Copper Cable Enclosures	
Telecoms Maintenance Work Instructions Handbook	
Telecoms Network Terminating Points	
Telecoms Testing and Commissioning Procedure	
Temporary Insulating Covers for Network Rail Signalling Location Cases	
Temporary Vehicular Level Crossings and Temporary Increased use of Existing Level Crossings	
Test and Inspection Plan	
Testing and Commissioning of Telecommunications Equipment and Systems	174
Testing for Drugs and Alcohol	128
Testing Requirements – Operational Voice Recorders	
Testing Requirements – Public Emergency Telephone Systems	
Testing Requirements - Security CCTV	
Testing Requirements – Signal Box Concentrator	
Testing Telephones at Level Crossings	170
The Application of the Observational Approach to the Design of Remedial Works to Earthworks	36
The Assessment of Underbridge Capacity	
The Collection and Recording of E&P Condition Data	
The Definition and Review of Maintenance Compliance Indicators	80
The Design of Car Parks for Railway Stations and Depots	34
The Installation and Maintenance of Stretcher Bars	193
The Installation of Electric Point Heating	
The Installation of Switching Station Slab Foundation Bases	
The Maintenance of Processor Controlled Concentrators	
The Management of Heat Related Emergency Restrictions of Speed Resulting from High Air Temperatures	111
The Management of Rail Defect Removal Timescales	
The Management of Structures	
	20
The Management of the Movement of Abnormal Road Loads	
The Provision of Track Category and Traffic Data - Procedure	
The Provision of Welfare Facilities	98
The Removal and Reporting of OLE Defects by the OCR Team	82
The Reporting, Investigation and Recording of Safety and Sustainable Development Events and Close Calls within Infrastructure Projects	
1 0, 0	
The Siting of Pantograph Monitoring Equipment	
The Specification and Design of Plain Line Track Renewals	
The Structural Assessment of Underbridges	35
The Survey and Design of Telecoms Cable and Route	183
The Transmission of Safety Related Information.	
The Use of Protective Treatments and Sealants	
Topographic, Engineering, Land and Measured Building Surveying – Strategy and General	
TPWS – Selection of Signals and Other Locations for Provision of Track Sub-system	132
TPWS - Track Sub-system Equipment	132
TPWS – Track Sub-system Installation Requirements	
TPWS - Transmitter Loop Requirements and Positioning	
· · ·	
TPWS in Areas Where the Control of Train Movements is by RETB Signalling	
TPWS Self Powered Overspeed Sensor (SPOSS) Battery Procurement Specification	
TPWS Signalling Interface Design Requirements	132
Track Ballast Returned by Automatic Ballast Cleaners	
Track Bed Investigation, Design and Installation.	
Track Blanketing Sand	
Track Cable for DC Electrified Lines	
Track Circuit Assister Interference Detectors	135
Track Circuit Interrupters	
Track Circuit Operating Device (TCOD) Identification of Locations for Use	
Track Circuit Operating Device Issue 2; Oct 99	
Track Design Handbook	
Track Geometry and Rail Ultrasonic Testing Inspection Plans – Compliance Check	214
Track Geometry Recording	
Track Geometry: Management of Recording and of Intervention and Immediate Actions Limits	
Track Lubricants	
Track Maintenance Handbook	
	1 34

Track Maintenance Renewal or Alteration - Used Ballast and Excavation Waste Handling	74
Track Quality Requirements at Wheel Impact Load Detection System Locations	205
Track Standard Drawings (RE/PW Series)	205
Track Visitor Permits	126
Track Warning Systems	
Tracklink 2/HSD2000 Platform Identification Beacon System (PIBS) For Selective Door Operation (SDO)	
Trackside Pantograph Monitoring Equipment	
Traction Power Isolation Documentation	
Train Actuated Disconnector (TAD)	
Train Borne Monitoring of Traction Power Contact Systems	
Train Detection	
Train Protection and Warning System (TPWS) – Failure Indication Unit	
Trainer Approval	
Training Evaluation	43
Training, Competence and Assessment in Accident and Incident Investigation	
Training, Planning and Administration	
Traumatic Incident Management	
Tunnel Emergency Communication Wire Product Specification	177
Unit Twin Copper Telecommunications Cable	170
Unmanned Aircraft System (Drone / UAS) Operations	115
Urgent Corrective Maintenance of E&P Assets	82
Use of Ballast Gluing to Increase the Lateral Resistance of Track	
Use of Lookout Operated Warning System (LOWS) Equipment	
Use of Work Activity Risk Assessment in a Safe System of Work (P&E).	
VDU Based Signalling Control System.	
Vehicle Lifting Jacks	
Video Surveillance Systems (CCTV)	
Vital Signalling Timer	
VT1 Type Relays Inspection	
Warning and Other Signs for A.C. and D.C. Electrified Lines	
Warning Signs for A.C. & D.C. Switching Stations	72
Waste Management	
Waterproofing Systems for Underline Bridge Decks	33
Waterproofing Underline Bridge Decks	
Weather – Managing the Operational Risks	
Weather Management Index	
Weekly Operating Notice - Format and Content.	
Welding Process – Repair of Wheelburns and Squats	
Welding Process – Use of Welding Tents	
Welding Process – Use of Welding Umbrella and Support Clamp	
Westinghouse Signals FS2600 Track Circuits	
Westinghouse Signals Style 63 Point Machine (Sigwen 002)	
Wheelsets and Axle Bearings Manual	
Wind Loading of Overhead Line Equipment and Structures	27
Wiring of Copper Telecoms Terminations	183
Wood Sleepers, Bearers and Longitudinal Timbers	190
Work Activity Risk Assessments	127
Work Activity Risk Management	92
Work Instruction for Carrying out Testing on all Electrified Lines	
Work Instruction for Defect Reporting	
Work Instruction for Jointing, Terminating and Testing Optical Fibre Cables	181
Work Instruction for Network Rail/Euro Tunnel Electrical Interface at Folkestone Operating and Maintenance Procedures	
Work Instruction for Production of Mean and Peak Current Profiles for 25kV AC Electrification	
	181
Nork Instruction for the Maintenance of Telecommunication Power Plant, Batteries, Inverters and Uninterruptible Power Supplies	
Work Instruction for the Maintenance of Voice Recorders	
Work Instruction for the Manual Installation of Telecommunications Cables	
	69
Work Instruction for the Operation of 11kV Supplies at Slade Green Depot, Ashford IECC and Victoria Station	33
Work Instruction for the Operation of 11kV Supplies at Slade Green Depot, Ashford IECC and Victoria Station	198
	179
Work Instruction for the Use of Protective Coating Systems	
Work Instruction for the Use of Protective Coating Systems	
Work Instruction for the Use of Protective Coating Systems	60
Work Instruction for the Use of Protective Coating Systems Work Instructions for Ultrasonic Rail Testing Working at Height When Accessing Telecoms Assets Working Instructions for DC Electrified Lines in the Liverpool Area – Manual. Working Instructions for DC Electrified Lines on the Northern City Line	
Work Instruction for the Use of Protective Coating Systems	110
Work Instruction for the Use of Protective Coating Systems	110 68
Work Instruction for the Use of Protective Coating Systems Work Instructions for Ultrasonic Rail Testing Working at Height When Accessing Telecoms Assets Working Instructions for DC Electrified Lines in the Liverpool Area – Manual. Working Instructions for DC Electrified Lines on the Northern City Line Working of Passenger Trains Over Non-Passenger Lines Working on or About 25kV AC Electrified Lines. Working on or Adjacent to Conductor Rail.	68 82
Work Instruction for the Use of Protective Coating Systems Work Instructions for Ultrasonic Rail Testing Working at Height When Accessing Telecoms Assets Working Instructions for DC Electrified Lines in the Liverpool Area – Manual Working Instructions for DC Electrified Lines on the Northern City Line Working of Passenger Trains Over Non-Passenger Lines Working on or About 25kV AC Electrified Lines Working on or Adjacent to Conductor Rail Working on or Near 650V Signalling Power Supplies	
Work Instruction for the Use of Protective Coating Systems Work Instructions for Ultrasonic Rail Testing Working at Height When Accessing Telecoms Assets Working Instructions for DC Electrified Lines in the Liverpool Area – Manual Working Instructions for DC Electrified Lines on the Northern City Line Working of Passenger Trains Over Non-Passenger Lines Working on or About 25kV AC Electrified Lines Working on or Adjacent to Conductor Rail Working on or Near 650V Signalling Power Supplies Working Safely at Height	110 68 82 152
Work Instruction for the Use of Protective Coating Systems	
Work Instruction for the Use of Protective Coating Systems Work Instructions for Ultrasonic Rail Testing Working at Height When Accessing Telecoms Assets Working Instructions for DC Electrified Lines in the Liverpool Area – Manual Working Instructions for DC Electrified Lines on the Northern City Line Working of Passenger Trains Over Non-Passenger Lines Working on or About 25kV AC Electrified Lines Working on or Adjacent to Conductor Rail Working on or Near 650V Signalling Power Supplies Working Safely at Height Working Safely at Height Manual Working Safely in the Vicinity of Buried Services	
Work Instruction for the Use of Protective Coating Systems Work Instructions for Ultrasonic Rail Testing Working at Height When Accessing Telecoms Assets Working Instructions for DC Electrified Lines in the Liverpool Area – Manual. Working Instructions for DC Electrified Lines on the Northern City Line Working of Passenger Trains Over Non-Passenger Lines Working on or About 25kV AC Electrified Lines Working on or Adjacent to Conductor Rail. Working on or Near 650V Signalling Power Supplies Working Safely at Height Working Safely at Height Manual Working Safely in the Vicinity of Buried Services Working with Information Classifications - Security	
Work Instruction for the Use of Protective Coating Systems Work Instructions for Ultrasonic Rail Testing Working at Height When Accessing Telecoms Assets Working Instructions for DC Electrified Lines in the Liverpool Area – Manual. Working Instructions for DC Electrified Lines on the Northern City Line Working of Passenger Trains Over Non-Passenger Lines Working on or About 25kV AC Electrified Lines. Working on or Adjacent to Conductor Rail. Working on or Near 650V Signalling Power Supplies Working Safely at Height	
Work Instruction for the Use of Protective Coating Systems Work Instructions for Ultrasonic Rail Testing Working at Height When Accessing Telecoms Assets Working Instructions for DC Electrified Lines in the Liverpool Area – Manual. Working Instructions for DC Electrified Lines on the Northern City Line Working of Passenger Trains Over Non-Passenger Lines Working on or About 25kV AC Electrified Lines Working on or Adjacent to Conductor Rail Working on or Near 650V Signalling Power Supplies Working Safely at Height Working Safely at Height Manual Working Safely in the Vicinity of Buried Services Working With Information Classifications - Security. Works Planning Using PossMan Worksafe Procedure	
Work Instruction for the Use of Protective Coating Systems Work Instructions for Ultrasonic Rail Testing Working at Height When Accessing Telecoms Assets Working Instructions for DC Electrified Lines in the Liverpool Area – Manual. Working Instructions for DC Electrified Lines on the Northern City Line Working of Passenger Trains Over Non-Passenger Lines Working on or About 25kV AC Electrified Lines. Working on or Adjacent to Conductor Rail. Working on or Near 650V Signalling Power Supplies Working Safely at Height	

Individual Standards Order Form - Network Rail Standards

Please send me the following publications. (See page 15 for price bands)

Standard/Module No.	Title		Quantity	Paper/ Digital	Total
_					
				Outstatal	
Dolivery & Backgain	g (Panar anly)	(1.2 Days) add	50/ (Min C5 O5 1)/AT m	Subtotal	
Delivery & Packaging			5% (Min £5.95+VAT, m 7% (Min £9.95+VAT, m		
	·		6 (Min £14.95+VAT, ma	· [_	
	11001 01 110110 (110	Bayo, add 107		AND TOTAL	
Payment method:		Delivery ad	dress:		
Payment enclos	ed (cheques made payable to IHS Markit)	Name			
Please charge n	ny credit card	Job title			
AMEX	Mastercard/Eurocard	Company			
VISA	Switch/Maestro	Address			
Card Security No.	Switch No.				
Card No.					
		Telephone			
Start Date /	Expiry Date /	Email			
Signature			i-in news and information fr	om IHS Markit via	email
		(Ple	ease clearly print email addr	ess above)	
Date /			ERS. Please insert your VAT / IVA / ALV registration number		
Network Rail Docur IHS Markit Retail, IH					
Capitol Building,					

Oldbury **Bracknell RG12 8FZ**

Tel: 01344 328039 Fax 01344 328005

Email: emeastore@ihsmarkit.com

Please quote ref:Nr115 when placing an order

