

CELLO OMNI 4-IN-1 FIXTURE

SPECIFICATIONS

ANYTIME, ANYWHERE, BY ALL MEANS

Cello UV Air 4-in-1 Fixture integrates UVC Surface Disinfection, UVC Air Disinfection, HEPA Filtering and Needlepoint Bipolar Ionizers (NPBI) into one single product. In addition, fully integrated controls allow for remote scheduling, remote control and a comprehensive log of all fixture schedules, usage, and activities via Cello Cloud.

Cello Lighting, Inc. Palo Alto, CA 94303




Table of Contents

١.	Product Overview (Video)	. 3
II.	Disinfection Guidelines	. 4
III.	Technical Specifications	. 5
IV.	Case Study of UVC Surface Disinfection (Height = 9 ft.)	. 6
V.	Case study of UVC Air Disinfection (1000 sq. ft. x 9 ft.)	. 7
VI.	HEPA Filtering Test Report	. 8
VII.	NPBI Specifications (Cello NPBI D24)	. 9
VIII.	Quick Start Guide	12
IX.	Cello Cloud Services (CelloVira.com)	13
Х.	Scheduling of Cello UV AIR 3-in-1 Fixture	15
Арр	endix A: Interpolation of SARS-CoV-2 Test Report	17



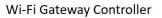
I. Product Overview (<u>Video</u>)



SURFACE MODE



Remote Control



01/27/2021



II. Disinfection Guidelines

Surface Mode UVC Disinfection

Area	500 sq. ft.	1000 sq. ft.	1500 sq. ft.
Time*	10 min	25 min	50 min

*Required time to operate for 99.9% disinfection rate.

Air UVC Disinfection

CFM	Disinfection	Ambient Noise	9000 cu. ft
900	99.95%	65 dB	10 minutes
450	99.99%	50 dB	20 minutes

* Time to exchange 100% of air.

HEPA Filter Disinfection

CFM	Disinfection	Ambient Noise	9000 cu. ft
900	99.954%	65 dB	10 minutes
450	99.954%	50 dB	20 minutes

NPBI Disinfection (Optional)


CFM	Disinfection	Ambient Noise	9000 cu. ft
900	96.7%*	65 dB	10 minutes
450	96.7%	50 dB	20 minutes

*Independent testing in April 2020 showed that NPBI deactivated **99.4%** of SARS COVID-2 (the virus that causes COVID-19) in **30 minutes**. Importantly, NPBI technology safely deactivates pathogens in the air and **on surfaces** in real time, while spaces are occupied.

** NPBI is an OPTIONAL feature. If users do not like NPBI, they can use the remote control to turn off <u>CH3: IONIZERS</u> to turn off the NPBI feature.



III. Technical Specifications

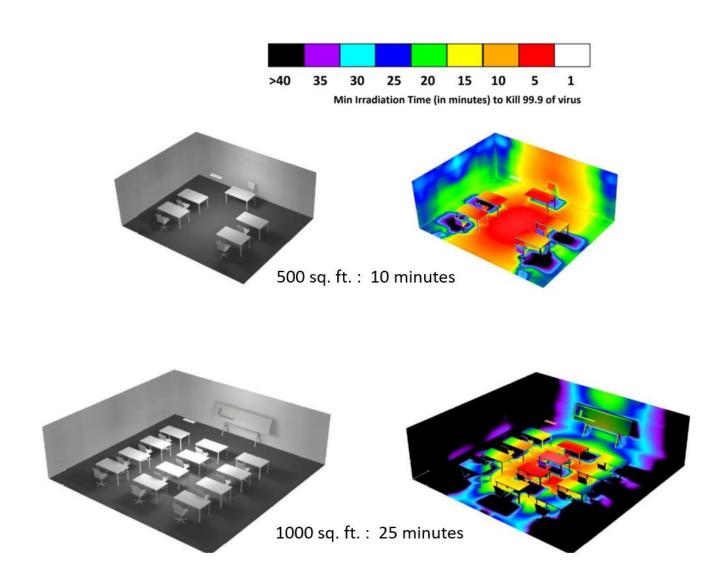


Parameter	Value
Input Voltage	120VAC 50/60Hz
Input Amps	5 amps (motor & lamps)
Power & Lamp Indicator Lights	Available on Wi-Fi Controller
Dimensions	47.36" x 23.74" x 4"
Net Weigtht	30 lb.
Wavelength	253.7 nm
3 UVC Lamps per unit	450W (3 of 150W) U-type UVC lamps
Ozone level	< 0.05 ppm (compliant with UL 867 no-ozone standard)
Square footage coverage (@ 9ft tall)	Up to 1000 sq. ft.
Control Access	From remote control or Smartphone App
Easily accessible filter door	Located at the bottom of the unit
Cabinet Material	Stainless Steel
Mounting	Individual Wall Hung unit or ceiling mounted unit
Power factor of motored fan	95%
Ambient Noise level	40 dB – 65 dB
UVC Intensity	1 mW/cm2
System Air Flow	200 CFM – 900 CFM
Air Exchange Rate @ 9000 cu. Ft.	6 Air Echanges per hour (@900 CFM)
Ion concentration @ 4" from NPBI	60 million ions
Warranty	3 years unit / 1 year Lamp (8000 hours)

01/27/2021



IV. Case Study of UVC Surface Disinfection (Height = 9 ft.)

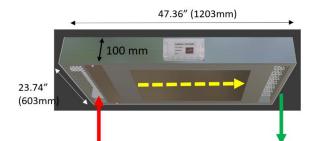



Area	500 sq. ft.	1000 sq. ft.	
Time*	10 min	25 min	

*Required time to operate for 99.9% disinfection rate.



V. Case study of UVC Air Disinfection (1000 sq. ft. x 9 ft.)





UVC power = 300W Specified UVC intensity = 1 mW/cm^2 @ 1 meter Farthest distance of air inside Fixture from UVC lamp = 0.2 meter; $0.6\text{mW} \ge 1^2$ = Fixture UVC Intensity $\ge (0.15)^2$ (reverse square law) Fixture UVC Intensity = $1 (1/0.15)^2 = 44.4 \text{ mW/cm}^2$ @ 0.2 meter Air Unit Volume = $1.2 \text{ M} \ge 0.6 \text{ M} \ge 0.1 \text{ M} = 0.072 \text{ cu}$. meter = 2.58 cu. ft. Cross Section Area = $0.1\text{ M} \ge 0.6\text{ M} = 0.06 \text{ sq}$. meter = 0.65 sq. ft. Assume air exchange rate is **900 cfm** = 900 cu. ft./minute Air Flow Speed = (900 cu. ft. /minute)/ 0.65 sq. ft. = 1384 ft./minute = 23.06 ft/second = 6987 mm/secondAir stays in this Unit for: 1200 mm/ 6987(mm/s) = 0.28 seconds

Dosage = 44.4 mW/cm² x 0.28 seconds = **12.43 mJ/ cm²**

Disinfection Rate = **99.95%** (refer to <u>Appendix A</u>)

Conclusion:

It takes 9000 cu. ft./900 cfm = **10 minutes** to exchange 9000 cu. ft. of air with 99.95% disinfection rate; that is:

6 air exchanges per hour to disinfect 99.95% of the air.



VI. HEPA Filtering Test Report

🖅 GTT ^C	0
--------------------	---

TEST REPORT

		No: 190345723MO		Page 1 of 1			
Client	-	Cello Lighting, Inc. 2570 N. First Street, Second Floor, San Jose, CA 95131					
Sample		H13 Filer (210mm*297mm) 4 pcs Color: White					
Category	Client Case	Sample Testing Start Date	2019-11-05	Report Release Date	2019-11-11		
Foundation							
General Conclusion							
Testing Results	Test Item	Test Method	Variation	Testing Results	Comments		
	Filtering Performance	GTT TM 018-2010 Air Flow: 32L/min Particulate: NaCl Particulate Concentration:15mg/m ³ Temperature: 24.0°C Humidity: 38.0%		Filtering Rate: Average: 99.954%			
Comments	All report w	as tested at No. 1 Zhuj	iiang Road, Pa	unyu District, Guang	gzhou City.		

Signed by:

Engineer

方嗣

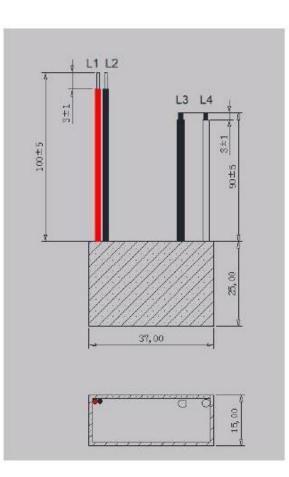
End of Report

Headquarters: No.1 Hebin West Road, Qiling, Huadu District, Guangzhou, Guangdong, P.R. China. Tel:+86-20-61994598 61994599 E-mail:gfbusiness@gttc.net.cn



NPBI Specifications (Cello NPBI D24) VII.

Cello Needlepoint Bipolar Ionizer



L1		UL 1007 AW024 80°C 300V Red Wire L=100±5 mm & tail tin of 3mm
L2	Input -	UL 1007 AW024 80°C 300V Black Wire L=100±5 mm & tail tin of 3mm
		UL 3239 AWG24 150°C 6kV Black L=90±5 mm & tail tin of 3mm
L4	HV Out -	UL 3239 AWG24 150°C 6kV White L=90±5 mm & tail tin of 3mm

888-588-8849 Customer_service@CelloLighting.com

2570 N. First Street, San Jose, CA 95131



Technical Specifications

Input Voltage/Frequency	DC24V
Output Voltage	120 - 277V, 47Hz - 60Hz
Negative Ion Concentration	≥15 x 10 ⁸ PCS/cm ³ (measured at 100mm)
Positive Ion Concentration	≥15 x 10 ⁶ PCS/cm ³ (measured at 100mm)
Impedance	power supply to case $\geq 40M\Omega$ (500VDC)
Dielectric Strength	Power supply to case AC3000V 60Hz 5 mA 3
	sec, no discharge
Rated Power	≤ 0.2W
Input Current	10 ± 3 mA
Ozone Concentration	≤ 0.045 ppm
Working Temperature	+14°F ~ +140°F (-10 °C ~ +60 °C)
Working Moisture	35% ~ 85%
Storage Temperature	-4°F ~ +158°F (-20 °C ~ +70 °C)
Moisture resistance	No conduction at +25°C and 95% moisture for 72 hours.
High Temperature Characteristics	Not conductive at +70°C for 12 hours.
Low Temperature Characteristics	Not conductive at -25°C for 72 hours.
Drop Test	Still working after free falling drop test from
	100cm high to ground

Working Theory

NPBI systems utilize electricity to produce particles known as ions. These electrified materials combine with water vapor and oxygen to create substances called free radicals. As the presence of free radicals grows, these particles are believed to absorb and eliminate a discernible concentration of potentially detrimental airborne pathogens.

Customer_service@CelloLighting.com

888-588-8849

2570 N. First Street, San Jose, CA 95131



Test Results

SEQ	ITEM	Output Voltage (KV DC)	ION- Concentration (X 10 ⁶ PCS/cm ³)	Impedance	Dielectric Strength
NO: 1		-4.78	15.05	ОК	ОК
NO: 2		-4.82	15.80	ОК	ОК
NO: 3		-4.75	15.90	OK	OK
NO: 4		-4.86	15.30	OK	OK
NO: 5		-4.69	15.40	OK	OK

	ITEM Output Voltage		ION+ Concentration	Impedance	Dielectric Strength
SEQ	/	(KV DC)	(X 10 ⁶ PCS/cm ³)		
NO: 1		4.88	15.05	OK	OK
NO: 2		4.72	15.80	OK	OK
NO: 3		4.75	15.90	OK	OK
NO: 4		4.86	15.30	OK	OK
NO: 5		4.79	15.40	OK	OK



VIII. Quick Start Guide

- 1. Turn on light switch to energize the fixture.
- 2. Tune Fan Speed
- 3. Hold remote to control the Wi-Fi Panel:
- 4. Turn on CH2 (Turn on UVC lamps)
- 5. Turn on CH3 (Turn on NPBI)
- 6. Turn on CH4 (Turn on FAN)
- 7. Turn on CH1 to enter SURFACE Mode (UV lamps rise)
- 8. Turn off CH1 to enter AIR Mode (UV lamps descend)





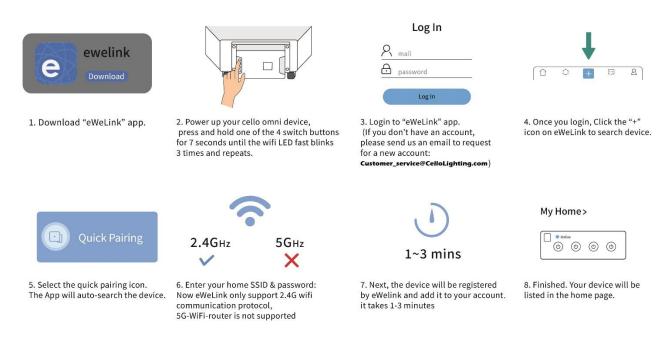
IX. Cello Cloud Services (CelloVira.com)

To enjoy the powerful Cello Cloud Services at CelloVira.com, please do the following:

- 1. Identify the APP ID on your Cello OMNI 4-in-1 Fixture.
- Email your APP ID to: Customer_Service@CelloLighting.com SUBJECT: APP ID = 100109ce70 (your own ID)
 - CONTENT: Model Name (e.g., Cello OMNI 4-in-1 Fixture) Contact Name Organization Name Address Phone Number



3. Once you received your user/password, follow instructions to connect Cello UV 3-in-1 to Internet through your existing Wi-Fi networks:



9. To manage your device, such as scheduling, timer, or view your usage report, please go to our website (http://cellovira.com/).



CelloVira Use your new CelloVira USER/PASS to log in at: CelloVira.com Login Once logged in, you will see the following home page: CelloVira Products Home Devices Orders Report Internet Connection Help User Profile User Manuals Hi, cellodemo Sign Out Success! You have 1 new orders. View Orders Welcome to CelloVira Search... Write a post... CelloVira Updated 2020/11/20 16:32:59 Project 1 Cello UVC Robot 🖓 Orders 2 Devices 2 Comments 0 Updated 2020/10/20 09:13:44 CelloVira

The top Menu includes the following:

Products:	Specifications sheets of Products
Devices:	Managing your Cello UV devices
<u>User Profile</u> :	Update your profile
User Manuals:	User manuals of Cello UV products.



X. Scheduling of Cello UV AIR 3-in-1 Fixture

Please visit CelloVira.com, log in the portal with your USER/PASS.

Then Click <DEVICES>

CelloVira Products Hom	e Devices Orders Report Internet Connect	ion Help User F	Profile User Manuals		Hi, cello	idemo Sign Out
	ve 2 devices.	4	Group ID: 20200627213845	Group Name: cello001	Device#: 1	Delete
1	+ Add Group Name		Group ID: 20201226204035	Group Name: 4in1 demo	Device#: 1	Delete
	+ Add Group Name					
🕅 Devicce	e position setting					

Click < Group Name>

Devices					C 🛨	Group ID#	20201226204035	
Operati	on Device	ID Device	Name			Group Name	4in1 demo	
ବ୍ର	1000da	554f MyPr	roduct00	Workin	ng Log	UV light tim	er	C
4						Delay	On Time	~
						Close Time		
-	Schedul	e (repeat)					Save	
Air Mode	Activate	Mon to Fri only	Date From	Date To	Act	ion	Time (hr:min)	
\blacksquare			12/23/2020	01/30/2021	() Air Mode	o uv	08:03 AM 0	
					🔿 Ion 🖉) Fan		
Surface Mode			12/15/2020	01/30/2021	(1) Air Mode	o uv	08:05 AM 0	0
					(U) Ion (C)			
						,		
			12/22/2020	01/30/2021	() Air Mode	o uv	08:07 AM 0	Θ
					() Ion) Fan		
			01/26/2021	01/26/2021	() Air Mode	y uv	08:09 AM 0	0

01/27/2021

Cello Lighting, Inc. Address: 2570 N. First Street, Second Floor, San Jose, CA 95131 TEL: +1-888-588-8849 Email: customer_service@CelloLighting.com



For instance, in this example:

												_
Mode	Activate	Mon to Fri only	Date From		Date To			Action	Time (hr:min			
<u>.</u>			12/22/2020	٥	01/06/2021	٥	🕑 Air Mode	O UV	01:58 PM	0	Ð	
arface Aode		۵.	12/23/2020	٦	01/07/2021	٦	🕑 Air Mode	O uv	01:04 PM	0	Đ	6

Cello UV 3-in-1 status at **01:04 PM** is: (Valid from 12/22/2020 to 01/06/2021)

CH2 is turned **ON**: UVC Lamps **ON**

CH3 is turned ON: ION ON

CH4 is turned ON: FAN ON

(ALL of UVC Air Disinfection, HEPA Filter and NPBI are working)

Cello UV 3-in-1 status at **01:58 PM** is: (Valid from 12/23/2020 to 01/07/2021)

CH2 is turned OFF: UVC Lamps OFF

CH3 is turned ON: ION ON

CH4 is turned ON: FAN ON

(Only HEPA Filter and NPBI are working. UVC is turned off to save energy.)



Appendix A: Interpolation of SARS-CoV-2 Test Report

(Source : Signify at NEIDL of Boston University)

The team applied a dose of 5mJ/cm2, resulting in a reduction of the SARS-CoV-2 virus of 99% in 6 seconds.

Based on the data, it was determined that a dose of 22mJ/cm2 will result in a reduction of 99.9999% in 25 seconds.

UVC Dosage	Disinfection Rate	Reduction	Comments
5 mJ/cm2	99%	2-log	quoted from Signify
10 mJ/cm2	99.9%	3-log	Cello UV product specs
15 mJ/cm2	99.99%	4-log	data Interpolation
20 mJ/cm2	99.999%	5-log	data interpolation
22mJ/cm2	99.9999%	6-log	quoted from Signify

For 14.67 mJ/ cm², Total Reduction of SARS-CoV-2 = 99.99%

