

ORIENTAL JOURNAL OF CHEMISTRY

An International Open Access, Peer Reviewed Research Journal

ISSN: 0970-020 X CODEN: OJCHEG 2019, Vol. 35, No.(5): Pg. 1539-1545

www.orientjchem.org

Cerium Oxide Nanoparticles as Catalyst for the Oxidation of Methanol

HOSSEIN BAYAHIA

Chemistry Department, Faculty of Science, Albaha University, Albaha, Kingdom of Saudi Arabia. *Corresponding author E-mail: hbayahia@bu.edu.sa

http://dx.doi.org/10.13005/ojc/350510

(Received: July 04, 2019; Accepted: September 03, 2019)

ABSTRACT

This study outlines the synthesis of cerium oxide nanoparticles, their characterization and their activity in the oxidation of methanol. A simple and easy co-precipitation method was used for the preparation of cerium oxide, without any added surfactants. The physicochemical properties of the sample were studied using scanning electron microscopy (SEM), energy-dispersive X-ray spectroscopy (EDX) and X-ray diffraction (XRD). The morphology and size of the catalyst was studied using SEM. EDX confirms the element content of the synthesized cerium oxide. The structure of CeO₂ was confirmed using XRD. Thus, the reported CeO₂ was an active catalyst for methanol oxidation to form formaldehyde at a temperature range of 523–753K in the gas phase. At 753K, the cerium oxide catalyst gave 53% formaldehyde selectivity, 57% methanol conversion and 31% formaldehyde yields.

Keywords: Cerium oxide, Nanoparticles, Catalyst, Oxidation of methanol, Formaldehyde.

INTRODUCTION

Different rare-earth oxides have different nanostructures and different applications and studies report that their chemical characterization arises from their 4f electrons¹⁻⁵. Compared with the other nanostructured lanthanide oxides, cerium oxide nanocrystals have been widely investigated as important functional materials^{6,7}.

The nanomaterials of cerium oxide have attracted much interest due to their wide-ranging applications⁸⁻¹⁵. Cerium oxide has a wide range of

applications, such as decolonizing glasses, infra-red filters, energy storage and the electrical, electronic and battery industries. It is also used as a catalyst and for adsorption in many chemical reactions, and has different and useful promising applications in many biomedical fields¹⁶⁻¹⁹.

Various methods – such as hydrothermal synthesis, spray pyrolysis, surfactant-templated synthesis, solid-state reactions, mechanochemical reactions, sonochemical synthesis, microwave irradiation, ball milling, combustion synthesis – have been suggested for the synthesis of diverse CeO_{o} -based nanomaterials²⁰⁻²⁴.

This is an 💍 Open Access article licensed under a Creative Commons license: Attribution 4.0 International (CC- BY). Published by Oriental Scientific Publishing Company © 2018



The oxidation of methanol to formaldehyde is significant: formaldehyde is an important product because of its industrial applications and its role in producing other useful chemicals such as urea-phenolic acetal. The amount of formaldehyde produced worldwide by oxidation of methanol is around 4-5 x 107 tons per year. Different types of catalysts have been used and tested in the oxidation of methanol to produce formaldehyde and other products, such as hydrogen and carbon dioxides²⁵. The effectiveness of the alcohol selective oxidation reaction in aqueous hydrogen peroxide has been investigated using Rh-bis (benzidazole) Pyridinedicarboxylate complex as the catalyst, using different solvents, temperatures and quantities of catalyst. Polar solvents, such as acetonitrile and ethanol, gave better yields of corresponding carbonyl compounds compared to less polar solvents, such as toluene and ethyl acetate. However, solvent-free system gave the best product yields; for example, the benzaldehyde yield was 96% with the solventfree method, compared to 74% using acetonitrile solvent. The mole ratio of alcohols to H₂O₂, as well as the temperature and quantity of catalyst, affect this reaction. Increasing the reaction temperature and amount of catalyst led to increased product yields²⁶. Using a thiophene-based covalent triazine framework as free toxic metals in the selective oxidation of benzyl alcohols under visible light in the presence of oxygen and at room temperature gave 100% benzaldehydes yields²⁷.

V2O5-MOO3 with different V/Mo ratios and its supported catalysts were tested for producing of formaldehyde by oxidation of methanol at low temperature. In this work, both V and Mo played a role in the reaction: MoO, enhanced Bronsted acid sites on the surface of catalysts and V enhanced the oxygen capacity in the reaction. This process gave good oxidation of methanol reaction selectivity, which was 92% at low reaction temperature (120°C), and the catalysts were active in the reaction²⁸. The oxidation of methanol was carried out with Ag (110) and Cu (110) catalysts at 250-340K to produce formaldehyde. The results showed that at constant rate, Ag had a higher surface, but Cu showed stronger catalytic absorbate as it has a different surface adsorption of oxygen and methanol²⁹. Supported Ag-nanoparticle catalysts have been tested and reported in the oxidation of methanol to form formaldehyde using different Ag loadings at higher temperatures of 560-650°C. The results showed that, at 650°C, the yield of formaldehyde was increased to around $85\%^{30}$. Ferric tungstate and ferric molybdate have been tested in the oxidation of methanol under the same conditions. It was found that ferric molybdate produced mainly formaldehyde, while ferric tungstate produced dimethyl ether³¹. This catalyst was selective and both phases of MoO₃ and Fe₂O₃ are important: MoO₃ for selective formaldehyde and Fe₂O₃ for methanol conversion³².

Recently, aldehydes, ketones and carboxylic acids were produced by oxidation of alcohols using hydroxyl ammonium as a catalyst, in conjunction with sodium hypochlorite-5-haydates as the terminal oxidant and acetonitrile with water as the solvent. The reaction completed within half an hour to two hours with good yields of products³³. To improve the oxidation of alcohols, direct oxidation of alcohols with hydrogen was electrochemically tested in the continuous flow reactor without any additives. The results showed a very high yield of corresponding carbonyl compounds. Different currents have been trialed in the reaction, ranging from 10-800 mA. At 800 mA, using carbon cloths and nickel plates, the benzaldehyde yield was 99% for 25-min reaction times³⁴. Electrocatalytic oxidation of C1-C3 and polybasic alcohols was investigated using different electrodes such as Pt, Pd, and Au, and using acidic, natural and alkaline media. It has been found that the best selectivity of formaldehyde by oxidation of methanol took place with Pt, but for alcohols with higher amounts of carbon C2-C3, Pd was the active electrode, while Au was active for oxidation reactions of polybasic alcohols in the alkaline medium³⁵.

In our work, we synthesized cerium oxide nanomaterials using the simple and easy co-precipitation method, characterized it using scanning electron microscopy (SEM), energydispersive X-ray spectroscopy (EDX) and X-ray diffraction (XRD) methods, and tested it for the oxidation of methanol to form formaldehyde at range of temperatures. To our knowledge, the oxidation of methanol to form formaldehyde with a cerium oxide catalyst has never been investigated.

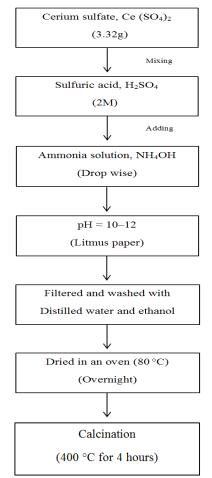
MATERIALS AND METHODS

Chemicals and materials

Cerium sulfate (Sigma-Aldrich, ≥99.99%), sulfuric acid (PanReac, 95–98%), extra pure ammonia solution (Loba Chemie), and distilled water were used in this work, without any additional purification processes.

Cerium oxide nanoparticle synthesis

For the synthesis of cerium oxide nanoparticles, a co-precipitation method was used. First, 3.32 g of cerium sulfate was dissolved in 2M of sulfuric acid. That mixture was diluted to 50 mL with distilled water. The solution was continuously stirred using a magnetic stirrer until the cerium sulfate was completely dissolved and a clear solution was achieved. After the dissolution of the cerium sulfate, ammonia solution (extra pure, 30%) was added dropwise with constant stirring, until the solution pH reached 10-12. The resulting solution was stirred for an aging time of 1 h and washed four times: three times with distilled water and the fourth time with ethanol, to remove the byproducts and some impurities. After that, the product was dried in an oven at 80°C overnight. Finally, the sample was calcined at 400°C for 4 h to obtain cerium oxide. The following schematic diagram shows the synthesis steps of cerium oxide.



Schematic diagram for the synthesis of CeO₂ nanoparticles

Catalyst testing

The catalytic reaction of methanol oxidation was carried out in a stainless steel reactor located in the center of a furnace, fed from the top using oxygen mixed with nitrogen (O_2 and N_2 at a ratio of 80% to 20% with a flow rate of 20 mL/min). The molar ratio of O2/methanol was 0.52, using a range of temperature 523–753K for 5 hours' time on stream (TOS). The products were analyzed using gas chromatography (Varian 3800 with a capillary column and flame ionization detector).

RESULTS AND DISCUSSION

Catalyst characterization

The structure of the synthesized cerium oxide was studied using XRD³². The patterns of synthesized cerium oxide nanoparticles confirmed the structure of CeO₂ as shown in Fig. 1. Positions of all peaks in the XRD pattern of cerium oxide matched data for the standard CeO₂ crystal structure in JCPDS card No. 81-0792, and they also showed the same results as reported by Z. L. Zhang *et al.*,³⁶ No noticeable peaks were detected indicating the formation of single-phase CeO₂ with a cubic structure (Figure 1).

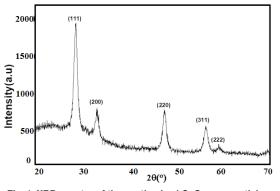


Fig. 1. XRD spectra of the synthesized CeO_2 nanoparticles

Figure 2 shows the surface and morphology of the cerium oxide obtained using SEM and the shape of cerium oxide was confirmed^{32,36}. The cerium oxide particles were confirmed as nanoparticles, as shown in Fig. 2. EDX shows the composition of cerium oxide elements that were prepared and used in this work: Fig. 3 shows high intensified peaks for cerium and oxygen in the EDX spectrum (similar results have been previously reported³⁷), and a small peak related to sulfur, which came from the sulfuric acid used for dissolving the cerium sulfate during the catalyst synthesis.




Fig. 2. SEM of cerium oxide nanoparticles

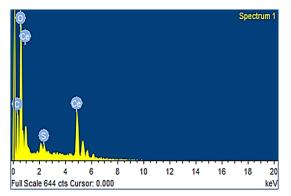


Fig. 3. EDX of cerium oxide nanoparticles

Cerium oxide and oxidation of methanol

In this work, the cerium oxide catalyst was tested in methanol oxidation in the gas phase using 0.5 g of catalysts, in the presence of oxygen. The products were analyzed, and the results showed that the catalysts were active at different temperatures in the range of 523–753K for 5 hours' TOS. It was noted that the conversion of methanol increased when the reaction temperature was raised. The highest conversion of methanol was at the highest temperature applied in this study, which was 753K. Fig. 4 shows that, at 523K, the conversion of methanol over cerium oxide was 25%, and it increased to 57% at 753K.

Formaldehyde selectivity is shown in Fig. 5. The selectivity decreased with increasing temperature. At 523K, formaldehyde selectivity was 77%. However, it decreased when the temperature was increased from 523K to 753K with 5 h' TOS, gradually dropping to 53% at 753K.

Figure 6 shows the formaldehyde yields. It can be seen that the highest formaldehyde yield was at 753K, which was 31% (conversion of methanol was 57% and selectivity of formaldehyde was 53%).

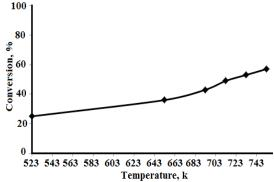


Fig. 4. Conversion of methanol over 0.5 g of cerium oxide, 5 h' TOS, 20 mL/min of O, and N, mixture

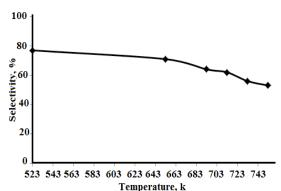
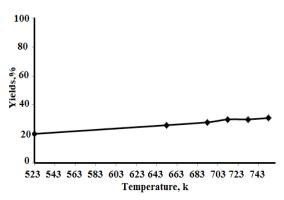
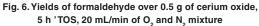


Fig. 5. Selectivity of formaldehyde over 0.5 g of cerium oxide, 5 h 'TOS, 20 mL/min of O₂ and N₂ mixture





2.0 wt% of Ag/TiO₂ gave 60% methanol conversion at 69% formaldehyde selectivity at 673K, but the catalyst showed higher conversion and selectivity by increasing the load of Ag/TiO₂ from 2.0 to 12.0 wt% using the same reaction conditions²⁵. These results are similar to the activity of CeO₂ nanoparticle catalysts for methanol oxidation to form formaldehyde in this study.

Green protocol of the selective oxidation of various alcohols in the system of quinaldinium chromate, periodic acid (H_5IO_6), and solvent-free has been previously investigated. The oxidation of benzyl alcohol gave a 96% benzaldehyde yield in a 0.5-h reaction time at room temperature³⁸. This good product yield result, in comparison to the results in the present study, might be due to only bulk cerium oxide being used in the gas phase, without any supported catalyts.

Electrical oxidation of benzyl alcohol using carbon cloths and nickel plate at 800 mA and 0.05 mL/s flow rate gave a benzaldehyde yield of 67%. The yield of aldehyde was increased to 99% by increasing the flow rate to 0.1 mL/s and the current to 1000 mA³⁴. Oxidation of a range of alcohols over a (NH₄)5[IMo₆O₂₄] catalyst was investigated using acetonitrile and water as a solvent and a 10% NaCl and oxygen balloon at 70°C for a 12-h reaction time. The yield of benzaldehyde (as one example of the products) was 96%, but when the additives changed, the products yields also changed, so the additives can be used to control the product yields³⁹. CONCLUSION

In summary, a simple and easy co-precipitation method has been developed for the synthesis of CeO_2 nanomaterials using ammonia as the precipitating agent. The cerium oxide nanoparticle catalyst was characterized using techniques such as XRD, SEM and EDX. The catalyst was active in the oxidation of methanol and it gave 53% formaldehyde selectivity at 57% methanol conversion at 753K.

ACKNOWLEDGEMENT

I would like to thank the Center of Nanotechnology at King Abdulaziz University, Saudi Arabia for helping with the characterization of cerium oxide. Albaha University is gratefully acknowledged.

Conflicts of interest

The author declares that there are no conflicts of interest in this article.

REFERENCES

- Wu, G. S.; Zhang, L. D.; Cheng, B. C.; Xie, T.; Yuan, X. Y. Synthesis of Eu₂O₃ Nanotube Arrays through a Facile Sol–Gel Template Approach., *J. Am. Chem. Soc.*, **2004**, *126*, 5976-5977.
- 2. Can, X.; Xianogang Q. P.; Cerium oxide nanoparticles: a markably versatile rare earth nanomaterials for biological applications, *NPG Asia. Mater.*, **2014**, *6*, 1-16.
- Atul D.; William S.; Cerium Oxide Nanoparticles: A Brief Review of Their Synthesis Methods and Biomedical Applications, Antioxidants., 2018, 7(97), 1-13.
- Yu, M.; Lin, J.; Fu, J.; Zhang, H. J.; Han, Y. C., Sol–gel synthesis and photoluminescent properties of LaPO₄: A (A = Eu³⁺, Ce³⁺, Tb³⁺) nanocrystalline thin films, *J. Mater. Chem.*, **2003**, *13*, 1413–1419
- Preeti S.; Abdullah M. M.; Saiqa I., Role of Nanomaterials and their Applications as Photo-catalyst and Senors: A Review, *Nano Res. & Appl.*, **2016**, *2*, 1-10.
- 6. Yu, T.; Joo, J.; Park, Y. I.; Hyeon, T., Large-Scale Nonhydrolytic Sol-Gel Synthesis

of Uniform-Sized Ceria Nanocrystals with Spherical, Wire, and Tadpole Shapes, *Angew. Chem.*, **2005**, *117*, 7577–7580.

- Wang, Z. L.; Feng, X. D. J., Polyhedral shapes of CeO₂ nanoparticle, *Phys. Chem. B.*, **2003**, *107*, 13563-13566.
- Mamontov, E.; Egami, T.; Brezny, R.; Koranne, M. Tyagi, S., Lattice Defects and Oxygen Storage Capacity of Nanocrystalline Ceria and Ceria-Zirconia, *J. Phys. Chem. B.*, 2000, 104, 11110-11116.
- Tsunekawa, S.; Fukuda, T.; Kasuya, A., Blue shift in ultraviolet absorption spectra of monodisperse CeO₂-x nanoparticles, *J. Appl. Phys.*, **2000**, *87*, 1318–1321.
- Hsu, W. P.; Ronnquist, L.; Matijevic´, E., Preparation and properties of monodispersed colloidal particles of lanthanide compounds Cerium(IV), *Langmuir.*, **1988**, *4*, 31-37.
- Masui, T.; Fujiwara, K.; Machida, K.; Adachi, G.; Sakata, T.; Mori,H. Characterization of Cerium(IV) Oxide Ultrafine Particles Prepared Using Reversed Micelles, *Chem. Mater.*, **1997**, *9*, 2197-2204.

- Vimal K. P.; Mani, P. R.; Biju, C. J.; Unnikrishnan N. V.; Ittyachen, M. A., Structural studies and luminescence properties of CeO₂:Eu³⁺ nanophosphors synthesized by oxalate precursor method, *Appl. Nanosci.*, **2015**, *5*, 837–846
- Li, F.; Yu, X. H.; Pan, H. J.; Wang, M. L.; Xin, X. Q., Syntheses of MO₂ (M=Si, Ce, Sn) nanoparticles by solid-state reactions at ambient temperature, *Solid State Sci.*, **2000**, *2*, 767-772.
- Li, Y. X.; Zhou, X. Z.; Wang, Y.; You, X. Z., preparation of nanosize CeO₂ by mechanochemical reaction of cerium carbonate with sodium hydroxide, *Mater. Lett.*, 2003, *58*, 245-249.
- Farahmandjou, M.; Zarinkamar, M.; Firoozabadi, T. B., Synthesis of Cerium Oxide (CeO₂) nanoparticles using simple CO-precipitation method, *Rev. Mex. Fis.*, **2016**, *62*, 496–499.
- Xiutong, F.; Hongxing, S., Synthesis of cerium oxide nanoparticles loaded on chitosan for enhanced auto-catalytic regenerative ability and biocompatibility for the spinal cord injury repair, *J. Photochem. Photobiol. B, Biol.*, **2019**, *191*, 83-87.
- Rajeshkumar, S.; Poonam, N.; Synthesis and biomedical applications of Cerium oxide nanoparticles – A Review, *Biotechnol. Rep.* (Amst)., 2018, *17*, 1–5.
- Jessica T. D.; Yuji A. Environmental Geochemistry of Cerium: Applications and Toxicology of Cerium Oxide Nanoparticles, *Int. J. Environ. Res. Public Health.*, 2015, 12, 1253-1278.
- Xia, B.; Lenggoro, I. W.; Okuyama, K., Synthesis of CeO₂ nanoparticles by saltassisted ultrasonic aerosol decomposition, *J. Mater. Chem.*, 2001, *11*(12), 2925–2927.
- Hirano, M.; Kato, E., Hydrothermal Synthesis of Nanocrystalline Cerium(IV) Oxide Powders, *J. Am. Ceram. Soc.*, **1996**, *79*, 777–780.
- 21. Gesser, H. D.; Goswami, P. C., Aerogels and related porous materials, *Chem. Rev.*, **1989**, *89*, 765–788.
- 22. Li, Gao-Ren; Qu, Dun-Lin; Arurault, L.; Tong,

YeX.; Hierarchically Porous Gd³⁺-Doped CeO₂ Nanostructures for the Remarkable Enhancement of Optical and Magnetic Properties, *J. Physi. Chem. C.*, **2009**, *113*, 1235-1241.

- Yadav, T.; Srivastava, O., Synthesis of nanocrystalline cerium oxide by high energy ball milling. *Ceram. Int.*, **2012**, *38*, 5783–5789.
- Wang, Y.; Mori, T.; Li, J.G.; Ikegami, T., Lowtemperature synthesis of praseodymiumdoped ceria nanopowders. *J. Am. Ceram. Soc.*, 2002, *85*, 3105–3107.
- Maldonado, C, Fierro, J. G.; Birke, G; Martinez, E.; Reyes, P., Conversion of methanol to formaldehyde on TiO₂ supported Ag nanoparticles, *J. Chil. Chem. Soc.*, **2010**, *55*, 506-510.
- Zhou, X. T.; Ji, H-B.; Liu, Sh-Gu. Solventfree selective oxidation of primary and secondary alcohols catalyzed by rutheniumbis(benzimidazole)prydidnecarboxylate complex using hydrogen peroxide as an oxidant, *Tetrahedron Lett.*, **2013**, *54*, 3882-3885.
- Huang, W.; Ma, B. C.; Lu, H.; Li, R.; Wang, L.; Landfester, K.; Zhang, K. A. I. Visible-Light-Promoted Selective Oxidation of Alcohols Using a Covalent Triazine Framework, ACS Catal., 2017, 7, 5438–5442.
- Yali M. T.; Wang S. Chen Y.; Zhao X. M., Selective Oxidation of Methanol to Dimethoxymethane on V₂O₅-MoO₃/γ-Al₂O₃ Catalysts, *Appl. Catal. B: Environ.*, 2014, DOI:http://dx.doi.org/doi:10.1016/j.apcatb., 2014, 05, 008
- Wachs, i. E.; Robert J. M., The oxidation of methanol on a silver (110) catalyst, *Surf. Sci.*, **1978**, *76*, 531-558.
- Tom W.; Richard A.; J. O.; Anthony G. W., Catalytic Gas Phase Oxidation of Methanol to Formaldehyde, *J. Am. Chem. Soc.*, 2003, 125, 3384-3396.
- Catherine, B.; Michael, B.; Peter P. W., Catalysts for the Selective Oxidation of Methanol, *Catal.*, **2016**, *6*, 1-27.
- Cheliah, M; Rayappan, J. B. B.; Krishnan, U. M., Synthesis and cauterization of Cerium Oxide Nanoparticles by Hydroxide Mediated Approach, *J. Appl. Sci.*, **2012**, *12*(16), 1734-1737.

- Miller, S.; Bisset, K.; Leadbeater, N.; Eddy, N. Catalytic Oxidation of Alcohols Using a 2,2,6,6 Tetramethylpiperidine-N-hydroxyammonium Cation, *Eur. J. Org. Chem.*, **2019**, *10*, 1002/ ejoc. 201801718.
- Wang, D.; Wang, P.; Wang, S.; Chen, Y.; Zhang, H.; Lei, A. Direct electrochemical oxidation of alcohols with hydrogen evolution in continuous-flow reactor, *Nat. Commun.*, 2019, *10*, 1-8.
- Wang, B.; Tao, L.; Cheng, Y.; Yang, F.; Jin, Y.; Zhou, C.; Yu, H.; Yang, Y. Electrocatalytic Oxidation of Small Molecule Alcohols over Pt, Pd, and Au Catalysts: The Effect of Alcohol's Hydrogen Bond Donation Ability and Molecular Structure Properties, *Catal.*, **2019**, *9*(387), 1-18.
- Zhang, J.; Ju. X.; Wu. Z., Y.; Liu, T.; Hu, T. D.; Xie, Y. N.;. Zhang, Z. L., Structural Characteristics of Cerium Oxide Nanocrystals Prepared by the Microemulsion Method, *Chem. Mater.*, **2001**, *13*, 4192-4197.
- Sangsefidi, F. S; Nejati, M; Verdi, j.; Niasari, M. S. *J. Clean. Produ.*, **2017**, *156*, 741-749.
- Canbulat Özdemir M. Quinaldinium Chlorochromate(VI), (QnCC) Catalyzed Oxidation of Alcohols with Periodic Acid Under Solvent-Free Conditions and Microwave Irradiation, J. Turkish Chem., 2018, 5(2):, 679-690.
- Zhang, M.; Zhai, Y.; Ru, S.; Zang, D.; Han, S.; Yu, H.; Wei, Y. Highly practical and effcient preparation of aldehydes and ketones from aerobic oxidation of alcohols with an inorganic-ligand supported iodine catalyst, *Chem. Commun.*, **2018**, *54*, 10164-10167.