# Chapter 6 Wireless and Mobile Networks

#### A note on the use of these ppt slides:


We're making these slides freely available to all (faculty, students, readers). They're in PowerPoint form so you can add, modify, and delete slides (including this one) and slide content to suit your needs. They obviously represent a *lot* of work on our part. In return for use, we only ask the following:

If you use these slides (e.g., in a class) in substantially unaltered form, that you mention their source (after all, we'd like people to use our book!)

If you post any slides in substantially unaltered form on a www site, that you note that they are adapted from (or perhaps identical to) our slides, and note our copyright of this material.

Thanks and enjoy! JFK/KWR

All material copyright 1996-2004 J.F Kurose and K.W. Ross, All Rights Reserved



Computer Networking: A Top Down Approach Featuring the Internet,

3<sup>rd</sup> edition. Jim Kurose, Keith Ross Addison-Wesley, July 2004.

## Chapter 6: Wireless and Mobile Networks

## **Background:**

- # wireless (mobile) phone subscribers now exceeds # wired phone subscribers!
- computer nets: laptops, palmtops, PDAs,
   Internet-enabled phone promise anytime
   untethered Internet access
- two important (but different) challenges
  - o communication over wireless link
  - handling mobile user who changes point of attachment to network

# Chapter 6 outline

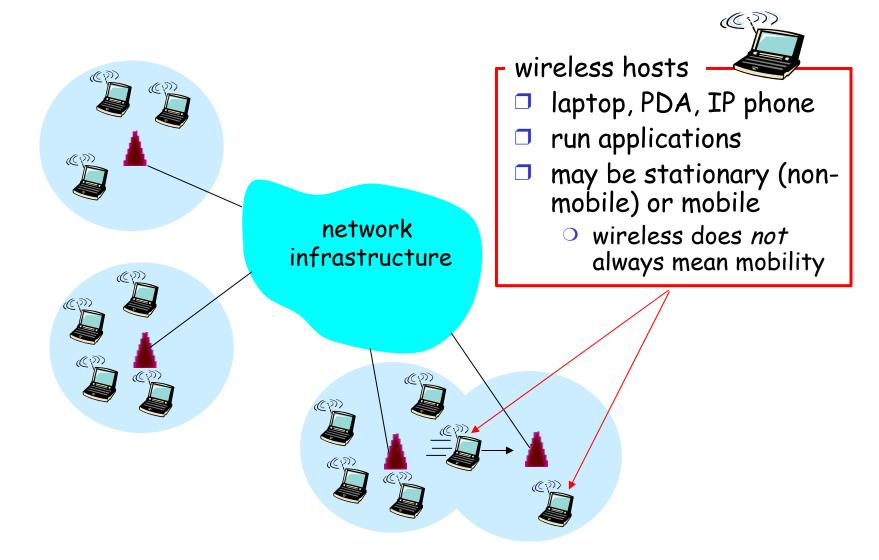
#### 6.1 Introduction

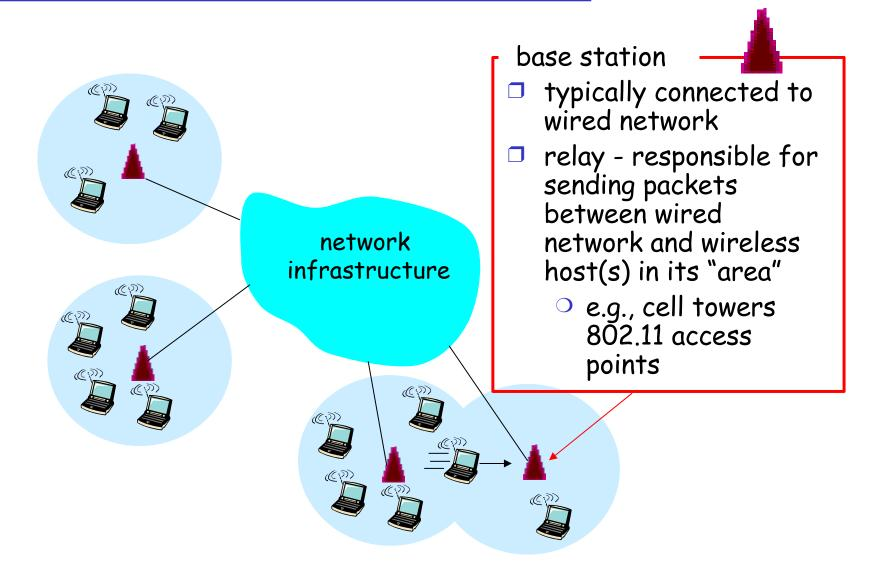
#### Wireless

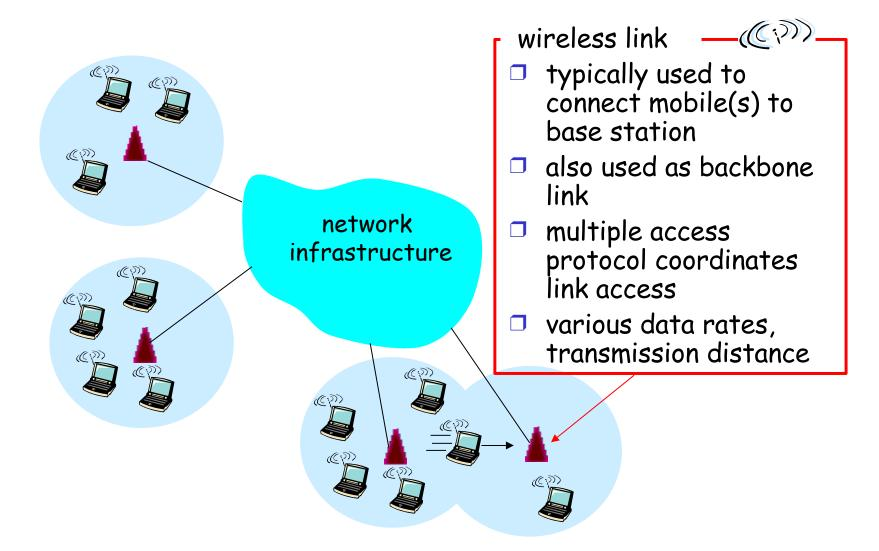
- 6.2 Wireless links, characteristics
  - O CDMA
- 6.3 IEEE 802.11wireless LANs ("wi-fi")
- 6.4 Cellular Internet Access
  - architecture
  - standards (e.g., GSM)

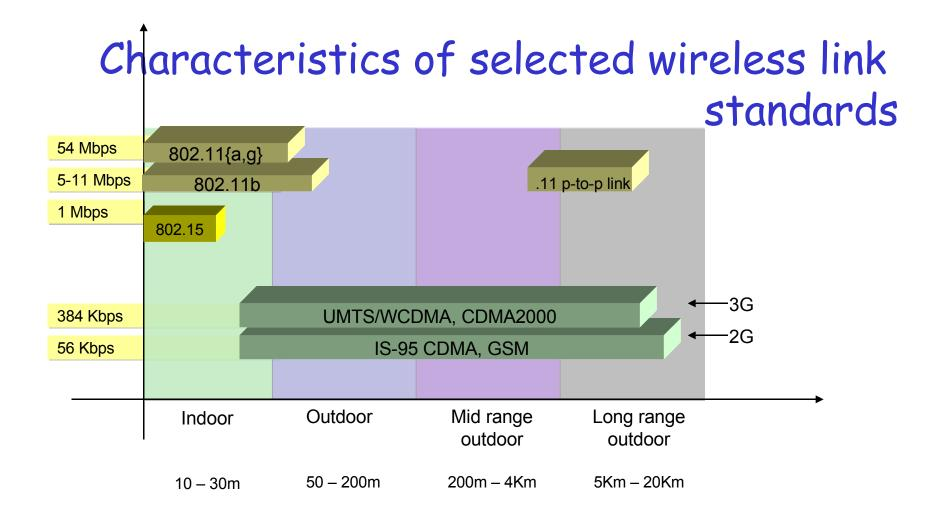
#### Mobility

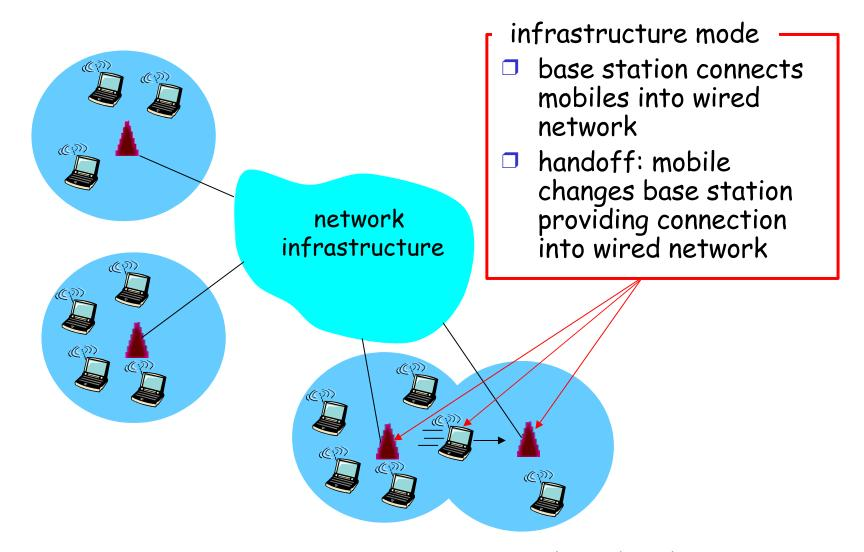
- 6.5 Principles:
   addressing and routing
   to mobile users
- □ 6.6 Mobile IP
- 6.7 Handling mobility in cellular networks
- 6.8 Mobility and higherlayer protocols
- 6.9 Summary

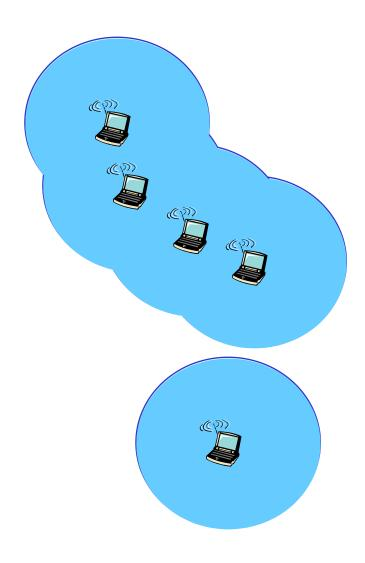












#### Ad hoc mode

- no base stations
- nodes can only transmit to other nodes within link coverage
- nodes organize themselves into a network: route among themselves

## Wireless Link Characteristics

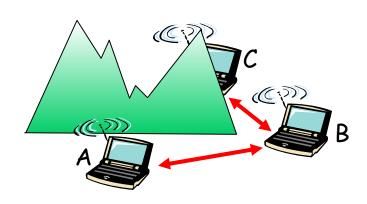
Differences from wired link ....

- decreased signal strength: radio signal attenuates as it propagates through matter (path loss)
- interference from other sources: standardized wireless network frequencies (e.g., 2.4 GHz) shared by other devices (e.g., phone); devices (motors) interfere as well
- multipath propagation: radio signal reflects off objects ground, arriving ad destination at slightly different times

.... make communication across (even a point to point) wireless link much more "difficult"

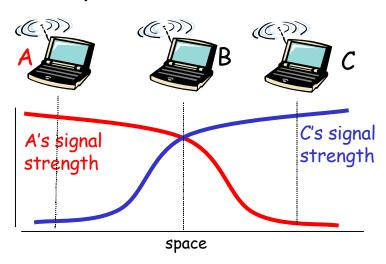
## Wireless network characteristics

Multiple wireless senders and receivers create additional problems (beyond multiple access):



#### Hidden terminal problem

- B, A hear each other
- B, C hear each other
- A, C can not hear each other means A, C unaware of their interference at B



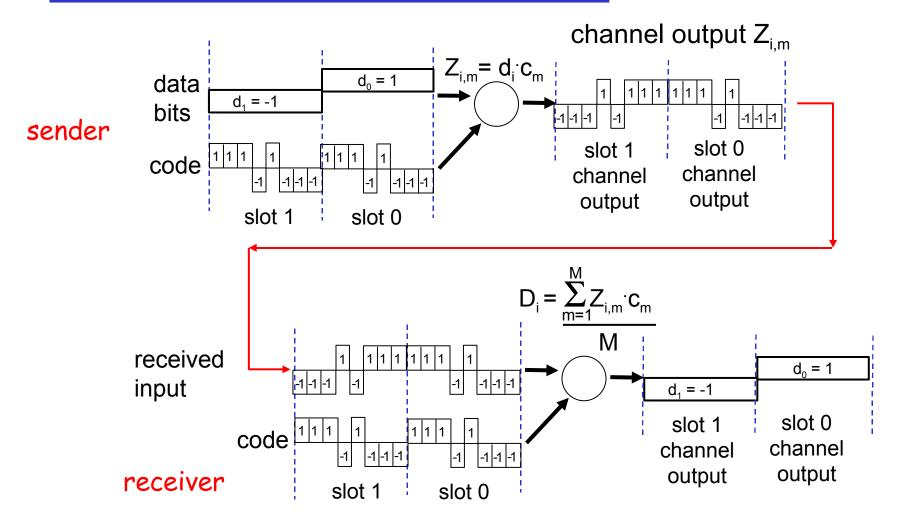
### Signal fading:

- B, A hear each other
- □ B, C hear each other
- A, C can not hear each other interferring at B

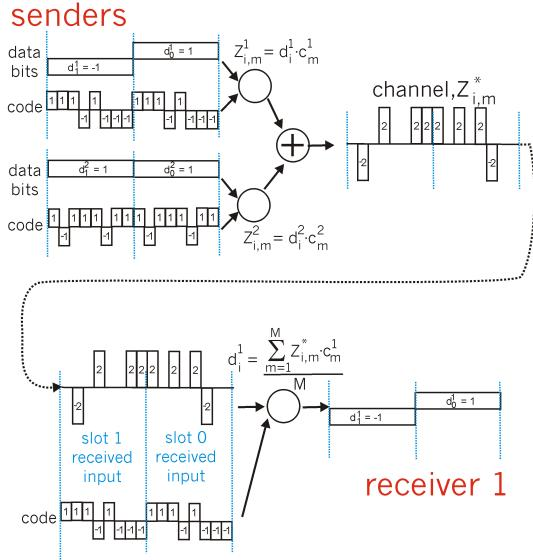
## Code Division Multiple Access (CDMA)

- used in several wireless broadcast channels (cellular, satellite, etc) standards
- unique "code" assigned to each user; i.e., code set partitioning
- □ all users share same frequency, but each user has own "chipping" sequence (i.e., code) to encode data
- encoded signal = (original data) X (chipping sequence)
- decoding: inner-product of encoded signal and chipping sequence
- allows multiple users to "coexist" and transmit simultaneously with minimal interference (if codes are "orthogonal")

## CDMA Encode/Decode



## CDMA: two-sender interference



# Chapter 6 outline

#### 6.1 Introduction

#### Wireless

- 6.2 Wireless links, characteristics
  - O CDMA
- 6.3 IEEE 802.11 wireless LANs ("wi-fi")
- 6.4 Cellular Internet Access
  - architecture
  - standards (e.g., GSM)

#### Mobility

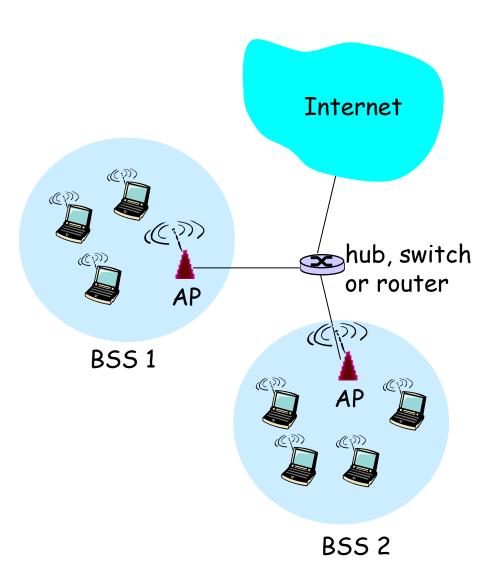
- □ 6.5 Principles: addressing and routing to mobile users
- □ 6.6 Mobile IP
- 6.7 Handling mobility in cellular networks
- 6.8 Mobility and higherlayer protocols
- 6.9 Summary

## IEEE 802.11 Wireless LAN

- □ 802.11b
  - 2.4-5 GHz unlicensed radio spectrum
  - o up to 11 Mbps
  - direct sequence spread spectrum (DSSS) in physical layer
    - all hosts use same chipping code
  - widely deployed, using base stations

- □ 802.11a
  - 5-6 GHz range
  - o up to 54 Mbps
- □ 802.11*g* 
  - 2.4-5 GHz range
  - o up to 54 Mbps
- All use CSMA/CA for multiple access
- All have base-station and ad-hoc network versions

## 802.11 LAN architecture



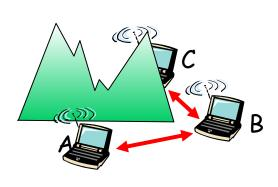
- wireless host communicates with base station
  - base station = access point (AP)
- Basic Service Set (BSS)
   (aka "cell") in infrastructure
   mode contains:
  - wireless hosts
  - access point (AP): base station
  - o ad hoc mode: hosts only

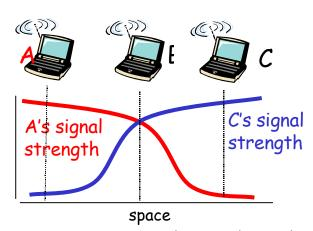
## 802.11: Channels, association

- □ 802.11b: 2.4GHz-2.485GHz spectrum divided into 11 channels at different frequencies
  - AP admin chooses frequency for AP
  - o interference possible: channel can be same as that chosen by neighboring AP!
- host: must associate with an AP
  - o scans channels, listening for beacon frames containing AP's name (SSID) and MAC address
  - selects AP to associate with
  - may perform authentication [Chapter 8]
  - o will typically run DHCP to get IP address in AP's subnet

# IEEE 802.11: multiple access

- avoid collisions: 2+ nodes transmitting at same time
- □ 802.11: CSMA sense before transmitting
  - don't collide with ongoing transmission by other node
- 802.11: no collision detection!
  - difficult to receive (sense collisions) when transmitting due to weak received signals (fading)
  - o can't sense all collisions in any case: hidden terminal, fading
  - ogoal: avoid collisions: CSMA/C(ollision)A(voidance)





## IEEE 802.11 MAC Protocol: CSMA/CA

#### 802.11 sender

1 if sense channel idle for DIFS then transmit entire frame (no CD)

2 if sense channel busy then

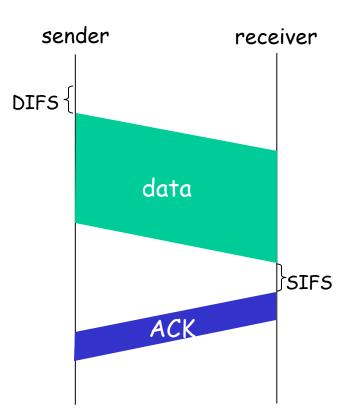
start random backoff time timer counts down while channel idle transmit when timer expires if no ACK, increase random backoff

no ACK, increase random backoff interval, repeat 2

#### 802.11 receiver

- if frame received OK

return ACK after SIFS (ACK needed due to hidden terminal problem)

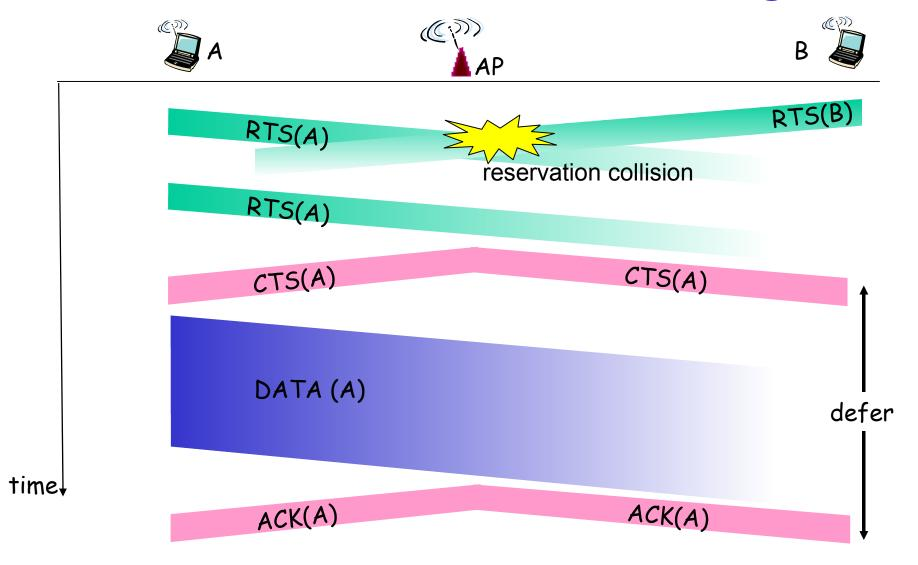


# Avoiding collisions (more)

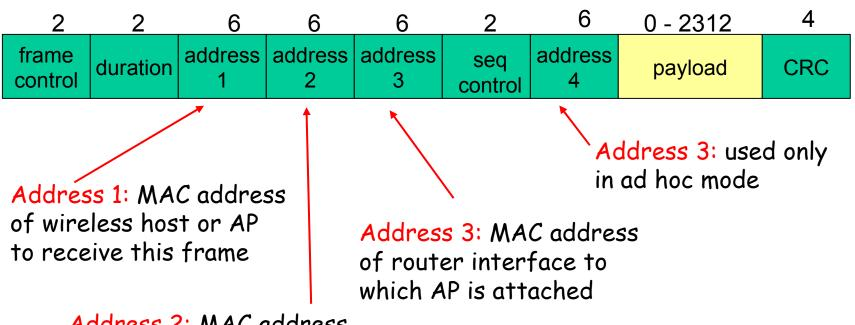
- idea: allow sender to "reserve" channel rather than random access of data frames: avoid collisions of long data frames
- sender first transmits small request-to-send (RTS) packets to BS using CSMA
  - RTSs may still collide with each other (but they're short)
- BS broadcasts clear-to-send CTS in response to RTS
- RTS heard by all nodes
  - sender transmits data frame
  - other stations defer transmissions

Avoid data frame collisions completely using small reservation packets!

## Collision Avoidance: RTS-CTS exchange

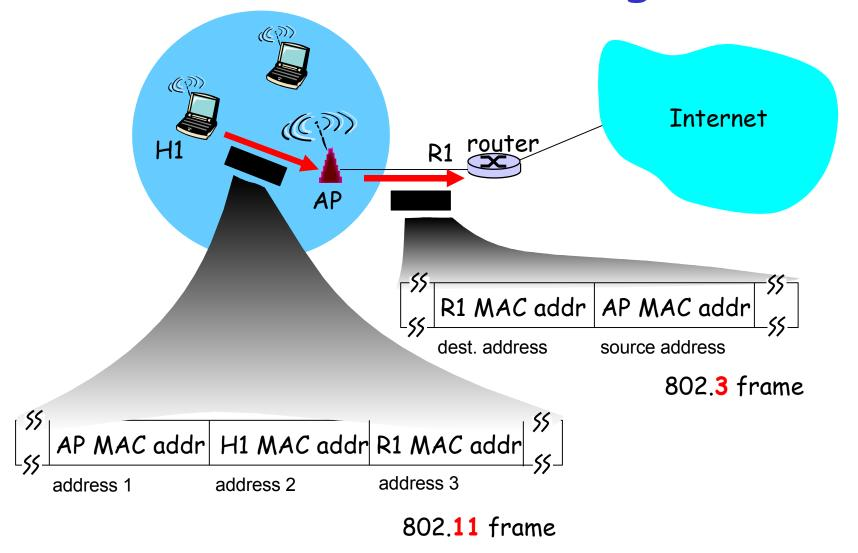


# 802.11 frame: addressing

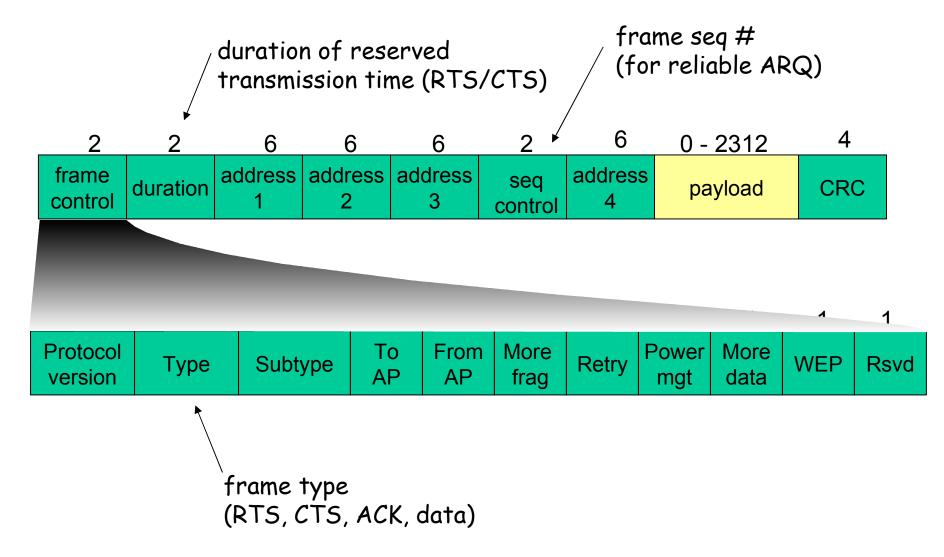


Address 2: MAC address of wireless host or AP transmitting this frame

# 802.11 frame: addressing

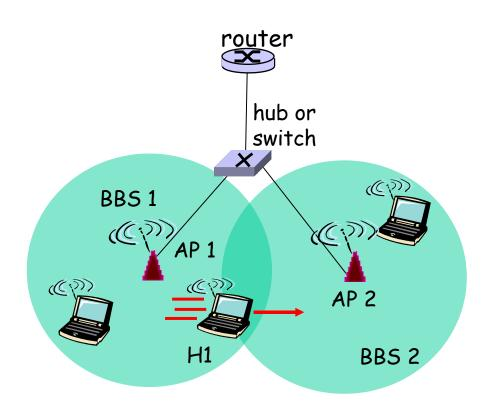


## 802.11 frame: more



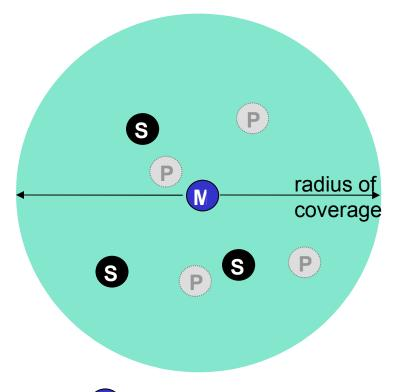
# 802.11: mobility within same subnet

- H1 remains in same IP subnet: IP address can remain same
- □ switch: which AP is associated with H1?
  - self-learning (Ch. 5): switch will see frame from H1 and "remember" which switch port can be used to reach H1



## 802.15: personal area network

- □ less than 10 m diameter
- replacement for cables (mouse, keyboard, headphones)
- □ ad hoc: no infrastructure
- master/slaves:
  - slaves request permission to send (to master)
  - master grants requests
- 802.15: evolved from Bluetooth specification
  - 2.4-2.5 GHz radio band
  - o up to 721 kbps



- Master device
- S Slave device
- P Parked device (inactive)

# Chapter 6 outline

#### 6.1 Introduction

#### Wireless

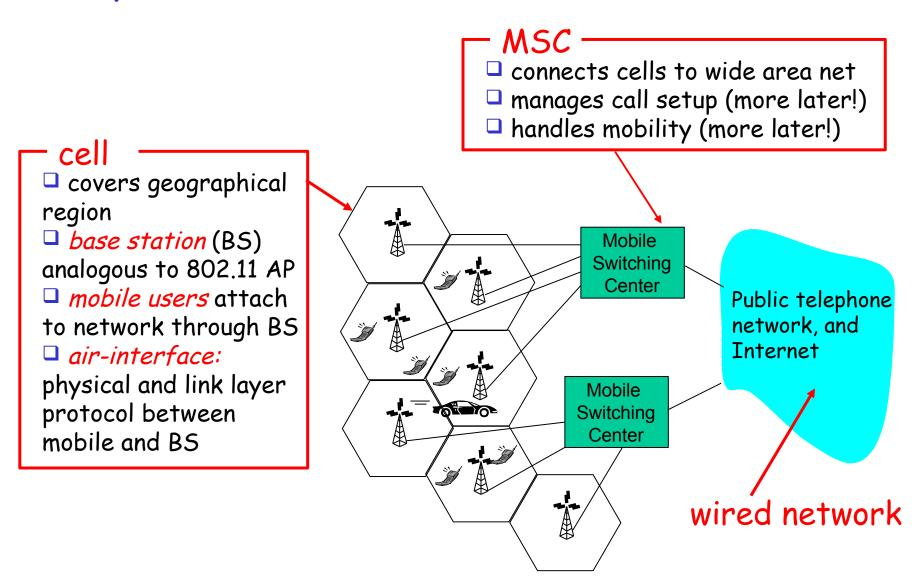
- 6.2 Wireless links, characteristics
  - O CDMA
- 6.3 IEEE 802.11wireless LANs ("wi-fi")
- 6.4 Cellular Internet Access
  - o architecture
  - standards (e.g., GSM)

#### Mobility

- 6.5 Principles:
   addressing and routing
   to mobile users
- □ 6.6 Mobile IP
- 6.7 Handling mobility in cellular networks
- 6.8 Mobility and higherlayer protocols

#### 6.9 Summary

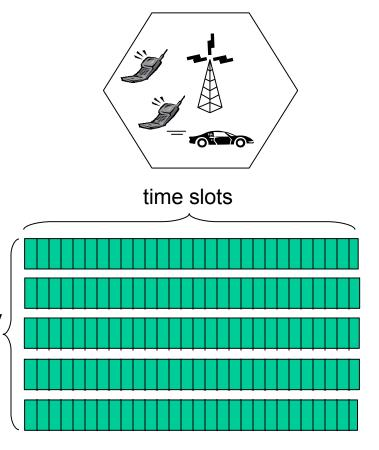
## Components of cellular network architecture



# Cellular networks: the first hop

bands

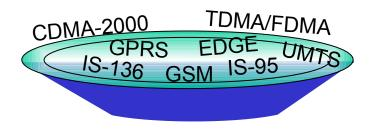
- Two techniques for sharing mobile-to-BS radio spectrum
- combined FDMA/TDMA: divide spectrum in frequency channels, divide each channel into time slots
  frequency
- CDMA: code division multiple access



# Cellular standards: brief survey

## 26 systems: voice channels

- IS-136 TDMA: combined FDMA/TDMA (north america)
- □ GSM (global system for mobile communications): combined FDMA/TDMA
  - most widely deployed
- □ IS-95 CDMA: code division multiple access



Don't drown in a bowl of alphabet soup: use this oor reference only

# Cellular standards: brief survey

- 2.5 G systems: voice and data channels
- for those who can't wait for 3G service: 2G extensions
- general packet radio service (GPRS)
  - evolved from GSM
  - data sent on multiple channels (if available)
- enhanced data rates for global evolution (EDGE)
  - also evolved from GSM, using enhanced modulation
  - Date rates up to 384K
- CDMA-2000 (phase 1)
  - data rates up to 144K
  - evolved from IS-95

# Cellular standards: brief survey

## 36 systems: voice/data

- Universal Mobile Telecommunications Service (UMTS)
  - GSM next step, but using CDMA
- □ CDMA-2000

.... more (and more interesting) cellular topics due to mobility (stay tuned for details)

# Chapter 6 outline

#### 6.1 Introduction

#### Wireless

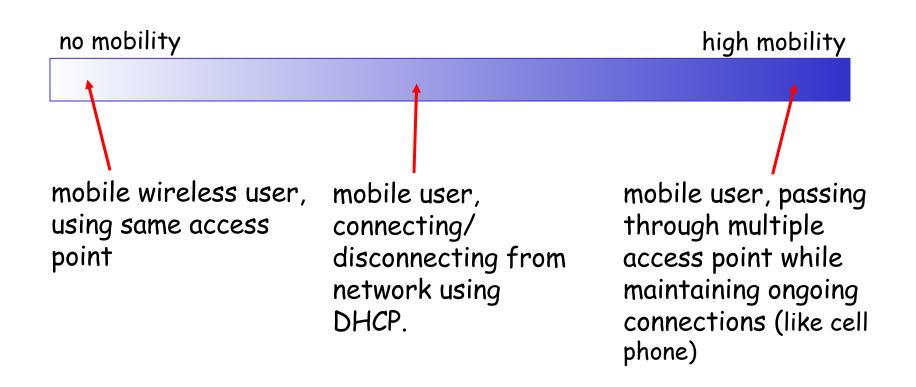
- 6.2 Wireless links, characteristics
  - O CDMA
- 6.3 IEEE 802.11 wireless LANs ("wi-fi")
- 6.4 Cellular Internet Access
  - architecture
  - standards (e.g., GSM)

#### Mobility

- 6.5 Principles: addressing and routing to mobile users
- □ 6.6 Mobile IP
- 6.7 Handling mobility in cellular networks
- 6.8 Mobility and higherlayer protocols
- 6.9 Summary

# What is mobility?

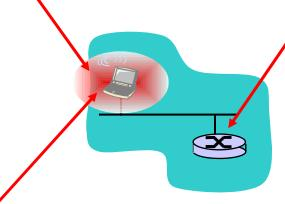
spectrum of mobility, from the network perspective:



# Mobility: Vocabulary

home network: permanent "home" of mobile

(e.g., 128.119.40/24)



remote

home agent: entity that will

perform mobility functions on

behalf of mobile, when mobile is

wide area network

#### Permanent address:

address in home network, can always be used to reach mobile e.g., 128.119.40.186



# Mobility: more vocabulary

visited network: network in which mobile currently Permanent address: remains resides (e.g., 79.129.13/2,4) constant (e.g., 128.119.40.186) Care-of-address: address in visited network. (e.g., 79,129.13.2) wide area network home agent: entity in visited network that performs mobility correspondent: wants functions on behalf to communicate with of mobile. mobile

### How do you contact a mobile friend:

Consider friend frequently changing addresses, how do you find her?

search all phone books?

call her parents?

expect her to let you know where he/she is? I wonder where Alice moved to?



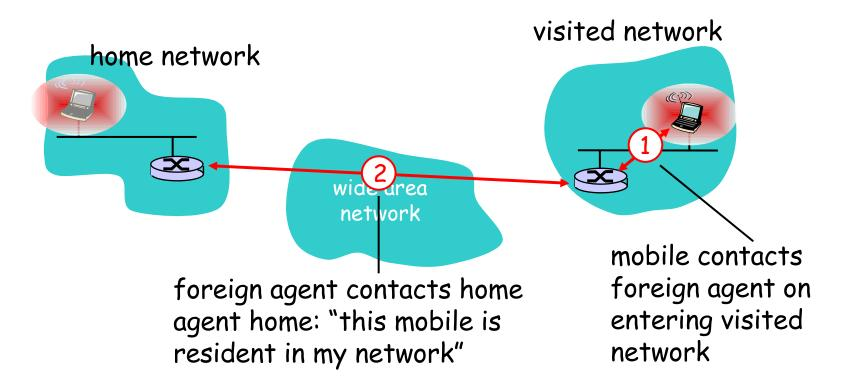
# Mobility: approaches

- Let routing handle it: routers advertise permanent address of mobile-nodes-in-residence via usual routing table exchange.
  - orouting tables indicate where each mobile located
  - ono changes to end-systems
- Let end-systems handle it:
  - indirect routing: communication from correspondent to mobile goes through home agent, then forwarded to remote
  - direct routing: correspondent gets foreign address of mobile, sends directly to mobile

# Mobility: approaches

- Let routing handle it sters advertise permanent address of mobil in not residence via usual routing table expressions of mobiles here each mobile located on changes to enable tems
- □ let end-systems handle it:
  - indirect routing: communication from correspondent to mobile goes through home agent, then forwarded to remote
  - direct routing: correspondent gets foreign address of mobile, sends directly to mobile

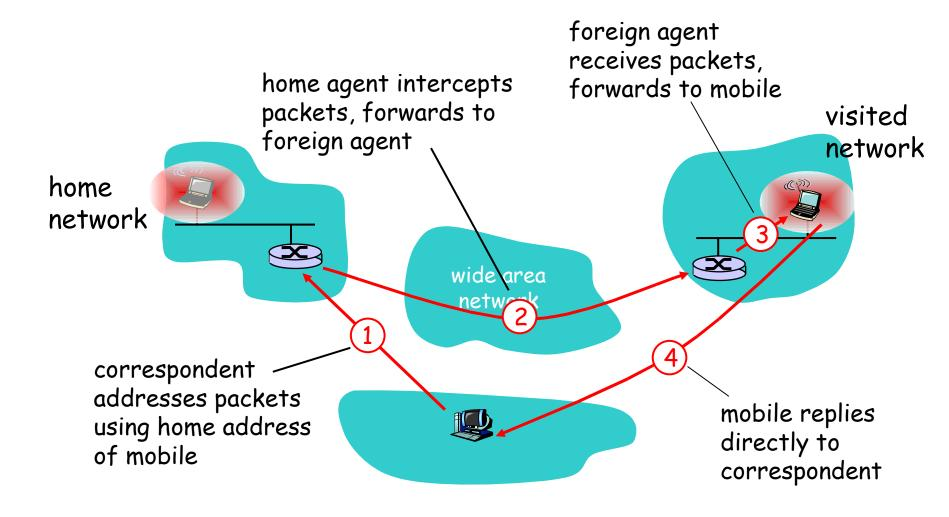
## Mobility: registration



#### End result:

- Foreign agent knows about mobile
- Home agent knows location of mobile

## Mobility via Indirect Routing



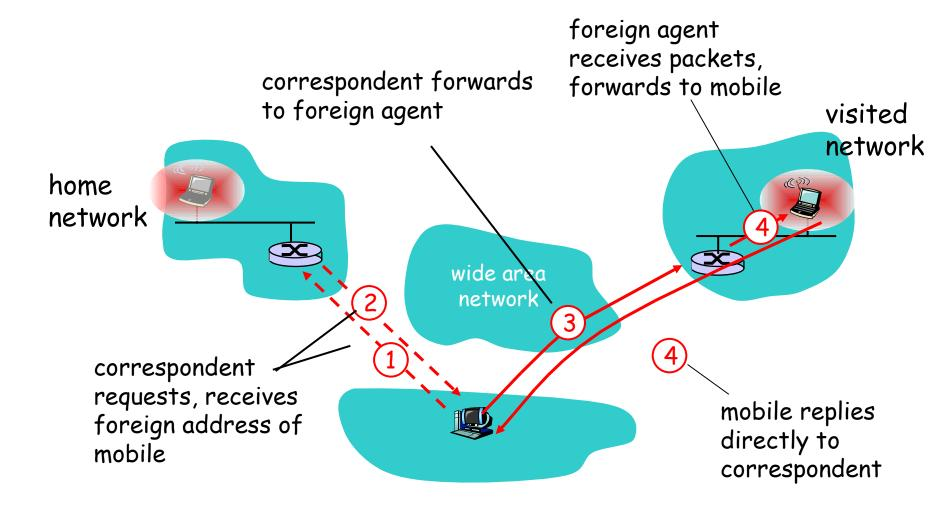
## Indirect Routing: comments

- Mobile uses two addresses:
  - permanent address: used by correspondent (hence mobile location is transparent to correspondent)
  - ocare-of-address: used by home agent to forward datagrams to mobile
- foreign agent functions may be done by mobile itself
- triangle routing: correspondent-home-networkmobile
  - inefficient when correspondent, mobile are in same network

### Indirect Routing: moving between networks

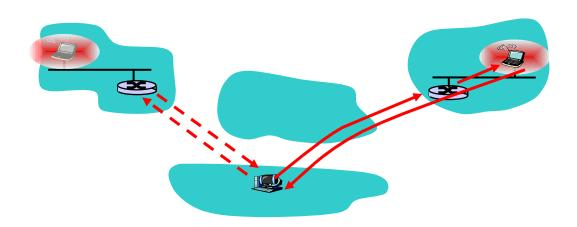
- suppose mobile user moves to another network
  - oregisters with new foreign agent
  - o new foreign agent registers with home agent
  - home agent update care-of-address for mobile
  - opackets continue to be forwarded to mobile (but with new care-of-address)
- mobility, changing foreign networks transparent: on going connections can be maintained!

## Mobility via Direct Routing



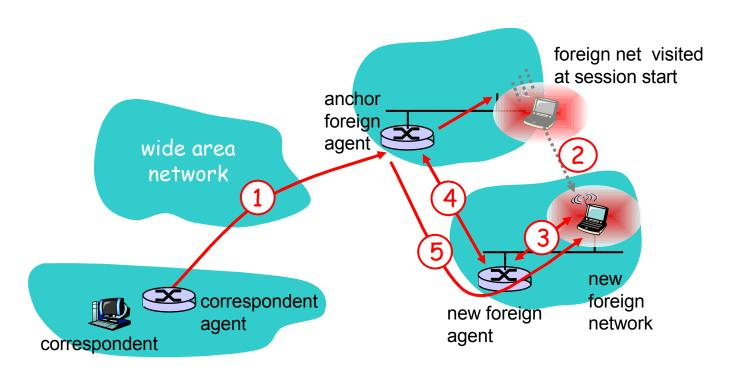
### Mobility via Direct Routing: comments

- overcome triangle routing problem
- non-transparent to correspondent: correspondent must get care-of-address from home agent
  - what if mobile changes visited network?



### Accommodating mobility with direct routing

- anchor foreign agent: FA in first visited network
- data always routed first to anchor FA
- when mobile moves: new FA arranges to have data forwarded from old FA (chaining)



# Chapter 6 outline

#### 6.1 Introduction

#### Wireless

- 6.2 Wireless links, characteristics
  - O CDMA
- 6.3 IEEE 802.11 wireless LANs ("wi-fi")
- □ 6.4 Cellular Internet Access
  - architecture
  - standards (e.g., GSM)

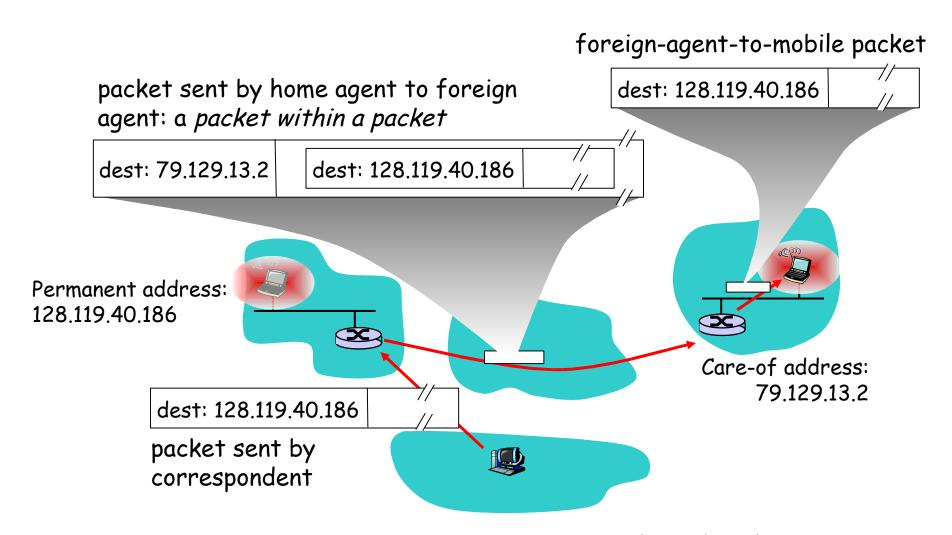
#### Mobility

- □ 6.5 Principles: addressing and routing to mobile users
- □ 6.6 Mobile IP
- 6.7 Handling mobility in cellular networks
- 6.8 Mobility and higherlayer protocols
- 6.9 Summary

## Mobile IP

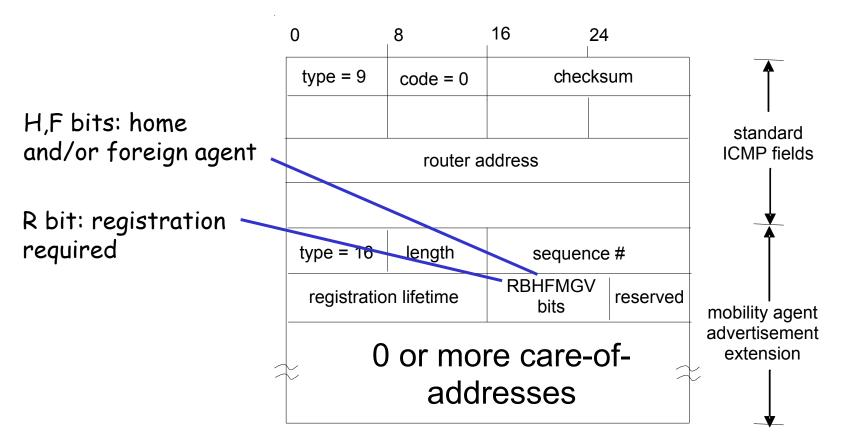
- □ RFC 3220
- □ has many features we've seen:
  - home agents, foreign agents, foreign-agent registration, care-of-addresses, encapsulation (packet-within-a-packet)
- three components to standard:
  - indirect routing of datagrams
  - agent discovery
  - oregistration with home agent

## Mobile IP: indirect routing

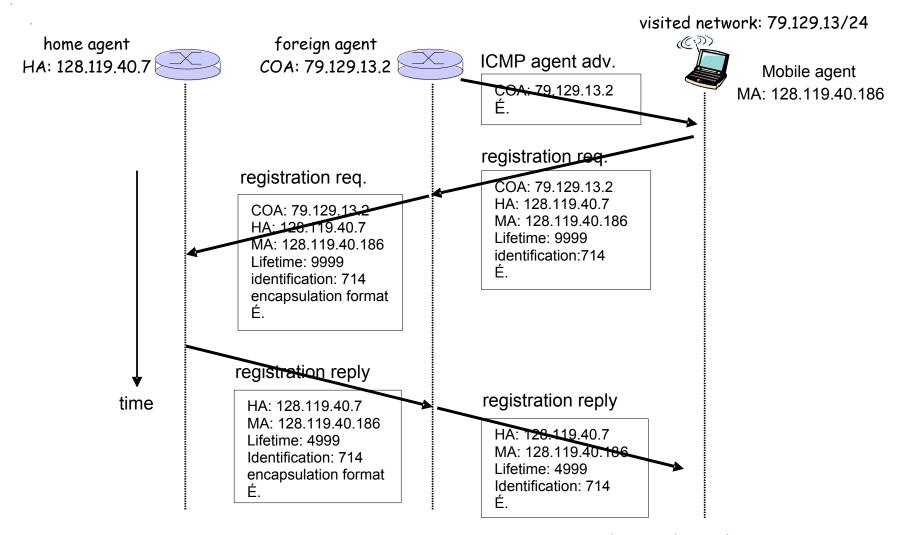


# Mobile IP: agent discovery

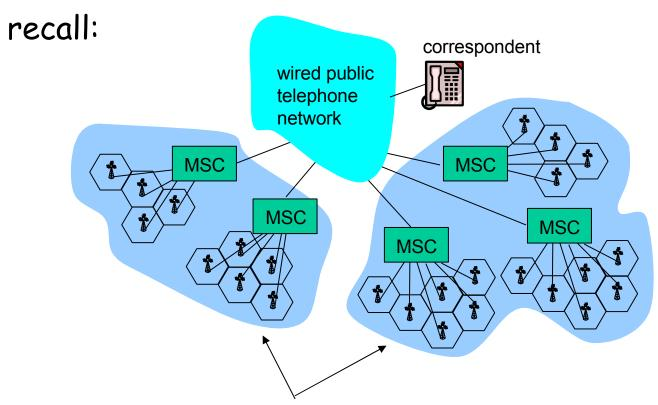
agent advertisement: foreign/home agents advertise service by broadcasting ICMP messages (typefield = 9)



# Mobile IP: registration example



### Components of cellular network architecture

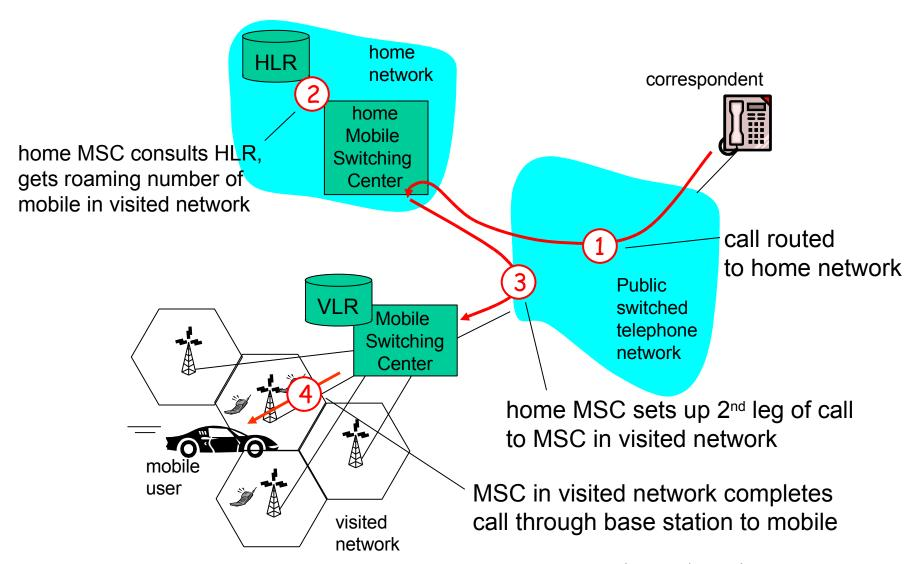


different cellular networks, operated by different providers

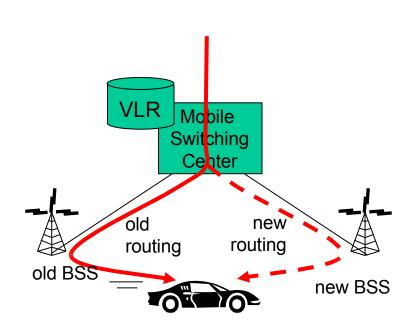
## Handling mobility in cellular networks

- home network: network of cellular provider you subscribe to (e.g., Sprint PCS, Verizon)
  - home location register (HLR): database in home network containing permanent cell phone #, profile information (services, preferences, billing), information about current location (could be in another network)
- visited network: network in which mobile currently resides
  - visitor location register (VLR): database with entry for each user currently in network
  - ocould be home network

## GSM: indirect routing to mobile

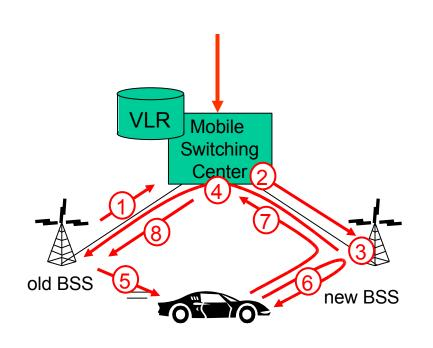


### GSM: handoff with common MSC



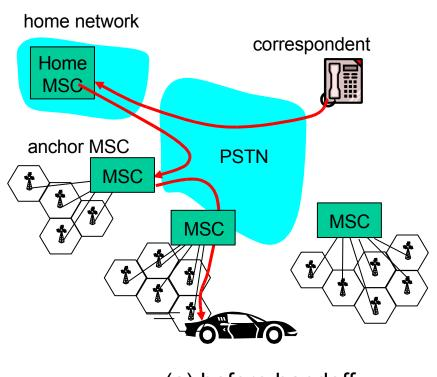
- Handoff goal: route call via new base station (without interruption)
- reasons for handoff:
  - stronger signal to/from new BSS (continuing connectivity, less battery drain)
  - load balance: free up channel in current BSS
  - GSM doesn't mandate why to perform handoff (policy), only how (mechanism)
- handoff initiated by old BSS

### GSM: handoff with common MSC



- 1. old BSS informs MSC of impending handoff, provides list of 1<sup>+</sup> new BSSs
- 2. MSC sets up path (allocates resources) to new BSS
- 3. new BSS allocates radio channel for use by mobile
- 4. new BSS signals MSC, old BSS: ready
- 5. old BSS tells mobile: perform handoff to new BSS
- 6. mobile, new BSS signal to activate new channel
- 7. mobile signals via new BSS to MSC: handoff complete. MSC reroutes call
- 8 MSC-old-BSS resources released

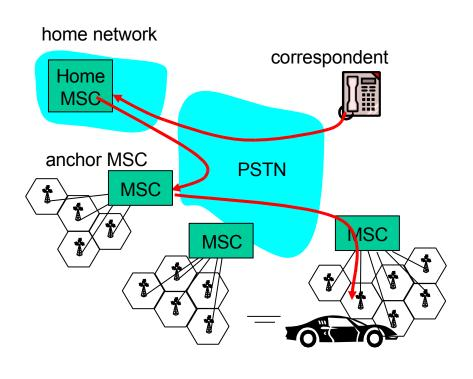
### GSM: handoff between MSCs



(a) before handoff

- anchor MSC: first MSC visited during cal
  - call remains routed through anchor MSC
- new MSCs add on to end of MSC chain as mobile moves to new MSC
- □ IS-41 allows optional path minimization step to shorten multi-MSC chain

### GSM: handoff between MSCs



(b) after handoff

- anchor MSC: first MSC visited during cal
  - call remains routed through anchor MSC
- new MSCs add on to end of MSC chain as mobile moves to new MSC
- □ IS-41 allows optional path minimization step to shorten multi-MSC chain

# Mobility: GSM versus Mobile IP

GSM element	Comment on GSM element Mo	obile IP element
Home system	Network to which the mobile user's permanent phone number belongs	Home network
Gateway Mobile Switching Center, or "home MSC". Home Location Register (HLR)	Home MSC: point of contact to obtain routable address of mobile user. HLR: database in home system containing permanent phone number, profile information, current location of mobile user, subscription information	Home agent
Visited System	Network other than home system where mobile user is currently residing	Visited network
Visited Mobile services Switching Center. Visitor Location Record (VLR)	Visited MSC: responsible for setting up calls to/from mobile nodes in cells associated with MSC. VLR: temporary database entry in visited system, containing subscription information for each visiting mobile user	Foreign agent
Mobile Station Roaming Number (MSRN), or "roaming number"	Routable address for telephone call segment between home MSC and visited MSC, visible to neither the mobile nor the correspondent.	Care-of- address

### Wireless, mobility: impact on higher layer protocols

- logically, impact should be minimal ...
  - best effort service model remains unchanged
  - O TCP and UDP can (and do) run over wireless, mobile
- ... but performance-wise:
  - packet loss/delay due to bit-errors (discarded packets, delays for link-layer retransmissions), and handoff
  - TCP interprets loss as congestion, will decrease congestion window un-necessarily
  - delay impairments for real-time traffic
  - Iimited bandwidth of wireless links

# Chapter 6 Summary

#### Wireless

- wireless links:
  - o capacity, distance
  - channel impairments
  - O CDMA
- □ IEEE 802.11 ("wi-fi")
  - CSMA/CA reflects wireless channel characteristics
- cellular access
  - o architecture
  - standards (e.g., GSM, CDMA-2000, UMTS)

#### Mobility

- principles: addressing, routing to mobile users
  - home, visited networks
  - o direct, indirect routing
  - care-of-addresses
- case studies
  - o mobile IP
  - mobility in GSM
- impact on higher-layer protocols